Redflex Redlight Offender Statistics

CONTRACT: Garden Grove LOCATION: GG-VACH-03 Valley View St

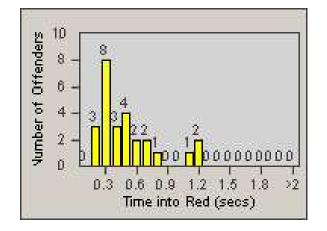
DATE FROM:

DATE TO:

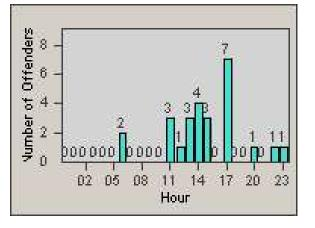
31/Jul/2009

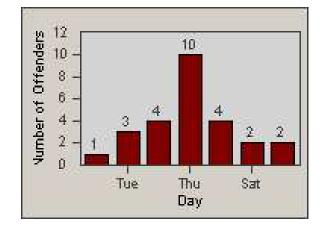


LANE 1



1/Jul/2009

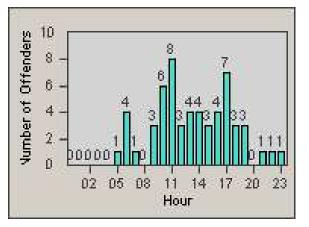




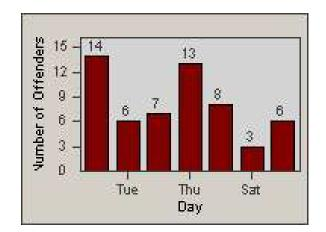


1.8

>2



LANE 2





15

12

9

6

3

Ø

13

0:3

0.6

0.9 1.2 1.5

Time into Red (secs)

Number of Offenders

Redflex Redlight Offender Statistics

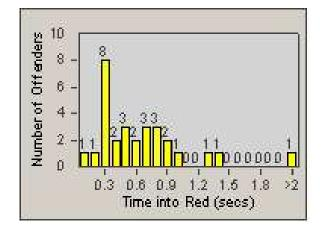
CONTRACT: Garden Grove LOCATION: **GG-VACH-03 Valley View St** DATE TO:

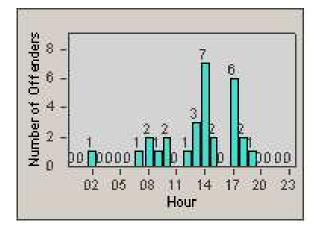
DATE FROM:

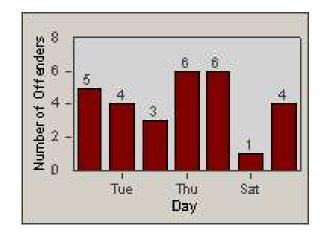
1/Jul/2009

31/Jul/2009

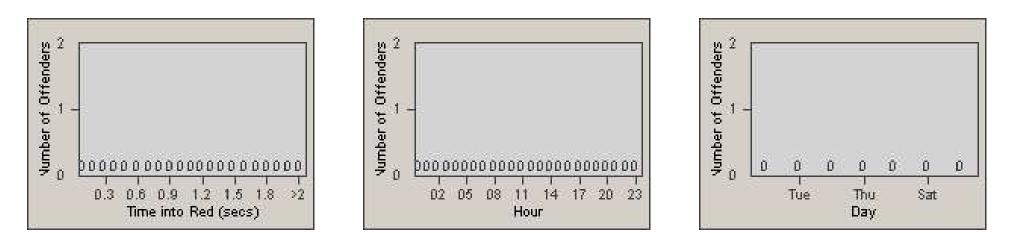








LANE 4



LANE TOTAL

Redflex Redlight Offender Statistics

CONTRACT: Garden Grove LOCATION: **GG-VACH-03 Valley View St** DATE TO: DATE FROM: 1/Jul/2009

31/Jul/2009



