LOS ANGELES COUNTY

Photo Enforcement Services



Blue Line Monthly Report



December 2009



Prepared by: ACS Transportation Solutions Confidential



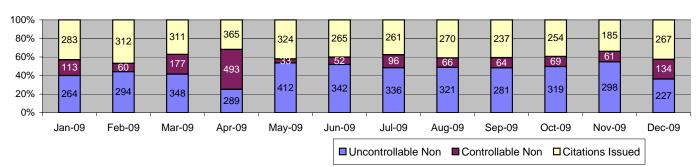
Los Angeles County MTA Blue Line Photo Enforcement Services December 2009 Monthly Report

Table of Contents

Report Title	Page
Approach Summary Report, All Locations	3
Approach Summary Report, Location 322, WB 20th Street @ Long Beach Boulevard	4
Approach Summary Report, Location 421, EB Vernon Avenue @ Long Beach Boulevard	5
Approach Summary Report, Location 821, EB Century Blvd. @ Grandee Avenue	6
Approach Summary Report, Location 822, WB Century Blvd. @ Grandee Avenue	7
Approach Summary Report, Location 841, EB 103rd Street @ Grandee Avenue	8
Approach Summary Report, Location 981, EB 119th Street @ Willowbrook Boulevard	9
Approach Summary Report, Location 982, WB 119th Street @ Willowbrook Boulevard	10
Approach Summary Report, Location 1051, EB 130th Street @ Willowbrook Boulevard	11
Approach Summary Report, Location 1052, WB 130th Street @ Willowbrook Boulevard	12
Approach Summary Report, Location 1081, EB Stockwell Street @ Willowbrook Boulevard	13
Approach Summary Report, Location 1082, WB Stockwell Street @ Willowbrook Boulevard	14
Approach Summary Report, Location 2003, EB Washington Boulevard @ Los Angeles Street	15
Approach Summary Report, Location 2008, WB Washington Boulevard @ Los Angeles Street	16
Approach Summary Report, Location 2017, EB Washington Boulevard @ San Pedro Street	17
Approach Summary Report, Location 2018, WB Washington Boulevard @ San Pedro Street	18
Approach Summary Report, Location 2027, EB Washington Boulevard @ Broadway Street	19
Approach Summary Report, Location 2036, SB Flower Street @ 18th Street	20
Approach Summary Report, Location 2046, SB Flower Street to EB 10 Freeway On Ramp	21
Approach Summary Report, Location 2054, WB Venice @ Flower	22
Approach Summary Report, Location 2056, SB Venice @ Flower	23
Customer Service Report	24
Daily Citation Yield Report	25
Citations by Time (Graph)	26
Average Red Light Seconds (Graph)	27
Average Speed (Graph)	28
Monthly Citation Yield Report	29
Disposition Summary Report.	30
Performance Report	31



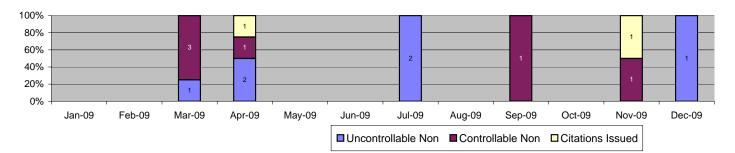
Los Angeles County MTA Blue Line Approach Summary Report All Locations



		Dec-09	3 Mon	th Average	Vear to	Date Total	Year to Da	ite Average	2008	Average
Events	Quantity	% of Events	Quantity	% of Events	Quantity	% of Events	Quantity	% of Events	Quantity	% of Events
Non Violations	3511	84.8%	3,456	85.4%	46,062	84.4%	3,729	83.7%	4,804	82.9%
Violations	628	15.2%	590	14.6%	8,503	15.6%	726	16.3%	993	17.1%
Total Events	4139	100.0%	4,045	100.0%	54,565	100.0%	4,455	100.0%	5,797	100.0%
Violations	Quantity	% of Viol	Quantity	% of Viol	Quantity	% of Viol	Quantity	% of Viol	Quantity	% of Viol
Uncont. Non-Issued Viol	227	36.1%	299	50.8%	3,742	44.0%	300	41.4%	572	57.7%
Cont. Non-Issued Viol	134	21.3%	65	11.0%	1,427	16.8%	157	21.6%	119	12.0%
Citations	267	42.5%	225	38.2%	3,334	39.2%	269	37.0%	301	30.3%
Vehicle Count-All Lanes		185,208		326,748		372,800		4,859	,	06,935
Av. Violation Speed		15.36		15.29 15.35		5.43		5.45		4.90
Av. Violeties Seconds		14.76				5.17				
Av. Violation Seconds		19.99 18.27		18.69 12.27		21.74		.68 .78		20.97 16.58
Av. Issued Seconds		18.27		12,27		5.37	14	./8		0.58
Cal. Days/Enforc. Days	31	31	30	29	363	343	31	29	31	31
Daily Citation Yield	8.61	8.61	7.43	7.80	9.17	9.72	8.79	9.17	9.72	9.84
Cit /Viol. Iss. Rate		43%		38%		39%		7%		30%
Controllable Iss. Rate		67%		78%		70%		3%		72%
Non - Violations		Dec-09		th Average		Date Total		te Average		Average
Dana Aria Malakan	Quantity	% of Events	Quantity	% of Events	Quantity	% of Events	Quantity	% of Events	Quantity	% of Events
Rear Axle Violation	1	0.02%	4	0.11%	49	0.09%	4	0.08%	8	0.13%
Gate Down - No Train	0	0.00%	0	0.01%	33	0.06%	4	0.08%	0	0.00%
Train Activation	44	1.06%	53	1.30%	780	1.43%	61	1.37%	148	2.55%
Right Turn	0	0.00%	0	0.01%	1	0.00%	0	0.00%	0	0.00%
No Violation Occurred	3466	83.74%	3,398	84.00%	45,199	82.84%	3,661	82.17%	4,649	80.19%
Total Non Violations	3510	84.80%	3,455	85.41%	46,034	84.37%	3,728	83.68%	4,776	82.39%
Non - Issued	Quantity	% of Viol	Quantity	% of Viol	Quantity	% of Viol	Quantity	% of Viol	Quantity	% of Viol
No Plate	35	5.57%	53	8.99%	773	9.09%	57	7.80%	105	10.57%
Out of State Plate	9	1.43%	8	1.30%	96	1.13%	8	1.10%	11	1.09%
Glare on Plate	6	0.96%	1	0.17%	15	0.18%	2	0.22%	1	0.13%
Illegible Plate	9	1.43%	6	0.96%	37	0.44%	4	0.55%	3	0.28%
Plate Obstructed	_									
	8	1.27%	12	2.09%	160	1.88%	14	1.99%	30	3.04%
Windshield Glare	20	1.27% 3.18%	43	7.35%	611	7.19%	48	1.99% 6.67%	30 117	11.79%
Driver Obstructed	20 29	1.27% 3.18% 4.62%	43 21	7.35% 3.56%	611 284	7.19% 3.34%	48 22	1.99% 6.67% 3.09%	30 117 35	11.79% 3.50%
Driver Obstructed Car Obstructed	20 29 35	1.27% 3.18% 4.62% 5.57%	43 21 47	7.35% 3.56% 8.03%	611 284 682	7.19% 3.34% 8.02%	48 22 54	1.99% 6.67% 3.09% 7.44%	30 117 35 94	11.79% 3.50% 9.50%
Driver Obstructed Car Obstructed Emergency Vehicle	20 29 35 25	1.27% 3.18% 4.62% 5.57% 3.98%	43 21 47 19	7.35% 3.56% 8.03% 3.28%	611 284 682 256	7.19% 3.34% 8.02% 3.01%	48 22 54 22	1.99% 6.67% 3.09% 7.44% 2.97%	30 117 35 94 25	11.79% 3.50% 9.50% 2.56%
Driver Obstructed Car Obstructed Emergency Vehicle No DMV Match Found	20 29 35 25 49	1.27% 3.18% 4.62% 5.57% 3.98% 7.80%	43 21 47 19 60	7.35% 3.56% 8.03% 3.28% 10.23%	611 284 682 256 722	7.19% 3.34% 8.02% 3.01% 8.49%	48 22 54 22 55	1.99% 6.67% 3.09% 7.44% 2.97% 7.62%	30 117 35 94 25 86	11.79% 3.50% 9.50% 2.56% 8.62%
Driver Obstructed Car Obstructed Emergency Vehicle No DMV Match Found LASD Expired	20 29 35 25 49	1.27% 3.18% 4.62% 5.57% 3.98% 7.80% 0.16%	43 21 47 19 60 27	7.35% 3.56% 8.03% 3.28% 10.23% 4.52%	611 284 682 256 722 91	7.19% 3.34% 8.02% 3.01% 8.49% 1.07%	48 22 54 22 55 12	1.99% 6.67% 3.09% 7.44% 2.97% 7.62% 1.65%	30 117 35 94 25 86 45	11.79% 3.50% 9.50% 2.56% 8.62% 4.52%
Driver Obstructed Car Obstructed Emergency Vehicle No DMV Match Found LASD Expired Other	20 29 35 25 49 1	1.27% 3.18% 4.62% 5.57% 3.98% 7.80% 0.16%	43 21 47 19 60 27 2	7.35% 3.56% 8.03% 3.28% 10.23% 4.52% 0.28%	611 284 682 256 722 91	7.19% 3.34% 8.02% 3.01% 8.49% 1.07% 0.18%	48 22 54 22 55 12 2	1.99% 6.67% 3.09% 7.44% 2.97% 7.62% 1.65% 0.30%	30 117 35 94 25 86 45 21	11.79% 3.50% 9.50% 2.56% 8.62% 4.52% 2.07%
Driver Obstructed Car Obstructed Emergency Vehicle No DMV Match Found LASD Expired Other Total	20 29 35 25 49 1 1 227	1.27% 3.18% 4.62% 5.57% 3.98% 7.80% 0.16% 0.16% 36.15%	43 21 47 19 60 27 2 299	7.35% 3.56% 8.03% 3.28% 10.23% 4.52% 0.28% 50.76%	611 284 682 256 722 91 15 3,742	7.19% 3.34% 8.02% 3.01% 8.49% 1.07% 0.18% 44.01%	48 22 54 22 55 12 2 300	1.99% 6.67% 3.09% 7.44% 2.97% 7.62% 1.65% 0.30% 41.40%	30 117 35 94 25 86 45 21 572	11.79% 3.50% 9.50% 2.56% 8.62% 4.52% 2.07% 57.67%
Driver Obstructed Car Obstructed Emergency Vehicle No DMV Match Found LASD Expired Other Total Framing of Plate	20 29 35 25 49 1 1 227	1.27% 3.18% 4.62% 5.57% 3.98% 7.80% 0.16% 0.16% 36.15%	43 21 47 19 60 27 2 299	7.35% 3.56% 8.03% 3.28% 10.23% 4.52% 0.28% 50.76%	611 284 682 256 722 91 15 3,742	7.19% 3.34% 8.02% 3.01% 8.49% 1.07% 0.18% 44.01%	48 22 54 22 55 12 2 300	1.99% 6.67% 3.09% 7.44% 2.97% 7.62% 1.65% 0.30% 41.40%	30 117 35 94 25 86 45 21 572	11.79% 3.50% 9.50% 2.56% 8.62% 4.52% 2.07% 57.67%
Driver Obstructed Car Obstructed Emergency Vehicle No DMV Match Found LASD Expired Other Total Framing of Plate Focus / Clarity of Plate	20 29 35 25 49 1 1 227 8	1.27% 3.18% 4.62% 5.57% 3.98% 7.80% 0.16% 0.16% 36.15% 1.27% 0.48%	43 21 47 19 60 27 2 299 6	7.35% 3.56% 8.03% 3.28% 10.23% 4.52% 0.28% 50.76% 1.07% 0.62%	611 284 682 256 722 91 15 3,742	7.19% 3.34% 8.02% 3.01% 8.49% 1.07% 0.18% 44.01% 1.14% 0.58%	48 22 54 22 55 12 2 300 7 4	1.99% 6.67% 3.09% 7.44% 2.97% 7.62% 1.65% 0.30% 41.40% 0.96% 0.61%	30 117 35 94 25 86 45 21 572	11.79% 3.50% 9.50% 2.56% 8.62% 4.52% 2.07% 57.67% 1.19%
Driver Obstructed Car Obstructed Emergency Vehicle No DMV Match Found LASD Expired Other Total Framing of Plate Focus / Clarity of Plate Dark Interior	20 29 35 25 49 1 1 227 8 3	1.27% 3.18% 4.62% 5.57% 3.98% 7.80% 0.16% 0.16% 36.15% 1.27% 0.48% 2.07%	43 21 47 19 60 27 2 299 6 4 6	7.35% 3.56% 8.03% 3.28% 10.23% 4.52% 0.28% 50.76% 1.07% 0.62% 1.07%	611 284 682 256 722 91 15 3,742 97 49	7.19% 3.34% 8.02% 3.01% 8.49% 1.07% 0.18% 44.01% 1.14% 0.58% 0.79%	48 22 54 22 55 12 2 300 7 4 6	1.99% 6.67% 3.09% 7.44% 2.97% 7.62% 1.65% 0.30% 41.40% 0.96% 0.61% 0.85%	30 117 35 94 25 86 45 21 572 18 12	11.79% 3.50% 9.50% 2.56% 8.62% 4.52% 2.07% 57.67% 1.77% 1.19% 1.83%
Driver Obstructed Car Obstructed Emergency Vehicle No DMV Match Found LASD Expired Other Total Framing of Plate Focus / Clarity of Plate Dark Interior Framing of Driver	20 29 35 25 49 1 1 227 8 3 13	1.27% 3.18% 4.62% 5.57% 3.98% 7.80% 0.16% 0.16% 36.15% 1.27% 0.48% 2.07% 0.32%	43 21 47 19 60 27 2 299 6 4 6	7.35% 3.56% 8.03% 3.28% 10.23% 4.52% 0.28% 50.76% 1.07% 0.62% 1.07% 0.73%	611 284 682 256 722 91 15 3,742 97 49 67 51	7.19% 3.34% 8.02% 3.01% 8.49% 1.07% 0.18% 44.01% 1.14% 0.58% 0.79% 0.60%	48 22 54 22 55 12 2 300 7 4 6 5	1.99% 6.67% 3.09% 7.44% 2.97% 7.62% 1.65% 0.30% 41.40% 0.96% 0.61% 0.85% 0.71%	30 117 35 94 25 86 45 21 572 18 12	11.79% 3.50% 9.50% 2.56% 8.62% 4.52% 2.07% 57.67% 1.19% 1.83% 0.98%
Driver Obstructed Car Obstructed Emergency Vehicle No DMV Match Found LASD Expired Other Total Framing of Plate Focus / Clarity of Plate Dark Interior Framing of Driver Focus / Clarity of Driver	20 29 35 25 49 1 1 227 8 3 13 2	1.27% 3.18% 4.62% 5.57% 3.98% 7.80% 0.16% 0.16% 36.15% 1.27% 0.48% 2.07% 0.32% 0.64%	43 21 47 19 60 27 2 299 6 4 6 4	7.35% 3.56% 8.03% 3.28% 10.23% 4.52% 0.28% 50.76% 1.07% 0.62% 1.07% 0.73% 0.11%	611 284 682 256 722 91 15 3,742 97 49 67 51	7.19% 3.34% 8.02% 3.01% 8.49% 1.07% 0.18% 44.01% 1.14% 0.58% 0.79% 0.60% 0.12%	48 22 54 22 55 12 2 300 7 4 6 5	1.99% 6.67% 3.09% 7.44% 2.97% 7.62% 1.65% 0.30% 41.40% 0.96% 0.61% 0.85% 0.71% 0.12%	30 117 35 94 25 86 45 21 572 18 12 18	11.79% 3.50% 9.50% 2.56% 8.62% 4.52% 2.07% 57.67% 1.19% 1.83% 0.98% 0.11%
Driver Obstructed Car Obstructed Emergency Vehicle No DMV Match Found LASD Expired Other Total Framing of Plate Focus / Clarity of Plate Dark Interior Framing of Driver Focus / Clarity of Driver Framing of Car	20 29 35 25 49 1 1 227 8 3 13 2 4 34	1.27% 3.18% 4.62% 5.57% 3.98% 7.80% 0.16% 0.16% 36.15% 1.27% 0.48% 2.07% 0.32% 0.64% 5.41%	43 21 47 19 60 27 2 299 6 4 6 4 1	7.35% 3.56% 8.03% 3.28% 10.23% 4.52% 0.28% 50.76% 1.07% 0.62% 1.07% 0.73% 0.11% 3.67%	611 284 682 256 722 91 15 3,742 97 49 67 51 10 264	7.19% 3.34% 8.02% 3.01% 8.49% 1.07% 0.18% 44.01% 1.14% 0.58% 0.79% 0.60% 0.12% 3.10%	48 22 54 22 55 12 2 300 7 4 6 5 1 24	1.99% 6.67% 3.09% 7.44% 2.97% 7.62% 1.65% 0.30% 41.40% 0.96% 0.61% 0.85% 0.71% 0.12% 3.27%	30 117 35 94 25 86 45 21 572 18 12 18 10 1	11.79% 3.50% 9.50% 2.56% 8.62% 4.52% 2.07% 57.67% 1.19% 1.83% 0.98% 0.11% 2.02%
Driver Obstructed Car Obstructed Emergency Vehicle No DMV Match Found LASD Expired Other Total Framing of Plate Focus / Clarity of Plate Dark Interior Framing of Driver Focus / Clarity of Driver Framing of Car Data Error	20 29 35 25 49 1 1 227 8 3 13 2 4 34	1.27% 3.18% 4.62% 5.57% 3.98% 7.80% 0.16% 0.16% 36.15% 1.27% 0.48% 2.07% 0.32% 0.64% 5.41% 0.00%	43 21 47 19 60 27 2 299 6 4 6 4 1 22 0	7.35% 3.56% 8.03% 3.28% 10.23% 4.52% 0.28% 50.76% 1.07% 0.62% 1.07% 0.73% 0.11% 3.67% 0.06%	611 284 682 256 722 91 15 3,742 97 49 67 51 10 264 2	7.19% 3.34% 8.02% 3.01% 8.49% 1.07% 0.18% 44.01% 1.14% 0.58% 0.79% 0.60% 0.12% 3.10% 0.02%	48 22 54 22 55 12 2 300 7 4 6 5 1 24 0	1.99% 6.67% 3.09% 7.44% 2.97% 7.62% 1.65% 0.30% 41.40% 0.96% 0.61% 0.85% 0.71% 0.12% 3.27% 0.02%	30 117 35 94 25 86 45 21 572 18 12 18 10 1 20 2	11.79% 3.50% 9.50% 2.56% 8.62% 4.52% 2.07% 57.67% 1.19% 1.83% 0.98% 0.11% 2.02% 0.23%
Driver Obstructed Car Obstructed Emergency Vehicle No DMV Match Found LASD Expired Other Total Framing of Plate Focus / Clarity of Plate Dark Interior Framing of Driver Frous / Clarity of Driver Framing of Car Data Error Exposure	20 29 35 25 49 1 1 227 8 3 13 2 4 34 0 5	1.27% 3.18% 4.62% 5.57% 3.98% 7.80% 0.16% 0.16% 36.15% 1.27% 0.48% 2.07% 0.32% 0.64% 5.41% 0.00% 0.80%	43 21 47 19 60 27 2 299 6 4 6 4 1 22 0	7.35% 3.56% 8.03% 3.28% 10.23% 4.52% 0.28% 50.76% 1.07% 0.62% 1.07% 0.73% 0.11% 3.67% 0.06% 0.34%	611 284 682 256 722 91 15 3,742 97 49 67 51 10 264 2	7.19% 3.34% 8.02% 3.01% 8.49% 1.07% 0.18% 44.01% 1.14% 0.58% 0.79% 0.60% 0.12% 3.10% 0.02% 0.27%	48 22 54 22 55 12 2 300 7 4 6 5 1 24 0 3	1.99% 6.67% 3.09% 7.44% 2.97% 7.62% 1.65% 0.30% 41.40% 0.96% 0.61% 0.85% 0.71% 0.12% 3.27% 0.02% 0.39%	30 117 35 94 25 86 45 21 572 18 12 18 10 1 20 2	11.79% 3.50% 9.50% 2.56% 8.62% 4.52% 2.07% 57.67% 1.77% 1.19% 1.83% 0.98% 0.11% 2.02% 0.23% 0.54%
Driver Obstructed Car Obstructed Emergency Vehicle No DMV Match Found LASD Expired Other Total Framing of Plate Focus / Clarity of Plate Dark Interior Framing of Driver Focus / Clarity of Driver Framing of Car Data Error Exposure Equipment Malfunction	20 29 35 25 49 1 1 227 8 3 13 2 4 34 0 5	1.27% 3.18% 4.62% 5.57% 3.98% 7.80% 0.16% 0.16% 36.15% 1.27% 0.48% 2.07% 0.32% 0.64% 5.41% 0.00% 0.80% 9.08%	43 21 47 19 60 27 2 299 6 4 6 4 1 22 0 2 8	7.35% 3.56% 8.03% 3.28% 10.23% 4.52% 0.28% 50.76% 1.07% 0.62% 1.07% 0.73% 0.11% 3.67% 0.06% 0.34% 1.36%	611 284 682 256 722 91 15 3,742 97 49 67 51 10 264 2 23 810	7.19% 3.34% 8.02% 3.01% 8.49% 1.07% 0.18% 44.01% 1.14% 0.58% 0.79% 0.60% 0.12% 3.10% 0.02% 0.27% 9.53%	48 22 54 22 55 12 2 300 7 4 6 5 1 24 0 3 99	1.99% 6.67% 3.09% 7.44% 2.97% 7.62% 1.65% 0.30% 41.40% 0.96% 0.61% 0.85% 0.71% 0.12% 3.27% 0.02% 0.39% 13.68%	30 117 35 94 25 86 45 21 572 18 12 18 10 1 20 2 5 32	11.79% 3.50% 9.50% 2.56% 8.62% 4.52% 2.07% 57.67% 1.77% 1.19% 1.83% 0.98% 0.11% 2.02% 0.23% 0.54% 3.17%
Driver Obstructed Car Obstructed Emergency Vehicle No DMV Match Found LASD Expired Other Total Framing of Plate Focus / Clarity of Plate Dark Interior Framing of Driver Frous / Clarity of Driver Framing of Car Data Error Exposure	20 29 35 25 49 1 1 227 8 3 13 2 4 34 0 5	1.27% 3.18% 4.62% 5.57% 3.98% 7.80% 0.16% 0.16% 36.15% 1.27% 0.48% 2.07% 0.32% 0.64% 5.41% 0.00% 0.80%	43 21 47 19 60 27 2 299 6 4 6 4 1 22 0	7.35% 3.56% 8.03% 3.28% 10.23% 4.52% 0.28% 50.76% 1.07% 0.62% 1.07% 0.73% 0.11% 3.67% 0.06% 0.34%	611 284 682 256 722 91 15 3,742 97 49 67 51 10 264 2	7.19% 3.34% 8.02% 3.01% 8.49% 1.07% 0.18% 44.01% 1.14% 0.58% 0.79% 0.60% 0.12% 3.10% 0.02% 0.27%	48 22 54 22 55 12 2 300 7 4 6 5 1 24 0 3	1.99% 6.67% 3.09% 7.44% 2.97% 7.62% 1.65% 0.30% 41.40% 0.96% 0.61% 0.85% 0.71% 0.12% 3.27% 0.02% 0.39%	30 117 35 94 25 86 45 21 572 18 12 18 10 1 20 2	11.79% 3.50% 9.50% 2.56% 8.62% 4.52% 2.07% 57.67% 1.19% 1.83% 0.98% 0.11% 2.02% 0.23% 0.54%



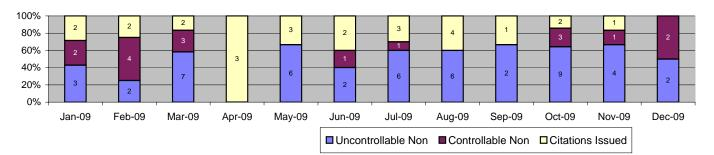
Location 322: WB 20th St.@ Long Beach Blvd



From to	L	Dec-09	3 Mon	th Average	Year to	Date Total	Year to Da	te Average	2008	Average
Events	Quantity	% of Events	Quantity	% of Events	Quantity	% of Events	Quantity	% of Events	Quantity	% of Events
Non Violations	1	50.0%	1	60.0%	28	66.7%	2	44.0%	29	96.6%
Violations	1	50.0%	1	40.0%	14	33.3%	2	56.0%	1	3.4%
Total Events	2	100.0%	2	100.0%	42	100.0%	4	100.0%	30	100.0%
Violations	Quantity	% of Viol	Quantity	% of Viol	Quantity	% of Viol	Quantity	% of Viol	Quantity	% of Viol
Uncont. Non-Issued Viol	1	100.0%	0	0.0%	6	42.9%	1	42.9%	1	75.0%
Cont. Non-Issued Viol	0	0.0%	1	66.7%	6	42.9%	1	42.9%	0	0.0%
Citations	0	0.0%	0	33.3%	2	14.3%	0	14.3%	0	25.0%
Vehicle Count-All Lanes	3	2,814	3	1,573	39	6,788	35.	293	2	1,594
Av. Violation Speed	_	9.00		6.83		9.11		.11		7.75
Av. Issued Speed		0.00		4.00		3.14		14		2.50
Av. Violation Sec.		7.40		21.07		17.41		.41		5.38
Av. Issued Sec.		0.00		33.30		28.54		.54		1.85
Cal. Days/Enforc. Days	21	31	20	20	224	240	21	26	21	21
	31	0.00	30		334		31	26	31	31
Daily Citation Yield Cit /Viol. Iss. Rate	0.00	0%	0.01	0.02 33%	0.01	0.00	0.01	% 0.01	0.01	0.01
Controllable Iss. Rate		0%		33%		25%		70 %		00%
	-	Dec-09		th Average		Date Total		te Average		an-08
Non - Violations	Quantity	% of Events	Quantity	% of Events	Quantity	% of Events	Quantity	% of Events	Quantity	% of Events
Rear Axle Violation	0	0.00%	0	20.00%	2	4.76%	0	8.00%	0	0.00%
Gate Down - No Train	0	0.00%	0	0.00%	0	0.00%	0	0.00%	0	0.00%
Train Activation	0	0.00%	0	0.00%	0	0.00%	0	0.00%	6	19.49%
Right Turn	0	0.00%	0	0.00%	0	0.00%	0	0.00%	0	0.00%
No Violation Occurred	1	50.00%	0	20.00%	26	61.90%	1	36.00%	23	77.12%
Total Non Violations	1	50.00%	1	40.00%	28	66.67%	2	44.00%	29	96.61%
								77.00 / 0		70.01 /0
Non - Issued	Quantity									
Non - Issued	Quantity 1	% of Viol	Quantity	% of Viol	Quantity	% of Viol	Quantity	% of Viol	Quantity	% of Viol
No Plate	1	% of Viol 100.00%	Quantity 0	% of Viol 0.00%	Quantity 1	% of Viol 7.14%	Quantity 0	% of Viol 7.14%	Quantity 0	% of Viol 0.00%
No Plate Out of State Plate	1 0	% of Viol 100.00% 0.00%	Quantity 0 0	% of Viol 0.00% 0.00%	Quantity 1 0	% of Viol 7.14% 0.00%	Quantity 0	% of Viol 7.14% 0.00%	Quantity 0 0	% of Viol 0.00% 0.00%
No Plate Out of State Plate Glare on Plate	0 0	% of Viol 100.00% 0.00% 0.00%	0 0 0	% of Viol 0.00% 0.00% 0.00%	Quantity 1 0 1	% of Viol 7.14% 0.00% 7.14%	<i>Quantity</i> 0 0 0	% of Viol 7.14% 0.00% 7.14%	Quantity 0 0 0 0	% of Viol 0.00% 0.00% 0.00%
No Plate Out of State Plate Glare on Plate Illegible Plate	1 0	% of Viol 100.00% 0.00% 0.00%	0 0 0 0	% of Viol 0.00% 0.00% 0.00% 0.00%	Quantity 1 0 1 0	% of Viol 7.14% 0.00% 7.14% 0.00%	Quantity 0 0 0 0 0	% of Viol 7.14% 0.00% 7.14% 0.00%	0 0 0 0	% of Viol 0.00% 0.00% 0.00% 0.00%
No Plate Out of State Plate Glare on Plate Illegible Plate Plate Obstructed	1 0 0 0	% of Viol 100.00% 0.00% 0.00%	0 0 0	% of Viol 0.00% 0.00% 0.00%	Quantity 1 0 1	% of Viol 7.14% 0.00% 7.14% 0.00% 0.00%	<i>Quantity</i> 0 0 0	% of Viol 7.14% 0.00% 7.14%	Quantity 0 0 0 0	% of Viol 0.00% 0.00% 0.00%
No Plate Out of State Plate Glare on Plate Illegible Plate	1 0 0 0 0	% of Viol 100.00% 0.00% 0.00% 0.00% 0.00% 0.00%	0 0 0 0 0	% of Viol 0.00% 0.00% 0.00% 0.00%	Quantity	% of Viol 7.14% 0.00% 7.14% 0.00%	Quantity 0 0 0 0 0 0 0	% of Viol 7.14% 0.00% 7.14% 0.00% 0.00%	Quantity	% of Viol 0.00% 0.00% 0.00% 0.00% 25.00%
No Plate Out of State Plate Glare on Plate Illegible Plate Plate Obstructed Windshield Glare	1 0 0 0 0	% of Viol 100.00% 0.00% 0.00% 0.00%	0 0 0 0 0 0 0 0 0 0 0 0 0 0 0 0 0 0 0	% of Viol 0.00% 0.00% 0.00% 0.00% 0.00% 0.00%	Quantity	% of Viol 7.14% 0.00% 7.14% 0.00% 0.00% 14.29%	Ouantity 0 0 0 0 0 0 0 0	% of Viol 7.14% 0.00% 7.14% 0.00% 0.00% 14.29%	Quantity	% of Viol 0.00% 0.00% 0.00% 0.00% 25.00%
No Plate Out of State Plate Glare on Plate Illegible Plate Plate Obstructed Windshield Glare Driver Obstructed	1 0 0 0 0 0	% of Viol 100.00% 0.00% 0.00% 0.00% 0.00% 0.00%	0 0 0 0 0 0 0 0 0 0 0 0 0 0 0 0 0 0 0	% of Viol 0.00% 0.00% 0.00% 0.00% 0.00% 0.00%	Quantity	% of Viol 7.14% 0.00% 7.14% 0.00% 0.00% 14.29% 0.00%	Ouantity 0 0 0 0 0 0 0 0 0 0 0 0	% of Viol 7.14% 0.00% 7.14% 0.00% 0.00% 14.29% 0.00%	0 0 0 0 0 0 0 0 0 0 0 0 0 0 0 0 0 0 0	% of Viol 0.00% 0.00% 0.00% 0.00% 25.00% 25.00% 0.00%
No Plate Out of State Plate Glare on Plate Illegible Plate Plate Obstructed Windshield Glare Driver Obstructed Car Obstructed	1 0 0 0 0 0 0	% of Viol 100.00% 0.00% 0.00% 0.00% 0.00% 0.00% 0.00%	Ouantity 0 0 0 0 0 0 0 0 0 0 0 0	% of Viol 0.00% 0.00% 0.00% 0.00% 0.00% 0.00% 0.00%	Quantity	% of Viol 7.14% 0.00% 7.14% 0.00% 0.00% 14.29% 0.00% 0.00%	Ouantity 0 0 0 0 0 0 0 0 0 0 0 0 0 0 0	% of Viol 7.14% 0.00% 7.14% 0.00% 0.00% 14.29% 0.00%	Ouantity 0 0 0 0 0 0 0 0 0 0 0 0	% of Viol 0.00% 0.00% 0.00% 0.00% 25.00% 0.00% 25.00%
No Plate Out of State Plate Glare on Plate Illegible Plate Plate Obstructed Windshield Glare Driver Obstructed Car Obstructed Emergency Vehicle	1 0 0 0 0 0 0 0 0	% of Viol 100.00% 0.00% 0.00% 0.00% 0.00% 0.00% 0.00%	Ouantity 0 0 0 0 0 0 0 0 0 0 0 0 0 0 0	% of Viol 0.00% 0.00% 0.00% 0.00% 0.00% 0.00% 0.00% 0.00%	Quantity	% of Viol 7.14% 0.00% 7.14% 0.00% 0.00% 14.29% 0.00% 0.00%	Ouantity 0 0 0 0 0 0 0 0 0 0 0 0 0 0 0 0 0	% of Viol 7.14% 0.00% 7.14% 0.00% 0.00% 14.29% 0.00% 0.00%	Ouantity 0 0 0 0 0 0 0 0 0 0 0 0 0 0	% of Viol 0.00% 0.00% 0.00% 0.00% 25.00% 25.00% 0.00% 25.00%
No Plate Out of State Plate Glare on Plate Illegible Plate Plate Obstructed Windshield Glare Driver Obstructed Car Obstructed Emergency Vehicle No DMV Match Found	1 0 0 0 0 0 0 0 0 0	% of Viol 100.00% 0.00% 0.00% 0.00% 0.00% 0.00% 0.00% 0.00%	Ouantity 0 0 0 0 0 0 0 0 0 0 0 0 0 0 0 0 0 0	% of Viol 0.00% 0.00% 0.00% 0.00% 0.00% 0.00% 0.00% 0.00% 0.00%	Quantity 1 0 1 0 2 0 2 0 0 2 2	% of Viol 7.14% 0.00% 7.14% 0.00% 0.00% 14.29% 0.00% 0.00% 14.29%	Ouantity 0 0 0 0 0 0 0 0 0 0 0 0 0 0 0 0 0 0	% of Viol 7.14% 0.00% 7.14% 0.00% 0.00% 14.29% 0.00% 0.00% 14.29%	Ouantity 0 0 0 0 0 0 0 0 0 0 0 0 0 0 0 0 0 0	% of Viol 0.00% 0.00% 0.00% 0.00% 25.00% 0.00% 25.00% 0.00%
No Plate Out of State Plate Glare on Plate Illegible Plate Plate Obstructed Windshield Glare Driver Obstructed Car Obstructed Emergency Vehicle No DMV Match Found LASD Expired	1 0 0 0 0 0 0 0 0 0 0	% of Viol 100.00% 0.00% 0.00% 0.00% 0.00% 0.00% 0.00% 0.00% 0.00% 0.00%	Ouantity 0 0 0 0 0 0 0 0 0 0 0 0 0 0 0 0 0 0	% of Viol 0.00% 0.00% 0.00% 0.00% 0.00% 0.00% 0.00% 0.00% 0.00%	Quantity	% of Viol 7.14% 0.00% 7.14% 0.00% 0.00% 14.29% 0.00% 0.00% 14.29% 0.00%	Ouantity 0 0 0 0 0 0 0 0 0 0 0 0 0 0 0 0 0 0	% of Viol 7.14% 0.00% 7.14% 0.00% 0.00% 14.29% 0.00% 0.00% 14.29% 0.00%	Quantity 0 0 0 0 0 0 0 0 0 0 0 0 0 0 0 0 0	% of Viol 0.00% 0.00% 0.00% 0.00% 25.00% 0.00% 25.00% 0.00% 0.00%
No Plate Out of State Plate Glare on Plate Illegible Plate Plate Obstructed Windshield Glare Driver Obstructed Car Obstructed Emergency Vehicle No DMV Match Found LASD Expired Other Total	1 0 0 0 0 0 0 0 0 0 0 0 0 0	% of Viol 100.00% 0.00% 0.00% 0.00% 0.00% 0.00% 0.00% 0.00% 0.00% 0.00% 100.00%	Ouantity O O O O O O O O O O O O O O O O O O	% of Viol 0.00% 0.00% 0.00% 0.00% 0.00% 0.00% 0.00% 0.00% 0.00% 0.00% 0.00%	Quantity	% of Viol 7.14% 0.00% 7.14% 0.00% 0.00% 14.29% 0.00% 0.00% 14.29% 0.00% 42.86%	Ouantity 0 0 0 0 0 0 0 0 0 0 0 0 0 0 0 0 0 1	% of Viol 7.14% 0.00% 7.14% 0.00% 0.00% 14.29% 0.00% 0.00% 14.29% 0.00% 42.86%	Quantity 0 0 0 0 0 0 0 0 0 0 0 0 0 0 0 1	% of Viol 0.00% 0.00% 0.00% 0.00% 25.00% 0.00% 0.00% 0.00% 0.00% 0.00%
No Plate Out of State Plate Glare on Plate Illegible Plate Plate Obstructed Windshield Glare Driver Obstructed Car Obstructed Emergency Vehicle No DMV Match Found LASD Expired Other Total Framing of Plate	1 0 0 0 0 0 0 0 0 0 0 0	% of Viol 100.00% 0.00% 0.00% 0.00% 0.00% 0.00% 0.00% 0.00% 0.00% 0.00% 0.00% 0.00%	Ouantity 0 0 0 0 0 0 0 0 0 0 0 0 0 0 0 0 0 0	% of Viol 0.00% 0.00% 0.00% 0.00% 0.00% 0.00% 0.00% 0.00% 0.00% 0.00% 0.00% 3.333%	Quantity	% of Viol 7.14% 0.00% 7.14% 0.00% 0.00% 14.29% 0.00% 0.00% 14.29% 0.00% 14.29%	Ouantity 0 0 0 0 0 0 0 0 0 0 0 0 0 0 0 0 0 0	% of Viol 7.14% 0.00% 7.14% 0.00% 0.00% 14.29% 0.00% 0.00% 14.29% 0.00% 0.00% 14.29%	Quantity 0 0 0 0 0 0 0 0 0 0 0 0 0 1 0	% of Viol 0.00% 0.00% 0.00% 0.00% 25.00% 0.00% 0.00% 0.00% 0.00% 0.00%
No Plate Out of State Plate Glare on Plate Illegible Plate Plate Obstructed Windshield Glare Driver Obstructed Car Obstructed Emergency Vehicle No DMV Match Found LASD Expired Other Total	1 0 0 0 0 0 0 0 0 0 0 0 0 0 0 0 0 0 0 0	% of Viol 100.00% 0.00% 0.00% 0.00% 0.00% 0.00% 0.00% 0.00% 0.00% 0.00% 0.00% 0.00%	Quantity	% of Viol 0.00% 0.00% 0.00% 0.00% 0.00% 0.00% 0.00% 0.00% 0.00% 0.00% 0.00% 0.00% 0.00%	Quantity	% of Viol 7.14% 0.00% 7.14% 0.00% 0.00% 14.29% 0.00% 0.00% 14.29% 0.00% 42.86%	Quantity 0 0 0 0 0 0 0 0 0 0 0 0 0 0 0 1	% of Viol 7.14% 0.00% 7.14% 0.00% 0.00% 14.29% 0.00% 0.00% 14.29% 0.00% 42.86%	Quantity 0 0 0 0 0 0 0 0 0 0 0 0 0 0 0 1	% of Viol 0.00% 0.00% 0.00% 0.00% 25.00% 0.00% 0.00% 0.00% 0.00% 0.00%
No Plate Out of State Plate Glare on Plate Illegible Plate Plate Obstructed Windshield Glare Driver Obstructed Car Obstructed Emergency Vehicle No DMV Match Found LASD Expired Other Total Framing of Plate Focus / Clarity of Plate Dark Interior	1 0 0 0 0 0 0 0 0 0 0 0 0 0 0 0 0 0 0 0	% of Viol 100.00% 0.00% 0.00% 0.00% 0.00% 0.00% 0.00% 0.00% 0.00% 0.00% 0.00% 0.00% 0.00% 0.00%	Quantity 0 0 0 0 0 0 0 0 0 0 0 0 0 0 0 0 0 0 0	% of Viol 0.00% 0.00% 0.00% 0.00% 0.00% 0.00% 0.00% 0.00% 0.00% 0.00% 0.00% 0.00% 0.00% 0.00%	Quantity	% of Viol 7.14% 0.00% 7.14% 0.00% 0.00% 14.29% 0.00% 0.00% 14.29% 0.00% 14.29% 0.00% 14.29% 0.00% 0.00% 14.29% 0.00% 0.00%	Quantity 0 0 0 0 0 0 0 0 0 0 0 0 0 1	% of Viol 7.14% 0.00% 7.14% 0.00% 0.00% 14.29% 0.00% 0.00% 14.29% 0.00% 14.29% 0.00% 14.29% 0.00% 0.00% 14.29% 0.00%	Quantity 0 0 0 0 0 0 0 0 0 0 0 0 1 0 0	% of Viol 0.00% 0.00% 0.00% 0.00% 25.00% 25.00% 0.00% 0.00% 0.00% 0.00% 0.00% 0.00% 0.00% 0.00%
No Plate Out of State Plate Glare on Plate Illegible Plate Plate Obstructed Windshield Glare Driver Obstructed Car Obstructed Emergency Vehicle No DMV Match Found LASD Expired Other Total Framing of Plate Focus / Clarity of Plate	1 0 0 0 0 0 0 0 0 0 0 0 0 0 0 0 0 0 0 0	% of Viol 100.00% 0.00% 0.00% 0.00% 0.00% 0.00% 0.00% 0.00% 0.00% 0.00% 0.00% 0.00%	Quantity 0	% of Viol 0.00% 0.00% 0.00% 0.00% 0.00% 0.00% 0.00% 0.00% 0.00% 0.00% 0.00% 0.00% 0.00%	Quantity	% of Viol 7.14% 0.00% 7.14% 0.00% 0.00% 14.29% 0.00% 0.00% 14.29% 0.00% 42.86%	Quantity 0 0 0 0 0 0 0 0 0 0 0 0 1 0	% of Viol 7.14% 0.00% 7.14% 0.00% 0.00% 14.29% 0.00% 0.00% 14.29% 0.00% 42.86%	Quantity 0 0 0 0 0 0 0 0 0 0 0 0 1 0 0 0 0 0 0	% of Viol 0.00% 0.00% 0.00% 0.00% 25.00% 0.00% 0.00% 0.00% 0.00% 0.00%
No Plate Out of State Plate Glare on Plate Illegible Plate Plate Obstructed Windshield Glare Driver Obstructed Car Obstructed Emergency Vehicle No DMV Match Found LASD Expired Other Total Framing of Plate Focus / Clarity of Plate Dark Interior Framing of Driver	1 0 0 0 0 0 0 0 0 0 0 0 0 0 0 0 0 0 0 0	% of Viol 100.00% 0.00% 0.00% 0.00% 0.00% 0.00% 0.00% 0.00% 0.00% 0.00% 0.00% 0.00% 0.00% 0.00%	Quantity	% of Viol 0.00% 0.00% 0.00% 0.00% 0.00% 0.00% 0.00% 0.00% 0.00% 0.00% 0.00% 0.00% 0.00% 0.00% 0.00%	Quantity 1 0 1 0 2 0 0 2 0 0 2 0 6 2 4 0 0	% of Viol 7.14% 0.00% 7.14% 0.00% 0.00% 14.29% 0.00% 0.00% 14.29% 0.00% 14.29% 0.00% 0.00% 14.29% 0.00% 0.00% 0.00% 0.00%	Quantity 0 0 0 0 0 0 0 0 0 0 0 0 1 0 0 0 0 0 0 1 0 0	% of Viol 7.14% 0.00% 7.14% 0.00% 0.00% 14.29% 0.00% 0.00% 14.29% 0.00% 14.29% 0.00% 14.29% 0.00% 0.00% 0.00% 0.00%	Quantity 0 0 0 0 0 0 0 0 0 0 0 0 1 0 0 0 0 0 0 0 0 0 0	% of Viol 0.00% 0.00% 0.00% 0.00% 25.00% 25.00% 0.00% 0.00% 0.00% 0.00% 0.00% 0.00% 0.00% 0.00%
No Plate Out of State Plate Glare on Plate Illegible Plate Plate Obstructed Windshield Glare Driver Obstructed Car Obstructed Emergency Vehicle No DMV Match Found LASD Expired Other Total Framing of Plate Focus / Clarity of Plate Dark Interior Framing of Driver Focus / Clarity of Driver	1 0 0 0 0 0 0 0 0 0 0 0 0 0 0 0 0 0 0 0	% of Viol 100.00% 0.00% 0.00% 0.00% 0.00% 0.00% 0.00% 0.00% 0.00% 0.00% 0.00% 0.00% 0.00% 0.00% 0.00%	Ouantity O O O O O O O O O O O O O O O O O O	% of Viol 0.00% 0.00% 0.00% 0.00% 0.00% 0.00% 0.00% 0.00% 0.00% 0.00% 0.00% 0.00% 0.00% 0.00% 0.00%	Quantity 1 0 1 0 0 2 0 0 2 0 6 2 4 0 0 0 0 0	% of Viol 7.14% 0.00% 7.14% 0.00% 0.00% 14.29% 0.00% 0.00% 14.29% 0.00% 14.29% 0.00% 0.00% 0.00% 0.00% 0.00% 0.00%	Quantity 0 0 0 0 0 0 0 0 0 0 0 1 0 0 0 0 0 0 0 0 0 0 0	% of Viol 7.14% 0.00% 7.14% 0.00% 0.00% 14.29% 0.00% 0.00% 14.29% 0.00% 14.29% 0.00% 0.00% 0.00% 0.00% 0.00% 0.00%	Quantity 0	% of Viol 0.00% 0.00% 0.00% 0.00% 25.00% 25.00% 0.00% 0.00% 0.00% 0.00% 0.00% 0.00% 0.00% 0.00% 0.00%
No Plate Out of State Plate Glare on Plate Illegible Plate Plate Obstructed Windshield Glare Driver Obstructed Car Obstructed Emergency Vehicle No DMV Match Found LASD Expired Other Total Framing of Plate Focus / Clarity of Plate Dark Interior Framing of Driver Focus / Clarity of Driver Framing of Car	1 0 0 0 0 0 0 0 0 0 0 0 0 0 0 0 0 0 0 0	% of Viol 100.00% 0.00% 0.00% 0.00% 0.00% 0.00% 0.00% 0.00% 0.00% 0.00% 0.00% 0.00% 0.00% 0.00% 0.00% 0.00%	Ouantity O O O O O O O O O O O O O O O O O O	% of Viol 0.00% 0.00% 0.00% 0.00% 0.00% 0.00% 0.00% 0.00% 0.00% 0.00% 0.00% 0.00% 0.00% 0.00% 0.00% 0.00%	Quantity	% of Viol 7.14% 0.00% 7.14% 0.00% 0.00% 14.29% 0.00% 0.00% 14.29% 0.00% 14.29% 0.00% 0.00% 0.00% 0.00% 0.00% 0.00% 0.00% 0.00%	Quantity 0 0 0 0 0 0 0 0 0 0 0 1 0 0 0 0 0 0 0 0 0 0 0 0	% of Viol 7.14% 0.00% 7.14% 0.00% 0.00% 14.29% 0.00% 0.00% 14.29% 0.00% 14.29% 0.00% 0.00% 0.00% 0.00% 0.00% 0.00% 0.00%	Quantity	% of Viol 0.00% 0.00% 0.00% 0.00% 25.00% 0.00% 0.00% 0.00% 0.00% 0.00% 0.00% 0.00% 0.00% 0.00% 0.00% 0.00%
No Plate Out of State Plate Glare on Plate Illegible Plate Plate Obstructed Windshield Glare Driver Obstructed Emergency Vehicle No DMV Match Found LASD Expired Other Total Framing of Plate Focus / Clarity of Plate Dark Interior Framing of Car Data Error	1 0 0 0 0 0 0 0 0 0 0 0 0 0 0 0 0 0 0 0	% of Viol 100.00% 0.00% 0.00% 0.00% 0.00% 0.00% 0.00% 0.00% 0.00% 0.00% 0.00% 0.00% 0.00% 0.00% 0.00% 0.00% 0.00% 0.00%	Ouantity O O O O O O O O O O O O O O O O O O	% of Viol 0.00% 0.00% 0.00% 0.00% 0.00% 0.00% 0.00% 0.00% 0.00% 0.00% 0.00% 0.00% 0.00% 0.00% 0.00% 0.00% 0.00%	Quantity 1 0 1 0 2 0 0 2 0 6 2 4 0 0 0 0 0 0 0 0 0 0 0	% of Viol 7.14% 0.00% 7.14% 0.00% 0.00% 14.29% 0.00% 0.00% 14.29% 0.00% 14.29% 0.00% 0.00% 0.00% 0.00% 0.00% 0.00% 0.00% 0.00%	Quantity 0 0 0 0 0 0 0 0 0 0 0 1 0 0 0 0 0 0 0 0 0 0 0 0	% of Viol 7.14% 0.00% 7.14% 0.00% 0.00% 14.29% 0.00% 0.00% 14.29% 0.00% 14.29% 0.00% 0.00% 0.00% 0.00% 0.00% 0.00% 0.00% 0.00%	Quantity 0	% of Viol 0.00% 0.00% 0.00% 0.00% 25.00% 0.00% 0.00% 0.00% 0.00% 0.00% 0.00% 0.00% 0.00% 0.00% 0.00% 0.00% 0.00%
No Plate Out of State Plate Glare on Plate Illegible Plate Plate Obstructed Windshield Glare Driver Obstructed Emergency Vehicle No DMV Match Found LASD Expired Other Total Framing of Plate Focus / Clarity of Plate Dark Interior Framing of Car Data Error Exposure	1 0 0 0 0 0 0 0 0 0 0 0 0 0 0 0 0 0 0 0	% of Viol 100.00% 0.00% 0.00% 0.00% 0.00% 0.00% 0.00% 0.00% 0.00% 0.00% 0.00% 0.00% 0.00% 0.00% 0.00% 0.00% 0.00% 0.00% 0.00% 0.00%	Ouantity O O O O O O O O O O O O O O O O O O	% of Viol 0.00%	Quantity	% of Viol 7.14% 0.00% 7.14% 0.00% 0.00% 0.00% 14.29% 0.00% 0.00% 14.29% 0.00% 0.00% 0.00% 0.00% 0.00% 0.00% 0.00% 0.00% 0.00% 0.00% 0.00%	Quantity 0 0 0 0 0 0 0 0 0 0 0 1 0 0 0 0 0 0 0 0 0 0 0 0 0 0	% of Viol 7.14% 0.00% 7.14% 0.00% 0.00% 14.29% 0.00% 0.00% 14.29% 0.00% 14.29% 0.00% 0.00% 0.00% 0.00% 0.00% 0.00% 0.00% 0.00% 0.00%	Quantity 0	% of Viol 0.00% 0.00% 0.00% 0.00% 25.00% 0.00% 0.00% 0.00% 0.00% 0.00% 0.00% 0.00% 0.00% 0.00% 0.00% 0.00% 0.00% 0.00%
No Plate Out of State Plate Glare on Plate Illegible Plate Plate Obstructed Windshield Glare Driver Obstructed Emergency Vehicle No DMV Match Found LASD Expired Other Total Framing of Plate Focus / Clarity of Plate Dark Interior Framing of Driver Focus / Clarity of Driver Framing of Car Data Error Exposure Equipment Malfunction	1 0 0 0 0 0 0 0 0 0 0 0 0 0 0 0 0 0 0 0	% of Viol 100.00% 0.00%	Ouantity O O O O O O O O O O O O O O O O O O	% of Viol 0.00%	Quantity	% of Viol 7.14% 0.00% 7.14% 0.00% 0.00% 0.00% 14.29% 0.00% 0.00% 14.29% 0.00% 0.00% 0.00% 0.00% 0.00% 0.00% 0.00% 0.00% 0.00% 0.00% 0.00%	Quantity 0 0 0 0 0 0 0 0 0 0 1 0 0 0 0 0 0 0 0 0 0 0 0 0 0 0	% of Viol 7.14% 0.00% 7.14% 0.00% 0.00% 14.29% 0.00% 0.00% 14.29% 0.00% 14.29% 0.00% 0.00% 0.00% 0.00% 0.00% 0.00% 0.00% 0.00% 0.00% 0.00%	Quantity 0	% of Viol 0.00% 0.00% 0.00% 25.00% 25.00% 0.00% 0.00% 0.00% 0.00% 0.00% 0.00% 0.00% 0.00% 0.00% 0.00% 0.00% 0.00% 0.00%



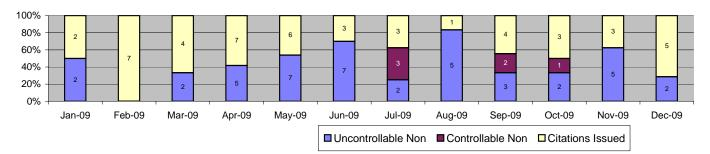
Location 421: EB Vernon Avenue @ Long Beach Boulevard



- ·		Dec-09	3 Mon	th Average	Year to	Date Total	Year to Da	ite Average	2008	Average
Events	Quantity	% of Events	Quantity	% of Events	Quantity	% of Events	Quantity	% of Events	Quantity	% of Events
Non Violations	3	42.9%	2	16.8%	25	21.6%	2	20.0%	3	13.8%
Violations	4	57.1%	8	83.2%	91	78.4%	7	80.0%	9	86.2%
Total Events	7	100.0%	10	100.0%	116	100.0%	9	100.0%	11	100.0%
Violations	Quantity	% of Viol	Quantity	% of Viol	Quantity	% of Viol	Quantity	% of Viol	Quantity	% of Viol
Uncont. Non-Issued Viol	2	50.0%	5	65.2%	49	53.8%	4	57.7%	5	47.1%
Cont. Non-Issued Viol	2	50.0%	1	17.4%	17	18.7%	1	19.2%	2	24.9%
Citations	0	0.0%	1	17.4%	25	27.5%	2	23.1%	2	28.0%
Vehicle Count-All Lanes	20	91,568	2'	74,002	4.5	88,748	395	,974	41	3,366
Av. Violation Speed		18.25		17.84		6.00		5.50		2.29
Av. Issued Speed		0.00		15.33		2.87		.81		1.40
Av. Violation Sec.		7.15		17.16		8.62		3.60		8.32
Av. Issued Sec.		0.00		6.88		8.63		5.91		2.88
Cal. Days/Enforc. Days	31	31	30	30	365	365	31	31	31	31
Daily Citation Yield	0.00	0.00	0.04	0.01	0.07	0.00	0.06	0.01	0.06	0.06
Cit /Viol. Iss. Rate		0%		17% 50%		27% 60%		% %		21% 19%
Controllable Iss. Rate		Dec-09		th Average		Date Total		ite Average		Average
Non - Violations	Quantity	% of Events	Quantity	% of Events	Quantity	% of Events	Quantity	% of Events	Quantity	% of Events
Rear Axle Violation	0	0.00%	Quariiny 1	6.90%	<i>Quality</i> 5	4.31%	Quantity 1	6.15%	Quantity 1	1.15%
Gate Down - No Train	0	0.00%	0	0.00%	0	0.00%	0	0.13%	0	0.00%
Train Activation	0	0.00%	0	0.00%	0	0.00%	0	0.00%	0	0.00%
Right Turn	0	0.00%	0	0.00%	0	0.00%	0	0.00%	0	0.00%
No Violation Occurred	3	42.86%	1	13.79%	20	17.24%	1	13.85%	2	12.64%
Total Non Violations	3	42.86%	2	20.69%	25	21.55%	2	20.00%	3	13.79%
Non - Issued	Quantity	% of Viol	Quantity	% of Viol	Quantity	% of Viol	Quantity	% of Viol	Quantity	% of Viol
No Plate	0	0.00%	0	4.35%	6	6.59%	0	5.77%	Quartity ()	7.56%
Out of State Plate	0	0.00%	0	4.35%	2	2.20%	0	1.92%	0	0.44%
Glare on Plate		0.00%	0	0.00%	0		0	0.00%	0	0.00%
Illegible Plate	0					0.00%				0.0070
	0					0.00%			_	0.44%
V	0	0.00%	0	4.35%	1	1.10%	0	1.92%	0	0.44% 3.56%
Plate Obstructed		0.00% 0.00%		4.35% 21.74%	1 7	1.10% 7.69%		1.92% 13.46%	_	3.56%
Plate Obstructed Windshield Glare	0	0.00% 0.00% 25.00%	0 2	4.35% 21.74% 17.39%	1	1.10% 7.69% 9.89%	0	1.92% 13.46% 9.62%	0	3.56% 0.89%
Plate Obstructed Windshield Glare Driver Obstructed	0 0 1	0.00% 0.00% 25.00% 0.00%	0 2 1	4.35% 21.74% 17.39% 0.00%	1 7 9	1.10% 7.69% 9.89% 1.10%	0 1 1	1.92% 13.46% 9.62% 0.00%	0 1 1	3.56%
Plate Obstructed Windshield Glare	0 0 1 0	0.00% 0.00% 25.00%	0 2 1 0	4.35% 21.74% 17.39%	1 7 9	1.10% 7.69% 9.89%	0 1 1 0	1.92% 13.46% 9.62%	0 1 1 0	3.56% 0.89% 0.44%
Plate Obstructed Windshield Glare Driver Obstructed Car Obstructed	0 0 1 0	0.00% 0.00% 25.00% 0.00%	0 2 1 0 0	4.35% 21.74% 17.39% 0.00% 0.00%	1 7 9 1 8	1.10% 7.69% 9.89% 1.10% 8.79%	0 1 1 0 1	1.92% 13.46% 9.62% 0.00% 7.69%	0 1 1 0 1	3.56% 0.89% 0.44% 8.00%
Plate Obstructed Windshield Glare Driver Obstructed Car Obstructed Emergency Vehicle	0 0 1 0 0	0.00% 0.00% 25.00% 0.00% 0.00%	0 2 1 0 0	4.35% 21.74% 17.39% 0.00% 0.00% 4.35%	1 7 9 1 8 2	1.10% 7.69% 9.89% 1.10% 8.79% 2.20%	0 1 1 0 1 0	1.92% 13.46% 9.62% 0.00% 7.69% 1.92%	0 1 1 0 1	3.56% 0.89% 0.44% 8.00% 0.89%
Plate Obstructed Windshield Glare Driver Obstructed Car Obstructed Emergency Vehicle No DMV Match Found	0 0 1 0 0 0	0.00% 0.00% 25.00% 0.00% 0.00% 0.00% 25.00%	0 2 1 0 0 0	4.35% 21.74% 17.39% 0.00% 0.00% 4.35% 8.70%	1 7 9 1 8 2 13	1.10% 7.69% 9.89% 1.10% 8.79% 2.20% 14.29%	0 1 1 0 1 0 1	1.92% 13.46% 9.62% 0.00% 7.69% 1.92% 15.38%	0 1 1 0 1 0	3.56% 0.89% 0.44% 8.00% 0.89% 24.89%
Plate Obstructed Windshield Glare Driver Obstructed Car Obstructed Emergency Vehicle No DMV Match Found LASD Expired	0 0 1 0 0 0 0	0.00% 0.00% 25.00% 0.00% 0.00% 0.00% 25.00% 0.00%	0 2 1 0 0 0 0 1	4.35% 21.74% 17.39% 0.00% 0.00% 4.35% 8.70% 0.00%	1 7 9 1 8 2 13 0	1.10% 7.69% 9.89% 1.10% 8.79% 2.20% 14.29% 0.00%	0 1 1 0 1 0 1 0	1.92% 13.46% 9.62% 0.00% 7.69% 1.92% 15.38% 0.00%	0 1 1 0 1 0 1 0	3.56% 0.89% 0.44% 8.00% 0.89% 24.89% 0.00%
Plate Obstructed Windshield Glare Driver Obstructed Car Obstructed Emergency Vehicle No DMV Match Found LASD Expired Other Total	0 0 1 0 0 0 0 1 1	0.00% 0.00% 25.00% 0.00% 0.00% 0.00% 25.00% 0.00% 50.00%	0 2 1 0 0 0 0 1 0	4.35% 21.74% 17.39% 0.00% 0.00% 4.35% 8.70% 0.00% 65.22%	1 7 9 1 8 2 13 0 0	1.10% 7.69% 9.89% 1.10% 8.79% 2.20% 14.29% 0.00% 53.85%	0 1 1 0 1 0 1 0 1 0	1.92% 13.46% 9.62% 0.00% 7.69% 1.92% 15.38% 0.00% 57.69%	0 1 1 0 1 0 1 0	3.56% 0.89% 0.44% 8.00% 0.89% 24.89% 0.00%
Plate Obstructed Windshield Glare Driver Obstructed Car Obstructed Emergency Vehicle No DMV Match Found LASD Expired Other Total Framing of Plate	0 0 1 0 0 0 0 1 0 0 2	0.00% 0.00% 25.00% 0.00% 0.00% 0.00% 25.00% 0.00% 0.00%	0 2 1 0 0 0 0 1 0 0 5	4.35% 21.74% 17.39% 0.00% 0.00% 4.35% 8.70% 0.00%	1 7 9 1 8 2 13 0 0 49	1.10% 7.69% 9.89% 1.10% 8.79% 2.20% 14.29% 0.00% 53.85%	0 1 1 0 1 0 1 0 1 0 0 4	1.92% 13.46% 9.62% 0.00% 7.69% 1.92% 15.38% 0.00%	0 1 1 0 1 0 1 0 1 0 0 5	3.56% 0.89% 0.44% 8.00% 0.89% 24.89% 0.00% 47.11% 0.89%
Plate Obstructed Windshield Glare Driver Obstructed Car Obstructed Emergency Vehicle No DMV Match Found LASD Expired Other Total	0 0 1 0 0 0 0 1 0 0 2	0.00% 0.00% 25.00% 0.00% 0.00% 0.00% 25.00% 0.00% 50.00%	0 2 1 0 0 0 1 0 0 5	4.35% 21.74% 17.39% 0.00% 0.00% 4.35% 8.70% 0.00% 0.00% 65.22%	1 7 9 1 8 2 13 0 0 49 1	1.10% 7.69% 9.89% 1.10% 8.79% 2.20% 14.29% 0.00% 53.85%	0 1 1 0 1 0 1 0 1 0 4	1.92% 13.46% 9.62% 0.00% 7.69% 1.92% 15.38% 0.00% 57.69%	0 1 1 0 1 0 1 0 1 0 0 5	3.56% 0.89% 0.44% 8.00% 0.89% 24.89% 0.00% 47.11%
Plate Obstructed Windshield Glare Driver Obstructed Car Obstructed Emergency Vehicle No DMV Match Found LASD Expired Other Total Framing of Plate Focus / Clarity of Plate Dark Interior	0 0 1 0 0 0 0 1 0 0 2	0.00% 0.00% 25.00% 0.00% 0.00% 0.00% 25.00% 0.00% 0.00% 0.00%	0 2 1 0 0 0 1 0 0 5	4.35% 21.74% 17.39% 0.00% 0.00% 4.35% 8.70% 0.00% 0.00% 65.22% 0.00%	1 7 9 1 8 2 13 0 0 49 1 6	1.10% 7.69% 9.89% 1.10% 8.79% 2.20% 14.29% 0.00% 53.85% 1.10% 6.59%	0 1 1 0 1 0 1 0 1 0 4	1.92% 13.46% 9.62% 0.00% 7.69% 1.92% 15.38% 0.00% 57.69% 0.00% 57.769%	0 1 1 0 1 0 1 0 0 1 0 0 5 5	3.56% 0.89% 0.44% 8.00% 0.89% 24.89% 0.00% 47.11% 0.89% 3.11%
Plate Obstructed Windshield Glare Driver Obstructed Car Obstructed Emergency Vehicle No DMV Match Found LASD Expired Other Total Framing of Plate Focus / Clarity of Plate	0 0 1 0 0 0 0 1 0 0 2	0.00% 0.00% 25.00% 0.00% 0.00% 0.00% 25.00% 0.00% 0.00% 0.00% 0.00%	0 2 1 0 0 0 1 0 0 5 5	4.35% 21.74% 17.39% 0.00% 0.00% 4.35% 8.70% 0.00% 0.00% 65.22% 0.00% 17.39%	1 7 9 1 8 2 13 0 0 49 1 6 5	1.10% 7.69% 9.89% 1.10% 8.79% 2.20% 14.29% 0.00% 53.85% 1.10% 6.59% 5.49%	0 1 1 0 1 0 1 0 0 4	1.92% 13.46% 9.62% 0.00% 7.69% 1.92% 15.38% 0.00% 57.69% 0.00% 57.769%	0 1 1 0 1 0 1 0 0 5 5	3.56% 0.89% 0.44% 8.00% 0.89% 24.89% 0.00% 47.11% 0.89% 3.11% 0.00%
Plate Obstructed Windshield Glare Driver Obstructed Car Obstructed Emergency Vehicle No DMV Match Found LASD Expired Other Total Framing of Plate Focus / Clarity of Plate Dark Interior Framing of Driver	0 0 1 0 0 0 0 1 0 0 2 0 0	0.00% 0.00% 25.00% 0.00% 0.00% 0.00% 25.00% 0.00% 0.00% 50.00% 0.00% 0.00%	0 2 1 0 0 0 1 0 0 5 5	4.35% 21.74% 17.39% 0.00% 0.00% 4.35% 8.70% 0.00% 65.22% 0.00% 17.39% 0.00%	1 7 9 1 8 2 13 0 0 49 1 6 5 5 0	1.10% 7.69% 9.89% 1.10% 8.79% 2.20% 14.29% 0.00% 53.85% 1.10% 6.59% 5.49% 0.00%	0 1 1 0 1 0 1 0 0 0 4 0 0	1.92% 13.46% 9.62% 0.00% 7.69% 1.92% 15.38% 0.00% 57.69% 0.00% 57.79% 9.62% 0.00%	0 1 1 0 1 0 1 0 0 0 5 5	3.56% 0.89% 0.44% 8.00% 0.89% 24.89% 0.00% 47.11% 0.89% 3.11% 0.00% 0.00%
Plate Obstructed Windshield Glare Driver Obstructed Car Obstructed Emergency Vehicle No DMV Match Found LASD Expired Other Total Framing of Plate Focus / Clarity of Plate Dark Interior Framing of Driver Focus / Clarity of Driver	0 0 0 1 0 0 0 1 0 0 2 0 0 1 0 0	0.00% 0.00% 0.00% 0.00% 0.00% 0.00% 0.00% 0.00% 0.00% 0.00% 0.00% 0.00% 0.00% 0.00% 0.00%	0 2 1 0 0 0 1 0 0 5 0 5	4.35% 21.74% 17.39% 0.00% 0.00% 4.35% 8.70% 0.00% 65.22% 0.00% 17.39% 0.00% 0.00%	1 7 9 1 8 2 13 0 0 49 1 6 5 0 0 0	1.10% 7.69% 9.89% 1.10% 8.79% 2.20% 14.29% 0.00% 53.85% 1.10% 6.59% 5.49% 0.00%	0 1 1 0 1 0 1 0 0 0 4 0 0 1 0 0 1 0 0 1 0 0 0 0	1.92% 13.46% 9.62% 0.00% 7.69% 1.92% 15.38% 0.00% 57.69% 0.00% 57.69% 0.00% 0.00% 5.77% 9.62% 0.00% 0.00%	0 1 1 0 1 0 1 0 0 0 5 1 0 0 0 5 1	3.56% 0.89% 0.44% 8.00% 0.89% 24.89% 0.00% 47.11% 0.89% 3.11% 0.00% 0.00% 0.89%
Plate Obstructed Windshield Glare Driver Obstructed Car Obstructed Emergency Vehicle No DMV Match Found LASD Expired Other Total Framing of Plate Focus / Clarity of Plate Dark Interior Framing of Driver Focus / Clarity of Driver Framing of Car	0 0 0 1 0 0 0 1 0 2 0 0 0 1 0 0 0 0 0 0	0.00% 0.00% 0.00% 0.00% 0.00% 0.00% 0.00% 0.00% 0.00% 0.00% 0.00% 0.00% 0.00% 0.00% 0.00% 0.00%	0 2 1 0 0 0 1 0 0 5 0 5	4.35% 21.74% 17.39% 0.00% 0.00% 4.35% 8.70% 0.00% 65.22% 0.00% 17.39% 0.00% 0.00% 0.00%	1 7 9 1 8 2 13 0 0 49 1 6 5 0 0 3 3	1.10% 7.69% 9.89% 1.10% 8.79% 2.20% 14.29% 0.00% 53.85% 1.10% 6.59% 5.49% 0.00% 0.00% 3.30%	0 1 1 0 1 0 1 0 0 4 0 0 0 1 0 0 1 0 0 1 0 0 0 0	1.92% 13.46% 9.62% 0.00% 7.69% 1.92% 15.38% 0.00% 57.69% 0.00% 57.69% 0.00% 5.77% 9.62% 0.00% 0.00% 1.92%	0 1 1 0 1 0 1 0 0 5 1 0 0 5 1 0 0 0 0 0	3.56% 0.89% 0.44% 8.00% 0.89% 24.89% 0.00% 47.11% 0.89% 3.11% 0.00% 0.00% 0.89% 5.78%
Plate Obstructed Windshield Glare Driver Obstructed Car Obstructed Emergency Vehicle No DMV Match Found LASD Expired Other Total Framing of Plate Focus / Clarity of Plate Dark Interior Framing of Driver Focus / Clarity of Driver Framing of Car Data Error	0 0 0 1 0 0 0 1 0 2 0 0 0 1 0 0 0 1 0 0 0 0	0.00% 0.00% 0.00% 0.00% 0.00% 0.00% 0.00% 0.00% 0.00% 0.00% 0.00% 0.00% 0.00% 0.00% 0.00% 0.00% 0.00%	0 2 1 0 0 0 0 1 0 5 0 0 5 0 0 1 0 0 0 0 0 0	4.35% 21.74% 17.39% 0.00% 0.00% 4.35% 8.70% 0.00% 65.22% 0.00% 17.39% 0.00% 0.00% 0.00% 0.00%	1 7 9 1 8 2 13 0 0 49 1 6 5 0 0 3 3 0 0	1.10% 7.69% 9.89% 1.10% 8.79% 2.20% 14.29% 0.00% 53.85% 1.10% 6.59% 5.49% 0.00% 0.00% 3.30% 0.00%	0 1 1 0 1 0 1 0 0 0 4 0 0 0 1 0 0 0 1 0 0 0 0	1.92% 13.46% 9.62% 0.00% 7.69% 1.92% 15.38% 0.00% 57.69% 0.00% 57.69% 0.00% 5.77% 9.62% 0.00% 1.92% 0.00%	0 1 1 0 1 0 1 0 0 5 1 1 0 0 0 5 1 0 0 0 0	3.56% 0.89% 0.44% 8.00% 0.89% 24.89% 0.00% 47.11% 0.89% 3.11% 0.00% 0.00% 0.89% 5.78% 0.00%
Plate Obstructed Windshield Glare Driver Obstructed Car Obstructed Emergency Vehicle No DMV Match Found LASD Expired Other Total Framing of Plate Focus / Clarity of Plate Dark Interior Framing of Driver Focus / Clarity of Driver Framing of Car Data Error Exposure Equipment Malfunction LASD Return	0 0 0 1 0 0 0 0 1 0 2 0 0 0 1 0 0 0 0 1 0 0 0 0	0.00% 0.00% 0.00% 0.00% 0.00% 0.00% 0.00% 0.00% 0.00% 0.00% 0.00% 0.00% 0.00% 0.00% 0.00% 0.00% 0.00%	0 2 1 0 0 0 0 1 0 5 0 0 5 0 0 1 0 0 0 0 0 0	4.35% 21.74% 17.39% 0.00% 0.00% 4.35% 8.70% 0.00% 65.22% 0.00% 17.39% 0.00% 0.00% 0.00% 0.00% 0.00%	1 7 9 1 8 2 13 0 0 49 1 6 5 0 0 3 3 0 0 0	1.10% 7.69% 9.89% 1.10% 8.79% 2.20% 14.29% 0.00% 53.85% 1.10% 6.59% 5.49% 0.00% 0.00% 3.30% 0.00% 1.10%	0 1 1 0 1 0 1 0 0 4 0 0 0 1 0 0 0 1 0 0 0 0	1.92% 13.46% 9.62% 0.00% 7.69% 1.92% 15.38% 0.00% 57.69% 0.00% 57.69% 0.00% 1.92% 0.00% 0.00% 0.00%	0 1 1 0 1 0 1 0 0 5 1 1 0 0 0 5 1 0 0 0 0	3.56% 0.89% 0.44% 8.00% 0.89% 24.89% 0.00% 47.11% 0.89% 3.11% 0.00% 0.00% 0.89% 5.78% 0.00% 0.44%
Plate Obstructed Windshield Glare Driver Obstructed Car Obstructed Emergency Vehicle No DMV Match Found LASD Expired Other Total Framing of Plate Focus / Clarity of Plate Dark Interior Framing of Driver Focus / Clarity of Driver Framing of Car Data Error Exposure Equipment Malfunction	0 0 0 1 0 0 0 1 0 0 2 0 0 0 1 0 0 0 0 0	0.00% 0.00% 0.00% 0.00% 0.00% 0.00% 0.00% 0.00% 0.00% 0.00% 0.00% 0.00% 0.00% 0.00% 0.00% 0.00% 0.00% 0.00% 0.00% 0.00%	0 2 1 0 0 0 0 1 0 5 0 0 0 1 0 0 0 0 0 0 0 0	4.35% 21.74% 17.39% 0.00% 0.00% 4.35% 8.70% 0.00% 65.22% 0.00% 17.39% 0.00% 0.00% 0.00% 0.00% 0.00%	1 7 9 1 8 2 13 0 0 49 1 6 5 0 0 0 3 0 0 1 1	1.10% 7.69% 9.89% 1.10% 8.79% 2.20% 14.29% 0.00% 53.85% 1.10% 6.59% 5.49% 0.00% 0.00% 3.30% 0.00% 1.10%	0 1 1 0 1 0 1 0 0 0 4 0 0 0 1 0 0 0 1 0 0 0 0	1.92% 13.46% 9.62% 0.00% 7.69% 1.92% 15.38% 0.00% 57.69% 0.00% 57.69% 0.00% 1.92% 0.00% 1.92%	0 1 1 0 1 0 1 0 0 5 1 1 0 0 0 5 1 1 0 0 0 0	3.56% 0.89% 0.44% 8.00% 0.89% 24.89% 0.00% 47.11% 0.89% 3.11% 0.00% 0.00% 0.89% 5.78% 0.00% 0.44% 2.22%



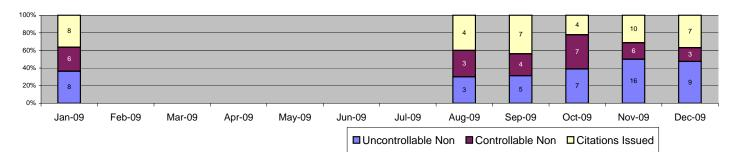
Location 821: EB Century Boulevard @ Grandee Avenue



- ·	L	Dec-09	3 Mon	th Average	Year to	Date Total	Year to Da	ite Average	2008	'Average
Events	Quantity	% of Events	Quantity	% of Events	Quantity	% of Events	Quantity	% of Events	Quantity	% of Events
Non Violations	2	22.2%	5	17.0%	47	32.9%	4	34.1%	1	20.2%
Violations	7	77.8%	8	83.0%	96	67.1%	8	65.9%	8	79.8%
Total Events	9	100.0%	13	100.0%	143	100.0%	12	100.0%	9	100.0%
Violations	Quantity	% of Viol	Quantity	% of Viol	Quantity	% of Viol	Quantity	% of Viol	Quantity	% of Viol
Uncont. Non-Issued Viol	2	28.6%	3	43.5%	42	43.8%	3	37.5%	2	39.8%
Cont. Non-Issued Viol	0	0.0%	1	13.0%	6	6.3%	1	10.7%	3	33.3%
Citations	5	71.4%	3	43.5%	48	50.0%	4	51.8%	2	26.9%
Vehicle Count-All Lanes	20	90,778	2'	77,014	3.4	80,412	294	,923	31	17,965
Av. Violation Speed		20.00		14.18		5.32		.69		13.35
Av. Issued Speed		20.40		13.75		4.55		.48		11.35
Av. Violation Sec.		7.73		10.33		6.10		.18		10.75
Av. Issued Sec.		8.08		7.33		1.73		2.26		6.44
	24	24	i.							
Cal. Days/Enforc. Days	31	31 0.02	30	30	365	365 0.00	31	31	0.07	0.08
Daily Citation Yield Cit /Viol. Iss. Rate	0.16	71%	0.11	0.01 43%	0.13	0.00 50%	0.14	%		28%
Controllable Iss. Rate		100%		4 3% 77%		89%		%		40%
CONTROLLADIE ISS. Rate		Dec-09		th Average		Date Total		nte Average		Average
Non - Violations	Quantity	% of Events	Quantity	% of Events	Quantity	% of Events	Quantity	% of Events	Quantity	% of Events
Rear Axle Violation	0	0.00%	1	5.26%	3	2.10%	0	2.35%	0	0.00%
Gate Down - No Train	0	0.00%	0	2.63%	7	4.90%	1	5.88%	0	0.00%
Train Activation	0	0.00%	0	0.00%	0	0.00%	0	0.00%	0	0.00%
Right Turn	0	0.00%	0	0.00%	0	0.00%	0	0.00%	0	0.00%
No Violation Occurred	2	22.22%	4	31.58%	37	25.87%	3	25.88%	1	20.24%
Total Non Violations	2	22.22%	5	39.47%	47	32.87%	4	34.12%	1	20.24%
Non - Issued	Quantity	% of Viol	Quantity	% of Viol	Quantity	% of Viol	Quantity	% of Viol	Quantity	% of Vial
Non - Issued	Quantity 1	% of Viol 14.29%	Quantity 1	% of Viol 8.70%	Quantity 7	% of Viol 7.29%	Quantity ()	% of Viol 5.36%	Quantity 1	% of Viol 12.44%
No Plate		14.29%	1	8.70%	Quantity 7	7.29%	Quantity 0 0	5.36%	Quantity 1	12.44%
	1			8.70% 0.00%	7	7.29% 0.00%	0		1	12.44% 1.99%
No Plate Out of State Plate Glare on Plate	1 0	14.29% 0.00%	1 0	8.70%	7 0	7.29%	0	5.36% 0.00%	1 0	12.44%
No Plate Out of State Plate	1 0 0	14.29% 0.00% 0.00%	1 0 0	8.70% 0.00% 0.00%	7 0 0	7.29% 0.00% 0.00%	0 0 0	5.36% 0.00% 0.00%	1 0 0	12.44% 1.99% 0.00%
No Plate Out of State Plate Glare on Plate Illegible Plate	1 0 0 0	14.29% 0.00% 0.00% 0.00%	1 0 0 0	8.70% 0.00% 0.00% 4.35%	7 0 0 2	7.29% 0.00% 0.00% 2.08%	0 0 0 0	5.36% 0.00% 0.00% 3.57%	1 0 0 0	12.44% 1.99% 0.00% 1.00%
No Plate Out of State Plate Glare on Plate Illegible Plate Plate Obstructed	1 0 0 0 0	14.29% 0.00% 0.00% 0.00% 0.00%	1 0 0 0 0	8.70% 0.00% 0.00% 4.35% 0.00%	7 0 0 2 1	7.29% 0.00% 0.00% 2.08% 1.04% 14.58% 1.04%	0 0 0 0	5.36% 0.00% 0.00% 3.57% 0.00%	1 0 0 0 0	12.44% 1.99% 0.00% 1.00% 0.50%
No Plate Out of State Plate Glare on Plate Illegible Plate Plate Obstructed Windshield Glare	1 0 0 0 0 0	14.29% 0.00% 0.00% 0.00% 0.00% 14.29%	1 0 0 0 0 0	8.70% 0.00% 0.00% 4.35% 0.00% 4.35%	7 0 0 2 1 14	7.29% 0.00% 0.00% 2.08% 1.04% 14.58%	0 0 0 0 0	5.36% 0.00% 0.00% 3.57% 0.00% 14.29%	1 0 0 0 0 0	12.44% 1.99% 0.00% 1.00% 0.50% 1.99%
No Plate Out of State Plate Glare on Plate Illegible Plate Plate Obstructed Windshield Glare Driver Obstructed Car Obstructed Emergency Vehicle	1 0 0 0 0 0 1 0 0	14.29% 0.00% 0.00% 0.00% 0.00% 14.29% 0.00% 0.00%	1 0 0 0 0 0 0 0	8.70% 0.00% 0.00% 4.35% 0.00% 4.35% 0.00% 0.00%	7 0 0 2 1 14 1 0 3	7.29% 0.00% 0.00% 2.08% 1.04% 14.58% 1.04% 0.00% 3.13%	0 0 0 0 0 1 0 0	5.36% 0.00% 0.00% 3.57% 0.00% 14.29% 0.00% 0.00% 1.79%	1 0 0 0 0 0 0 0	12.44% 1.99% 0.00% 1.00% 0.50% 1.99% 0.00%
No Plate Out of State Plate Glare on Plate Illegible Plate Plate Obstructed Windshield Glare Driver Obstructed Car Obstructed Emergency Vehicle No DMV Match Found	1 0 0 0 0 1 1 0 0	14.29% 0.00% 0.00% 0.00% 0.00% 14.29% 0.00% 0.00% 0.00% 0.00%	1 0 0 0 0 0 0 0 0	8.70% 0.00% 0.00% 4.35% 0.00% 4.35% 0.00% 0.00% 0.00% 4.35%	7 0 0 2 1 14 1 0 3	7.29% 0.00% 0.00% 2.08% 1.04% 14.58% 1.04% 0.00% 3.13% 9.38%	0 0 0 0 0 1 0 0 0 0 0	5.36% 0.00% 0.00% 3.57% 0.00% 14.29% 0.00% 0.00% 1.79% 3.57%	1 0 0 0 0 0 0 0 0 0	12.44% 1.99% 0.00% 1.00% 0.50% 1.99% 0.00% 0.00% 1.00%
No Plate Out of State Plate Glare on Plate Illegible Plate Plate Obstructed Windshield Glare Driver Obstructed Car Obstructed Emergency Vehicle No DMV Match Found LASD Expired	1 0 0 0 0 1 0 0 0 0 0 0	14.29% 0.00% 0.00% 0.00% 0.00% 14.29% 0.00% 0.00% 0.00% 0.00% 0.00%	1 0 0 0 0 0 0 0 0 0 0	8.70% 0.00% 0.00% 4.35% 0.00% 4.35% 0.00% 0.00% 0.00% 0.00% 4.35% 21.74%	7 0 0 2 1 14 1 0 3 9	7.29% 0.00% 0.00% 2.08% 1.04% 14.58% 1.04% 0.00% 3.13% 9.38% 5.21%	0 0 0 0 0 1 0 0 0 0 0 0 0	5.36% 0.00% 0.00% 3.57% 0.00% 14.29% 0.00% 0.00% 1.79% 3.57% 8.93%	1 0 0 0 0 0 0 0 0 0 0	12.44% 1.99% 0.00% 1.00% 0.50% 1.99% 0.00% 0.00% 1.00% 1.49%
No Plate Out of State Plate Glare on Plate Illegible Plate Plate Obstructed Windshield Glare Driver Obstructed Car Obstructed Emergency Vehicle No DMV Match Found LASD Expired Other	1 0 0 0 0 1 0 0 0 0 0 0 0 0 0 0 0 0 0 0	14.29% 0.00% 0.00% 0.00% 0.00% 14.29% 0.00% 0.00% 0.00% 0.00% 0.00%	1 0 0 0 0 0 0 0 0 0 0 0 0	8.70% 0.00% 0.00% 4.35% 0.00% 4.35% 0.00% 0.00% 0.00% 4.35% 21.74% 0.00%	7 0 0 2 1 14 1 0 3 9 5	7.29% 0.00% 0.00% 2.08% 1.04% 14.58% 1.04% 0.00% 3.13% 9.38% 5.21% 0.00%	0 0 0 0 0 1 0 0 0 0 0	5.36% 0.00% 0.00% 3.57% 0.00% 14.29% 0.00% 0.00% 1.79% 3.57% 8.93% 0.00%	1 0 0 0 0 0 0 0 0 0 0 0	12.44% 1.99% 0.00% 1.00% 0.50% 1.99% 0.00% 1.00% 1.00% 1.42% 1.49% 3.98%
No Plate Out of State Plate Glare on Plate Illegible Plate Plate Obstructed Windshield Glare Driver Obstructed Car Obstructed Emergency Vehicle No DMV Match Found LASD Expired	1 0 0 0 0 1 0 0 0 0 0 0 0	14.29% 0.00% 0.00% 0.00% 0.00% 14.29% 0.00% 0.00% 0.00% 0.00% 0.00%	1 0 0 0 0 0 0 0 0 0 0	8.70% 0.00% 0.00% 4.35% 0.00% 4.35% 0.00% 0.00% 0.00% 0.00% 4.35% 21.74%	7 0 0 2 1 14 1 0 3 9	7.29% 0.00% 0.00% 2.08% 1.04% 14.58% 1.04% 0.00% 3.13% 9.38% 5.21%	0 0 0 0 0 1 0 0 0 0 0 0 0	5.36% 0.00% 0.00% 3.57% 0.00% 14.29% 0.00% 0.00% 1.79% 3.57% 8.93%	1 0 0 0 0 0 0 0 0 0 0	12.44% 1.99% 0.00% 1.00% 0.50% 1.99% 0.00% 0.00% 1.00% 1.49%
No Plate Out of State Plate Glare on Plate Illegible Plate Plate Obstructed Windshield Glare Driver Obstructed Car Obstructed Emergency Vehicle No DMV Match Found LASD Expired Other	1 0 0 0 0 1 0 0 0 0 0 0 0 0 0 0 0 0 0 0	14.29% 0.00% 0.00% 0.00% 0.00% 14.29% 0.00% 0.00% 0.00% 0.00% 0.00%	1 0 0 0 0 0 0 0 0 0 0 0 0	8.70% 0.00% 0.00% 4.35% 0.00% 4.35% 0.00% 0.00% 0.00% 4.35% 21.74% 0.00%	7 0 0 2 1 14 1 0 3 9 5	7.29% 0.00% 0.00% 2.08% 1.04% 14.58% 1.04% 0.00% 3.13% 9.38% 5.21% 0.00%	0 0 0 0 0 1 0 0 0 0 0	5.36% 0.00% 0.00% 3.57% 0.00% 14.29% 0.00% 0.00% 1.79% 3.57% 8.93% 0.00%	1 0 0 0 0 0 0 0 0 0 0 0	12.44% 1.99% 0.00% 1.00% 0.50% 1.99% 0.00% 1.00% 1.00% 1.49% 3.98%
No Plate Out of State Plate Glare on Plate Illegible Plate Plate Obstructed Windshield Glare Driver Obstructed Car Obstructed Emergency Vehicle No DMV Match Found LASD Expired Other Total	1 0 0 0 0 1 0 0 0 0 0 0 0 0 0 0 0 0 0 0	14.29% 0.00% 0.00% 0.00% 0.00% 14.29% 0.00% 0.00% 0.00% 0.00% 0.00% 0.00% 28.57%	1 0 0 0 0 0 0 0 0 0 0 0 0 0 0 0 0 0 0 0	8.70% 0.00% 0.00% 4.35% 0.00% 4.35% 0.00% 0.00% 0.00% 4.35% 21.74% 0.00% 43.48%	7 0 0 2 1 14 1 0 3 9 5 0	7.29% 0.00% 0.00% 2.08% 1.04% 14.58% 1.04% 0.00% 3.13% 9.38% 5.21% 0.00% 43.75%	0 0 0 0 0 0 1 0 0 0 0 0	5.36% 0.00% 0.00% 3.57% 0.00% 14.29% 0.00% 1.79% 3.57% 8.93% 0.00% 37.50%	1 0 0 0 0 0 0 0 0 0 0 0 0 0 0	12.44% 1.99% 0.00% 1.00% 0.50% 1.99% 0.00% 1.00% 1.00% 1.00% 1.00% 15.42% 1.49% 3.98% 39.80%
No Plate Out of State Plate Glare on Plate Illegible Plate Plate Obstructed Windshield Glare Driver Obstructed Car Obstructed Emergency Vehicle No DMV Match Found LASD Expired Other Total Framing of Plate Focus / Clarity of Plate Dark Interior	1 0 0 0 0 1 0 0 0 0 0 0 0 0 0 0 0 0 0 0	14.29% 0.00% 0.00% 0.00% 0.00% 14.29% 0.00% 0.00% 0.00% 0.00% 0.00% 0.00% 0.00%	1 0 0 0 0 0 0 0 0 0 0 0 0 0 0 0 0 0 0 0	8.70% 0.00% 0.00% 4.35% 0.00% 4.35% 0.00% 0.00% 0.00% 4.35% 0.00% 4.35% 0.00% 4.35% 0.00% 0.00% 0.00%	7 0 0 2 1 14 1 0 3 9 5 0 42	7.29% 0.00% 0.00% 2.08% 1.04% 14.58% 1.04% 0.00% 3.13% 9.38% 5.21% 0.00% 43.75% 0.00% 0.00%	0 0 0 0 0 0 1 0 0 0 0 0 1 0 0 3	5.36% 0.00% 0.00% 3.57% 0.00% 14.29% 0.00% 0.00% 1.79% 3.57% 8.93% 0.00% 37.50%	1 0 0 0 0 0 0 0 0 0 0 0 0 0 0 0 0 0 0 0	12.44% 1.99% 0.00% 1.00% 0.50% 1.99% 0.00% 1.00% 1.00% 1.00% 1.00% 15.42% 1.49% 3.98% 39.80% 0.00% 1.00%
No Plate Out of State Plate Glare on Plate Illegible Plate Plate Obstructed Windshield Glare Driver Obstructed Car Obstructed Emergency Vehicle No DMV Match Found LASD Expired Other Total Framing of Plate Focus / Clarity of Plate	1 0 0 0 0 1 0 0 0 0 0 0 0 0 0 0 0 0 0 0	14.29% 0.00% 0.00% 0.00% 0.00% 14.29% 0.00% 0.00% 0.00% 0.00% 0.00% 0.00% 0.00% 0.00%	1 0 0 0 0 0 0 0 0 0 0 0 0 0 0 0 0 0 0 0	8.70% 0.00% 0.00% 4.35% 0.00% 4.35% 0.00% 0.00% 4.35% 0.00% 4.35% 0.00% 4.35% 0.00% 4.35% 0.00%	7 0 0 2 1 14 1 0 3 9 5 0 42	7.29% 0.00% 0.00% 2.08% 1.04% 14.58% 1.04% 0.00% 3.13% 9.38% 5.21% 0.00% 43.75%	0 0 0 0 0 0 1 0 0 0 0 0 1 0 0 3	5.36% 0.00% 0.00% 3.57% 0.00% 14.29% 0.00% 1.79% 3.57% 8.93% 0.00% 37.50%	1 0 0 0 0 0 0 0 0 0 0 0 0 0 0 0 0 0 0 0	12.44% 1.99% 0.00% 1.00% 0.50% 1.99% 0.00% 1.00% 1.00% 1.00% 1.00% 1.00% 1.00% 1.42% 1.49% 3.98% 39.80%
No Plate Out of State Plate Glare on Plate Illegible Plate Plate Obstructed Windshield Glare Driver Obstructed Car Obstructed Emergency Vehicle No DMV Match Found LASD Expired Other Total Framing of Plate Focus / Clarity of Plate Dark Interior Framing of Driver Focus / Clarity of Driver	1 0 0 0 0 0 0 0 0 0 0 0 0 0 0 0 0 0 0 0	14.29% 0.00% 0.00% 0.00% 14.29% 0.00% 0.00% 0.00% 0.00% 0.00% 0.00% 0.00% 0.00% 0.00% 0.00% 0.00% 0.00%	1 0 0 0 0 0 0 0 0 0 0 0 0 0 0 0 0 0 0 0	8.70% 0.00% 0.00% 4.35% 0.00% 4.35% 0.00% 0.00% 0.00% 4.35% 0.00% 4.35% 0.00% 0.00% 0.00% 0.00% 0.00% 0.00%	7 0 0 2 1 14 1 0 3 9 5 0 42 0 0 0	7.29% 0.00% 0.00% 2.08% 1.04% 14.58% 1.04% 0.00% 3.13% 9.38% 5.21% 0.00% 43.75% 0.00% 0.00% 0.00% 0.00%	0 0 0 0 0 0 1 0 0 0 0 0 1 0 0 3	5.36% 0.00% 0.00% 3.57% 0.00% 14.29% 0.00% 1.79% 3.57% 8.93% 0.00% 37.50% 0.00% 0.00% 0.00% 0.00%	1 0 0 0 0 0 0 0 0 0 0 0 0 0 0 0 0 0 0 0	12.44% 1.99% 0.00% 1.00% 0.50% 1.99% 0.00% 1.00% 1.00% 1.00% 1.00% 15.42% 1.49% 3.98% 39.80% 0.00% 1.00% 1.00% 1.00%
No Plate Out of State Plate Glare on Plate Illegible Plate Plate Obstructed Windshield Glare Driver Obstructed Car Obstructed Emergency Vehicle No DMV Match Found LASD Expired Other Total Framing of Plate Focus / Clarity of Plate Dark Interior Framing of Driver Focus / Clarity of Driver Framing of Car	1 0 0 0 0 1 1 0 0 0 0 0 0 0 0 2 0 0 0 0	14.29% 0.00% 0.00% 0.00% 14.29% 0.00% 0.00% 0.00% 0.00% 0.00% 0.00% 0.00% 0.00% 0.00% 0.00% 0.00% 0.00%	1 0 0 0 0 0 0 0 0 0 0 0 0 0 0 0 0 0 0 0	8.70% 0.00% 0.00% 4.35% 0.00% 4.35% 0.00% 0.00% 0.00% 4.35% 21.74% 0.00% 43.48% 0.00% 0.00% 0.00% 0.00% 8.70%	7 0 0 2 1 14 1 0 3 9 5 0 0 42 0 0 0 0	7.29% 0.00% 0.00% 2.08% 1.04% 14.58% 1.04% 0.00% 3.13% 9.38% 5.21% 0.00% 43.75% 0.00% 0.00% 0.00% 5.21%	0 0 0 0 0 0 1 0 0 0 0 0 1 0 0 3 0 0 0 0	5.36% 0.00% 0.00% 3.57% 0.00% 14.29% 0.00% 1.79% 3.57% 8.93% 0.00% 37.50% 0.00% 0.00% 0.00% 0.00% 8.93%	1 0 0 0 0 0 0 0 0 0 0 0 0 0 0 0 0 0 0 0	12.44% 1.99% 0.00% 1.00% 0.50% 1.99% 0.00% 1.00% 1.00% 15.42% 1.49% 3.98% 39.80% 0.00% 1.00% 1.00% 0.00% 0.00%
No Plate Out of State Plate Glare on Plate Illegible Plate Plate Obstructed Windshield Glare Driver Obstructed Emergency Vehicle No DMV Match Found LASD Expired Other Total Framing of Plate Focus / Clarity of Plate Dark Interior Framing of Car Data Error	1 0 0 0 0 0 0 0 0 0 0 0 0 0 0 0 0 0 0 0	14.29% 0.00% 0.00% 0.00% 14.29% 0.00% 0.00% 0.00% 0.00% 0.00% 0.00% 0.00% 0.00% 0.00% 0.00% 0.00% 0.00% 0.00%	1 0 0 0 0 0 0 0 0 0 0 0 0 0 0 0 0 0 0 0	8.70% 0.00% 0.00% 4.35% 0.00% 4.35% 0.00% 0.00% 0.00% 4.35% 0.00% 4.35% 0.00% 0.00% 4.348% 0.00% 0.00% 0.00% 0.00% 0.00% 0.00% 0.00% 0.00%	7 0 0 2 1 14 1 0 3 9 5 0 42 0 0 0 0 0	7.29% 0.00% 0.00% 2.08% 1.04% 14.58% 1.04% 0.00% 3.13% 9.38% 5.21% 0.00% 43.75% 0.00% 0.00% 0.00% 5.21% 0.00%	0 0 0 0 0 0 1 0 0 0 0 0 1 0 3 0 0 0 0 0	5.36% 0.00% 0.00% 3.57% 0.00% 14.29% 0.00% 1.79% 3.57% 8.93% 0.00% 37.50% 0.00% 0.00% 0.00% 0.00% 0.00% 0.00%	1 0 0 0 0 0 0 0 0 0 0 0 0 0 0 0 0 0 0 0	12.44% 1.99% 0.00% 1.00% 0.50% 1.99% 0.00% 1.00% 1.00% 15.42% 1.49% 3.98% 39.80% 0.00% 1.00% 0.00% 0.00% 0.00%
No Plate Out of State Plate Glare on Plate Illegible Plate Plate Obstructed Windshield Glare Driver Obstructed Emergency Vehicle No DMV Match Found LASD Expired Other Total Framing of Plate Focus / Clarity of Plate Dark Interior Framing of Car Data Error Exposure	1 0 0 0 0 0 0 0 0 0 0 0 0 0 0 0 0 0 0 0	14.29% 0.00% 0.00% 0.00% 14.29% 0.00% 0.00% 0.00% 0.00% 0.00% 0.00% 0.00% 0.00% 0.00% 0.00% 0.00% 0.00% 0.00% 0.00%	1 0 0 0 0 0 0 0 0 0 0 0 0 0 0 0 0 0 0 0	8.70% 0.00% 0.00% 4.35% 0.00% 4.35% 0.00% 0.00% 0.00% 4.35% 0.00% 4.35% 0.00% 0.00% 4.35% 0.00% 0.00% 4.348% 0.00% 0.00% 0.00% 0.00% 0.00% 0.00% 0.00% 0.00% 0.00%	7 0 0 2 1 14 1 0 3 9 5 0 42 0 0 0 0 0 0	7.29% 0.00% 0.00% 2.08% 1.04% 14.58% 1.04% 0.00% 3.13% 9.38% 5.21% 0.00% 43.75% 0.00% 0.00% 0.00% 0.00% 5.21% 0.00% 0.00%	0 0 0 0 0 1 0 0 0 0 0 0 1 0 0 3 0 0 0 0	5.36% 0.00% 0.00% 3.57% 0.00% 14.29% 0.00% 1.79% 3.57% 8.93% 0.00% 37.50% 0.00% 0.00% 0.00% 0.00% 0.00% 0.00% 0.00%	1 0 0 0 0 0 0 0 0 0 0 1 0 0 0 0 0 0 0 0	12.44% 1.99% 0.00% 1.00% 0.50% 1.99% 0.00% 1.00% 1.00% 15.42% 1.49% 3.98% 39.80% 0.00% 1.00% 0.00% 0.00% 0.00% 0.00% 0.00%
No Plate Out of State Plate Glare on Plate Illegible Plate Plate Obstructed Windshield Glare Driver Obstructed Emergency Vehicle No DMV Match Found LASD Expired Other Total Framing of Plate Focus / Clarity of Plate Dark Interior Framing of Driver Focus / Clarity of Driver Framing of Car Data Error Exposure Equipment Malfunction	1 0 0 0 0 0 0 0 0 0 0 0 0 0 0 0 0 0 0 0	14.29% 0.00% 0.00% 0.00% 14.29% 0.00% 0.00% 0.00% 0.00% 0.00% 0.00% 0.00% 0.00% 0.00% 0.00% 0.00% 0.00% 0.00% 0.00% 0.00%	1 0 0 0 0 0 0 0 0 0 0 0 0 0 0 0 0 0 0 0	8.70% 0.00% 0.00% 4.35% 0.00% 4.35% 0.00% 0.00% 0.00% 4.35% 0.00% 4.35% 0.00% 4.35% 0.00% 4.35% 0.00% 4.36% 0.00% 0.00% 0.00% 0.00% 0.00% 0.00% 0.00% 0.00% 0.00% 0.00% 0.00%	7 0 0 2 1 14 1 0 3 9 5 0 42 0 0 0 0 0 0 0 0	7.29% 0.00% 0.00% 2.08% 1.04% 14.58% 1.04% 0.00% 3.13% 9.38% 5.21% 0.00% 43.75% 0.00% 0.00% 0.00% 0.00% 0.00% 0.00% 0.00%	0 0 0 0 0 1 0 0 0 0 0 0 1 0 0 3 0 0 0 0	5.36% 0.00% 0.00% 3.57% 0.00% 14.29% 0.00% 1.79% 3.57% 8.93% 0.00% 37.50% 0.00% 0.00% 0.00% 0.00% 0.00% 0.00% 0.00% 0.00%	1 0 0 0 0 0 0 0 0 0 0 0 1 0 0 0 0 0 0 0	12.44% 1.99% 0.00% 1.00% 0.50% 1.99% 0.00% 1.00% 1.00% 15.42% 1.49% 3.98% 39.80% 0.00% 1.00% 0.00% 0.00% 0.00% 0.00% 0.00% 0.00% 0.50%
No Plate Out of State Plate Glare on Plate Illegible Plate Plate Obstructed Windshield Glare Driver Obstructed Car Obstructed Emergency Vehicle No DMV Match Found LASD Expired Other Total Framing of Plate Focus / Clarity of Plate Dark Interior Framing of Car Data Error Exposure Equipment Malfunction LASD Return	1 0 0 0 0 0 0 0 0 0 0 0 0 0 0 0 0 0 0 0	14.29% 0.00% 0.00% 0.00% 14.29% 0.00% 0.00% 0.00% 0.00% 0.00% 0.00% 0.00% 0.00% 0.00% 0.00% 0.00% 0.00% 0.00% 0.00% 0.00% 0.00% 0.00% 0.00%	1 0 0 0 0 0 0 0 0 0 0 0 0 0 0 0 0 0 0 0	8.70% 0.00% 0.00% 4.35% 0.00% 4.35% 0.00% 0.00% 0.00% 4.35% 0.00% 4.35% 0.00% 0.00% 4.348% 0.00%	7 0 0 2 1 14 1 0 3 9 5 0 42 0 0 0 0 0 0 0 0	7.29% 0.00% 0.00% 2.08% 1.04% 14.58% 1.04% 0.00% 3.13% 9.38% 5.21% 0.00% 0.00% 0.00% 0.00% 0.00% 0.00% 1.04%	0 0 0 0 0 0 1 0 0 0 0 0 1 0 0 3 0 0 0 0	5.36% 0.00% 0.00% 3.57% 0.00% 14.29% 0.00% 1.79% 3.57% 8.93% 0.00% 37.50% 0.00% 0.00% 0.00% 0.00% 0.00% 0.00% 1.79%	1 0 0 0 0 0 0 0 0 0 0 0 0 0 0 0 0 0 0 0	12.44% 1.99% 0.00% 1.00% 0.50% 1.99% 0.00% 1.00% 1.00% 15.42% 1.49% 3.98% 39.80% 0.00% 1.00% 0.00% 0.00% 0.00% 0.00% 0.00% 0.00% 0.50% 0.50% 10.45%
No Plate Out of State Plate Glare on Plate Illegible Plate Plate Obstructed Windshield Glare Driver Obstructed Emergency Vehicle No DMV Match Found LASD Expired Other Total Framing of Plate Focus / Clarity of Plate Dark Interior Framing of Driver Focus / Clarity of Driver Framing of Car Data Error Exposure Equipment Malfunction	1 0 0 0 0 0 0 0 0 0 0 0 0 0 0 0 0 0 0 0	14.29% 0.00% 0.00% 0.00% 14.29% 0.00% 0.00% 0.00% 0.00% 0.00% 0.00% 0.00% 0.00% 0.00% 0.00% 0.00% 0.00% 0.00% 0.00% 0.00%	1 0 0 0 0 0 0 0 0 0 0 0 0 0 0 0 0 0 0 0	8.70% 0.00% 0.00% 4.35% 0.00% 4.35% 0.00% 0.00% 0.00% 4.35% 0.00% 4.35% 0.00% 4.35% 0.00% 4.35% 0.00% 4.36% 0.00% 0.00% 0.00% 0.00% 0.00% 0.00% 0.00% 0.00% 0.00% 0.00% 0.00%	7 0 0 2 1 14 1 0 3 9 5 0 42 0 0 0 0 0 0 0 0	7.29% 0.00% 0.00% 2.08% 1.04% 14.58% 1.04% 0.00% 3.13% 9.38% 5.21% 0.00% 43.75% 0.00% 0.00% 0.00% 0.00% 0.00% 0.00% 0.00%	0 0 0 0 0 1 0 0 0 0 0 0 1 0 0 3 0 0 0 0	5.36% 0.00% 0.00% 3.57% 0.00% 14.29% 0.00% 1.79% 3.57% 8.93% 0.00% 37.50% 0.00% 0.00% 0.00% 0.00% 0.00% 0.00% 0.00% 0.00%	1 0 0 0 0 0 0 0 0 0 0 0 1 0 0 0 0 0 0 0	12.44% 1.99% 0.00% 1.00% 0.50% 1.99% 0.00% 1.00% 1.00% 15.42% 1.49% 3.98% 39.80% 0.00% 1.00% 0.00% 0.00% 0.00% 0.00% 0.00% 0.50%



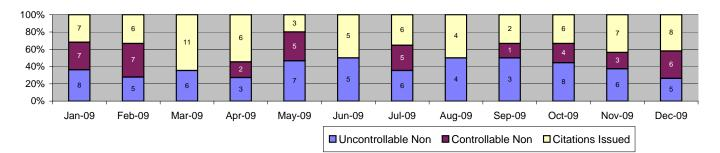
Location 822: WB Century Boulevard @ Grandee Avenue



F t .	L	Dec-09	3 Mon	th Average	Year to	Date Total	Year to Da	te Average	2008	Average
Events	Quantity	% of Events	Quantity	% of Events	Quantity	% of Events	Quantity	% of Events	Quantity	% of Events
Non Violations	2	9.5%	3	0.0%	12	9.3%	1	10.5%	0	0.0%
Violations	19	90.5%	22	0.0%	117	90.7%	12	89.5%	12	88.4%
Total Events	21	100.0%	25	0.0%	129	100.0%	14	100.0%	12	88.4%
Violations	Quantity	% of Viol	Quantity	% of Viol	Quantity	% of Viol	Quantity	% of Viol	Quantity	% of Viol
Uncont. Non-Issued Viol	9	47.4%	9	42.4%	48	41.0%	5	43.5%	4	0.0%
Cont. Non-Issued Viol	3	15.8%	6	25.8%	29	24.8%	3	23.5%	2	0.0%
Citations	7	36.8%	7	31.8%	40	34.2%	4	32.9%	6	50.0%
Vehicle Count-All Lanes	20	96,097	25	31,206	1.5	85,771	284	,929	5	1,546
Av. Violation Speed		17.21		18.93		7.82		5.50		15.75
Av. Issued Speed		15.14		17.95		7.90		.25		14.00
Av. Violation Sec.		12.17		9.24		9.44		98		7.24
Av. Issued Sec.		20.96		7.40		9.97		.79		7.03
						1		1		
Cal. Days/Enforc. Days	31	31	30	30	365	165	31	17	31	31
Daily Citation Yield Cit /Viol. Iss. Rate	0.23	0.01 90%	0.23	0.01 32%	0.11	0.00 34%	0.13	% 0.02	0.19	0.19 50%
		75%		55%		54% 58%		% %		75%
Controllable Iss. Rate		nec-09		th Average		Date Total		te Average		Average
Non - Violations	Quantity	% of Events	Quantity	% of Events	Quantity	% of Events	Quantity	% of Events	Quantity	% of Events
Rear Axle Violation	0	0.00%	0	0.00%	0	0.00%	0	0.00%	0	0.00%
Gate Down - No Train	0	0.00%	0	0.00%	0	0.00%	0	0.00%	0	0.00%
Train Activation	0	0.00%	0	0.00%	0	0.00%	0	0.00%	0	0.00%
Right Turn	0	0.00%	0	0.00%	0	0.00%	0	0.00%	0	0.00%
No Violation Occurred	2	9.52%	3	10.81%	12	9.30%	1	10.53%	0	0.00%
Total Non Violations	2	9.52%	3	10.81%	12	9.30%	1	10.53%	0	0.00%
Non lesued	Quantity									
Non - Issued	Quantity 1	% of Viol	Quantity	% of Viol	Quantity	% of Viol	Quantity	% of Viol	Quantity	% of Viol
No Plate	1	% of Viol 5.26%	Quantity 3	% of Viol 12.12%	Quantity 10	% of Viol 8.55%	Quantity 1	% of Viol 10.59%	Quantity 1	% of Viol 0.00%
No Plate Out of State Plate	1 0	% of Viol 5.26% 0.00%	Quantity 3 0	% of Viol 12.12% 0.00%	Quantity 10	% of Viol 8.55% 0.85%	Quantity 1 0	% of Viol 10.59% 0.00%	Quantity 1 0	% of Viol 0.00% 0.00%
No Plate Out of State Plate Glare on Plate	1 0 0	% of Viol 5.26% 0.00% 0.00%	<i>Quantity</i> 3 0 0	% of Viol 12.12% 0.00% 0.00%	Quantity 10 1 0	% of Viol 8.55% 0.85% 0.00%	Quantity 1 0 0	% of Viol 10.59% 0.00% 0.00%	Quantity 1 0 0	% of Viol 0.00% 0.00% 0.00%
No Plate Out of State Plate Glare on Plate Illegible Plate	1 0 0 0	% of Viol 5.26% 0.00% 0.00% 0.00%	3 0 0	% of Viol 12.12% 0.00% 0.00%	10 1 0 0	% of Viol 8.55% 0.85% 0.00% 0.00%	Quantity 1 0 0 0	% of Viol 10.59% 0.00% 0.00%	Quantity 1 0 0 0	% of Viol 0.00% 0.00% 0.00% 0.00%
No Plate Out of State Plate Glare on Plate Illegible Plate Plate Obstructed	1 0 0 0 0	% of Viol 5.26% 0.00% 0.00% 0.00% 0.00%	3 0 0 0	% of Viol 12.12% 0.00% 0.00% 0.00% 0.00%	Quantity	% of Viol 8.55% 0.85% 0.00% 0.00% 0.85%	Quantity 1 0 0 0 0 0	% of Viol 10.59% 0.00% 0.00% 0.00%	Quantity 1 0 0 0 0 0	% of Viol 0.00% 0.00% 0.00% 0.00%
No Plate Out of State Plate Glare on Plate Illegible Plate Plate Obstructed Windshield Glare	1 0 0 0 0	% of Viol 5.26% 0.00% 0.00% 0.00% 0.00% 15.79%	Quantity 3 0 0 0 0 0 3	% of Viol 12.12% 0.00% 0.00% 0.00% 0.00% 13.64%	Quantity 10 1 0 0 1 1 15	% of Viol 8.55% 0.85% 0.00% 0.00% 0.85% 12.82%	Ouantity 1 0 0 0 0 2	% of Viol 10.59% 0.00% 0.00% 0.00% 0.00% 14.12%	Quantity 1 0 0 0 0 1	% of Viol 0.00% 0.00% 0.00% 0.00% 0.00%
No Plate Out of State Plate Glare on Plate Illegible Plate Plate Obstructed Windshield Glare Driver Obstructed	1 0 0 0 0	% of Viol 5.26% 0.00% 0.00% 0.00% 0.00% 15.79% 5.26%	3 0 0 0	% of Viol 12.12% 0.00% 0.00% 0.00% 0.00% 13.64% 0.00%	Ouantity 10 1 0 0 1 15 1	% of Viol 8.55% 0.85% 0.00% 0.00% 0.85% 12.82% 0.85%	Quantity 1 0 0 0 0 0	% of Viol 10.59% 0.00% 0.00% 0.00% 0.00% 14.12% 1.18%	Quantity 1 0 0 0 0 0	% of Viol 0.00% 0.00% 0.00% 0.00% 0.00% 0.00%
No Plate Out of State Plate Glare on Plate Illegible Plate Plate Obstructed Windshield Glare Driver Obstructed Car Obstructed	1 0 0 0 0 0 3	% of Viol 5.26% 0.00% 0.00% 0.00% 0.00% 15.79%	Ouantity 3 0 0 0 0 3 0	% of Viol 12.12% 0.00% 0.00% 0.00% 0.00% 13.64%	Quantity 10 1 0 0 1 1 15	% of Viol 8.55% 0.85% 0.00% 0.00% 0.85% 12.82%	Ouantity 1 0 0 0 0 2 0	% of Viol 10.59% 0.00% 0.00% 0.00% 0.00% 14.12%	Quantity 1 0 0 0 0 1 0	% of Viol 0.00% 0.00% 0.00% 0.00% 0.00%
No Plate Out of State Plate Glare on Plate Illegible Plate Plate Obstructed Windshield Glare Driver Obstructed	1 0 0 0 0 0 3 1	% of Viol 5.26% 0.00% 0.00% 0.00% 0.00% 15.79% 5.26%	0 0 0 0 0 0 0 0 0 0 0 0 0 0 0 0 0 0 0	% of Viol 12.12% 0.00% 0.00% 0.00% 0.00% 13.64% 0.00% 1.52%	Quantity 10 1 0 0 1 15 1 3	% of Viol 8.55% 0.85% 0.00% 0.00% 0.85% 12.82% 0.85% 2.56%	Ouantity 1 0 0 0 0 2 0 0	% of Viol 10.59% 0.00% 0.00% 0.00% 0.00% 14.12% 1.18% 2.35%	Ouantity 1 0 0 0 0 1 0 0 0 0	% of Viol 0.00% 0.00% 0.00% 0.00% 0.00% 0.00% 0.00%
No Plate Out of State Plate Glare on Plate Illegible Plate Plate Obstructed Windshield Glare Driver Obstructed Car Obstructed Emergency Vehicle	1 0 0 0 0 0 3 1 1	% of Viol 5.26% 0.00% 0.00% 0.00% 15.79% 5.26% 5.26%	Quantity 3 0 0 0 0 3 0 0 0 0 0 0 0 0 0 0 0 0 0	% of Viol 12.12% 0.00% 0.00% 0.00% 0.00% 13.64% 0.00% 1.52%	Quantity 10 1 0 0 1 15 1 3 3	% of Viol 8.55% 0.85% 0.00% 0.00% 0.85% 12.82% 0.85% 2.56%	Ouantity 1 0 0 0 0 2 0 0 0 0	% of Viol 10.59% 0.00% 0.00% 0.00% 0.00% 14.12% 1.18% 2.35% 1.18%	Ouantity 1 0 0 0 0 1 0 0 0 0 0 0	% of Viol 0.00% 0.00% 0.00% 0.00% 0.00% 0.00% 0.00% 0.00%
No Plate Out of State Plate Glare on Plate Illegible Plate Plate Obstructed Windshield Glare Driver Obstructed Car Obstructed Emergency Vehicle No DMV Match Found	1 0 0 0 0 3 1 1 0 3	% of Viol 5.26% 0.00% 0.00% 0.00% 15.79% 5.26% 5.26% 0.00% 15.79%	Quantity 3 0 0 0 0 3 0 0 0 2	% of Viol 12.12% 0.00% 0.00% 0.00% 0.00% 13.64% 0.00% 1.52% 1.52% 7.58%	Quantity 10 1 0 0 1 15 1 3 3 10	% of Viol 8.55% 0.85% 0.00% 0.00% 0.85% 12.82% 0.85% 2.56% 2.56% 8.55%	Quantity 1 0 0 0 0 2 0 0 0 1	% of Viol 10.59% 0.00% 0.00% 0.00% 0.00% 14.12% 1.18% 2.35% 1.18% 9.41%	Quantity 1 0 0 0 0 1 0 0 0 0 0 2	% of Viol 0.00% 0.00% 0.00% 0.00% 0.00% 0.00% 0.00% 0.00%
No Plate Out of State Plate Glare on Plate Illegible Plate Plate Obstructed Windshield Glare Driver Obstructed Car Obstructed Emergency Vehicle No DMV Match Found LASD Expired	1 0 0 0 0 3 1 1 0 3 0	% of Viol 5.26% 0.00% 0.00% 0.00% 15.79% 5.26% 5.26% 0.00% 15.79% 0.00%	Quantity 3 0 0 0 0 3 0 0 2 1	% of Viol 12.12% 0.00% 0.00% 0.00% 0.00% 13.64% 0.00% 1.52% 1.52% 7.58% 6.06%	Quantity 10 1 0 0 1 15 1 3 3 10 4	% of Viol 8.55% 0.85% 0.00% 0.00% 0.85% 12.82% 0.85% 2.56% 2.56% 8.55% 3.42%	Quantity 1 0 0 0 0 0 2 0 0 0 1 1	% of Viol 10.59% 0.00% 0.00% 0.00% 0.00% 14.12% 1.18% 2.35% 1.18% 9.41% 4.71%	Quantity 1 0 0 0 0 1 0 0 2 0 0	% of Viol 0.00% 0.00% 0.00% 0.00% 0.00% 0.00% 0.00% 0.00% 0.00%
No Plate Out of State Plate Glare on Plate Illegible Plate Plate Obstructed Windshield Glare Driver Obstructed Car Obstructed Emergency Vehicle No DMV Match Found LASD Expired Other Total	1 0 0 0 0 3 1 1 0 3 0 0 9	% of Viol 5.26% 0.00% 0.00% 0.00% 0.00% 15.79% 5.26% 0.00% 15.79% 0.00% 47.37%	Ouantity 3 0 0 0 0 0 0 0 0 2 1 0 9	% of Viol 12.12% 0.00% 0.00% 0.00% 0.00% 13.64% 0.00% 1.52% 7.58% 6.06% 0.00% 42.42%	Quantity 10 1 0 0 1 15 1 3 3 10 4 0 48	% of Viol 8.55% 0.85% 0.00% 0.00% 0.85% 12.82% 0.85% 2.56% 2.56% 8.55% 3.42% 0.00%	Quantity 1 0 0 0 0 2 0 0 0 1 0 5	% of Viol 10.59% 0.00% 0.00% 0.00% 0.00% 14.12% 1.18% 2.35% 1.18% 9.41% 4.71% 0.00% 43.53%	Quantity 1 0 0 0 1 0 0 0 0 2 0 0 4	% of Viol 0.00% 0.00% 0.00% 0.00% 0.00% 0.00% 0.00% 0.00% 0.00%
No Plate Out of State Plate Glare on Plate Illegible Plate Plate Obstructed Windshield Glare Driver Obstructed Car Obstructed Emergency Vehicle No DMV Match Found LASD Expired Other Total Framing of Plate	1 0 0 0 0 3 1 1 0 3 0 0 9	% of Viol 5.26% 0.00% 0.00% 0.00% 0.00% 15.79% 5.26% 0.00% 15.79% 0.00% 0.00%	Ouantity 3 0 0 0 0 0 0 3 0 0 0 2 1 0 9	% of Viol 12.12% 0.00% 0.00% 0.00% 0.00% 13.64% 0.00% 1.52% 7.58% 6.06% 0.00% 42.42%	Quantity 10 1 0 0 1 15 1 3 3 10 4 0 48 2	% of Viol 8.55% 0.85% 0.00% 0.00% 0.85% 12.82% 0.85% 2.56% 8.55% 3.42% 0.00% 41.03%	Quantity 1 0 0 0 0 2 0 0 0 1 1 0 5 0	% of Viol 10.59% 0.00% 0.00% 0.00% 0.00% 14.12% 1.18% 2.35% 1.18% 9.41% 4.71% 0.00% 43.53%	Quantity 1 0 0 0 1 0 0 2 0 2 0 4 0	% of Viol 0.00% 0.00% 0.00% 0.00% 0.00% 0.00% 0.00% 0.00% 0.00%
No Plate Out of State Plate Glare on Plate Illegible Plate Plate Obstructed Windshield Glare Driver Obstructed Car Obstructed Emergency Vehicle No DMV Match Found LASD Expired Other Total Framing of Plate Focus / Clarity of Plate	1 0 0 0 0 3 1 1 0 3 0 0 9	% of Viol 5.26% 0.00% 0.00% 0.00% 0.00% 15.79% 5.26% 0.00% 15.79% 0.00% 0.00%	Ouantity 3 0 0 0 0 0 0 0 0 2 1 0 9	% of Viol 12.12% 0.00% 0.00% 0.00% 13.64% 0.00% 1.52% 7.58% 6.06% 0.00% 42.42% 0.00%	Quantity 10 1 0 0 1 15 1 3 3 10 4 0 48 2 0	% of Viol 8.55% 0.85% 0.00% 0.00% 0.85% 12.82% 0.85% 2.56% 2.56% 8.55% 3.42% 0.00% 41.03%	Quantity 1 0 0 0 0 2 0 0 0 1 1 0 5 0 0	% of Viol 10.59% 0.00% 0.00% 0.00% 0.00% 14.12% 1.18% 2.35% 1.18% 9.41% 4.71% 0.00% 43.53%	Quantity 1 0 0 0 1 0 0 2 0 2 0 4 0 0	% of Viol 0.00% 0.00% 0.00% 0.00% 0.00% 0.00% 0.00% 0.00% 0.00%
No Plate Out of State Plate Glare on Plate Illegible Plate Plate Obstructed Windshield Glare Driver Obstructed Car Obstructed Emergency Vehicle No DMV Match Found LASD Expired Other Total Framing of Plate Focus / Clarity of Plate Dark Interior	1 0 0 0 0 3 1 1 0 3 0 0 9	% of Viol 5.26% 0.00% 0.00% 0.00% 0.00% 15.79% 5.26% 0.00% 15.79% 0.00% 47.37% 0.00% 0.00% 5.26%	Quantity 3 0 0 0 0 0 0 0 2 1 0 9 0 0 2 1 0 2 1 0 2 0 0 2	% of Viol 12.12% 0.00% 0.00% 0.00% 13.64% 0.00% 1.52% 7.58% 6.06% 0.00% 42.42% 0.00% 9.09%	Quantity 10 1 0 0 1 15 1 3 3 10 4 0 48 2 0 8	% of Viol 8.55% 0.85% 0.00% 0.00% 0.85% 12.82% 0.85% 2.56% 8.55% 3.42% 0.00% 41.03%	Quantity 1 0 0 0 0 0 0 0 1 1 0 5 0 0 1	% of Viol 10.59% 0.00% 0.00% 0.00% 14.12% 1.18% 2.35% 1.18% 9.41% 4.71% 0.00% 43.53% 0.00% 0.00% 8.24%	Quantity 1 0 0 0 0 1 0 0 2 0 2 0 4 0 0 0 0 0 0	% of Viol 0.00% 0.00% 0.00% 0.00% 0.00% 0.00% 0.00% 0.00% 0.00%
No Plate Out of State Plate Glare on Plate Illegible Plate Plate Obstructed Windshield Glare Driver Obstructed Car Obstructed Emergency Vehicle No DMV Match Found LASD Expired Other Total Framing of Plate Focus / Clarity of Plate Dark Interior Framing of Driver	1 0 0 0 0 3 1 1 0 3 0 0 9	% of Viol 5.26% 0.00% 0.00% 0.00% 0.00% 15.79% 5.26% 0.00% 15.79% 0.00% 0.00%	Ouantity 3 0 0 0 0 0 0 0 0 2 1 0 9	% of Viol 12.12% 0.00% 0.00% 0.00% 13.64% 0.00% 1.52% 7.58% 6.06% 0.00% 42.42% 0.00%	Quantity 10 1 0 0 1 15 1 3 3 10 4 0 48 2 0	% of Viol 8.55% 0.85% 0.00% 0.00% 0.85% 12.82% 0.85% 2.56% 2.56% 8.55% 3.42% 0.00% 41.03%	Quantity 1 0 0 0 0 2 0 0 0 1 1 0 5 0 0	% of Viol 10.59% 0.00% 0.00% 0.00% 0.00% 14.12% 1.18% 2.35% 1.18% 9.41% 4.71% 0.00% 43.53%	Quantity 1 0 0 0 1 0 0 2 0 2 0 4 0 0	% of Viol 0.00% 0.00% 0.00% 0.00% 0.00% 0.00% 0.00% 0.00% 0.00%
No Plate Out of State Plate Glare on Plate Illegible Plate Plate Obstructed Windshield Glare Driver Obstructed Car Obstructed Emergency Vehicle No DMV Match Found LASD Expired Other Total Framing of Plate Focus / Clarity of Plate Dark Interior	1 0 0 0 0 3 1 1 1 0 3 0 0 9	% of Viol 5.26% 0.00% 0.00% 0.00% 15.79% 5.26% 5.26% 0.00% 15.79% 0.00% 0.00% 47.37% 0.00% 5.26% 0.00%	Quantity 3 0 0 0 0 0 3 0 0 2 1 0 9 0 0 2 0 0 0 0 0 0 0 0 0 0 0 0 0 0 0	% of Viol 12.12% 0.00% 0.00% 0.00% 13.64% 0.00% 1.52% 7.58% 6.06% 0.00% 42.42% 0.00% 9.09% 1.52%	Quantity 10 1 0 0 1 15 1 3 3 10 4 0 48 2 0 8 3	% of Viol 8.55% 0.85% 0.00% 0.00% 0.85% 12.82% 0.85% 2.56% 2.56% 8.55% 3.42% 0.00% 41.03% 1.71% 0.00% 6.84% 2.56%	Quantity 1 0 0 0 0 0 0 0 1 1 0 5 0 0 1 0 1 0	% of Viol 10.59% 0.00% 0.00% 0.00% 14.12% 1.18% 2.35% 1.18% 9.41% 4.71% 0.00% 43.53% 0.00% 0.00% 8.24% 1.18%	Quantity 1 0 0 0 0 0 0 0 2 0 0 4 0 0 0 0 2	% of Viol 0.00% 0.00% 0.00% 0.00% 0.00% 0.00% 0.00% 0.00% 0.00% 0.00% 0.00% 0.00% 0.00% 0.00%
No Plate Out of State Plate Glare on Plate Illegible Plate Plate Obstructed Windshield Glare Driver Obstructed Car Obstructed Emergency Vehicle No DMV Match Found LASD Expired Other Total Framing of Plate Focus / Clarity of Plate Dark Interior Framing of Driver Focus / Clarity of Driver	1 0 0 0 0 3 1 1 1 0 3 0 0 9	% of Viol 5.26% 0.00% 0.00% 0.00% 15.79% 5.26% 5.26% 0.00% 15.79% 0.00% 47.37% 0.00% 5.26% 0.00% 0.00%	Quantity 3 0 0 0 0 0 0 0 2 1 0 9 0 0 0 0 0 0 0 0 0 0	% of Viol 12.12% 0.00% 0.00% 0.00% 13.64% 0.00% 1.52% 7.58% 6.06% 0.00% 42.42% 0.00% 9.09% 1.52% 0.00%	Quantity 10 1 0 0 1 15 1 3 3 10 4 0 48 2 0 8 3 0	% of Viol 8.55% 0.85% 0.00% 0.00% 0.85% 12.82% 0.85% 2.56% 2.56% 8.55% 3.42% 0.00% 41.03% 1.71% 0.00% 6.84% 2.56% 0.00%	Quantity 1 0 0 0 0 0 0 0 1 1 0 5 0 1 0 1 0 0 0	% of Viol 10.59% 0.00% 0.00% 0.00% 14.12% 1.18% 2.35% 1.18% 9.41% 4.71% 0.00% 43.53% 0.00% 8.24% 1.18% 0.00%	Quantity 1 0 0 0 0 0 0 0 2 0 4 0 0 0 0 2 0 0 2 0	% of Viol 0.00% 0.00% 0.00% 0.00% 0.00% 0.00% 0.00% 0.00% 0.00% 0.00% 0.00% 0.00% 0.00% 0.00% 0.00%
No Plate Out of State Plate Glare on Plate Illegible Plate Plate Obstructed Windshield Glare Driver Obstructed Car Obstructed Emergency Vehicle No DMV Match Found LASD Expired Other Total Framing of Plate Focus / Clarity of Plate Dark Interior Framing of Driver Focus / Clarity of Driver Framing of Car Data Error	1 0 0 0 0 3 1 1 1 0 3 0 0 9	% of Viol 5.26% 0.00% 0.00% 0.00% 15.79% 5.26% 5.26% 0.00% 15.79% 0.00% 0.00% 47.37% 0.00% 5.26% 0.00% 10.00%	Quantity 3 0 0 0 0 0 3 0 0 2 1 0 9 0 0 2 0 0 2 0 0 2	% of Viol 12.12% 0.00% 0.00% 0.00% 13.64% 0.00% 1.52% 7.58% 6.06% 0.00% 42.42% 0.00% 9.09% 1.52% 0.00% 7.58%	Quantity 10 1 0 0 1 15 1 3 3 10 4 0 48 2 0 8 3 0 11	% of Viol 8.55% 0.85% 0.00% 0.00% 0.85% 12.82% 0.85% 2.56% 2.56% 8.55% 3.42% 0.00% 41.03% 1.71% 0.00% 6.84% 2.56% 0.00% 9.40%	Quantity 1 0 0 0 0 0 0 0 1 1 0 0 1 0 0 1 0 0 1 0 1	% of Viol 10.59% 0.00% 0.00% 0.00% 14.12% 1.18% 2.35% 1.18% 9.41% 4.71% 0.00% 43.53% 0.00% 8.24% 1.18% 0.00% 8.24%	Quantity 1 0 0 0 0 0 0 2 0 4 0 0 0 0 0 0 0 0 0 0 0 0 0 0	% of Viol 0.00% 0.00% 0.00% 0.00% 0.00% 0.00% 0.00% 0.00% 0.00% 0.00% 0.00% 0.00% 0.00% 0.00% 0.00% 0.00% 0.00%
No Plate Out of State Plate Glare on Plate Illegible Plate Plate Obstructed Windshield Glare Driver Obstructed Car Obstructed Emergency Vehicle No DMV Match Found LASD Expired Other Total Framing of Plate Focus / Clarity of Plate Dark Interior Framing of Driver Focus / Clarity of Driver Framing of Car	1 0 0 0 0 3 1 1 1 0 3 0 0 9	% of Viol 5.26% 0.00% 0.00% 0.00% 15.79% 5.26% 5.26% 0.00% 15.79% 0.00% 0.00% 47.37% 0.00% 5.26% 0.00% 0.00% 5.26% 0.00%	Quantity 3 0 0 0 0 0 3 0 0 0 2 1 0 9 0 0 2 0 0 2 0 0 0 0 2 0 0 0 0 0 0 0	% of Viol 12.12% 0.00% 0.00% 0.00% 13.64% 0.00% 1.52% 1.52% 7.58% 6.06% 0.00% 42.42% 0.00% 9.09% 1.52% 0.00% 7.58% 0.00%	Quantity 10 1 0 0 1 15 1 3 3 10 4 0 48 2 0 8 3 0 11 0	% of Viol 8.55% 0.85% 0.00% 0.85% 12.82% 0.85% 2.56% 2.56% 8.55% 3.42% 0.00% 41.03% 1.71% 0.00% 6.84% 2.56% 0.00% 9.40% 0.00%	Quantity 1 0 0 0 0 0 0 0 1 1 0 5 0 0 1 0 1 0 1 0 1 0 1 0	% of Viol 10.59% 0.00% 0.00% 0.00% 14.12% 1.18% 2.35% 1.18% 9.41% 4.71% 0.00% 43.53% 0.00% 8.24% 1.18% 0.00% 8.24%	Quantity 1 0 0 0 0 1 0 0 0 2 0 4 0 0 0 2 0 0 0 0 0 0 0 0 0 0	% of Viol 0.00%
No Plate Out of State Plate Glare on Plate Illegible Plate Plate Obstructed Windshield Glare Driver Obstructed Car Obstructed Emergency Vehicle No DMV Match Found LASD Expired Other Total Framing of Plate Focus / Clarity of Plate Dark Interior Framing of Car Data Error Exposure	1 0 0 0 0 3 1 1 1 0 3 0 0 9 0 0 1 0 0 3 0 0 0 0 0 0 0 0 0 0 0 0 0 0	% of Viol 5.26% 0.00% 0.00% 0.00% 15.79% 5.26% 5.26% 0.00% 15.79% 0.00% 0.00% 47.37% 0.00% 0.00% 5.26% 0.00% 0.00% 0.00% 0.00%	Quantity 3 0 0 0 0 0 0 3 0 0 0 2 1 0 9 0 2 0 0 2 0 0 0 0 0 0 0 0 0 0 0 0 0	% of Viol 12.12% 0.00% 0.00% 0.00% 13.64% 0.00% 1.52% 1.52% 7.58% 6.06% 0.00% 42.42% 0.00% 1.52% 0.00% 7.58% 0.00%	Quantity 10 1 0 0 1 15 1 3 3 10 4 0 48 2 0 8 3 0 11 0 0	% of Viol 8.55% 0.85% 0.00% 0.85% 12.82% 0.85% 2.56% 2.56% 8.55% 3.42% 0.00% 41.03% 1.71% 0.00% 6.84% 2.56% 0.00% 9.40% 0.00%	Quantity 1 0 0 0 0 0 0 0 1 0 5 0 0 1 0 0 1 0 0 1 0 0	% of Viol 10.59% 0.00% 0.00% 0.00% 14.12% 1.18% 2.35% 1.18% 9.41% 4.71% 0.00% 43.53% 0.00% 8.24% 1.18% 0.00% 8.24% 0.00% 0.00%	Quantity 1 0 0 0 0 0 0 0 2 0 4 0 0 0 0 0 0 0 0 0 0 0 0 0	% of Viol 0.00% 0.00% 0.00% 0.00% 0.00% 0.00% 0.00% 0.00% 0.00% 0.00% 0.00% 0.00% 0.00% 0.00% 0.00% 0.00% 0.00% 0.00%
No Plate Out of State Plate Glare on Plate Illegible Plate Plate Obstructed Windshield Glare Driver Obstructed Car Obstructed Emergency Vehicle No DMV Match Found LASD Expired Other Total Framing of Plate Focus / Clarity of Plate Dark Interior Framing of Driver Focus / Clarity of Driver Framing of Car Data Error Exposure Equipment Malfunction	1 0 0 0 0 3 1 1 1 0 3 0 0 9 0 0 1 0 0 3 0 0 0 0 0 0 0 0 0 0 0 0 0 0	% of Viol 5.26% 0.00% 0.00% 0.00% 15.79% 5.26% 5.26% 0.00% 15.79% 0.00% 0.00% 47.37% 0.00% 0.00% 10.53% 0.00% 0.00% 0.00%	Quantity 3 0 0 0 0 0 0 0 0 2 1 0 9 0 0 2 0 0 2 0 0 0 1	% of Viol 12.12% 0.00% 0.00% 0.00% 13.64% 0.00% 1.52% 1.52% 7.58% 6.06% 0.00% 42.42% 0.00% 9.09% 1.52% 0.00% 7.58% 0.00% 7.58% 0.00% 3.03%	Quantity 10 1 0 0 1 15 1 3 3 10 4 0 48 2 0 8 3 0 11 0 2	% of Viol 8.55% 0.85% 0.00% 0.00% 12.82% 0.85% 2.56% 2.56% 8.55% 3.42% 0.00% 41.03% 1.71% 0.00% 0.00% 0.00% 1.71%	Quantity 1 0 0 0 0 0 0 0 1 0 5 0 0 1 0 0 1 0 0 0 0 0 0 0	% of Viol 10.59% 0.00% 0.00% 0.00% 14.12% 1.18% 2.35% 1.18% 9.41% 4.71% 0.00% 43.53% 0.00% 8.24% 1.18% 0.00% 8.24% 0.00% 8.24% 0.00% 8.24% 0.00% 8.24% 0.00%	Quantity	% of Viol 0.00%



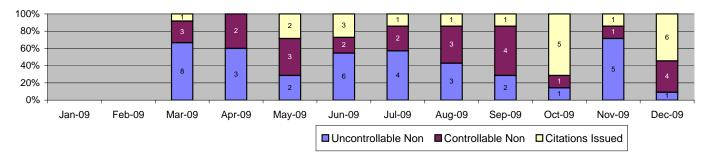
Location 841: EB 103rd Street @ Grandee Avenue



Frants	L	Dec-09	3 Mon	th Average	Year to	Date Total	Year to Da	te Average	2008	Average
Events	Quantity	% of Events	Quantity	% of Events	Quantity	% of Events	Quantity	% of Events	Quantity	% of Events
Non Violations	0	0.0%	2	23.4%	29	14.1%	4	21.2%	12	14.7%
Violations	19	100.0%	13	76.6%	177	85.9%	15	78.8%	45	85.3%
Total Events	19	100.0%	16	100.0%	206	100.0%	19	100.0%	57	100.0%
Violations	Quantity	% of Viol	Quantity	% of Viol	Quantity	% of Viol	Quantity	% of Viol	Quantity	% of Viol
Uncont. Non-Issued Viol	5	26.3%	6	42.5%	66	37.3%	5	35.6%	31	35.1%
Cont. Non-Issued Viol	6	31.6%	3	20.0%	40	22.6%	3	20.2%	6	29.5%
Citations	8	42.1%	5	37.5%	71	40.1%	7	44.2%	9	35.4%
Vehicle Count-All Lanes	3(05,538	20	92,901	3.5	96,052	208	,575	31	7,840
Av. Violation Speed		14.74		14.04		5.04		.63		4.96
Av. Issued Speed		16.13		12.99		6.03		.29		6.54
Av. Violation Sec.		21.19		8.59		9.21		60		6.23
Av. Issued Sec.		29.90		6.54		9.45		83		3.78
										i
Cal. Days/Enforc. Days	31	31	30	30	365	365	31	31	31	31
Daily Citation Yield	0.26	0.01	0.16	0.01	0.19	0.00	0.21	0.01	0.29	0.29
Cit /Viol. Iss. Rate		42% 57%		38%		40%		%		20%
Controllable Iss. Rate	1			65%		64%		%		51%
Non - Violations		Dec-09		th Average		Date Total		te Average		Average
Rear Axle Violation	Quantity 0	% of Events 0.00%	<i>Quantity</i> 0	% of Events 0.00%	<i>Quantity</i> 1	% of Events 0.49%	<i>Quantity</i> 0	% of Events 0.00%	<i>Quantity</i> 0	% of Events 0.27%
Gate Down - No Train	0	0.00%	0	0.00%	0	0.49%	0	0.00%	0	0.27%
Train Activation	0	0.00%	0	0.00%	0	0.00%	0	0.00%	0	0.00%
Right Turn	0	0.00%	0	0.00%	0	0.00%	0	0.00%	0	0.00%
No Violation Occurred	0	0.00%	2	14.89%	28	13.59%	4	21.21%	12	14.42%
Total Non Violations	0	0.00%	2	14.89%	29	14.08%	4	21.21%	12	14.42%
Non - Issued	Quantity	% of Viol	Quantity	% of Viol	Quantity	% of Viol	Quantity	% of Viol	Quantity	% of Viol
Non - Issued No Plate	Quantity 0	% of Viol 0.00%	Quantity 1	% of Viol 7.50%	Quantity 11	% of Viol 6.21%	Quantity 1	% of Viol 4.81%	Quantity 4	% of Viol 9.89%
Non - Issued No Plate Out of State Plate	Quantity 0 0	% of Viol 0.00% 0.00%	Quantity 1 0	% of Viol 7.50% 2.50%	Quantity 11	% of Viol 6.21% 0.56%	Quantity 1 0	% of Viol 4.81% 0.96%	Quantity 4 0	% of Viol 9.89% 0.80%
Non - Issued No Plate Out of State Plate Glare on Plate	Quantity 0 0 2	% of Viol 0.00% 0.00% 10.53%	Quantity 1 0 0	% of Viol 7.50% 2.50% 2.50%	Quantity 11 1 4	% of Viol 6.21% 0.56% 2.26%	Quantity 1 0 0	% of Viol 4.81% 0.96% 2.88%	Quantity 4 0 0	% of Viol 9.89% 0.80% 2.87%
Non - Issued No Plate Out of State Plate Glare on Plate Illegible Plate	Quantity 0 0 2 1	% of Viol 0.00% 0.00% 10.53% 5.26%	1 0 0 1	% of Viol 7.50% 2.50% 2.50% 7.50%	11 1 4 4	% of Viol 6.21% 0.56% 2.26% 2.26%	Quantity 1 0 0 1	% of Viol 4.81% 0.96% 2.88% 3.85%	Quantity 4 0 0 0	% of Viol 9.89% 0.80% 2.87% 1.12%
Non - Issued No Plate Out of State Plate Glare on Plate Illegible Plate Plate Obstructed	0 0 2 1 1 1	% of Viol 0.00% 0.00% 10.53% 5.26% 5.26%	Quantity	% of Viol 7.50% 2.50% 2.50% 7.50% 0.00%	Quantity	% of Viol 6.21% 0.56% 2.26% 2.26% 2.82%	Quantity 1 0 0 1 0 0 1 0	% of Viol 4.81% 0.96% 2.88% 3.85% 1.92%	Quantity 4 0 0 0 1	% of Viol 9.89% 0.80% 2.87% 1.12% 2.23%
Non - Issued No Plate Out of State Plate Glare on Plate Illegible Plate Plate Obstructed Windshield Glare	0 0 2 1 1 0 0 0	% of Viol 0.00% 0.00% 10.53% 5.26% 5.26% 0.00%	Quantity	% of Viol 7.50% 2.50% 2.50% 7.50% 0.00% 2.50%	Quantity	% of Viol 6.21% 0.56% 2.26% 2.26% 2.82% 8.47%	Ouantity 1 0 0 1 0 1 1 1	% of Viol 4.81% 0.96% 2.88% 3.85% 1.92% 8.65%	Quantity 4 0 0 0 1 1	% of Viol 9.89% 0.80% 2.87% 1.12% 2.23% 1.59%
Non - Issued No Plate Out of State Plate Glare on Plate Illegible Plate Plate Obstructed Windshield Glare Driver Obstructed	0 0 2 1 1 0 0 0 0	% of Viol 0.00% 0.00% 10.53% 5.26% 5.26% 0.00%	Quantity	% of Viol 7.50% 2.50% 2.50% 7.50% 0.00% 2.50% 0.00%	Quantity	% of Viol 6.21% 0.56% 2.26% 2.26% 2.82% 8.47% 2.26%	Ouantity 1 0 0 1 0 1 0 1 0 0	% of Viol 4.81% 0.96% 2.88% 3.85% 1.92% 8.65% 0.96%	Quantity 4 0 0 1 1	% of Viol 9.89% 0.80% 2.87% 1.12% 2.23% 1.59% 0.16%
Non - Issued No Plate Out of State Plate Glare on Plate Illegible Plate Plate Obstructed Windshield Glare Driver Obstructed Car Obstructed	0 0 2 1 1 0 0 0	% of Viol 0.00% 0.00% 10.53% 5.26% 5.26% 0.00% 0.00%	Quantity	% of Viol 7.50% 2.50% 2.50% 7.50% 0.00% 2.50% 0.00% 2.50%	Quantity 11 1 4 4 5 15 4 4	% of Viol 6.21% 0.56% 2.26% 2.26% 2.82% 8.47% 2.26% 2.26%	Ouantity 1 0 0 1 0 1 0 1 0 0 0	% of Viol 4.81% 0.96% 2.88% 3.85% 1.92% 8.65% 0.96% 1.92%	Quantity 4 0 0 1 1 1	% of Viol 9.89% 0.80% 2.87% 1.12% 2.23% 1.59% 0.16% 1.59%
Non - Issued No Plate Out of State Plate Glare on Plate Illegible Plate Plate Obstructed Windshield Glare Driver Obstructed Car Obstructed Emergency Vehicle	Quantity	% of Viol 0.00% 0.00% 10.53% 5.26% 5.26% 0.00% 0.00%	Quantity	% of Viol 7.50% 2.50% 2.50% 7.50% 0.00% 2.50% 0.00% 2.50% 5.00%	Quantity	% of Viol 6.21% 0.56% 2.26% 2.26% 2.82% 8.47% 2.26% 2.26% 3.39%	Ouantity 1 0 0 1 0 1 0 1 0 0	% of Viol 4.81% 0.96% 2.88% 3.85% 1.92% 8.65% 0.96% 1.92% 2.88%	Quantity 4 0 0 1 1	% of Viol 9.89% 0.80% 2.87% 1.12% 2.23% 1.59% 0.16% 1.59% 0.48%
Non - Issued No Plate Out of State Plate Glare on Plate Illegible Plate Plate Obstructed Windshield Glare Driver Obstructed Car Obstructed	Quantity	% of Viol 0.00% 0.00% 10.53% 5.26% 5.26% 0.00% 0.00%	Quantity	% of Viol 7.50% 2.50% 2.50% 7.50% 0.00% 2.50% 0.00% 2.50%	Quantity 11 1 4 4 5 15 4 4 6	% of Viol 6.21% 0.56% 2.26% 2.26% 2.82% 8.47% 2.26% 2.26%	Quantity 1 0 0 1 0 1 0 1 0 0 0 0 0	% of Viol 4.81% 0.96% 2.88% 3.85% 1.92% 8.65% 0.96% 1.92%	Quantity 4 0 0 1 1 1 1 1	% of Viol 9.89% 0.80% 2.87% 1.12% 2.23% 1.59% 0.16% 1.59%
Non - Issued No Plate Out of State Plate Glare on Plate Illegible Plate Plate Obstructed Windshield Glare Driver Obstructed Car Obstructed Emergency Vehicle No DMV Match Found	Quantity	% of Viol 0.00% 0.00% 10.53% 5.26% 0.00% 0.00% 0.00% 0.00%	Quantity	% of Viol 7.50% 2.50% 7.50% 0.00% 2.50% 0.00% 2.50% 5.00% 12.50%	Quantity 11 4 4 5 15 4 6 10	% of Viol 6.21% 0.56% 2.26% 2.26% 2.82% 8.47% 2.26% 2.26% 3.39% 5.65%	Quantity 1 0 0 1 0 1 0 0 0 0 0 1	% of Viol 4.81% 0.96% 2.88% 3.85% 1.92% 8.65% 0.96% 1.92% 2.88% 4.81%	Quantity 4 0 0 1 1 1 1 3	% of Viol 9.89% 0.80% 2.87% 1.12% 2.23% 1.59% 0.16% 1.59% 0.48% 11.96%
Non - Issued No Plate Out of State Plate Glare on Plate Illegible Plate Plate Obstructed Windshield Glare Driver Obstructed Car Obstructed Emergency Vehicle No DMV Match Found LASD Expired	Quantity	% of Viol 0.00% 0.00% 10.53% 5.26% 5.26% 0.00% 0.00% 0.00% 0.00% 5.26%	Quantity	% of Viol 7.50% 2.50% 7.50% 0.00% 2.50% 0.00% 2.50% 5.00% 12.50% 0.00%	Quantity 11 1 4 4 5 15 4 4 6 10 2	% of Viol 6.21% 0.56% 2.26% 2.82% 8.47% 2.26% 2.26% 3.39% 5.65% 1.13%	Quantity 1 0 0 1 0 1 0 1 0 0 1 1 0 1 0 0 1 0 0 0 0 1 1 0 0	% of Viol 4.81% 0.96% 2.88% 3.85% 1.92% 8.65% 0.96% 1.92% 2.88% 4.81% 1.92%	Quantity 4 0 0 0 1 1 1 1 1 3 2	% of Viol 9.89% 0.80% 2.87% 1.12% 2.23% 1.59% 0.16% 1.59% 0.48% 11.96% 2.23%
Non - Issued No Plate Out of State Plate Glare on Plate Illegible Plate Plate Obstructed Windshield Glare Driver Obstructed Car Obstructed Emergency Vehicle No DMV Match Found LASD Expired Other Total	Quantity	% of Viol 0.00% 0.00% 10.53% 5.26% 5.26% 0.00% 0.00% 0.00% 0.00% 5.26% 0.00% 26.32%	Quantity	% of Viol 7.50% 2.50% 2.50% 7.50% 0.00% 2.50% 5.00% 12.50% 0.00% 42.50%	Quantity 11 4 4 5 15 4 6 10 2 0 66	% of Viol 6.21% 0.56% 2.26% 2.26% 2.82% 8.47% 2.26% 2.26% 3.39% 5.65% 1.13% 0.00% 37.29%	Ouantity 1 0 0 1 0 1 0 0 1 0 1 0 0 1 0 0 0 5	% of Viol 4.81% 0.96% 2.88% 3.85% 1.92% 8.65% 0.96% 1.92% 2.88% 4.81% 1.92% 0.00% 35.58%	Quantity 4 0 0 1 1 1 1 3 2 18 31	% of Viol 9.89% 0.80% 2.87% 1.12% 2.23% 1.59% 0.16% 1.59% 0.48% 11.96% 2.23% 0.16% 35.09%
Non - Issued No Plate Out of State Plate Glare on Plate Illegible Plate Plate Obstructed Windshield Glare Driver Obstructed Car Obstructed Emergency Vehicle No DMV Match Found LASD Expired Other Total Framing of Plate	Quantity	% of Viol 0.00% 0.00% 10.53% 5.26% 5.26% 0.00% 0.00% 0.00% 0.00% 5.26% 0.00% 5.26% 0.00%	Quantity	% of Viol 7.50% 2.50% 2.50% 7.50% 0.00% 2.50% 0.00% 5.00% 12.50% 0.00% 42.50%	Quantity 11 4 4 5 15 4 6 10 2 0 66 12	% of Viol 6.21% 0.56% 2.26% 2.26% 2.82% 8.47% 2.26% 3.39% 5.65% 1.13% 0.00% 37.29%	Quantity 1 0 0 1 0 1 0 0 0 1 0 0 5	% of Viol 4.81% 0.96% 2.88% 3.85% 1.92% 8.65% 0.96% 1.92% 2.88% 4.81% 1.92% 0.00% 35.58%	Quantity 4 0 0 1 1 1 1 2 18 31	% of Viol 9.89% 0.80% 2.87% 1.12% 2.23% 1.59% 0.16% 1.59% 0.48% 11.96% 2.23% 0.16% 35.09%
Non - Issued No Plate Out of State Plate Glare on Plate Illegible Plate Plate Obstructed Windshield Glare Driver Obstructed Car Obstructed Emergency Vehicle No DMV Match Found LASD Expired Other Total Framing of Plate Focus / Clarity of Plate	Quantity	% of Viol 0.00% 0.00% 10.53% 5.26% 5.26% 0.00% 0.00% 0.00% 0.00% 5.26% 0.00% 0.00% 5.26% 0.00% 15.26%	Quantity	% of Viol 7.50% 2.50% 2.50% 7.50% 0.00% 2.50% 0.00% 2.50% 5.00% 12.50% 0.00% 42.50%	Quantity 11 4 4 5 15 4 6 10 2 0 66 12 10	% of Viol 6.21% 0.56% 2.26% 2.26% 2.82% 8.47% 2.26% 2.26% 3.39% 5.65% 1.13% 0.00% 37.29%	Quantity 1 0 0 1 0 1 0 0 1 0 0 5 1 1 1 1	% of Viol 4.81% 0.96% 2.88% 3.85% 1.92% 8.65% 0.96% 1.92% 2.88% 4.81% 1.92% 0.00% 35.58% 5.77% 7.69%	Quantity 4 0 0 1 1 1 3 2 18 31 2 1	% of Viol 9.89% 0.80% 2.87% 1.12% 2.23% 1.59% 0.16% 1.59% 0.48% 11.96% 2.23% 0.16% 35.09%
Non - Issued No Plate Out of State Plate Glare on Plate Illegible Plate Plate Obstructed Windshield Glare Driver Obstructed Car Obstructed Emergency Vehicle No DMV Match Found LASD Expired Other Total Framing of Plate Focus / Clarity of Plate Dark Interior	Quantity	% of Viol 0.00% 0.00% 10.53% 5.26% 5.26% 0.00% 0.00% 0.00% 0.00% 5.26% 0.00% 26.32% 0.00%	Quantity	% of Viol 7.50% 2.50% 2.50% 7.50% 0.00% 2.50% 0.00% 2.50% 0.00% 42.50% 0.00% 10.00% 10.00% 0.00%	Quantity 11 4 4 5 15 4 6 10 2 0 66 12 10 0	% of Viol 6.21% 0.56% 2.26% 2.26% 2.82% 8.47% 2.26% 2.26% 3.39% 5.65% 1.13% 0.00% 37.29% 6.78% 5.65% 0.00%	Quantity 1 0 1 0 1 0 0 0 1 0 5 1 0 1 0 5	% of Viol 4.81% 0.96% 2.88% 3.85% 1.92% 8.65% 0.96% 1.92% 2.88% 4.81% 1.92% 0.00% 35.58% 5.77% 7.69% 0.00%	Quantity 4 0 0 1 1 1 3 2 18 31 2 1 0	% of Viol 9.89% 0.80% 2.87% 1.12% 2.23% 1.59% 0.16% 1.59% 0.48% 11.96% 2.23% 0.16% 35.09% 3.03% 5.58% 0.00%
Non - Issued No Plate Out of State Plate Glare on Plate Illegible Plate Plate Obstructed Windshield Glare Driver Obstructed Car Obstructed Emergency Vehicle No DMV Match Found LASD Expired Other Total Framing of Plate Focus / Clarity of Plate Dark Interior Framing of Driver	Quantity	% of Viol 0.00% 0.00% 10.53% 5.26% 5.26% 0.00% 0.00% 0.00% 0.00% 5.26% 0.00% 5.26% 0.00% 0.00% 0.00% 0.00% 0.00%	Quantity	% of Viol 7.50% 2.50% 2.50% 7.50% 0.00% 2.50% 0.00% 2.50% 0.00% 12.50% 0.00% 10.00% 10.00% 0.00% 0.00%	Quantity 11 4 4 5 15 4 6 10 2 0 66 12 10 0 12 10 0 12 10 0 1 1 1 1 1 1	% of Viol 6.21% 0.56% 2.26% 2.26% 2.82% 8.47% 2.26% 2.26% 3.39% 5.65% 1.13% 0.00% 37.29% 6.78% 5.65% 0.00%	Quantity 1 0 1 0 1 0 0 0 1 0 5 1 0 0 0 0 0 0 0 0 0 0 0 0	% of Viol 4.81% 0.96% 2.88% 3.85% 1.92% 8.65% 0.96% 1.92% 2.88% 4.81% 1.92% 0.00% 35.58% 5.77% 7.69% 0.00%	Quantity 4 0 0 0 1 1 1 1 1 1 2 18 31 2 1 0 0	% of Viol 9.89% 0.80% 2.87% 1.12% 2.23% 1.59% 0.16% 1.59% 0.48% 11.96% 2.23% 0.16% 35.09% 3.03% 5.58% 0.00% 0.16%
Non - Issued No Plate Out of State Plate Glare on Plate Illegible Plate Plate Obstructed Windshield Glare Driver Obstructed Car Obstructed Emergency Vehicle No DMV Match Found LASD Expired Other Total Framing of Plate Focus / Clarity of Plate Dark Interior Framing of Driver Focus / Clarity of Driver	Quantity	% of Viol 0.00% 0.00% 10.53% 5.26% 0.00% 0.00% 0.00% 0.00% 0.00% 5.26% 0.00% 26.32% 0.00% 15.79% 0.00% 0.00%	Quantity	% of Viol 7.50% 2.50% 2.50% 7.50% 0.00% 2.50% 0.00% 2.50% 0.00% 12.50% 0.00% 10.00% 0.00% 0.00% 0.00% 0.00%	Quantity 11 4 4 5 15 4 6 10 2 0 66 12 10 0	% of Viol 6.21% 0.56% 2.26% 2.26% 2.82% 8.47% 2.26% 2.26% 3.39% 5.65% 1.13% 0.00% 37.29% 6.78% 5.65% 0.00% 0.56%	Quantity 1 0 1 0 1 0 0 0 1 0 5 1 0 1 0 5	% of Viol 4.81% 0.96% 2.88% 3.85% 1.92% 8.65% 0.96% 1.92% 2.88% 4.81% 1.92% 0.00% 35.58% 5.77% 7.69% 0.00% 0.00%	Quantity 4 0 0 0 1 1 1 1 1 1 2 18 31 2 1 0 0 0	% of Viol 9.89% 0.80% 2.87% 1.12% 2.23% 1.59% 0.16% 1.59% 0.48% 11.96% 2.23% 0.16% 35.09% 3.03% 5.58% 0.00% 0.16% 0.16%
Non - Issued No Plate Out of State Plate Glare on Plate Illegible Plate Plate Obstructed Windshield Glare Driver Obstructed Emergency Vehicle No DMV Match Found LASD Expired Other Total Framing of Plate Focus / Clarity of Plate Dark Interior Framing of Driver Focus / Clarity of Driver Framing of Car	Quantity	% of Viol 0.00% 0.00% 10.53% 5.26% 0.00% 0.00% 0.00% 0.00% 5.26% 0.00% 26.32% 0.00% 15.79% 0.00% 0.00%	Quantity	% of Viol 7.50% 2.50% 2.50% 7.50% 0.00% 2.50% 0.00% 2.50% 0.00% 12.50% 0.00% 10.00% 0.00% 0.00% 0.00% 0.00% 0.00%	Quantity 11 4 4 4 5 15 4 6 10 2 0 66 12 10 0 1 1 1 12 10 1 1 12 12 10 1 1 12	% of Viol 6.21% 0.56% 2.26% 2.26% 2.82% 8.47% 2.26% 2.26% 3.39% 5.65% 1.13% 0.00% 37.29% 6.78% 5.65% 0.00% 0.56% 0.56%	Quantity 1 0 0 1 0 1 0 0 1 0 0 1 0 0 0 1 1 0 0 0 1 1 0 0 0 1 0 0 1 1 1 0 0 1 1 1 1 0 1	% of Viol 4.81% 0.96% 2.88% 3.85% 1.92% 8.65% 0.96% 1.92% 2.88% 4.81% 1.92% 0.00% 35.58% 5.77% 7.69% 0.00% 0.00% 0.96% 3.85%	Quantity 4 0 0 0 1 1 1 1 1 1 2 18 31 2 1 0 0 0 2	% of Viol 9.89% 0.80% 2.87% 1.12% 2.23% 1.59% 0.16% 1.59% 0.48% 11.96% 2.23% 0.16% 35.09% 3.03% 5.58% 0.00% 0.16% 0.16%
Non - Issued No Plate Out of State Plate Glare on Plate Illegible Plate Plate Obstructed Windshield Glare Driver Obstructed Car Obstructed Emergency Vehicle No DMV Match Found LASD Expired Other Total Framing of Plate Focus / Clarity of Plate Dark Interior Framing of Car Data Error	Quantity	% of Viol 0.00% 0.00% 10.53% 5.26% 0.00% 0.00% 0.00% 0.00% 0.00% 5.26% 0.00% 26.32% 0.00% 15.79% 0.00% 0.00%	Quantity	% of Viol 7.50% 2.50% 2.50% 7.50% 0.00% 2.50% 0.00% 2.50% 0.00% 12.50% 0.00% 10.00% 0.00% 0.00% 0.00% 0.00%	Quantity 11 4 4 4 5 15 4 6 10 2 0 66 12 10 0 1 1 1	% of Viol 6.21% 0.56% 2.26% 2.26% 2.82% 8.47% 2.26% 2.26% 3.39% 5.65% 1.13% 0.00% 37.29% 6.78% 5.65% 0.00% 0.56%	Quantity 1 0 0 1 0 1 0 0 1 0 0 1 0 0 0 5 1 1 0 0 0 0	% of Viol 4.81% 0.96% 2.88% 3.85% 1.92% 8.65% 0.96% 1.92% 2.88% 4.81% 1.92% 0.00% 35.58% 5.77% 7.69% 0.00% 0.00%	Quantity 4 0 0 0 1 1 1 1 1 1 2 18 31 2 1 0 0 0	% of Viol 9.89% 0.80% 2.87% 1.12% 2.23% 1.59% 0.16% 1.59% 0.48% 11.96% 2.23% 0.16% 35.09% 3.03% 5.58% 0.00% 0.16% 0.16%
Non - Issued No Plate Out of State Plate Glare on Plate Illegible Plate Plate Obstructed Windshield Glare Driver Obstructed Car Obstructed Emergency Vehicle No DMV Match Found LASD Expired Other Total Framing of Plate Focus / Clarity of Plate Dark Interior Framing of Driver Focus / Clarity of Driver Framing of Car	Quantity	% of Viol 0.00% 0.00% 10.53% 5.26% 0.00% 0.00% 0.00% 0.00% 5.26% 0.00% 26.32% 0.00% 15.79% 0.00% 5.26% 0.00% 0.00% 0.00%	Quantity	% of Viol 7.50% 2.50% 2.50% 0.00% 2.50% 0.00% 2.50% 0.00% 12.50% 0.00% 10.00% 0.00% 0.00% 0.00% 0.00% 0.00% 0.00% 0.00%	Quantity 11 1 4 4 5 15 4 6 10 2 0 66 12 10 0 12 10 0 12 10 0 1 12 0	% of Viol 6.21% 0.56% 2.26% 2.26% 2.82% 8.47% 2.26% 2.26% 3.39% 5.65% 1.13% 0.00% 37.29% 6.78% 5.65% 0.00% 0.56% 6.78% 0.00%	Quantity 1 0 0 1 0 1 0 0 1 0 0 1 0 0 0 1 1 0 0 0 1 1 0 0 0 1 1 0 0 1 1 0 0 0 1 1 0 0 0 0 0 1 1 0	% of Viol 4.81% 0.96% 2.88% 3.85% 1.92% 8.65% 0.96% 1.92% 2.88% 4.81% 1.92% 0.00% 35.58% 5.77% 7.69% 0.00% 0.00% 0.96% 3.85% 0.00%	Quantity 4 0 0 0 1 1 1 1 1 1 2 18 31 2 1 0 0 2 0 2 0	% of Viol 9.89% 0.80% 2.87% 1.12% 2.23% 1.59% 0.16% 1.59% 0.48% 11.96% 2.23% 0.16% 35.09% 3.03% 5.58% 0.00% 0.16% 0.64% 2.255% 0.16%
Non - Issued No Plate Out of State Plate Glare on Plate Illegible Plate Plate Obstructed Windshield Glare Driver Obstructed Emergency Vehicle No DMV Match Found LASD Expired Other Total Framing of Plate Focus / Clarity of Plate Dark Interior Framing of Car Data Error Exposure	Quantity	% of Viol 0.00% 0.00% 10.53% 5.26% 0.00% 0.00% 0.00% 0.00% 5.26% 0.00% 26.32% 0.00% 15.79% 0.00% 5.26% 0.00% 0.00% 0.00% 0.00% 0.00%	Quantity	% of Viol 7.50% 2.50% 2.50% 0.00% 2.50% 0.00% 2.50% 0.00% 12.50% 0.00% 0.00% 0.00% 0.00% 0.00% 0.00% 0.00% 0.00% 0.00% 0.00%	Quantity 11 1 4 4 5 15 4 4 6 10 2 0 66 12 10 0 1 1 12 0 0 0 0 0 0 0 0 0 0	% of Viol 6.21% 0.56% 2.26% 2.26% 2.82% 8.47% 2.26% 2.26% 3.39% 5.65% 1.13% 0.00% 37.29% 6.78% 5.65% 0.00% 0.56% 6.78% 0.00%	Quantity 1 0 0 1 0 1 0 0 1 0 0 1 0 0 0 1 0 0 0 1 0 0 0 1 1 0 0 0 1 1 0	% of Viol 4.81% 0.96% 2.88% 3.85% 1.92% 8.65% 0.96% 1.92% 2.88% 4.81% 1.92% 0.00% 35.58% 5.77% 7.69% 0.00% 0.00% 0.96% 3.85% 0.00%	Quantity 4 0 0 1 1 1 1 1 1 1 1 2 18 31 2 1 0 0 0 0 0 0 0 0	% of Viol 9.89% 0.80% 2.87% 1.12% 2.23% 1.59% 0.16% 1.59% 0.48% 11.96% 2.23% 0.16% 35.09% 3.03% 5.58% 0.00% 0.16% 0.64% 2.55% 0.16% 0.48%
Non - Issued No Plate Out of State Plate Glare on Plate Illegible Plate Plate Obstructed Windshield Glare Driver Obstructed Emergency Vehicle No DMV Match Found LASD Expired Other Total Framing of Plate Focus / Clarity of Plate Dark Interior Framing of Car Data Error Exposure Equipment Malfunction	Quantity	% of Viol 0.00% 0.00% 10.53% 5.26% 0.00% 0.00% 0.00% 0.00% 5.26% 0.00% 26.32% 0.00% 15.79% 0.00% 5.26% 0.00% 0.00% 0.00% 0.00% 0.00%	Quantity	% of Viol 7.50% 2.50% 2.50% 0.00% 2.50% 0.00% 2.50% 0.00% 2.50% 0.00% 12.50% 0.00% 0.00% 0.00% 0.00% 0.00% 0.00% 0.00% 0.00% 0.00% 0.00%	Quantity 11 1 4 4 5 15 4 4 6 10 2 0 66 12 10 0 1 1 12 0 0 4	% of Viol 6.21% 0.56% 2.26% 2.26% 2.82% 8.47% 2.26% 2.26% 3.39% 5.65% 1.13% 0.00% 37.29% 6.78% 5.65% 0.00% 0.56% 6.78% 0.00% 0.00% 2.26%	Quantity 1 0 0 1 0 1 0 0 1 0 0 1 0 0 5 1 0 0 0 1 0 0 1 0 0 0 0	% of Viol 4.81% 0.96% 2.88% 3.85% 1.92% 8.65% 0.96% 1.92% 2.88% 4.81% 1.92% 0.00% 35.58% 5.77% 7.69% 0.00% 0.00% 0.96% 3.85% 0.00% 1.92%	Quantity 4 0 0 0 1 1 1 1 1 1 3 2 18 31 0 0 0 0 0 0 0 0 0 0 0 0 0 0 0 0 0 0	% of Viol 9.89% 0.80% 2.87% 1.12% 2.23% 1.59% 0.16% 1.59% 0.48% 11.96% 2.23% 0.16% 35.09% 3.03% 5.58% 0.00% 0.16% 0.64% 2.55% 0.16% 0.48% 1.44%



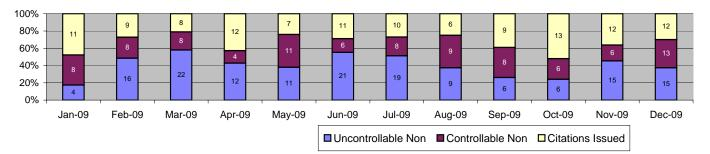
Location 981: EB 119th Street @ Willowbrook Boulevard



		Dec-09	3 Mon	th Average	Year to	Date Total	Year to Da	ite Average	2008	'Average
Events	Quantity	% of Events	Quantity	% of Events	Quantity	% of Events	Quantity	% of Events	Quantity	% of Events
Non Violations	1	8.3%	1	0.0%	6	6.9%	1	9.7%	3	7.2%
Violations	11	91.7%	7	66.7%	81	93.1%	8	90.3%	11	92.8%
Total Events	12	100.0%	8	66.7%	87	100.0%	9	100.0%	13	100.0%
Violations	Quantity	% of Viol	Quantity	% of Viol	Quantity	% of Viol	Quantity	% of Viol	Quantity	% of Viol
Uncont. Non-Issued Viol	1	9.1%	3	38.1%	35	43.2%	3	42.9%	6	31.9%
Cont. Non-Issued Viol	4	36.4%	2	28.6%	25	30.9%	2	30.4%	3	39.7%
Citations	6	54.5%	2	33.3%	21	25.9%	2	26.8%	2	28.4%
Vehicle Count-All Lanes	10	92,001	19	31,264	1 0	77,035	195	,045	20	08,861
Av. Violation Speed		11.55		10.81		1.40		.92		12.97
Av. Issued Speed		12.83		11.87		0.43		.92		14.07
Av. Violation Sec.		43.54		30.20		39.35		.43		35.90
Av. Issued Sec.		69.37		26.74		33.49		.00		14.07
	21	21	20	20	265	206	21	21	21	24
Cal. Days/Enforc. Days Daily Citation Yield	0.19	31 0.02	30 0.08	30 0.01	365 0.06	306 0.00	31 0.07	31 0.01	0.07	26 0.08
Cit /Viol. Iss. Rate		55%		33%		26%		%		20%
Controllable Iss. Rate		60%		54%		46%		%		43%
		Dec-09		th Average		Date Total		nte Average		Average
Non - Violations	Quantity	% of Events	Quantity	% of Events	Quantity	% of Events	Quantity	% of Events	Quantity	% of Events
Rear Axle Violation	0	0.00%	0	0.00%	0	0.00%	0	0.00%	0	0.00%
Gate Down - No Train	0	0.00%	0	0.00%	0	0.00%	0	0.00%	0	0.00%
Train Activation	0	0.00%	0	0.00%	0	0.00%	0	0.00%	0	0.00%
Right Turn	0	0.00%	0	0.00%	0	0.00%	0	0.00%	0	0.00%
No Violation Occurred	1	8.33%	1	16.00%	6	6.90%	1	9.68%	2	7.24%
Total Non Violations	1	8.33%	1	16.00%	6	6.90%	1	9.68%	3	7.24%
Non - Issued	Quantity	% of Viol	Quantity	% of Viol	Quantity	% of Viol	Quantity	% of Viol	Quantity	% of Viol
<i>Non - Issued</i> No Plate	Quantity 0	% of Viol 0.00%	Quantity 0	% of Viol 4.76%	<i>Quantity</i>	% of Viol 11.11%	Quantity 0	% of Viol 5.36%	Quantity 2	% of Viol 11.35%
No Plate	0	0.00%	0	4.76%	9	11.11%	0	5.36%	2	11.35%
No Plate Out of State Plate	0	0.00% 0.00%	0	4.76% 4.76%	9 2	11.11% 2.47%	0	5.36% 1.79%	2 0	11.35% 0.71%
No Plate Out of State Plate Glare on Plate	0 0 0 0	0.00% 0.00% 0.00% 0.00% 0.00%	0 0 0	4.76% 4.76% 0.00%	9 2 0 0	11.11% 2.47% 0.00%	0 0 0 0	5.36% 1.79% 0.00%	2 0 0 0 0	11.35% 0.71% 0.00% 0.71% 2.13%
No Plate Out of State Plate Glare on Plate Illegible Plate Plate Obstructed Windshield Glare	0 0 0 0 0	0.00% 0.00% 0.00% 0.00% 0.00%	0 0 0 0 0	4.76% 4.76% 0.00% 0.00% 0.00% 9.52%	9 2 0 0 0 13	11.11% 2.47% 0.00% 0.00% 0.00% 16.05%	0 0 0 0 0	5.36% 1.79% 0.00% 0.00% 0.00% 19.64%	2 0 0 0 0 0	11.35% 0.71% 0.00% 0.71% 2.13% 2.13%
No Plate Out of State Plate Glare on Plate Illegible Plate Plate Obstructed Windshield Glare Driver Obstructed	0 0 0 0 0 0	0.00% 0.00% 0.00% 0.00% 0.00% 0.00%	0 0 0 0 0 1	4.76% 4.76% 0.00% 0.00% 0.00% 9.52% 4.76%	9 2 0 0 0 0 13 2	11.11% 2.47% 0.00% 0.00% 0.00% 16.05% 2.47%	0 0 0 0 0 0 2	5.36% 1.79% 0.00% 0.00% 0.00% 19.64% 1.79%	2 0 0 0 0 0 2	11.35% 0.71% 0.00% 0.71% 2.13% 2.13% 0.71%
No Plate Out of State Plate Glare on Plate Illegible Plate Plate Obstructed Windshield Glare Driver Obstructed Car Obstructed	0 0 0 0 0 0 0	0.00% 0.00% 0.00% 0.00% 0.00% 0.00% 0.00%	0 0 0 0 0 0 1	4.76% 4.76% 0.00% 0.00% 0.00% 9.52% 4.76% 0.00%	9 2 0 0 0 0 13 2	11.11% 2.47% 0.00% 0.00% 0.00% 16.05% 2.47% 0.00%	0 0 0 0 0 0 2 0	5.36% 1.79% 0.00% 0.00% 0.00% 19.64% 1.79% 0.00%	2 0 0 0 0 0 2 0 0	11.35% 0.71% 0.00% 0.71% 2.13% 2.13% 0.71% 3.55%
No Plate Out of State Plate Glare on Plate Illegible Plate Plate Obstructed Windshield Glare Driver Obstructed Car Obstructed Emergency Vehicle	0 0 0 0 0 0 0 0	0.00% 0.00% 0.00% 0.00% 0.00% 0.00% 0.00% 0.00%	0 0 0 0 0 1 0 0	4.76% 4.76% 0.00% 0.00% 0.00% 9.52% 4.76% 0.00% 0.00%	9 2 0 0 0 13 2 0 4	11.11% 2.47% 0.00% 0.00% 0.00% 16.05% 2.47% 0.00% 4.94%	0 0 0 0 0 2 0 0	5.36% 1.79% 0.00% 0.00% 0.00% 19.64% 1.79% 0.00% 5.36%	2 0 0 0 0 2 0 0	11.35% 0.71% 0.00% 0.71% 2.13% 2.13% 0.71% 3.55% 3.55%
No Plate Out of State Plate Glare on Plate Illegible Plate Plate Obstructed Windshield Glare Driver Obstructed Car Obstructed Emergency Vehicle No DMV Match Found	0 0 0 0 0 0 0 0 0	0.00% 0.00% 0.00% 0.00% 0.00% 0.00% 0.00% 0.00% 0.00%	0 0 0 0 0 1 0 0 0 0	4.76% 4.76% 0.00% 0.00% 0.00% 9.52% 4.76% 0.00% 0.00% 4.76%	9 2 0 0 0 13 2 0 4 3	11.11% 2.47% 0.00% 0.00% 0.00% 16.05% 2.47% 0.00% 4.94% 3.70%	0 0 0 0 0 2 0 0 0 0	5.36% 1.79% 0.00% 0.00% 0.00% 19.64% 1.79% 0.00% 5.36% 5.36%	2 0 0 0 0 2 0 0 0	11.35% 0.71% 0.00% 0.71% 2.13% 2.13% 0.71% 3.55% 4.26%
No Plate Out of State Plate Glare on Plate Illegible Plate Plate Obstructed Windshield Glare Driver Obstructed Car Obstructed Emergency Vehicle No DMV Match Found LASD Expired	0 0 0 0 0 0 0 0 0 0	0.00% 0.00% 0.00% 0.00% 0.00% 0.00% 0.00% 0.00% 0.00% 0.00% 0.00%	0 0 0 0 0 1 0 0 0 0 0 0	4.76% 4.76% 0.00% 0.00% 0.00% 9.52% 4.76% 0.00% 0.00% 4.76% 9.52%	9 2 0 0 0 13 2 0 4 3	11.11% 2.47% 0.00% 0.00% 0.00% 16.05% 2.47% 0.00% 4.94% 3.70% 2.47%	0 0 0 0 0 2 0 0 0 0	5.36% 1.79% 0.00% 0.00% 0.00% 19.64% 1.79% 0.00% 5.36% 5.36% 3.57%	2 0 0 0 0 2 0 0 0 1 1	11.35% 0.71% 0.00% 0.71% 2.13% 2.13% 0.71% 3.55% 3.55% 4.26% 1.42%
No Plate Out of State Plate Glare on Plate Illegible Plate Plate Obstructed Windshield Glare Driver Obstructed Car Obstructed Emergency Vehicle No DMV Match Found LASD Expired Other	0 0 0 0 0 0 0 0 0 0 0	0.00% 0.00% 0.00% 0.00% 0.00% 0.00% 0.00% 0.00% 0.00% 0.00% 0.00%	0 0 0 0 0 1 0 0 0 0 0	4.76% 4.76% 0.00% 0.00% 0.00% 9.52% 4.76% 0.00% 4.76% 9.52% 0.00%	9 2 0 0 0 13 2 0 4 3 2	11.11% 2.47% 0.00% 0.00% 0.00% 16.05% 2.47% 0.00% 4.94% 3.70% 2.47% 0.00%	0 0 0 0 0 2 0 0 0 0 0	5.36% 1.79% 0.00% 0.00% 0.00% 19.64% 1.79% 0.00% 5.36% 5.36% 3.57% 0.00%	2 0 0 0 0 2 0 0 0 1 1 1 0	11.35% 0.71% 0.00% 0.71% 2.13% 2.13% 0.71% 3.55% 3.55% 4.26% 1.42%
No Plate Out of State Plate Glare on Plate Illegible Plate Plate Obstructed Windshield Glare Driver Obstructed Car Obstructed Emergency Vehicle No DMV Match Found LASD Expired Other Total	0 0 0 0 0 0 0 0 0 0 0 0 0 0	0.00% 0.00% 0.00% 0.00% 0.00% 0.00% 0.00% 0.00% 0.00% 0.00% 0.00% 0.00%	0 0 0 0 0 1 0 0 0 0 0 0 0	4.76% 4.76% 0.00% 0.00% 0.00% 9.52% 4.76% 0.00% 4.76% 9.52% 0.00% 38.10%	9 2 0 0 0 13 2 0 4 3 2 0 35	11.11% 2.47% 0.00% 0.00% 0.00% 16.05% 2.47% 0.00% 4.94% 3.70% 2.47% 0.00% 43.21%	0 0 0 0 0 0 2 0 0 0 0 0 0 0 0 0 0 0 0 0	5.36% 1.79% 0.00% 0.00% 0.00% 19.64% 1.79% 0.00% 5.36% 5.36% 3.57% 0.00% 42.86%	2 0 0 0 0 2 0 0 1 1 0 0	11.35% 0.71% 0.00% 0.71% 2.13% 2.13% 0.71% 3.55% 3.55% 4.26% 1.42% 31.91%
No Plate Out of State Plate Glare on Plate Illegible Plate Plate Obstructed Windshield Glare Driver Obstructed Car Obstructed Emergency Vehicle No DMV Match Found LASD Expired Other Total Framing of Plate	0 0 0 0 0 0 0 0 0 0 0 0 0 0 0 0 0 0 0	0.00% 0.00% 0.00% 0.00% 0.00% 0.00% 0.00% 0.00% 0.00% 0.00% 0.00% 0.00% 0.00% 0.00%	0 0 0 0 0 0 1 0 0 0 0 0 0 0 1 0 0 0 0 0	4.76% 4.76% 0.00% 0.00% 0.00% 9.52% 4.76% 0.00% 4.76% 0.00% 4.76% 4.76%	9 2 0 0 0 13 2 0 4 3 2 0 35	11.11% 2.47% 0.00% 0.00% 0.00% 16.05% 2.47% 0.00% 4.94% 3.70% 2.47% 0.00% 3.70%	0 0 0 0 0 0 2 0 0 0 0 0 0 0 0 0 3 0 0 0 0	5.36% 1.79% 0.00% 0.00% 0.00% 19.64% 1.79% 0.00% 5.36% 5.36% 3.57% 0.00% 42.86%	2 0 0 0 0 2 0 0 1 1 0 0 6	11.35% 0.71% 0.00% 0.71% 2.13% 2.13% 0.71% 3.55% 3.55% 4.26% 1.42% 31.91%
No Plate Out of State Plate Glare on Plate Illegible Plate Plate Obstructed Windshield Glare Driver Obstructed Car Obstructed Emergency Vehicle No DMV Match Found LASD Expired Other Total Framing of Plate Focus / Clarity of Plate	0 0 0 0 0 0 0 0 0 0 0 0 0 0 0 0 0 0 0	0.00% 0.00% 0.00% 0.00% 0.00% 0.00% 0.00% 0.00% 0.00% 0.00% 0.00% 0.00% 0.00% 0.00%	0 0 0 0 0 1 0 0 0 0 0 0 0 0 0 0 0 0 0 0	4.76% 4.76% 0.00% 0.00% 0.00% 9.52% 4.76% 0.00% 4.76% 9.52% 0.00% 38.10%	9 2 0 0 0 13 2 0 4 3 2 0 35	11.11% 2.47% 0.00% 0.00% 0.00% 16.05% 2.47% 0.00% 4.94% 3.70% 2.47% 0.00% 43.21%	0 0 0 0 0 0 2 0 0 0 0 0 0 0 0 0 3 0 0 0 0	5.36% 1.79% 0.00% 0.00% 0.00% 19.64% 1.79% 0.00% 5.36% 5.36% 3.57% 0.00% 42.86%	2 0 0 0 0 2 0 0 1 1 0 0 6	11.35% 0.71% 0.00% 0.71% 2.13% 2.13% 0.71% 3.55% 3.55% 4.26% 1.42% 31.91% 2.84%
No Plate Out of State Plate Glare on Plate Illegible Plate Plate Obstructed Windshield Glare Driver Obstructed Car Obstructed Emergency Vehicle No DMV Match Found LASD Expired Other Total Framing of Plate Focus / Clarity of Plate Dark Interior	0 0 0 0 0 0 0 0 0 0 0 0 0 1 0 0 0 0 0 0	0.00% 0.00% 0.00% 0.00% 0.00% 0.00% 0.00% 0.00% 0.00% 0.00% 0.00% 0.00% 0.00% 0.00% 9.09%	0 0 0 0 0 1 0 0 0 0 0 0 1 0 0 0 0 0 0 0	4.76% 4.76% 0.00% 0.00% 0.00% 9.52% 4.76% 0.00% 4.76% 9.52% 0.00% 38.10% 4.76% 0.00%	9 2 0 0 0 13 2 0 4 3 2 0 35 31 4	11.11% 2.47% 0.00% 0.00% 0.00% 16.05% 2.47% 0.00% 4.94% 3.70% 2.47% 0.00% 4.321% 3.70% 1.23% 4.94%	0 0 0 0 0 0 2 0 0 0 0 0 0 0 0 3	5.36% 1.79% 0.00% 0.00% 0.00% 19.64% 1.79% 0.00% 5.36% 5.36% 3.57% 0.00% 42.86% 1.79% 1.79% 5.36%	2 0 0 0 0 2 0 0 1 1 0 0 6	11.35% 0.71% 0.00% 0.71% 2.13% 2.13% 0.719 3.55% 3.55% 4.26% 1.42% 1.42% 2.84% 0.00%
No Plate Out of State Plate Glare on Plate Illegible Plate Plate Obstructed Windshield Glare Driver Obstructed Car Obstructed Emergency Vehicle No DMV Match Found LASD Expired Other Total Framing of Plate Focus / Clarity of Plate Dark Interior Framing of Driver	0 0 0 0 0 0 0 0 0 0 0 0 1 0 0 0 0 0 0 0	0.00% 0.00% 0.00% 0.00% 0.00% 0.00% 0.00% 0.00% 0.00% 0.00% 0.00% 0.00% 0.00% 0.00% 0.00% 0.00%	0 0 0 0 0 0 1 0 0 0 0 0 1 0 0 0 0 3 0 0 0 0	4.76% 4.76% 0.00% 0.00% 0.00% 9.52% 4.76% 0.00% 4.76% 9.52% 0.00% 38.10% 4.76% 0.00% 0.00%	9 2 0 0 0 13 2 0 4 3 2 0 35	11.11% 2.47% 0.00% 0.00% 0.00% 16.05% 2.47% 0.00% 4.94% 3.70% 2.47% 0.00% 43.21% 3.70% 1.23% 4.94% 0.00%	0 0 0 0 0 0 2 0 0 0 0 0 0 0 3	5.36% 1.79% 0.00% 0.00% 0.00% 19.64% 1.79% 0.00% 5.36% 5.36% 3.57% 0.00% 42.86% 1.79% 1.79% 5.36% 0.00%	2 0 0 0 0 2 0 0 1 1 0 0 6	11.35% 0.71% 0.00% 0.71% 2.13% 2.13% 0.71% 3.55% 3.55% 4.26% 1.42% 1.42% 2.84% 0.00% 0.71%
No Plate Out of State Plate Glare on Plate Illegible Plate Plate Obstructed Windshield Glare Driver Obstructed Car Obstructed Emergency Vehicle No DMV Match Found LASD Expired Other Total Framing of Plate Focus / Clarity of Plate Dark Interior Framing of Driver Focus / Clarity of Driver	0 0 0 0 0 0 0 0 0 0 0 0 0 0 0 0 0 0 0	0.00% 0.00% 0.00% 0.00% 0.00% 0.00% 0.00% 0.00% 0.00% 0.00% 0.00% 0.00% 0.00% 0.00% 0.00% 0.00% 0.00%	0 0 0 0 0 0 1 0 0 0 0 0 1 0 0 0 0 0 0 0	4.76% 4.76% 0.00% 0.00% 0.00% 9.52% 4.76% 0.00% 4.76% 9.52% 0.00% 38.10% 4.76% 0.00% 0.00% 0.00%	9 2 0 0 0 13 2 0 4 3 2 0 35 3 1 4 0	11.11% 2.47% 0.00% 0.00% 0.00% 16.05% 2.47% 0.00% 4.94% 3.70% 2.47% 0.00% 43.21% 3.70% 1.23% 4.94% 0.00% 0.00%	0 0 0 0 0 0 2 0 0 0 0 0 0 0 0 3	5.36% 1.79% 0.00% 0.00% 0.00% 19.64% 1.79% 0.00% 5.36% 5.36% 3.57% 0.00% 42.86% 1.79% 1.79% 5.36% 0.00% 0.00%	2 0 0 0 0 2 0 0 1 1 0 0 6	11.35% 0.71% 0.00% 0.71% 2.13% 2.13% 0.719 3.55% 3.55% 4.26% 1.42% 31.91% 2.84% 0.00% 0.71%
No Plate Out of State Plate Glare on Plate Illegible Plate Plate Obstructed Windshield Glare Driver Obstructed Car Obstructed Emergency Vehicle No DMV Match Found LASD Expired Other Total Framing of Plate Focus / Clarity of Plate Dark Interior Framing of Driver Focus / Clarity of Driver Framing of Car	0 0 0 0 0 0 0 0 0 0 0 0 1 0 0 0 0 0 0 0	0.00% 0.00%	0 0 0 0 0 0 1 0 0 0 0 0 0 1 0 0 0 0 0 0	4.76% 4.76% 0.00% 0.00% 0.00% 9.52% 4.76% 0.00% 4.76% 9.52% 0.00% 38.10% 4.76% 0.00% 0.00% 19.05%	9 2 0 0 0 13 2 0 4 3 2 0 35 3 1 4 0 0 16	11.11% 2.47% 0.00% 0.00% 0.00% 16.05% 2.47% 0.00% 4.94% 3.70% 2.47% 0.00% 43.21% 3.70% 1.23% 4.94% 0.00% 19.75%	0 0 0 0 0 0 2 0 0 0 0 0 0 0 0 3 0 0 0 0	5.36% 1.79% 0.00% 0.00% 0.00% 19.64% 1.79% 0.00% 5.36% 5.36% 3.57% 0.00% 42.86% 1.79% 1.79% 5.36% 0.00% 19.64%	2 0 0 0 0 2 0 0 1 1 0 0 6 0 0 0 0 0 0 0 0 0 0 0 0 0	11.35% 0.71% 0.00% 0.71% 2.13% 2.13% 0.719 3.55% 3.55% 4.26% 1.42% 1.42% 2.84% 2.84% 0.00% 0.71% 0.71% 21.99%
No Plate Out of State Plate Glare on Plate Illegible Plate Plate Obstructed Windshield Glare Driver Obstructed Emergency Vehicle No DMV Match Found LASD Expired Other Total Framing of Plate Focus / Clarity of Plate Dark Interior Framing of Car Data Error	0 0 0 0 0 0 0 0 0 0 0 0 1 0 0 0 0 0 0 0	0.00% 0.00%	0 0 0 0 0 0 1 0 0 0 0 0 0 0 0 0 0 0 0 0	4.76% 4.76% 0.00% 0.00% 0.00% 9.52% 4.76% 0.00% 4.76% 9.52% 0.00% 38.10% 4.76% 0.00% 0.00% 19.05% 0.00%	9 2 0 0 0 13 2 0 4 3 2 0 35 3 1 4 0 0 0 13 0 0 13 0 0 0 0 0 0 0 0 0 0 0 0	11.11% 2.47% 0.00% 0.00% 0.00% 16.05% 2.47% 0.00% 4.94% 3.70% 2.47% 0.00% 43.21% 3.70% 1.23% 4.94% 0.00% 19.75% 0.00%	0 0 0 0 0 0 2 0 0 0 0 0 0 0 0 0 0 0 0 0	5.36% 1.79% 0.00% 0.00% 0.00% 19.64% 1.79% 0.00% 5.36% 5.36% 3.57% 0.00% 42.86% 1.79% 1.79% 5.36% 0.00% 19.64% 0.00%	2 0 0 0 0 2 0 0 1 1 0 0 6 0 0 0 0 0 0 0 0 0 0 0 0 0	11.35% 0.71% 0.00% 0.71% 2.13% 2.13% 0.719 3.55% 3.55% 4.26% 1.42% 1.42% 2.84% 0.00% 0.71% 0.71% 0.71%
No Plate Out of State Plate Glare on Plate Illegible Plate Plate Obstructed Windshield Glare Driver Obstructed Car Obstructed Emergency Vehicle No DMV Match Found LASD Expired Other Total Framing of Plate Focus / Clarity of Plate Dark Interior Framing of Driver Focus / Clarity of Driver Framing of Car Data Error Exposure	0 0 0 0 0 0 0 0 0 0 0 1 0 0 0 0 1 0	0.00% 0.00%	0 0 0 0 0 1 0 0 0 0 0 0 0 0 3 0 0 0 0 0	4.76% 4.76% 0.00% 0.00% 0.00% 9.52% 4.76% 0.00% 4.76% 9.52% 0.00% 38.10% 4.76% 0.00% 0.00% 0.00% 0.00% 0.00% 0.00%	9 2 0 0 0 13 2 0 4 3 2 0 35 3 1 4 0 0 16 0	11.11% 2.47% 0.00% 0.00% 0.00% 16.05% 2.47% 0.00% 4.94% 3.70% 2.47% 0.00% 43.21% 3.70% 1.23% 4.94% 0.00% 19.75% 0.00% 0.00%	0 0 0 0 0 0 2 0 0 0 0 0 0 0 0 0 0 0 0 0	5.36% 1.79% 0.00% 0.00% 0.00% 19.64% 1.79% 0.00% 5.36% 5.36% 3.57% 0.00% 42.86% 1.79% 1.79% 5.36% 0.00% 0.00% 19.64% 0.00%	2 0 0 0 0 2 0 0 1 1 0 0 6 0 0 0 0 0 0 0 0 0 0 0 0 0	11.35% 0.71% 0.00% 0.71% 2.13% 2.13% 0.719 3.55% 3.55% 4.26% 1.42% 1.42% 2.84% 2.84% 0.00% 0.71% 0.71% 0.71% 0.71% 0.71%
No Plate Out of State Plate Glare on Plate Illegible Plate Plate Obstructed Windshield Glare Driver Obstructed Car Obstructed Emergency Vehicle No DMV Match Found LASD Expired Other Total Framing of Plate Focus / Clarity of Plate Dark Interior Framing of Driver Focus / Clarity of Driver Framing of Car Data Error Exposure Equipment Malfunction	0 0 0 0 0 0 0 0 0 0 0 1 0 0 0 1 0 0 0 0	0.00% 0.00%	0 0 0 0 0 1 0 0 0 0 0 0 0 0 0 0 0 0 0 0	4.76% 4.76% 0.00% 0.00% 0.00% 9.52% 4.76% 0.00% 4.76% 9.52% 0.00% 38.10% 4.76% 0.00% 0.00% 0.00% 0.00% 0.00% 0.00% 0.00%	9 2 0 0 0 13 2 0 4 3 2 0 35 3 1 4 0 0 16 0 0	11.11% 2.47% 0.00% 0.00% 0.00% 16.05% 2.47% 0.00% 4.94% 3.70% 2.47% 0.00% 43.21% 3.70% 1.23% 4.94% 0.00% 0.00% 19.75% 0.00% 0.00%	0 0 0 0 0 0 2 0 0 0 0 0 0 0 0 0 0 0 0 0	5.36% 1.79% 0.00% 0.00% 0.00% 19.64% 1.79% 0.00% 5.36% 5.36% 3.57% 0.00% 42.86% 1.79% 1.79% 5.36% 0.00% 0.00% 0.00% 0.00%	2 0 0 0 0 2 0 0 1 1 1 0 0 6 0 0 0 0 0 0 0 0 0 0 0 0	11.35% 0.71% 0.00% 0.71% 2.13% 2.13% 0.71% 3.55% 3.55% 4.26% 1.42% 31.91% 2.84% 0.00% 0.71% 0.71% 0.71% 0.71% 0.71% 0.71% 0.71% 0.00%
No Plate Out of State Plate Glare on Plate Illegible Plate Plate Obstructed Windshield Glare Driver Obstructed Car Obstructed Emergency Vehicle No DMV Match Found LASD Expired Other Total Framing of Plate Focus / Clarity of Plate Dark Interior Framing of Driver Focus / Clarity of Driver Framing of Car Data Error Exposure	0 0 0 0 0 0 0 0 0 0 0 1 0 0 0 0 1 0	0.00% 0.00%	0 0 0 0 0 1 0 0 0 0 0 0 0 0 3 0 0 0 0 0	4.76% 4.76% 0.00% 0.00% 0.00% 9.52% 4.76% 0.00% 4.76% 9.52% 0.00% 38.10% 4.76% 0.00% 0.00% 0.00% 0.00% 0.00% 0.00%	9 2 0 0 0 13 2 0 4 3 2 0 35 3 1 4 0 0 16 0	11.11% 2.47% 0.00% 0.00% 0.00% 16.05% 2.47% 0.00% 4.94% 3.70% 2.47% 0.00% 43.21% 3.70% 1.23% 4.94% 0.00% 19.75% 0.00% 0.00%	0 0 0 0 0 0 2 0 0 0 0 0 0 0 0 0 0 0 0 0	5.36% 1.79% 0.00% 0.00% 0.00% 19.64% 1.79% 0.00% 5.36% 5.36% 3.57% 0.00% 42.86% 1.79% 1.79% 5.36% 0.00% 0.00% 19.64% 0.00%	2 0 0 0 0 2 0 0 1 1 0 0 6 0 0 0 0 0 0 0 0 0 0 0 0 0	11.35% 0.71% 0.00% 0.71% 2.13% 2.13% 0.71% 3.55% 3.55% 4.26% 1.42% 1.42% 2.84% 2.84% 0.00% 0.71% 0.71% 0.71% 0.71% 0.71%



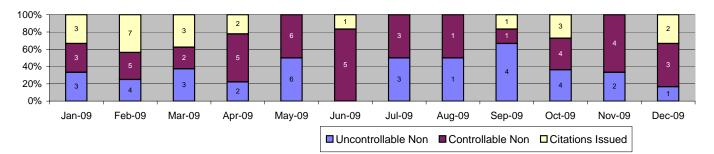
Location 982: WB 119th Street @ Willowbrook Boulevard



	[.	Dec-09	3 Mon	th Average	Year to	Date Total	Year to Da	ate Average	2008	Average
Events	Quantity	% of Events	Quantity	% of Events	Quantity	% of Events	Quantity	% of Events	Quantity	% of Events
Non Violations	7	14.9%	6	27.1%	155	29.5%	8	20.8%	31	29.7%
Violations	40	85.1%	27	72.9%	371	70.5%	32	79.2%	47	70.3%
Total Events	47	100.0%	33	100.0%	526	100.0%	40	100.0%	78	100.0%
Violations	Quantity	% of Viol	Quantity	% of Viol	Quantity	% of Viol	Quantity	% of Viol	Quantity	% of Viol
Uncont. Non-Issued Viol	15	37.5%	9	33.3%	156	42.0%	14	42.4%	22	22.1%
Cont. Non-Issued Viol	13	32.5%	7	24.7%	95	25.6%	8	23.7%	16	74.9%
Citations	12	30.0%	11	42.0%	120	32.3%	11	33.9%	9	3.0%
Vehicle Count-All Lanes	19	95,284	17	1,314	2.4	25,537	193	3,282	20	9,721
Av. Violation Speed		9.30		10.09		9.69		.82		0.06
Av. Issued Speed		10.08	1	10.95	1	0.54		0.91		9.37
Av. Violation Sec.		12.19		0.81		2.77		0.88	1	7.12
Av. Issued Sec.		7.06	1	11.88	1	0.86	9	.20	1	3.87
Cal. Days/Enforc. Days	31	31	30	30	365	365	31	31	31	31
Daily Citation Yield	0.39	0.01	0.37	0.01	0.33	0.00	0.36	0.01	0.29	0.29
Cit /Viol. Iss. Rate		30%		42%		32%		%		9%
Controllable Iss. Rate		48%		63%		56%		1%		35%
	L	Dec-09	3 Mon	th Average	Year to	Date Total	Year to Da	ate Average	2008	Average
Non - Violations	Quantity	% of Events	Quantity	% of Events	Quantity	% of Events	Quantity	% of Events	Quantity	% of Events
Rear Axle Violation	1	2.13%	0	0.00%	1	0.19%	0	0.35%	0	0.35%
Gate Down - No Train	0	0.00%	0	0.00%	2	0.38%	0	0.71%	0	0.00%
Train Activation	3	6.38%	4	11.11%	88	16.73%	4	9.54%	9	0.00%
Right Turn	0	0.00%	0	0.00%	0	0.00%	0	0.00%	0	0.00%
No Violation Occurred	3	6.38%	2	7.07%	64	12.17%	4	10.25%	22	29.33%
Total Non Violations	7	14.89%	6	18.18%	155	29.47%	8	20.85%	31	29.68%
Non - Issued	Quantity	% of Viol	Quantity	% of Viol	Quantity	% of Viol	Quantity	% of Viol	Quantity	% of Viol
No Plate	5	12.50%	1	4.94%	42	11.32%	4	11.16%	5	10.55%
Out of State Plate	0	0.00%	0	0.00%	1	0.27%	0	0.45%	0	0.00%
Glare on Plate	0	0.00%	0	0.00%	0	0.00%	0	0.00%	0	0.00%
Illegible Plate	0	0.00%	1	2.47%	5	1.35%	0	0.89%	0	1.51%
Plate Obstructed	1	2.50%	1	3.70%	13	3.50%	1	3.57%	1	2.51%
Windshield Glare										
Driver Obstructed	2	5.00%	2	7.41%	41	11.05%	3	10.71%	6	0.50%
	1	2.50%	0	0.00%	41 7	11.05% 1.89%	3	2.23%	1	1.51%
Car Obstructed	1 0	2.50% 0.00%	0	0.00% 0.00%	41 7 6	11.05% 1.89% 1.62%	3 1 0	2.23% 0.89%	1	1.51% 1.01%
Emergency Vehicle	1 0 2	2.50% 0.00% 5.00%	0 0 0	0.00% 0.00% 1.23%	41 7 6 9	11.05% 1.89% 1.62% 2.43%	3 1 0 1	2.23% 0.89% 1.79%	1 1 1	1.51% 1.01% 1.01%
Emergency Vehicle No DMV Match Found	1 0 2 4	2.50% 0.00% 5.00% 10.00%	0 0 0 3	0.00% 0.00% 1.23% 9.88%	41 7 6 9 29	11.05% 1.89% 1.62% 2.43% 7.82%	3 1 0 1 3	2.23% 0.89% 1.79% 9.38%	1 1 1 2	1.51% 1.01% 1.01% 1.51%
Emergency Vehicle No DMV Match Found LASD Expired	1 0 2 4 0	2.50% 0.00% 5.00% 10.00%	0 0 0 3 1	0.00% 0.00% 1.23% 9.88% 3.70%	41 7 6 9 29 3	11.05% 1.89% 1.62% 2.43% 7.82% 0.81%	3 1 0 1 3 0	2.23% 0.89% 1.79% 9.38% 1.34%	1 1 1 2 2	1.51% 1.01% 1.01% 1.51% 1.51%
Emergency Vehicle No DMV Match Found LASD Expired Other	1 0 2 4 0	2.50% 0.00% 5.00% 10.00% 0.00%	0 0 0 3 1	0.00% 0.00% 1.23% 9.88% 3.70% 0.00%	41 7 6 9 29 3 0	11.05% 1.89% 1.62% 2.43% 7.82% 0.81% 0.00%	3 1 0 1 3 0	2.23% 0.89% 1.79% 9.38% 1.34% 0.00%	1 1 2 2	1.51% 1.01% 1.01% 1.51% 1.51% 0.50%
Emergency Vehicle No DMV Match Found LASD Expired Other Total	1 0 2 4 0 0	2.50% 0.00% 5.00% 10.00% 0.00% 37.50%	0 0 0 3 1 0 9	0.00% 0.00% 1.23% 9.88% 3.70% 0.00% 33.33%	41 7 6 9 29 3 0 156	11.05% 1.89% 1.62% 2.43% 7.82% 0.81% 0.00% 42.05%	3 1 0 1 3 0 0 0	2.23% 0.89% 1.79% 9.38% 1.34% 0.00% 42.41%	1 1 2 2 1 22	1.51% 1.01% 1.01% 1.51% 1.51% 0.50% 22.11%
Emergency Vehicle No DMV Match Found LASD Expired Other Total Framing of Plate	1 0 2 4 0 0 15	2.50% 0.00% 5.00% 10.00% 0.00% 37.50%	0 0 0 3 1 0 9	0.00% 0.00% 1.23% 9.88% 3.70% 0.00% 33.33%	41 7 6 9 29 3 0 156	11.05% 1.89% 1.62% 2.43% 7.82% 0.81% 0.00% 42.05%	3 1 0 1 3 0 0 0 14	2.23% 0.89% 1.79% 9.38% 1.34% 0.00% 42.41%	1 1 2 2 1 22	1.51% 1.01% 1.01% 1.51% 1.51% 0.50% 22.11%
Emergency Vehicle No DMV Match Found LASD Expired Other Total Framing of Plate Focus / Clarity of Plate	1 0 2 4 0 0 15	2.50% 0.00% 5.00% 10.00% 0.00% 37.50% 7.50% 0.00%	0 0 0 3 1 0 9	0.00% 0.00% 1.23% 9.88% 3.70% 0.00% 33.33% 1.23% 0.00%	41 7 6 9 29 3 0 156	11.05% 1.89% 1.62% 2.43% 7.82% 0.81% 0.00% 42.05% 2.70% 2.43%	3 1 0 1 3 0 0 0 14	2.23% 0.89% 1.79% 9.38% 1.34% 0.00% 42.41% 1.79% 0.89%	1 1 2 2 1 22 2 3	1.51% 1.01% 1.01% 1.51% 1.51% 0.50% 22.11% 61.31%
Emergency Vehicle No DMV Match Found LASD Expired Other Total Framing of Plate Focus / Clarity of Plate Dark Interior	1 0 2 4 0 0 0 15	2.50% 0.00% 5.00% 10.00% 0.00% 37.50% 7.50% 0.00% 2.50%	0 0 0 3 1 0 9	0.00% 0.00% 1.23% 9.88% 3.70% 0.00% 33.33% 1.23% 0.00% 1.23%	41 7 6 9 29 3 0 156 10 9 7	11.05% 1.89% 1.62% 2.43% 7.82% 0.81% 0.00% 42.05% 2.70% 2.43% 1.89%	3 1 0 1 3 0 0 0 14	2.23% 0.89% 1.79% 9.38% 1.34% 0.00% 42.41% 1.79% 0.89% 1.34%	1 1 2 2 1 22 2 3 1	1.51% 1.01% 1.01% 1.51% 1.51% 0.50% 22.11% 61.31% 0.50%
Emergency Vehicle No DMV Match Found LASD Expired Other Total Framing of Plate Focus / Clarity of Plate Dark Interior Framing of Driver	1 0 2 4 0 0 0 15 3 0 1 0 0	2.50% 0.00% 5.00% 10.00% 0.00% 37.50% 7.50% 0.00% 2.50% 0.00%	0 0 0 3 1 0 9 0 0 0	0.00% 0.00% 1.23% 9.88% 3.70% 0.00% 33.33% 1.23% 0.00% 1.23% 1.23%	41 7 6 9 29 3 0 156 10 9 7 2	11.05% 1.89% 1.62% 2.43% 7.82% 0.81% 0.00% 42.05% 2.70% 2.43% 1.89% 0.54%	3 1 0 1 3 0 0 0 14	2.23% 0.89% 1.79% 9.38% 1.34% 0.00% 42.41% 1.79% 0.89% 1.34% 0.89%	1 1 2 2 1 22 2 3 1 1	1.51% 1.01% 1.01% 1.51% 1.51% 0.50% 22.11% 61.31% 0.50% 0.50%
Emergency Vehicle No DMV Match Found LASD Expired Other Total Framing of Plate Focus / Clarity of Plate Dark Interior Framing of Driver Focus / Clarity of Driver	1 0 2 4 0 0 0 15 3 0 1 0	2.50% 0.00% 5.00% 10.00% 0.00% 0.00% 37.50% 7.50% 0.00% 2.50%	0 0 0 3 1 0 9 0 0 0	0.00% 0.00% 1.23% 9.88% 3.70% 0.00% 33.33% 1.23% 0.00% 1.23% 0.00%	41 7 6 9 29 3 0 156 10 9 7 2 3	11.05% 1.89% 1.62% 2.43% 7.82% 0.81% 0.00% 42.05% 2.70% 2.43% 1.89% 0.54% 0.81%	3 1 0 1 3 0 0 0 14 1 0 0 0	2.23% 0.89% 1.79% 9.38% 1.34% 0.00% 42.41% 1.79% 0.89% 1.34% 0.89% 0.45%	1 1 2 2 2 1 22 2 3 1 1 0	1.51% 1.01% 1.01% 1.51% 1.51% 0.50% 22.11% 1.51% 61.31% 0.50% 0.50% 0.00%
Emergency Vehicle No DMV Match Found LASD Expired Other Total Framing of Plate Focus / Clarity of Plate Dark Interior Framing of Driver Focus / Clarity of Driver Framing of Car	1 0 2 4 0 0 0 15 3 0 0 1 0 1 7	2.50% 0.00% 5.00% 10.00% 0.00% 0.00% 37.50% 7.50% 0.00% 2.50% 17.50%	0 0 0 3 1 0 9 0 0 0 0 0	0.00% 0.00% 1.23% 9.88% 3.70% 0.00% 33.33% 1.23% 0.00% 1.23% 0.00% 20.99%	41 7 6 9 29 3 0 156 10 9 7 2 3 60	11.05% 1.89% 1.62% 2.43% 7.82% 0.81% 0.00% 42.05% 2.70% 2.43% 1.89% 0.54% 0.81% 16.17%	3 1 0 1 3 0 0 0 14 1 0 0 0 0	2.23% 0.89% 1.79% 9.38% 1.34% 0.00% 42.41% 1.79% 0.89% 1.34% 0.89% 0.45% 17.86%	1 1 2 2 2 1 22 2 3 1 1 0 6	1.51% 1.01% 1.01% 1.51% 1.51% 0.50% 22.11% 1.51% 0.50% 0.50% 0.50% 0.00% 6.03%
Emergency Vehicle No DMV Match Found LASD Expired Other Total Framing of Plate Focus / Clarity of Plate Dark Interior Framing of Driver Focus / Clarity of Driver Framing of Car Data Error	1 0 2 4 0 0 0 15 3 0 1 0	2.50% 0.00% 5.00% 10.00% 0.00% 0.00% 37.50% 7.50% 0.00% 2.50% 17.50% 0.00%	0 0 0 3 1 0 9 0 0 0 0 0	0.00% 0.00% 1.23% 9.88% 3.70% 0.00% 33.33% 1.23% 0.00% 1.23% 0.00% 20.99% 0.00%	41 7 6 9 29 3 0 156 10 9 7 2 3	11.05% 1.89% 1.62% 2.43% 7.82% 0.81% 0.00% 42.05% 2.70% 2.43% 1.89% 0.54% 0.81% 16.17% 0.00%	3 1 0 1 3 0 0 0 14 1 1 0 0 0 0 0	2.23% 0.89% 1.79% 9.38% 1.34% 0.00% 42.41% 1.79% 0.89% 1.34% 0.89% 1.34% 0.45% 17.86% 0.00%	1 1 2 2 2 1 22 2 3 1 1 0 6	1.51% 1.01% 1.01% 1.51% 1.51% 0.50% 22.11% 61.31% 0.50% 0.50% 0.00% 6.03% 0.00%
Emergency Vehicle No DMV Match Found LASD Expired Other Total Framing of Plate Focus / Clarity of Plate Dark Interior Framing of Driver Focus / Clarity of Driver Framing of Car Data Error Exposure	1 0 0 2 4 4 0 0 0 15 3 0 0 1 0 1 7 0 0	2.50% 0.00% 5.00% 10.00% 0.00% 0.00% 37.50% 7.50% 0.00% 2.50% 17.50%	0 0 0 3 1 0 9 0 0 0 0 0	0.00% 0.00% 1.23% 9.88% 3.70% 0.00% 33.33% 1.23% 0.00% 1.23% 0.00% 20.99%	41 7 6 9 29 3 0 156 10 9 7 2 3 60 0	11.05% 1.89% 1.62% 2.43% 7.82% 0.81% 0.00% 42.05% 2.70% 2.43% 1.89% 0.54% 0.81% 16.17%	3 1 0 1 3 0 0 0 14 1 0 0 0 0	2.23% 0.89% 1.79% 9.38% 1.34% 0.00% 42.41% 1.79% 0.89% 1.34% 0.89% 0.45% 17.86%	1 1 2 2 2 1 22 2 3 1 1 0 6	1.51% 1.01% 1.01% 1.51% 1.51% 0.50% 22.11% 1.51% 0.50% 0.50% 0.50% 0.00% 6.03%
Emergency Vehicle No DMV Match Found LASD Expired Other Total Framing of Plate Focus / Clarity of Plate Dark Interior Framing of Driver Focus / Clarity of Driver Framing of Car Data Error	1 0 0 2 4 4 0 0 0 15 3 0 0 1 1 7 0 0 0 0	2.50% 0.00% 5.00% 10.00% 0.00% 0.00% 37.50% 7.50% 0.00% 2.50% 17.50% 0.00% 0.00%	0 0 0 3 1 0 9 0 0 0 0 0 0 6	0.00% 0.00% 1.23% 9.88% 3.70% 0.00% 33.33% 1.23% 0.00% 1.23% 0.00% 20.99% 0.00%	41 7 6 9 29 3 0 156 10 9 7 2 3 60 0	11.05% 1.89% 1.62% 2.43% 7.82% 0.81% 0.00% 42.05% 2.70% 2.43% 1.89% 0.54% 0.81% 16.17% 0.00% 0.00%	3 1 0 1 3 0 0 0 14 1 1 0 0 0 0 0 0 0 0 0 0 0 0 0	2.23% 0.89% 1.79% 9.38% 1.34% 0.00% 42.41% 1.79% 0.89% 1.34% 0.89% 0.45% 17.86% 0.00%	1 1 2 2 2 1 22 2 3 1 1 0 6	1.51% 1.01% 1.01% 1.51% 1.51% 0.50% 22.11% 61.31% 0.50% 0.00% 6.03% 0.00% 0.50%
Emergency Vehicle No DMV Match Found LASD Expired Other Total Framing of Plate Focus / Clarity of Plate Dark Interior Framing of Driver Focus / Clarity of Driver Framing of Car Data Error Exposure Equipment Malfunction	1 0 0 2 4 0 0 0 15 3 0 0 1 7 0 0 0 1 1 1 1 1 1 1 1 1 1 1 1 1	2.50% 0.00% 5.00% 10.00% 0.00% 0.00% 37.50% 7.50% 0.00% 2.50% 17.50% 0.00% 0.00% 2.50%	0 0 0 3 1 0 9 0 0 0 0 0 0 6	0.00% 0.00% 1.23% 9.88% 3.70% 0.00% 33.33% 1.23% 0.00% 1.23% 0.00% 0.00% 0.00%	41 7 6 9 29 3 0 156 10 9 7 2 3 60 0 0 4	11.05% 1.89% 1.62% 2.43% 7.82% 0.81% 0.00% 42.05% 2.70% 2.43% 1.89% 0.54% 0.81% 16.17% 0.00% 1.08%	3 1 0 1 3 0 0 0 14 14 1 0 0 0 0 0 0 0 0 0 0 0 0 0	2.23% 0.89% 1.79% 9.38% 1.34% 0.00% 42.41% 1.79% 0.89% 1.34% 0.89% 0.45% 17.86% 0.00% 0.00% 0.45%	1 1 2 2 2 1 22 2 3 1 1 0 6 0 2	1.51% 1.01% 1.01% 1.51% 1.51% 0.50% 22.11% 1.51% 61.31% 0.50% 0.00% 6.03% 0.00% 4.52%



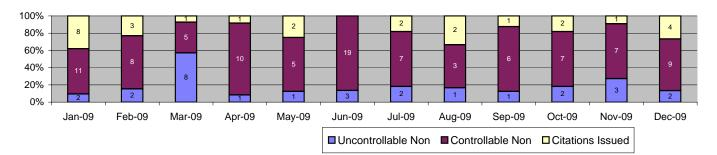
Location 1051: EB 130th Street @ Willowbrook Boulevard



Frants	L	Dec-09	3 Mon	th Average	Year to	Date Total	Year to Da	te Average	2008	Average
Events	Quantity	% of Events	Quantity	% of Events	Quantity	% of Events	Quantity	% of Events	Quantity	% of Events
Non Violations	1	14.3%	0	0.0%	3	3.0%	0	3.7%	1	1.6%
Violations	6	85.7%	8	100.0%	97	97.0%	7	96.3%	15	98.4%
Total Events	7	100.0%	8	100.0%	100	100.0%	8	100.0%	16	100.0%
Violations	Quantity	% of Viol	Quantity	% of Viol	Quantity	% of Viol	Quantity	% of Viol	Quantity	% of Viol
Uncont. Non-Issued Viol	1	16.7%	3	43.5%	33	34.0%	3	36.5%	7	29.4%
Cont. Non-Issued Viol	3	50.0%	3	39.1%	42	43.3%	3	42.3%	5	48.7%
Citations	2	33.3%	1	17.4%	22	22.7%	2	21.2%	3	21.9%
Vehicle Count-All Lanes	6	66,641	6	6,239	95	55,376	71	677	7	7,694
Av. Violation Speed		11.33		14.00		4.06		.00		13.56
Av. Issued Speed		13.00		11.22		9.88		.29		1.73
Av. Violation Sec.		22.02		12.06		2.54		.38		25.17
Av. Issued Sec.		53.25		4.21		9.94		.36		5.15
					265	3.5				
Cal. Days/Enforc. Days	31	31	30	30	365	365	31	31	31	31
Daily Citation Yield	0.06	0.01	0.04	0.01	0.06	0.00	0.05	0.01	0.11	0.11
Cit /Viol. Iss. Rate		33% 40%		17% 31%		23% 34%		% %		22% 39%
Controllable Iss. Rate		9ec-09				Date Total				
Non - Violations	Quantity	% of Events	Quantity	th Average % of Events		% of Events		te Average % of Events		Average % of Events
Rear Axle Violation	0	0.00%	0	0.00%	<i>Quantity</i> 0	0.00%	<i>Quantity</i> 0	0.00%	<i>Quantity</i> 0	0.00%
Gate Down - No Train	0	0.00%	0	0.00%	0	0.00%	0	0.00%	0	0.00%
Train Activation	0	0.00%	0	0.00%	0	0.00%	0	0.00%	0	0.00%
Right Turn	0	0.00%	0	0.00%	0	0.00%	0	0.00%	0	0.00%
No Violation Occurred	1	14.29%	0	4.17%	3	3.00%	0	3.70%	1	1.58%
Total Non Violations	1	14.29%	0	4.17%	3	3.00%	0	3.70%	1	1.58%
Non locued	Quantity	0/ of High	Quantity	% of Viol	Quantity	% of Viol	Quantity	% of Vial	Quantity	
Non - Issued	Quantity	% of Viol	Quantity	% of Viol	Quantity	% of Viol	Quantity	% of Viol	Quantity	% of Viol
No Plate	0	0.00%	1	8.70%	9	9.28%	1	9.62%	1	% of Viol 7.49%
No Plate Out of State Plate	0	0.00% 0.00%	1 0	8.70% 0.00%	9	9.28% 0.00%	1 0	9.62% 0.00%	1 0	% of Viol 7.49% 0.53%
No Plate Out of State Plate Glare on Plate	0 0 0	0.00% 0.00% 0.00%	1 0 0	8.70% 0.00% 0.00%	9 0 0	9.28% 0.00% 0.00%	1 0 0	9.62% 0.00% 0.00%	1 0 0	% of Viol 7.49% 0.53% 0.00%
No Plate Out of State Plate Glare on Plate Illegible Plate	0 0 0 0	0.00% 0.00% 0.00% 0.00%	1 0 0 0	8.70% 0.00% 0.00% 0.00%	9 0 0 0	9.28% 0.00% 0.00% 0.00%	1 0 0 0	9.62% 0.00% 0.00% 0.00%	1 0 0 0	% of Viol 7.49% 0.53% 0.00% 1.07%
No Plate Out of State Plate Glare on Plate Illegible Plate Plate Obstructed	0 0 0	0.00% 0.00% 0.00% 0.00% 0.00%	1 0 0	8.70% 0.00% 0.00% 0.00% 0.00%	9 0 0	9.28% 0.00% 0.00% 0.00% 0.00%	1 0 0	9.62% 0.00% 0.00% 0.00% 0.00%	1 0 0	% of Viol 7.49% 0.53% 0.00% 1.07%
No Plate Out of State Plate Glare on Plate Illegible Plate	0 0 0 0	0.00% 0.00% 0.00% 0.00%	1 0 0 0 0	8.70% 0.00% 0.00% 0.00% 0.00% 17.39%	9 0 0 0	9.28% 0.00% 0.00% 0.00% 0.00% 13.40%	1 0 0 0 0	9.62% 0.00% 0.00% 0.00%	1 0 0 0 0	% of Viol 7.49% 0.53% 0.00% 1.07% 4.28%
No Plate Out of State Plate Glare on Plate Illegible Plate Plate Obstructed Windshield Glare	0 0 0 0 0	0.00% 0.00% 0.00% 0.00% 0.00% 16.67%	1 0 0 0 0	8.70% 0.00% 0.00% 0.00% 0.00%	9 0 0 0 0 0	9.28% 0.00% 0.00% 0.00% 0.00%	1 0 0 0 0	9.62% 0.00% 0.00% 0.00% 0.00% 15.38%	1 0 0 0 0 0 3	% of Viol 7.49% 0.53% 0.00% 1.07%
No Plate Out of State Plate Glare on Plate Illegible Plate Plate Obstructed Windshield Glare Driver Obstructed	0 0 0 0 0 0	0.00% 0.00% 0.00% 0.00% 0.00% 16.67% 0.00%	1 0 0 0 0 0 1	8.70% 0.00% 0.00% 0.00% 0.00% 17.39% 0.00%	9 0 0 0 0 13	9.28% 0.00% 0.00% 0.00% 0.00% 13.40% 1.03%	1 0 0 0 0 0	9.62% 0.00% 0.00% 0.00% 0.00% 15.38% 0.00%	1 0 0 0 0 0 3	% of Viol 7.49% 0.53% 0.00% 1.07% 4.28% 1.07%
No Plate Out of State Plate Glare on Plate Illegible Plate Plate Obstructed Windshield Glare Driver Obstructed Car Obstructed	0 0 0 0 0 0 1	0.00% 0.00% 0.00% 0.00% 0.00% 16.67% 0.00%	1 0 0 0 0 0 1 0	8.70% 0.00% 0.00% 0.00% 0.00% 17.39% 0.00% 0.00%	9 0 0 0 0 13 1 2	9.28% 0.00% 0.00% 0.00% 0.00% 13.40% 1.03% 2.06%	1 0 0 0 0 0 1 0	9.62% 0.00% 0.00% 0.00% 0.00% 15.38% 0.00% 0.00%	1 0 0 0 0 0 3 0	% of Viol 7.49% 0.53% 0.00% 1.07% 4.28% 1.07% 1.60%
No Plate Out of State Plate Glare on Plate Illegible Plate Plate Obstructed Windshield Glare Driver Obstructed Car Obstructed Emergency Vehicle	0 0 0 0 0 0 1 0 0	0.00% 0.00% 0.00% 0.00% 0.00% 16.67% 0.00% 0.00%	1 0 0 0 0 1 0 0	8.70% 0.00% 0.00% 0.00% 0.00% 17.39% 0.00% 0.00% 4.35%	9 0 0 0 0 13 1 2	9.28% 0.00% 0.00% 0.00% 0.00% 13.40% 1.03% 2.06% 4.12%	1 0 0 0 0 0 1 0 0	9.62% 0.00% 0.00% 0.00% 0.00% 15.38% 0.00% 0.00% 5.77%	1 0 0 0 0 0 3 0 0	% of Viol 7.49% 0.53% 0.00% 1.07% 4.28% 1.07% 1.60% 2.14%
No Plate Out of State Plate Glare on Plate Illegible Plate Plate Obstructed Windshield Glare Driver Obstructed Car Obstructed Emergency Vehicle No DMV Match Found	0 0 0 0 0 0 1 0 0 0	0.00% 0.00% 0.00% 0.00% 0.00% 16.67% 0.00% 0.00% 0.00%	1 0 0 0 0 1 0 0 0 0 1 0 0	8.70% 0.00% 0.00% 0.00% 0.00% 17.39% 0.00% 0.00% 4.35% 8.70%	9 0 0 0 0 13 1 1 2 4 3	9.28% 0.00% 0.00% 0.00% 0.00% 13.40% 1.03% 2.06% 4.12% 3.09%	1 0 0 0 0 1 0 0 0 0 0 0	9.62% 0.00% 0.00% 0.00% 0.00% 15.38% 0.00% 0.00% 5.77% 3.85%	1 0 0 0 0 3 0 0 0	% of Viol 7.49% 0.53% 0.00% 1.07% 4.28% 1.07% 1.60% 2.14% 8.56% 1.60% 0.00%
No Plate Out of State Plate Glare on Plate Illegible Plate Plate Obstructed Windshield Glare Driver Obstructed Car Obstructed Emergency Vehicle No DMV Match Found LASD Expired	0 0 0 0 0 0 1 0 0 0 0 0	0.00% 0.00% 0.00% 0.00% 0.00% 16.67% 0.00% 0.00% 0.00%	1 0 0 0 0 1 0 0 0 0 1 0	8.70% 0.00% 0.00% 0.00% 0.00% 17.39% 0.00% 0.00% 4.35% 8.70% 4.35%	9 0 0 0 0 13 1 2 4 3	9.28% 0.00% 0.00% 0.00% 0.00% 13.40% 1.03% 2.06% 4.12% 3.09% 1.03%	1 0 0 0 0 1 0 0 0 0 0	9.62% 0.00% 0.00% 0.00% 0.00% 15.38% 0.00% 0.00% 5.77% 3.85% 1.92%	1 0 0 0 0 3 0 0 0 0	% of Viol 7.49% 0.53% 0.00% 1.07% 4.28% 1.07% 1.60% 2.14% 8.56% 1.60%
No Plate Out of State Plate Glare on Plate Illegible Plate Plate Obstructed Windshield Glare Driver Obstructed Car Obstructed Emergency Vehicle No DMV Match Found LASD Expired Other Total	0 0 0 0 0 0 1 0 0 0 0 0 0	0.00% 0.00% 0.00% 0.00% 0.00% 0.00% 16.67% 0.00% 0.00% 0.00% 0.00% 0.00% 16.67%	1 0 0 0 0 1 0 0 0 0 0 1 0 0 0 0 0 0 0 0	8.70% 0.00% 0.00% 0.00% 0.00% 17.39% 0.00% 4.35% 8.70% 4.35% 0.00% 43.48%	9 0 0 0 0 13 1 2 4 3 1 0 33	9.28% 0.00% 0.00% 0.00% 0.00% 13.40% 1.03% 2.06% 4.12% 3.09% 1.03% 0.00% 34.02%	1 0 0 0 0 0 1 0 0 0 0 0 0 0	9.62% 0.00% 0.00% 0.00% 0.00% 15.38% 0.00% 5.77% 3.85% 1.92% 0.00% 36.54%	1 0 0 0 0 3 0 0 0 0 1 0 0	% of Viol 7.49% 0.53% 0.00% 1.07% 1.07% 4.28% 1.07% 1.60% 2.14% 8.56% 1.60% 0.00%
No Plate Out of State Plate Glare on Plate Illegible Plate Plate Obstructed Windshield Glare Driver Obstructed Car Obstructed Emergency Vehicle No DMV Match Found LASD Expired Other Total Framing of Plate	0 0 0 0 0 0 1 0 0 0 0 0	0.00% 0.00% 0.00% 0.00% 0.00% 0.00% 16.67% 0.00% 0.00% 0.00% 0.00% 0.00% 0.00%	1 0 0 0 0 1 0 0 0 0 0 1 0 0	8.70% 0.00% 0.00% 0.00% 0.00% 17.39% 0.00% 4.35% 8.70% 4.35% 0.00% 43.48%	9 0 0 0 0 13 1 2 4 3 1	9.28% 0.00% 0.00% 0.00% 0.00% 13.40% 1.03% 2.06% 4.12% 3.09% 1.03% 0.00% 34.02%	1 0 0 0 0 1 0 0 0 0 0 0	9.62% 0.00% 0.00% 0.00% 0.00% 15.38% 0.00% 0.00% 5.77% 3.85% 1.92% 0.00%	1 0 0 0 0 3 0 0 0 0 0	% of Viol 7.49% 0.53% 0.00% 1.07% 4.28% 1.07% 1.60% 2.14% 8.56% 1.60% 0.00% 29.41%
No Plate Out of State Plate Glare on Plate Illegible Plate Plate Obstructed Windshield Glare Driver Obstructed Car Obstructed Emergency Vehicle No DMV Match Found LASD Expired Other Total	0 0 0 0 0 0 1 0 0 0 0 0 0 0 0 0 0 0 0 0	0.00% 0.00% 0.00% 0.00% 0.00% 0.00% 16.67% 0.00% 0.00% 0.00% 0.00% 0.00% 16.67%	1 0 0 0 0 1 0 0 0 0 1 0 0 0 0 0 1 0	8.70% 0.00% 0.00% 0.00% 0.00% 17.39% 0.00% 4.35% 8.70% 4.35% 0.00% 43.48%	9 0 0 0 0 13 1 2 4 3 1 0 33	9.28% 0.00% 0.00% 0.00% 0.00% 13.40% 1.03% 2.06% 4.12% 3.09% 1.03% 0.00% 34.02%	1 0 0 0 0 0 1 0 0 0 0 0 0 0 0 0 3 0 0 0 0	9.62% 0.00% 0.00% 0.00% 0.00% 15.38% 0.00% 5.77% 3.85% 1.92% 0.00% 36.54%	1 0 0 0 0 3 0 0 0 0 1 0 0 7	% of Viol 7.49% 0.53% 0.00% 1.07% 1.07% 4.28% 1.07% 1.60% 2.14% 8.56% 1.60% 0.00%
No Plate Out of State Plate Glare on Plate Illegible Plate Plate Obstructed Windshield Glare Driver Obstructed Car Obstructed Emergency Vehicle No DMV Match Found LASD Expired Other Total Framing of Plate Focus / Clarity of Plate Dark Interior	0 0 0 0 0 0 1 0 0 0 0 0 0 0 0 0 0 0 0 0	0.00% 0.00% 0.00% 0.00% 0.00% 0.00% 16.67% 0.00% 0.00% 0.00% 0.00% 0.00% 0.00% 0.00%	1 0 0 0 0 1 0 0 0 0 1 0 0 0 0 3 0 0 0 0	8.70% 0.00% 0.00% 0.00% 0.00% 17.39% 0.00% 4.35% 8.70% 4.35% 0.00% 43.48% 0.00%	9 0 0 0 0 13 1 2 4 3 1 0 33	9.28% 0.00% 0.00% 0.00% 0.00% 13.40% 1.03% 2.06% 4.12% 3.09% 1.03% 0.00% 34.02%	1 0 0 0 0 0 1 0 0 0 0 0 0 0 0 0 3	9.62% 0.00% 0.00% 0.00% 0.00% 15.38% 0.00% 5.77% 3.85% 1.92% 0.00% 1.92% 0.00%	1 0 0 0 0 3 0 0 0 0 1 0 0 7	% of Viol 7.49% 0.53% 0.00% 1.07% 1.07% 4.28% 1.07% 2.14% 8.56% 1.60% 0.00% 29.41%
No Plate Out of State Plate Glare on Plate Illegible Plate Plate Obstructed Windshield Glare Driver Obstructed Car Obstructed Emergency Vehicle No DMV Match Found LASD Expired Other Total Framing of Plate Focus / Clarity of Plate	0 0 0 0 0 0 1 0 0 0 0 0 0 0 0 0 0 0 0 0	0.00% 0.00% 0.00% 0.00% 0.00% 16.67% 0.00% 0.00% 0.00% 0.00% 0.00% 0.00% 16.67%	1 0 0 0 0 1 0 0 0 0 1 0 0 0 3	8.70% 0.00% 0.00% 0.00% 0.00% 17.39% 0.00% 4.35% 8.70% 4.35% 0.00% 43.48% 0.00% 8.70%	9 0 0 0 0 13 1 2 4 3 1 0 33 3	9.28% 0.00% 0.00% 0.00% 0.00% 13.40% 1.03% 2.06% 4.12% 3.09% 1.03% 0.00% 34.02%	1 0 0 0 0 0 1 0 0 0 0 0 0 0 0 3	9.62% 0.00% 0.00% 0.00% 0.00% 15.38% 0.00% 5.77% 3.85% 1.92% 0.00% 36.54% 1.92% 0.00% 13.46%	1 0 0 0 0 3 0 0 0 0 1 0 0 7	% of Viol 7.49% 0.53% 0.00% 1.07% 4.28% 1.07% 1.60% 2.14% 8.56% 1.60% 0.00% 29.41% 6.42% 6.95% 3.21%
No Plate Out of State Plate Glare on Plate Illegible Plate Plate Obstructed Windshield Glare Driver Obstructed Car Obstructed Emergency Vehicle No DMV Match Found LASD Expired Other Total Framing of Plate Focus / Clarity of Plate Dark Interior Framing of Driver Focus / Clarity of Driver Framing of Car	0 0 0 0 0 0 1 0 0 0 0 0 0 0 0 0 0 0 0 0	0.00% 0.00% 0.00% 0.00% 0.00% 16.67% 0.00% 0.00% 0.00% 0.00% 0.00% 0.00% 16.67% 0.00% 0.00%	1 0 0 0 0 1 0 0 0 0 1 0 0 0 3	8.70% 0.00% 0.00% 0.00% 0.00% 17.39% 0.00% 4.35% 8.70% 4.35% 0.00% 43.48% 0.00% 0.00% 8.70% 0.00%	9 0 0 0 0 13 1 2 4 3 1 0 33 3 0 12 2	9.28% 0.00% 0.00% 0.00% 0.00% 13.40% 1.03% 2.06% 4.12% 3.09% 1.03% 0.00% 34.02% 3.09% 0.00% 12.37% 2.06%	1 0 0 0 0 0 1 0 0 0 0 0 0 0 3	9.62% 0.00% 0.00% 0.00% 0.00% 15.38% 0.00% 5.77% 3.85% 1.92% 0.00% 1.92% 0.00% 13.46% 1.92%	1 0 0 0 0 3 0 0 0 0 1 0 0 0 7	% of Viol 7.49% 0.53% 0.00% 1.07% 4.28% 1.07% 1.60% 2.14% 8.56% 1.60% 0.00% 29.41% 6.42% 6.95% 3.21%
No Plate Out of State Plate Glare on Plate Illegible Plate Plate Obstructed Windshield Glare Driver Obstructed Car Obstructed Emergency Vehicle No DMV Match Found LASD Expired Other Total Framing of Plate Focus / Clarity of Plate Dark Interior Framing of Driver Focus / Clarity of Driver	0 0 0 0 0 0 1 0 0 0 0 0 0 0 0 0 0 0 0 0	0.00% 0.00% 0.00% 0.00% 0.00% 16.67% 0.00% 0.00% 0.00% 0.00% 0.00% 0.00% 16.67% 0.00% 0.00% 0.00%	1 0 0 0 0 1 0 0 0 0 1 0 0 0 3 0 0 0 1 0 0 0 0	8.70% 0.00% 0.00% 0.00% 0.00% 17.39% 0.00% 4.35% 8.70% 4.35% 0.00% 43.48% 0.00% 0.00% 8.70% 0.00%	9 0 0 0 0 13 1 2 4 3 1 0 33 3 0 12 2	9.28% 0.00% 0.00% 0.00% 13.40% 1.03% 2.06% 4.12% 3.09% 1.03% 0.00% 34.02% 3.09% 0.00% 12.37% 2.06% 0.00%	1 0 0 0 0 0 1 0 0 0 0 0 0 0 0 3	9.62% 0.00% 0.00% 0.00% 0.00% 15.38% 0.00% 5.77% 3.85% 1.92% 0.00% 36.54% 1.92% 0.00% 13.46% 1.92% 0.00%	1 0 0 0 0 3 0 0 0 0 1 0 0 0 7	% of Viol 7.49% 0.53% 0.00% 1.07% 4.28% 1.07% 1.60% 2.14% 8.56% 1.60% 0.00% 29.41% 6.42% 6.95% 3.21% 0.53% 1.60%
No Plate Out of State Plate Glare on Plate Illegible Plate Plate Obstructed Windshield Glare Driver Obstructed Car Obstructed Emergency Vehicle No DMV Match Found LASD Expired Other Total Framing of Plate Focus / Clarity of Plate Dark Interior Framing of Driver Focus / Clarity of Driver Framing of Car	0 0 0 0 0 0 1 0 0 0 0 0 0 0 0 0 0 0 0 0	0.00% 0.00% 0.00% 0.00% 0.00% 16.67% 0.00% 0.00% 0.00% 0.00% 0.00% 0.00% 16.67% 0.00% 0.00% 0.00% 3.333%	1 0 0 0 0 1 0 0 0 0 1 0 0 0 3 0 0 0 1 0 0 0 0	8.70% 0.00% 0.00% 0.00% 0.00% 17.39% 0.00% 4.35% 8.70% 4.35% 0.00% 43.48% 0.00% 0.00% 8.70% 0.00% 30.43%	9 0 0 0 0 13 1 2 4 3 1 0 33 3 0 12 2 0 24	9.28% 0.00% 0.00% 0.00% 13.40% 1.03% 2.06% 4.12% 3.09% 1.03% 0.00% 34.02% 3.09% 0.00% 12.37% 2.06% 0.00% 24.74%	1 0 0 0 0 0 1 0 0 0 0 0 0 0 0 3 0 0 0 0	9.62% 0.00% 0.00% 0.00% 0.00% 15.38% 0.00% 5.77% 3.85% 1.92% 0.00% 36.54% 1.92% 0.00% 13.46% 1.92% 0.00% 25.00%	1 0 0 0 0 3 0 0 0 0 1 0 0 0 7	% of Viol 7.49% 0.53% 0.00% 1.07% 1.07% 4.28% 1.07% 1.60% 2.14% 8.56% 0.00% 29.41% 6.42% 6.95% 3.21% 0.53% 1.60% 19.79%
No Plate Out of State Plate Glare on Plate Illegible Plate Plate Obstructed Windshield Glare Driver Obstructed Emergency Vehicle No DMV Match Found LASD Expired Other Total Framing of Plate Focus / Clarity of Plate Dark Interior Framing of Car Data Error	0 0 0 0 0 0 0 1 0 0 0 0 0 0 0 0 0 0 0 0	0.00% 0.00% 0.00% 0.00% 0.00% 16.67% 0.00% 0.00% 0.00% 0.00% 0.00% 0.00% 16.67% 0.00% 0.00% 0.00% 0.00% 0.00% 0.00% 0.00%	1 0 0 0 0 1 0 0 0 0 1 0 0 0 3 0 0 0 1 0 0 0 0	8.70% 0.00% 0.00% 0.00% 0.00% 17.39% 0.00% 4.35% 8.70% 4.35% 0.00% 43.48% 0.00% 8.70% 0.00% 30.43% 0.00%	9 0 0 0 0 13 1 2 4 3 1 0 33 3 3 0 12 2 0 24 0	9.28% 0.00% 0.00% 0.00% 13.40% 1.03% 2.06% 4.12% 3.09% 1.03% 0.00% 34.02% 3.09% 0.00% 12.37% 2.06% 0.00% 24.74% 0.00%	1 0 0 0 0 0 1 0 0 0 0 0 0 0 0 0 0 0 0 0	9.62% 0.00% 0.00% 0.00% 0.00% 15.38% 0.00% 5.77% 3.85% 1.92% 0.00% 36.54% 1.92% 0.00% 13.46% 1.92% 0.00% 25.00% 0.00%	1 0 0 0 0 3 0 0 0 0 1 0 0 0 7 0 0 0 2 0 0 0 0 0 0 0 0 0 0 0 0	% of Viol 7.49% 0.53% 0.00% 1.07% 1.07% 4.28% 1.07% 1.60% 2.14% 8.56% 0.00% 29.41% 6.42% 6.95% 3.21% 0.53% 1.60% 19.79% 0.00%
No Plate Out of State Plate Glare on Plate Illegible Plate Plate Obstructed Windshield Glare Driver Obstructed Emergency Vehicle No DMV Match Found LASD Expired Other Total Framing of Plate Focus / Clarity of Plate Dark Interior Framing of Car Data Error Exposure	0 0 0 0 0 0 0 1 0 0 0 0 0 0 0 0 0 0 0 0	0.00% 0.00% 0.00% 0.00% 0.00% 16.67% 0.00% 0.00% 0.00% 0.00% 0.00% 0.00% 0.00% 0.00% 0.00% 0.00% 0.00% 0.00% 0.00% 0.00% 0.00% 0.00% 0.00% 0.00%	1 0 0 0 0 1 0 0 0 0 1 0 0 0 3 0 0 0 0 0	8.70% 0.00% 0.00% 0.00% 0.00% 17.39% 0.00% 4.35% 8.70% 4.35% 0.00% 43.48% 0.00% 0.00% 8.70% 0.00% 30.43% 0.00% 0.00%	9 0 0 0 0 13 1 2 4 3 1 0 33 3 3 0 12 2 0 24 0	9.28% 0.00% 0.00% 0.00% 13.40% 1.03% 2.06% 4.12% 3.09% 1.03% 0.00% 34.02% 3.09% 0.00% 12.37% 2.06% 0.00% 24.74% 0.00% 0.00%	1 0 0 0 0 0 1 0 0 0 0 0 0 0 0 0 0 0 0 0	9.62% 0.00% 0.00% 0.00% 0.00% 15.38% 0.00% 5.77% 3.85% 1.92% 0.00% 36.54% 1.92% 0.00% 13.46% 1.92% 0.00% 25.00% 0.00%	1 0 0 0 0 3 0 0 0 0 1 0 0 0 7 0 0 0 2 0 0 0 0 0 0 0 0 0 0 0 0	% of Viol 7.49% 0.53% 0.00% 1.07% 1.07% 4.28% 1.07% 1.60% 2.14% 8.56% 0.00% 29.41% 6.42% 6.95% 3.21% 0.53% 1.60% 19.79% 0.00% 0.53%
No Plate Out of State Plate Glare on Plate Illegible Plate Plate Obstructed Windshield Glare Driver Obstructed Emergency Vehicle No DMV Match Found LASD Expired Other Total Framing of Plate Focus / Clarity of Plate Dark Interior Framing of Car Data Error Exposure Equipment Malfunction	0 0 0 0 0 0 0 1 0 0 0 0 0 0 0 0 0 0 0 0	0.00% 0.00% 0.00% 0.00% 0.00% 16.67% 0.00% 0.00% 0.00% 0.00% 0.00% 0.00% 0.00% 0.00% 0.00% 0.00% 0.00% 0.00% 0.00% 0.00% 0.00% 0.00% 0.00%	1 0 0 0 0 1 0 0 0 0 1 0 0 0 0 0 0 0 0 0	8.70% 0.00% 0.00% 0.00% 0.00% 17.39% 0.00% 4.35% 8.70% 4.35% 0.00% 43.48% 0.00% 0.00% 8.70% 0.00% 30.43% 0.00% 0.00% 0.00%	9 0 0 0 0 13 1 2 4 3 1 0 33 3 3 0 12 2 0 24 0 0	9.28% 0.00% 0.00% 0.00% 13.40% 1.03% 2.06% 4.12% 3.09% 1.03% 0.00% 34.02% 3.09% 0.00% 12.37% 2.06% 0.00% 24.74% 0.00% 0.00% 1.03%	1 0 0 0 0 0 1 0 0 0 0 0 0 0 0 0 0 0 0 0	9.62% 0.00% 0.00% 0.00% 0.00% 15.38% 0.00% 5.77% 3.85% 1.92% 0.00% 36.54% 1.92% 0.00% 13.46% 1.92% 0.00% 0.00% 0.00%	1 0 0 0 0 3 0 0 0 0 1 0 0 0 7 0 0 0 2 0 0 0 0 0 0 0 0 0 0 0 0	% of Viol 7.49% 0.53% 0.00% 1.07% 4.28% 1.07% 1.60% 2.14% 8.56% 0.00% 29.41% 6.42% 6.95% 3.21% 0.53% 1.60% 19.79% 0.00% 0.53% 3.74%



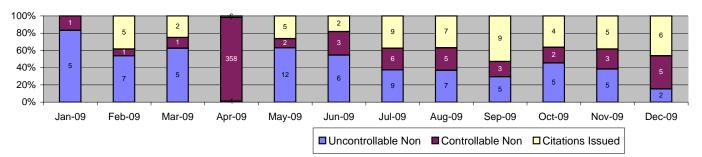
Location 1052: WB 130th Street @ Willowbrook Blvd.



Frants	L	Dec-09	3 Mon	th Average	Year to	Date Total	Year to Da	te Average	2008	Average
Events	Quantity	% of Events	Quantity	% of Events	Quantity	% of Events	Quantity	% of Events	Quantity	% of Events
Non Violations	2	11.8%	1	75.5%	272	64.2%	34	74.4%	4	8.3%
Violations	15	88.2%	10	24.5%	152	35.8%	12	25.6%	23	91.7%
Total Events	17	100.0%	11	100.0%	424	100.0%	46	100.0%	26	100.0%
Violations	Quantity	% of Viol	Quantity	% of Viol	Quantity	% of Viol	Quantity	% of Viol	Quantity	% of Viol
Uncont. Non-Issued Viol	2	13.3%	2	20.0%	28	18.4%	3	23.2%	11	40.3%
Cont. Non-Issued Viol	9	60.0%	7	66.7%	97	63.8%	7	62.2%	8	35.1%
Citations	4	26.7%	1	13.3%	27	17.8%	2	14.6%	4	24.7%
Vehicle Count-All Lanes		66,228	6	6,776	11	25,408	107	,632	7	6,793
Av. Violation Speed		11.00		12.00		0.88		.25		2.12
Av. Issued Speed		13.75		11.17		3.22		.96		0.67
Av. Violation Sec.		6.11		14.84		1.50		.16		20.47
Av. Issued Sec.		6.40		7.07		2.59		.34		8.31
	21	21	20	20		1	21	21	21	21
Cal. Days/Enforc. Days	31	31	30	30	365	365	31	31	31	31
Daily Citation Yield	0.13	0.01 27%	0.04	0.00	0.07	0.00	0.06	% 0.00	0.13	0.13 17%
Cit /Viol. Iss. Rate		31%		15% 17%		18% 22%		% %		33%
Controllable Iss. Rate		Dec-09		th Average		Date Total		nte Average		Average
Non - Violations	Quantity	% of Events	Quantity	% of Events	Quantity	% of Events	Quantity	% of Events	Quantity	% of Events
Rear Axle Violation	0	0.00%	0	0.00%	0	0.00%	0	0.00%	0	1.19%
Gate Down - No Train	0	0.00%	0	0.00%	23	5.42%	3	5.63%	0	0.00%
Train Activation	0	0.00%	0	0.00%	50	11.79%	6	13.44%	0	0.00%
Right Turn	0	0.00%	0	0.00%	0	0.00%	0	0.00%	0	0.00%
No Violation Occurred	2	11.76%	1	6.25%	199	46.93%	25	55.31%	3	7.14%
Total Non Violations	2	11.76%	1	6.25%	272	64.15%	34	74.38%	4	8.33%
Non - Issued	Quantity	% of Vial	Quantity						Quantity	
Non - Issued	Quantity 1	% of Viol	Quantity 0	% of Viol	Quantity	% of Viol	Quantity	% of Viol	Quantity	% of Viol
No Plate	1	6.67%	0	% of Viol 3.33%	Quantity 7	% of Viol 4.61%	Quantity 0	% of Viol 3.66%	2	% of Viol 5.19%
No Plate Out of State Plate	1 0	6.67% 0.00%	0	% of Viol 3.33% 0.00%	Quantity 7	% of Viol 4.61% 0.00%	Quantity 0	% of Viol 3.66% 0.00%	2 0	% of Viol 5.19% 0.00%
No Plate Out of State Plate Glare on Plate	1	6.67% 0.00% 0.00%	0 0 0	% of Viol 3.33% 0.00% 0.00%	7 0 0	% of Viol 4.61% 0.00% 0.00%	Quantity 0	% of Viol 3.66% 0.00% 0.00%	2	% of Viol 5.19% 0.00% 5.19%
No Plate Out of State Plate Glare on Plate Illegible Plate	1 0 0	6.67% 0.00%	0	% of Viol 3.33% 0.00% 0.00% 0.00%	Quantity 7	% of Viol 4.61% 0.00% 0.00% 0.00%	<i>Quantity</i> 0 0 0	% of Viol 3.66% 0.00% 0.00%	2 0 0	% of Viol 5.19% 0.00% 5.19% 1.30%
No Plate Out of State Plate Glare on Plate	1 0 0 0	6.67% 0.00% 0.00% 0.00%	0 0 0 0	% of Viol 3.33% 0.00% 0.00%	7 0 0 0 0	% of Viol 4.61% 0.00% 0.00%	Quantity 0 0 0 0 0	% of Viol 3.66% 0.00% 0.00%	2 0 0 0	% of Viol 5.19% 0.00% 5.19%
No Plate Out of State Plate Glare on Plate Illegible Plate Plate Obstructed	1 0 0 0	6.67% 0.00% 0.00% 0.00% 0.00%	0 0 0 0 0	% of Viol 3.33% 0.00% 0.00% 0.00% 3.33%	7 0 0 0 0 2	% of Viol 4.61% 0.00% 0.00% 0.00% 1.32%	Quantity 0 0 0 0 0 0 0	% of Viol 3.66% 0.00% 0.00% 0.00% 1.22%	2 0 0 0 0	% of Viol 5.19% 0.00% 5.19% 1.30% 3.90%
No Plate Out of State Plate Glare on Plate Illegible Plate Plate Obstructed Windshield Glare	1 0 0 0 0	6.67% 0.00% 0.00% 0.00% 0.00%	0 0 0 0 0	% of Viol 3.33% 0.00% 0.00% 0.00% 3.33% 6.67%	7 0 0 0 0 2 8	% of Viol 4.61% 0.00% 0.00% 0.00% 1.32% 5.26%	Ouantity 0 0 0 0 0 0 1	% of Viol 3.66% 0.00% 0.00% 0.00% 1.22% 4.88%	2 0 0 0 0 0 0	% of Viol 5.19% 0.00% 5.19% 1.30% 3.90% 2.60%
No Plate Out of State Plate Glare on Plate Illegible Plate Plate Obstructed Windshield Glare Driver Obstructed	1 0 0 0 0 0	6.67% 0.00% 0.00% 0.00% 0.00% 0.00%	0 0 0 0 0 1	% of Viol 3.33% 0.00% 0.00% 0.00% 3.33% 6.67% 0.00%	7 0 0 0 0 2 8 0 0	% of Viol 4.61% 0.00% 0.00% 0.00% 1.32% 5.26% 0.00%	Ouantity 0 0 0 0 0 0 1	% of Viol 3.66% 0.00% 0.00% 0.00% 1.22% 4.88% 0.00%	2 0 0 0 0 0 6	% of Viol 5.19% 0.00% 5.19% 1.30% 3.90% 2.60%
No Plate Out of State Plate Glare on Plate Illegible Plate Plate Obstructed Windshield Glare Driver Obstructed Car Obstructed	1 0 0 0 0 0 0	6.67% 0.00% 0.00% 0.00% 0.00% 0.00% 0.00% 0.00%	0 0 0 0 0 0 1	% of Viol 3.33% 0.00% 0.00% 0.00% 3.33% 6.67% 0.00%	7 0 0 0 0 2 8 0 0 0 0	% of Viol 4.61% 0.00% 0.00% 0.00% 1.32% 5.26% 0.00% 0.00%	Ouantity 0 0 0 0 0 1 0 0 0	% of Viol 3.66% 0.00% 0.00% 0.00% 1.22% 4.88% 0.00%	2 0 0 0 0 0 6 0	% of Viol 5.19% 0.00% 5.19% 1.30% 3.90% 2.60% 3.90%
No Plate Out of State Plate Glare on Plate Illegible Plate Plate Obstructed Windshield Glare Driver Obstructed Car Obstructed Emergency Vehicle	1 0 0 0 0 0 0 0 0 0 0	6.67% 0.00% 0.00% 0.00% 0.00% 0.00% 0.00% 0.00% 0.00% 0.00% 0.00% 0.00%	0 0 0 0 0 1 0 0 0 0	% of Viol 3.33% 0.00% 0.00% 0.00% 3.33% 6.67% 0.00% 0.00% 0.00% 3.33% 3.33%	Quantity 7 0 0 0 2 8 0 0 0 2 1	% of Viol 4.61% 0.00% 0.00% 0.00% 1.32% 5.26% 0.00% 0.00%	Ouantity 0 0 0 0 0 1 0 0 0 0 0 0 0 0 0 0 0 0 0	% of Viol 3.66% 0.00% 0.00% 1.22% 4.88% 0.00% 0.00%	2 0 0 0 0 0 6 0 0 0 0 2	% of Viol 5.19% 0.00% 5.19% 1.30% 3.90% 2.60% 2.60% 3.90% 0.00% 9.09% 6.49%
No Plate Out of State Plate Glare on Plate Illegible Plate Plate Obstructed Windshield Glare Driver Obstructed Car Obstructed Emergency Vehicle No DMV Match Found LASD Expired Other	1 0 0 0 0 0 0 0 0 0 0 0	6.67% 0.00% 0.00% 0.00% 0.00% 0.00% 0.00% 0.00% 0.00% 0.00% 0.00% 0.00% 0.00%	0 0 0 0 0 1 0 0 0 0 0	% of Viol 3.33% 0.00% 0.00% 0.00% 3.33% 6.67% 0.00% 0.00% 3.33% 3.33% 0.00%	Quantity 7 0 0 0 2 8 0 0 0 2 1 8	% of Viol 4.61% 0.00% 0.00% 0.00% 1.32% 5.26% 0.00% 0.00% 1.32% 0.66% 5.26%	Quantity 0 0 0 0 0 0 0 0 0 0 0 0 0 1	% of Viol 3.66% 0.00% 0.00% 1.22% 4.88% 0.00% 0.00% 0.00% 2.44% 1.22% 9.76%	2 0 0 0 0 0 6 0 0 0 0 0 2	% of Viol 5.19% 0.00% 5.19% 1.30% 3.90% 2.60% 3.90% 0.00% 9.09% 6.49% 0.00%
No Plate Out of State Plate Glare on Plate Illegible Plate Plate Obstructed Windshield Glare Driver Obstructed Car Obstructed Emergency Vehicle No DMV Match Found LASD Expired	1 0 0 0 0 0 0 0 0 0 0	6.67% 0.00% 0.00% 0.00% 0.00% 0.00% 0.00% 0.00% 0.00% 0.00% 0.00% 0.00%	0 0 0 0 0 1 0 0 0 0	% of Viol 3.33% 0.00% 0.00% 0.00% 3.33% 6.67% 0.00% 0.00% 0.00% 3.33% 3.33%	Quantity 7 0 0 0 2 8 0 0 0 2 1	% of Viol 4.61% 0.00% 0.00% 0.00% 1.32% 5.26% 0.00% 0.00% 0.00% 1.32% 0.66%	Quantity 0 0 0 0 0 0 1 0 0 0 0 0 0 0 0 0 0	% of Viol 3.66% 0.00% 0.00% 1.22% 4.88% 0.00% 0.00% 0.00% 2.44% 1.22%	2 0 0 0 0 0 6 0 0 0 0 2	% of Viol 5.19% 0.00% 5.19% 1.30% 3.90% 2.60% 2.60% 3.90% 0.00% 9.09% 6.49%
No Plate Out of State Plate Glare on Plate Illegible Plate Plate Obstructed Windshield Glare Driver Obstructed Car Obstructed Emergency Vehicle No DMV Match Found LASD Expired Other	1 0 0 0 0 0 0 0 0 0 0 0	6.67% 0.00% 0.00% 0.00% 0.00% 0.00% 0.00% 0.00% 0.00% 0.00% 0.00% 0.00% 0.00%	0 0 0 0 0 1 0 0 0 0 0	% of Viol 3.33% 0.00% 0.00% 0.00% 3.33% 6.67% 0.00% 0.00% 3.33% 3.33% 0.00%	Quantity 7 0 0 0 2 8 0 0 0 2 1 8	% of Viol 4.61% 0.00% 0.00% 0.00% 1.32% 5.26% 0.00% 0.00% 1.32% 0.66% 5.26%	Quantity 0 0 0 0 0 0 0 0 0 0 0 0 0 1	% of Viol 3.66% 0.00% 0.00% 1.22% 4.88% 0.00% 0.00% 0.00% 2.44% 1.22% 9.76%	2 0 0 0 0 0 6 0 0 0 0 0 2	% of Viol 5.19% 0.00% 5.19% 1.30% 3.90% 2.60% 3.90% 0.00% 9.09% 6.49% 0.00%
No Plate Out of State Plate Glare on Plate Illegible Plate Plate Obstructed Windshield Glare Driver Obstructed Car Obstructed Emergency Vehicle No DMV Match Found LASD Expired Other Total Framing of Plate	1 0 0 0 0 0 0 0 0 0 0 0 0 0 0 0 0 0 0 0	6.67% 0.00% 0.00% 0.00% 0.00% 0.00% 0.00% 0.00% 0.00% 0.00% 0.00% 13.33%	0 0 0 0 0 1 0 0 0 0 0 0 0	% of Viol 3.33% 0.00% 0.00% 0.00% 3.33% 6.67% 0.00% 0.00% 3.33% 3.33% 0.00% 20.00%	Quantity 7 0 0 0 2 8 0 0 2 1 8 2 1 8 28	% of Viol 4.61% 0.00% 0.00% 0.00% 1.32% 5.26% 0.00% 0.00% 1.32% 0.66% 5.26% 18.42%	Ouantity 0 0 0 0 0 0 1 0 0 0 0 0 1 1 0 0 0 1 3	% of Viol 3.66% 0.00% 0.00% 0.00% 1.22% 4.88% 0.00% 0.00% 2.44% 1.22% 9.76% 23.17%	2 0 0 0 0 0 6 0 0 0 2 0 0	% of Viol 5.19% 0.00% 5.19% 1.30% 3.90% 2.60% 3.90% 0.00% 9.09% 6.49% 0.00%
No Plate Out of State Plate Glare on Plate Illegible Plate Plate Obstructed Windshield Glare Driver Obstructed Car Obstructed Emergency Vehicle No DMV Match Found LASD Expired Other Total	1 0 0 0 0 0 0 0 0 0 0 0 0 0 0 0 0 0 0 0	6.67% 0.00% 0.00% 0.00% 0.00% 0.00% 0.00% 0.00% 0.00% 0.00% 0.00% 13.33%	0 0 0 0 0 1 0 0 0 0 0 0 0 0	% of Viol 3.33% 0.00% 0.00% 0.00% 3.33% 6.67% 0.00% 0.00% 3.33% 0.00% 20.00%	Quantity 7 0 0 0 2 8 0 0 2 1 8 28 11	% of Viol 4.61% 0.00% 0.00% 0.00% 1.32% 5.26% 0.00% 0.00% 1.32% 0.66% 5.26% 18.42%	Quantity 0 0 0 0 0 0 0 0 0 0 0 0 1 3	% of Viol 3.66% 0.00% 0.00% 0.00% 1.22% 4.88% 0.00% 0.00% 2.44% 1.22% 9.76% 23.17%	2 0 0 0 0 0 6 0 0 0 2 0 0	% of Viol 5.19% 0.00% 5.19% 1.30% 2.60% 2.60% 3.90% 0.00% 9.09% 6.49% 0.00% 40.26%
No Plate Out of State Plate Glare on Plate Illegible Plate Plate Obstructed Windshield Glare Driver Obstructed Car Obstructed Emergency Vehicle No DMV Match Found LASD Expired Other Total Framing of Plate Focus / Clarity of Plate Dark Interior	1 0 0 0 0 0 0 0 0 0 0 0 0 0 0 0 0 0 0 0	6.67% 0.00% 0.00% 0.00% 0.00% 0.00% 0.00% 0.00% 0.00% 0.00% 0.00% 6.67% 0.00% 13.33%	0 0 0 0 0 1 0 0 0 0 0 0 0 0 0 2 0 0 0 0	% of Viol 3.33% 0.00% 0.00% 0.00% 3.33% 6.67% 0.00% 0.00% 3.33% 0.00% 20.00%	Quantity 7 0 0 0 2 8 0 0 2 1 8 28 11 5	% of Viol 4.61% 0.00% 0.00% 0.00% 1.32% 5.26% 0.00% 0.00% 1.32% 0.66% 5.26% 18.42% 7.24% 3.29%	Quantity 0 0 0 0 0 0 0 0 0 0 0 1 3 1 1 1	% of Viol 3.66% 0.00% 0.00% 0.00% 1.22% 4.88% 0.00% 0.00% 2.44% 1.22% 9.76% 23.17% 6.10% 4.88%	2 0 0 0 0 0 6 0 0 0 2 0 0 0 1 1	% of Viol 5.19% 0.00% 5.19% 1.30% 2.60% 2.60% 0.00% 9.09% 6.49% 0.00% 40.26%
No Plate Out of State Plate Glare on Plate Illegible Plate Plate Obstructed Windshield Glare Driver Obstructed Car Obstructed Emergency Vehicle No DMV Match Found LASD Expired Other Total Framing of Plate Focus / Clarity of Plate	1 0 0 0 0 0 0 0 0 0 0 0 0 0 0 0 0 0 0 0	6.67% 0.00% 0.00% 0.00% 0.00% 0.00% 0.00% 0.00% 0.00% 0.00% 0.00% 6.67% 0.00% 13.33% 6.67% 0.00% 0.00%	0 0 0 0 0 1 0 0 0 0 0 0 0 0 2 1 1 0 0 0 0	% of Viol 3.33% 0.00% 0.00% 0.00% 3.33% 6.67% 0.00% 0.00% 3.33% 0.00% 20.00% 10.00% 10.00%	Quantity 7 0 0 0 2 8 0 0 2 1 8 28 11 5 2	% of Viol 4.61% 0.00% 0.00% 1.32% 5.26% 0.00% 0.00% 0.00% 1.32% 0.66% 5.26% 18.42% 7.24% 3.29% 1.32%	Quantity 0 0 0 0 0 0 0 0 0 0 0 1 3 1 0	% of Viol 3.66% 0.00% 0.00% 1.22% 4.88% 0.00% 0.00% 0.00% 2.44% 1.22% 9.76% 23.17% 6.10% 4.88% 1.22%	2 0 0 0 0 0 6 0 0 0 2 0 0 0 11	% of Viol 5.19% 0.00% 5.19% 1.30% 3.90% 2.60% 2.60% 3.90% 0.00% 9.09% 6.49% 0.00% 40.26% 1.30% 12.99% 1.30%
No Plate Out of State Plate Glare on Plate Illegible Plate Plate Obstructed Windshield Glare Driver Obstructed Car Obstructed Emergency Vehicle No DMV Match Found LASD Expired Other Total Framing of Plate Focus / Clarity of Plate Dark Interior Framing of Driver	1 0 0 0 0 0 0 0 0 0 0 0 0 0 0 0 0 0 0 0	6.67% 0.00% 0.00% 0.00% 0.00% 0.00% 0.00% 0.00% 0.00% 0.00% 0.00% 6.67% 0.00% 13.33% 6.67% 0.00% 0.00%	0 0 0 0 0 1 0 0 0 0 0 0 0 0 2 1 1 0 0 0 0	% of Viol 3.33% 0.00% 0.00% 0.00% 3.33% 6.67% 0.00% 0.00% 3.33% 0.00% 20.00% 10.00% 10.00% 0.00% 6.67%	Quantity 7 0 0 0 2 8 0 2 1 8 28 11 5 2 2	% of Viol 4.61% 0.00% 0.00% 0.00% 1.32% 5.26% 0.00% 0.00% 0.00% 1.32% 0.66% 5.26% 18.42% 7.24% 3.29% 1.32% 1.32%	Quantity 0 0 0 0 0 0 0 0 0 0 1 3 1 1 0 0	% of Viol 3.66% 0.00% 0.00% 1.22% 4.88% 0.00% 0.00% 0.00% 2.44% 1.22% 9.76% 23.17% 6.10% 4.88% 1.22% 2.44%	2 0 0 0 0 0 6 0 0 0 2 0 0 0 11	% of Viol 5.19% 0.00% 5.19% 1.30% 3.90% 2.60% 2.60% 3.90% 0.00% 9.09% 6.49% 0.00% 40.26% 1.30% 12.99% 1.30%
No Plate Out of State Plate Glare on Plate Illegible Plate Plate Obstructed Windshield Glare Driver Obstructed Car Obstructed Emergency Vehicle No DMV Match Found LASD Expired Other Total Framing of Plate Focus / Clarity of Plate Dark Interior Framing of Driver Focus / Clarity of Driver	1 0 0 0 0 0 0 0 0 0 0 0 0 0 0 0 0 0 0 0	6.67% 0.00% 0.00% 0.00% 0.00% 0.00% 0.00% 0.00% 0.00% 0.00% 0.00% 0.00% 0.00% 0.00% 0.00% 0.00% 0.00%	0 0 0 0 0 1 0 0 0 0 0 0 0 0 2 1 1 0 0 0 0	% of Viol 3.33% 0.00% 0.00% 0.00% 3.33% 6.67% 0.00% 0.00% 3.33% 0.00% 20.00% 10.00% 10.00% 0.00% 3.33% 3.33% 0.00% 3.33% 3.33% 0.00% 3.33% 3.33% 0.00%	Quantity 7 0 0 0 2 8 0 2 1 8 28 11 5 2 2 2 2 2 2 2 2 2	% of Viol 4.61% 0.00% 0.00% 0.00% 1.32% 5.26% 0.00% 0.00% 0.00% 1.32% 0.66% 5.26% 18.42% 7.24% 3.29% 1.32% 1.32%	Quantity 0 0 0 0 0 0 0 0 0 0 1 3 1 1 0 0 0 0	% of Viol 3.66% 0.00% 0.00% 1.22% 4.88% 0.00% 0.00% 0.00% 2.44% 1.22% 9.76% 23.17% 6.10% 4.88% 1.22% 2.44% 1.22%	2 0 0 0 0 0 6 0 0 0 2 0 0 0 11	% of Viol 5.19% 0.00% 5.19% 1.30% 3.90% 2.60% 2.60% 3.90% 0.00% 9.09% 6.49% 0.00% 40.26% 1.30% 12.99% 1.30% 1.30%
No Plate Out of State Plate Glare on Plate Illegible Plate Plate Obstructed Windshield Glare Driver Obstructed Car Obstructed Emergency Vehicle No DMV Match Found LASD Expired Other Total Framing of Plate Focus / Clarity of Plate Dark Interior Framing of Driver Focus / Clarity of Driver Framing of Car	1 0 0 0 0 0 0 0 0 0 0 0 0 0 0 0 0 0 0 0	6.67% 0.00%	0 0 0 0 0 1 0 0 0 0 0 0 0 0 2 1 1 0 0 0 0	% of Viol 3.33% 0.00% 0.00% 0.00% 3.33% 6.67% 0.00% 0.00% 3.33% 0.00% 20.00% 10.00% 10.00% 6.67% 3.33% 36.67% 0.00% 0.00%	Quantity 7 0 0 0 2 8 0 2 1 8 28 11 5 2 2 2 63	% of Viol 4.61% 0.00% 0.00% 0.00% 1.32% 5.26% 0.00% 0.00% 0.00% 1.32% 0.66% 5.26% 18.42% 7.24% 3.29% 1.32% 1.32% 1.32% 41.45%	Quantity 0 0 0 0 0 0 0 0 0 0 1 3 1 1 0 0 0 0 0 0 5	% of Viol 3.66% 0.00% 0.00% 1.22% 4.88% 0.00% 0.00% 0.00% 2.44% 1.22% 9.76% 23.17% 6.10% 4.88% 1.22% 4.88% 1.22% 4.88%	2 0 0 0 0 0 6 0 0 0 2 0 0 0 11	% of Viol 5.19% 0.00% 5.19% 1.30% 3.90% 2.60% 2.60% 3.90% 0.00% 9.09% 6.49% 0.00% 40.26% 1.30% 12.99% 1.30% 1.30% 1.30% 1.30% 9.09% 0.00%
No Plate Out of State Plate Glare on Plate Illegible Plate Plate Obstructed Windshield Glare Driver Obstructed Emergency Vehicle No DMV Match Found LASD Expired Other Total Framing of Plate Focus / Clarity of Plate Dark Interior Framing of Car Data Error Exposure Equipment Malfunction	1 0 0 0 0 0 0 0 0 0 0 0 0 0 0 0 0 0 0 0	6.67% 0.00%	0 0 0 0 0 0 1 0 0 0 0 0 0 0 0 0 2 1 1 0 0 0 0	% of Viol 3.33% 0.00% 0.00% 0.00% 3.33% 6.67% 0.00% 0.00% 3.33% 3.33% 0.00% 20.00% 10.00% 10.00% 6.67% 3.33% 36.67% 0.00% 0.00%	Quantity 7 0 0 0 2 8 0 0 2 1 8 28 11 5 2 3 0 0 12	% of Viol 4.61% 0.00% 0.00% 1.32% 5.26% 0.00% 0.00% 1.32% 0.66% 5.26% 18.42% 7.24% 3.29% 1.32% 1.32% 1.32% 41.45% 0.00% 0.00% 7.89%	Quantity 0 0 0 0 0 0 0 0 0 0 1 3 1 1 0 0 0 0 0 0 0 0 0 0 0 0	% of Viol 3.66% 0.00% 0.00% 1.22% 4.88% 0.00% 0.00% 2.44% 1.22% 9.76% 23.17% 6.10% 4.88% 1.22% 4.5.12% 0.00% 0.00%	2 0 0 0 0 0 0 0 0 0 2 0 0 0 11 2 0 0 0 2 0 0 0 0	% of Viol 5.19% 0.00% 5.19% 1.30% 3.90% 2.60% 2.60% 3.90% 0.00% 9.09% 6.49% 0.00% 40.26% 1.30% 1.30% 1.30% 1.30% 1.30% 1.30% 3.90%
No Plate Out of State Plate Glare on Plate Illegible Plate Plate Obstructed Windshield Glare Driver Obstructed Emergency Vehicle No DMV Match Found LASD Expired Other Total Framing of Plate Focus / Clarity of Plate Dark Interior Framing of Car Data Error Exposure Equipment Malfunction LASD Return	1 0 0 0 0 0 0 0 0 0 0 0 0 0 0 0 0 0 0 0	6.67% 0.00%	0 0 0 0 0 0 1 0 0 0 0 0 0 0 0 0 0 0 0 0	% of Viol 3.33% 0.00% 0.00% 0.00% 3.33% 6.67% 0.00% 0.00% 3.33% 0.00% 20.00% 10.00% 10.00% 6.67% 3.33% 36.67% 0.00% 0.00% 0.00%	Quantity 7 0 0 0 2 8 0 0 2 1 8 28 11 5 2 3 0 0 12 0	% of Viol 4.61% 0.00% 0.00% 1.32% 5.26% 0.00% 0.00% 1.32% 0.66% 5.26% 18.42% 7.24% 3.29% 1.32% 1.32% 1.32% 41.45% 0.00% 0.00% 7.89% 0.00%	Quantity 0 0 0 0 0 0 0 0 0 0 1 3 1 1 0 0 0 0 0 0 0 0 0 0 0 0	% of Viol 3.66% 0.00% 0.00% 1.22% 4.88% 0.00% 0.00% 2.44% 1.22% 9.76% 23.17% 6.10% 4.88% 1.22% 2.44% 1.22% 0.00% 0.00%	2 0 0 0 0 0 0 0 0 0 2 0 0 0 11 2 0 0 0 2 0 0 0 0	% of Viol 5.19% 0.00% 5.19% 1.30% 3.90% 2.60% 2.60% 3.90% 0.00% 9.09% 6.49% 0.00% 40.26% 1.30% 12.99% 1.30% 1.30% 1.30% 1.30% 1.30% 1.30% 1.30% 1.30% 1.30%
No Plate Out of State Plate Glare on Plate Illegible Plate Plate Obstructed Windshield Glare Driver Obstructed Emergency Vehicle No DMV Match Found LASD Expired Other Total Framing of Plate Focus / Clarity of Plate Dark Interior Framing of Car Data Error Exposure Equipment Malfunction	1 0 0 0 0 0 0 0 0 0 0 0 0 0 0 0 0 0 0 0	6.67% 0.00%	0 0 0 0 0 0 1 0 0 0 0 0 0 0 0 0 2 1 1 0 0 0 0	% of Viol 3.33% 0.00% 0.00% 0.00% 3.33% 6.67% 0.00% 0.00% 3.33% 3.33% 0.00% 20.00% 10.00% 10.00% 6.67% 3.33% 36.67% 0.00% 0.00%	Quantity 7 0 0 0 2 8 0 0 2 1 8 28 11 5 2 3 0 0 12	% of Viol 4.61% 0.00% 0.00% 1.32% 5.26% 0.00% 0.00% 1.32% 0.66% 5.26% 18.42% 7.24% 3.29% 1.32% 1.32% 1.32% 41.45% 0.00% 0.00% 7.89%	Quantity 0 0 0 0 0 0 0 0 0 0 1 3 1 1 0 0 0 0 0 0 0 0 0 0 0 0	% of Viol 3.66% 0.00% 0.00% 1.22% 4.88% 0.00% 0.00% 2.44% 1.22% 9.76% 23.17% 6.10% 4.88% 1.22% 4.5.12% 0.00% 0.00%	2 0 0 0 0 0 0 0 0 0 2 0 0 0 11 2 0 0 0 2 0 0 0 0	% of Viol 5.19% 0.00% 5.19% 1.30% 3.90% 2.60% 2.60% 3.90% 0.00% 9.09% 6.49% 0.00% 40.26% 1.30% 12.99% 1.30% 1.30% 1.30% 9.09% 0.00% 1.30% 3.90%



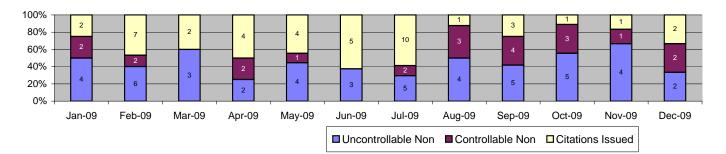
Location 1081: EB Stockwell Street @ Willowbrook Boulevard



Frants	L	Dec-09	3 Mon	th Average	Year to	Date Total	Year to Da	te Average	2008	Average
Events	Quantity	% of Events	Quantity	% of Events	Quantity	% of Events	Quantity	% of Events	Quantity	
Non Violations	6	31.6%	7	31.4%	95	15.4%	8	11.5%	4	19.5%
Violations	13	68.4%	14	68.6%	522	84.6%	65	88.5%	15	80.5%
Total Events	19	100.0%	21	100.0%	617	100.0%	73	100.0%	19	100.0%
Violations	Quantity	% of Viol	Quantity	% of Viol	Quantity	% of Viol	Quantity	% of Viol	Quantity	% of Viol
Uncont. Non-Issued Viol	2	15.4%	5	36.6%	72	13.8%	5	7.7%	8	12.1%
Cont. Non-Issued Viol	5	38.5%	3	19.5%	390	74.7%	54	83.3%	2	77.0%
Citations	6	46.2%	6	43.9%	60	11.5%	6	9.0%	5	10.9%
Vehicle Count-All Lanes	1:	34,406	12	24,233	2.1	79,879	217	,375	13	37,537
Av. Violation Speed		10.08		11.80		2.50		.71		13.20
Av. Issued Speed		12.50		14.34		3.10		.57		12.49
Av. Violation Sec.		14.39		19.30		21.34		.96		36.65
Av. Issued Sec.		22,22		18.49		9.44		.35		58.18
	21	21	20	20	265	265			21	21
Cal. Days/Enforc. Days Daily Citation Yield	0.19	31 0.01	30 0.20	30 0.01	365 0.16	365 0.00	31 0.19	0.00	0.15	0.15
Cit /Viol. Iss. Rate		46%		0.01 44%		11%		% %		30%
Controllable Iss. Rate		55%		69%		13%		%		66%
		Dec-09		th Average		Date Total		te Average		Average
Non - Violations	Quantity	% of Events	Quantity	% of Events	Quantity	% of Events	Quantity	% of Events	Quantity	% of Events
Rear Axle Violation	0	0.00%	0	0.00%	0	0.00%	0	0.00%	0	0.00%
Gate Down - No Train	0	0.00%	0	0.00%	1	0.16%	0	0.00%	0	0.00%
Train Activation	1	5.26%	0	0.00%	6	0.97%	1	0.97%	0	0.50%
Right Turn	0	0.00%	0	0.00%	0	0.00%	0	0.00%	0	0.00%
No Violation Occurred	5	26.32%	7	34.92%	88	14.26%	8	10.53%	4	19.00%
Total Non Violations	6	31.58%	7	34.92%	95	15.40%	8	11.50%	4	19.50%
			•	5-117270	70	12.10 / 0	Ü	11.50 /0		17.50 /0
Non - Issued	Quantity					% of Viol				
Non - Issued No Plate	Quantity 2	% of Viol 15.38%	Quantity 1	% of Viol 7.32%	Quantity 18		Quantity 1	% of Viol 2.20%	Quantity 1	% of Viol 2.80%
		% of Viol	Quantity	% of Viol	Quantity	% of Viol	Quantity	% of Viol	Quantity	% of Viol
No Plate	2	% of Viol 15.38%	Quantity 1	% of Viol 7.32%	Quantity 18	% of Viol 3.45%	Quantity 1	% of Viol 2.20%	Quantity 1	% of Viol 2.80%
No Plate Out of State Plate	2 0	% of Viol 15.38% 0.00%	Quantity 1 0	% of Viol 7.32% 0.00%	Quantity 18 0	% of Viol 3.45% 0.00%	Quantity 1 0	% of Viol 2.20% 0.00%	Quantity 1 0	% of Viol 2.80% 0.00%
No Plate Out of State Plate Glare on Plate	2 0 0	% of Viol 15.38% 0.00% 0.00%	Quantity 1 0 0	% of Viol 7.32% 0.00% 0.00%	Quantity 18 0 0	% of Viol 3.45% 0.00% 0.00%	Quantity 1 0 0	% of Viol 2.20% 0.00% 0.00%	Quantity 1 0 0	% of Viol 2.80% 0.00% 0.00%
No Plate Out of State Plate Glare on Plate Illegible Plate	2 0 0 0	% of Viol 15.38% 0.00% 0.00%	1 0 0 0 0	% of Viol 7.32% 0.00% 0.00% 0.00%	Quantity 18 0 0 1	% of Viol 3.45% 0.00% 0.00% 0.19%	Quantity 1 0 0 0	% of Viol 2.20% 0.00% 0.00% 0.00%	Quantity 1 0 0 0	% of Viol 2.80% 0.00% 0.00% 0.31%
No Plate Out of State Plate Glare on Plate Illegible Plate Plate Obstructed	2 0 0 0 0	% of Viol 15.38% 0.00% 0.00% 0.00% 0.00%	Quantity	% of Viol 7.32% 0.00% 0.00% 0.00% 2.44% 7.32% 0.00%	Quantity 18 0 0 1 5	% of Viol 3.45% 0.00% 0.00% 0.19% 0.96% 3.45% 0.77%	Quantity 1 0 0 0 0 0	% of Viol 2.20% 0.00% 0.00% 0.00% 0.66%	Quantity 1 0 0 0 0 0	% of Viol 2.80% 0.00% 0.00% 0.31% 0.31% 1.86% 0.00%
No Plate Out of State Plate Glare on Plate Illegible Plate Plate Obstructed Windshield Glare Driver Obstructed Car Obstructed	2 0 0 0 0 0 0 0	% of Viol 15.38% 0.00% 0.00% 0.00% 0.00% 0.00% 0.00%	Quantity	% of Viol 7.32% 0.00% 0.00% 0.00% 2.44% 7.32% 0.00%	Quantity 18 0 0 1 5 18 4 0	% of Viol 3.45% 0.00% 0.00% 0.19% 0.96% 3.45% 0.77% 0.00%	Ouantity 1 0 0 0 0 1 0 0 0	% of Viol 2.20% 0.00% 0.00% 0.00% 0.66% 1.54% 0.22% 0.00%	0 0 0 0 0 0 0 0 0 0 0 0 0 0 0 0 0 0 0	% of Viol 2.80% 0.00% 0.31% 0.31% 1.86% 0.00%
No Plate Out of State Plate Glare on Plate Illegible Plate Plate Obstructed Windshield Glare Driver Obstructed Car Obstructed Emergency Vehicle	2 0 0 0 0 0 0 0	% of Viol 15.38% 0.00% 0.00% 0.00% 0.00% 0.00% 0.00% 0.00%	Quantity	% of Viol 7.32% 0.00% 0.00% 0.00% 2.44% 7.32% 0.00% 0.00%	Quantity 18 0 0 1 5 18 4 0 4 4	% of Viol 3.45% 0.00% 0.00% 0.19% 0.96% 3.45% 0.77% 0.00%	Ouantity 1 0 0 0 0 1 0 0 0 0 0 0 0 0 0 0 0 0 0	% of Viol 2.20% 0.00% 0.00% 0.66% 1.54% 0.22% 0.00% 0.44%	0uantity 1 0 0 0 0 0 3 0 0 0 0	% of Viol 2.80% 0.00% 0.31% 0.31% 1.86% 0.00% 0.93% 0.31%
No Plate Out of State Plate Glare on Plate Illegible Plate Plate Obstructed Windshield Glare Driver Obstructed Car Obstructed Emergency Vehicle No DMV Match Found	2 0 0 0 0 0 0 0 0 0 0	% of Viol 15.38% 0.00% 0.00% 0.00% 0.00% 0.00% 0.00% 0.00% 0.00%	Quantity	% of Viol 7.32% 0.00% 0.00% 0.00% 2.44% 7.32% 0.00% 0.00% 14.63%	Quantity 18 0 0 1 5 18 4 0 4 20	% of Viol 3.45% 0.00% 0.19% 0.96% 3.45% 0.77% 0.00% 0.77% 3.83%	Quantity 1 0 0 0 0 1 0 0 0 1 1 0 1 1 1 1 1 1 1	% of Viol 2.20% 0.00% 0.00% 0.66% 1.54% 0.22% 0.00% 0.44% 2.20%	Ouantity 1 0 0 0 0 3 0 0 2	% of Viol 2.80% 0.00% 0.31% 0.31% 1.86% 0.00% 0.93% 0.31% 4.66%
No Plate Out of State Plate Glare on Plate Illegible Plate Plate Obstructed Windshield Glare Driver Obstructed Car Obstructed Emergency Vehicle No DMV Match Found LASD Expired	2 0 0 0 0 0 0 0 0 0 0 0	% of Viol 15.38% 0.00% 0.00% 0.00% 0.00% 0.00% 0.00% 0.00% 0.00%	Quantity	% of Viol 7.32% 0.00% 0.00% 0.00% 2.44% 7.32% 0.00% 0.00% 14.63% 4.88%	Quantity 18 0 0 1 5 18 4 0 4 20 2	% of Viol 3.45% 0.00% 0.19% 0.96% 3.45% 0.77% 0.00% 0.77% 3.83% 0.38%	Quantity 1 0 0 0 0 1 0 0 1 0 1 0 0 0 0 0 0 0 0	% of Viol 2.20% 0.00% 0.00% 0.66% 1.54% 0.22% 0.00% 0.44% 2.20%	Quantity 1 0 0 0 0 0 3 0 0 0 2	% of Viol 2.80% 0.00% 0.00% 0.31% 1.86% 0.00% 0.93% 0.31% 4.66% 0.93%
No Plate Out of State Plate Glare on Plate Illegible Plate Plate Obstructed Windshield Glare Driver Obstructed Car Obstructed Emergency Vehicle No DMV Match Found LASD Expired Other	2 0 0 0 0 0 0 0 0 0 0 0 0	% of Viol 15.38% 0.00% 0.00% 0.00% 0.00% 0.00% 0.00% 0.00% 0.00% 0.00% 0.00%	Quantity	% of Viol 7.32% 0.00% 0.00% 0.00% 2.44% 7.32% 0.00% 0.00% 14.63% 4.88% 0.00%	Quantity 18 0 1 5 18 4 0 4 20 2 0	% of Viol 3.45% 0.00% 0.19% 0.96% 3.45% 0.77% 0.00% 0.77% 3.83% 0.38%	Quantity 1 0 0 0 0 1 0 0 0 1 0 0 1 0 0 0 0	% of Viol 2.20% 0.00% 0.00% 0.66% 1.54% 0.22% 0.00% 0.44% 2.20% 0.44%	Quantity 1 0 0 0 0 0 3 0 0 0 2 0 1	% of Viol 2.80% 0.00% 0.00% 0.31% 1.86% 0.00% 0.93% 0.31% 4.66% 0.93% 0.00%
No Plate Out of State Plate Glare on Plate Illegible Plate Plate Obstructed Windshield Glare Driver Obstructed Car Obstructed Emergency Vehicle No DMV Match Found LASD Expired	2 0 0 0 0 0 0 0 0 0 0 0	% of Viol 15.38% 0.00% 0.00% 0.00% 0.00% 0.00% 0.00% 0.00% 0.00%	Quantity	% of Viol 7.32% 0.00% 0.00% 0.00% 2.44% 7.32% 0.00% 0.00% 14.63% 4.88%	Quantity 18 0 0 1 5 18 4 0 4 20 2	% of Viol 3.45% 0.00% 0.19% 0.96% 3.45% 0.77% 0.00% 0.77% 3.83% 0.38%	Quantity 1 0 0 0 0 1 0 0 1 0 1 0 0 0 0 0 0 0 0	% of Viol 2.20% 0.00% 0.00% 0.66% 1.54% 0.22% 0.00% 0.44% 2.20%	Quantity 1 0 0 0 0 0 3 0 0 0 2	% of Viol 2.80% 0.00% 0.00% 0.31% 1.86% 0.00% 0.93% 4.66% 0.93%
No Plate Out of State Plate Glare on Plate Illegible Plate Plate Obstructed Windshield Glare Driver Obstructed Car Obstructed Emergency Vehicle No DMV Match Found LASD Expired Other	2 0 0 0 0 0 0 0 0 0 0 0 0	% of Viol 15.38% 0.00% 0.00% 0.00% 0.00% 0.00% 0.00% 0.00% 0.00% 0.00% 0.00%	Quantity	% of Viol 7.32% 0.00% 0.00% 0.00% 2.44% 7.32% 0.00% 0.00% 14.63% 4.88% 0.00%	Quantity 18 0 1 5 18 4 0 4 20 2 0	% of Viol 3.45% 0.00% 0.19% 0.96% 3.45% 0.77% 0.00% 0.77% 3.83% 0.38%	Quantity 1 0 0 0 0 1 0 0 0 1 0 0 1 0 0 0 0	% of Viol 2.20% 0.00% 0.00% 0.66% 1.54% 0.22% 0.00% 0.44% 2.20% 0.44%	Quantity 1 0 0 0 0 0 3 0 0 0 2 0 1	% of Viol 2.80% 0.00% 0.00% 0.31% 1.86% 0.00% 0.93% 0.31% 4.66% 0.93% 0.00%
No Plate Out of State Plate Glare on Plate Illegible Plate Plate Obstructed Windshield Glare Driver Obstructed Car Obstructed Emergency Vehicle No DMV Match Found LASD Expired Other Total	2 0 0 0 0 0 0 0 0 0 0 0 0 0 0	% of Viol 15.38% 0.00% 0.00% 0.00% 0.00% 0.00% 0.00% 0.00% 0.00% 0.00% 15.38%	Quantity	% of Viol 7.32% 0.00% 0.00% 0.00% 2.44% 7.32% 0.00% 0.00% 14.63% 4.88% 0.00% 36.59%	Quantity 18 0 0 1 5 18 4 0 4 20 2 0 72	% of Viol 3.45% 0.00% 0.19% 0.96% 3.45% 0.77% 0.00% 0.77% 3.83% 0.38% 0.00%	Quantity	% of Viol 2.20% 0.00% 0.00% 0.66% 1.54% 0.22% 0.00% 0.44% 2.20% 0.44% 0.00% 7.71%	Quantity 1 0 0 0 0 3 0 0 0 2 0 1 8	% of Viol 2.80% 0.00% 0.00% 0.31% 1.86% 0.00% 0.93% 0.31% 4.66% 0.93% 0.00%
No Plate Out of State Plate Glare on Plate Illegible Plate Plate Obstructed Windshield Glare Driver Obstructed Car Obstructed Emergency Vehicle No DMV Match Found LASD Expired Other Total Framing of Plate	2 0 0 0 0 0 0 0 0 0 0 0 0 0 0 0 0 0 0 0	% of Viol 15.38% 0.00% 0.00% 0.00% 0.00% 0.00% 0.00% 0.00% 0.00% 15.38%	Quantity	% of Viol 7.32% 0.00% 0.00% 0.00% 2.44% 7.32% 0.00% 0.00% 14.63% 4.88% 0.00% 36.59%	Quantity 18 0 1 5 18 4 0 4 20 2 0 72	% of Viol 3.45% 0.00% 0.19% 0.96% 3.45% 0.77% 0.00% 0.77% 3.83% 0.38% 0.00%	Quantity 1 0 0 0 0 1 0 0 1 0 0 1 0 5 0	% of Viol 2.20% 0.00% 0.00% 0.66% 1.54% 0.22% 0.00% 0.44% 2.20% 0.44% 0.00%	Quantity 1 0 0 0 3 0 0 2 0 1 8 0	% of Viol 2.80% 0.00% 0.00% 0.31% 1.86% 0.00% 0.93% 0.31% 4.66% 0.93% 0.00% 12.11%
No Plate Out of State Plate Glare on Plate Illegible Plate Plate Obstructed Windshield Glare Driver Obstructed Car Obstructed Emergency Vehicle No DMV Match Found LASD Expired Other Total Framing of Plate Focus / Clarity of Plate Dark Interior Framing of Driver	2 0 0 0 0 0 0 0 0 0 0 0 0 0 0 0 0 0 0 0	% of Viol 15.38% 0.00% 0.00% 0.00% 0.00% 0.00% 0.00% 0.00% 0.00% 0.00% 0.00% 0.00% 0.00% 0.00% 0.00% 0.00% 0.00%	Quantity	% of Viol 7.32% 0.00% 0.00% 2.44% 7.32% 0.00% 0.00% 4.88% 0.00% 36.59%	Quantity 18 0 1 5 18 4 0 4 20 2 0 72 0 5 9	% of Viol 3.45% 0.00% 0.19% 0.96% 3.45% 0.77% 0.00% 0.77% 3.83% 0.38% 0.00% 13.79% 0.00% 0.00%	Quantity 1 0 0 0 0 0 0 0 1 0 0 5 0 0 0 0 0 1	% of Viol 2.20% 0.00% 0.00% 0.66% 1.54% 0.22% 0.00% 0.44% 2.20% 0.44% 0.00% 7.71% 0.00% 0.66% 1.10%	Quantity 1 0 0 0 0 0 0 2 0 1 8 0 1 0 1 0	% of Viol 2.80% 0.00% 0.00% 0.31% 1.86% 0.00% 0.93% 0.31% 4.66% 0.93% 0.00% 12.11% 0.31% 0.00% 1.55% 0.31%
No Plate Out of State Plate Glare on Plate Illegible Plate Plate Obstructed Windshield Glare Driver Obstructed Car Obstructed Emergency Vehicle No DMV Match Found LASD Expired Other Total Framing of Plate Focus / Clarity of Plate Dark Interior Framing of Driver Focus / Clarity of Driver	2 0 0 0 0 0 0 0 0 0 0 0 0 0 0 0 0 0 0 0	% of Viol 15.38% 0.00% 0.00% 0.00% 0.00% 0.00% 0.00% 0.00% 0.00% 0.00% 0.00% 0.00% 0.00% 0.00% 0.00% 0.00% 0.00% 0.00%	Quantity	% of Viol 7.32% 0.00% 0.00% 0.00% 2.44% 7.32% 0.00% 0.00% 4.88% 0.00% 0.00% 4.88% 4.88% 0.00%	Quantity 18 0 0 1 5 18 4 0 4 20 2 0 72 0 0 5 9 0	% of Viol 3.45% 0.00% 0.19% 0.96% 3.45% 0.77% 0.00% 0.77% 3.83% 0.38% 0.00% 13.79% 0.00% 0.00% 0.00%	Quantity 1 0 0 0 0 0 0 0 1 0 0 5 0 0 0 0 1 0	% of Viol 2.20% 0.00% 0.00% 0.66% 1.54% 0.22% 0.00% 0.44% 2.20% 0.44% 0.00% 7.71% 0.00% 0.66% 1.10% 0.00%	Quantity 1 0 0 0 0 0 0 2 0 1 8 0 1 0 1 0 0	% of Viol 2.80% 0.00% 0.00% 0.31% 1.86% 0.00% 0.93% 0.31% 4.66% 0.93% 0.00% 12.11% 0.00% 1.55% 0.00%
No Plate Out of State Plate Glare on Plate Illegible Plate Plate Obstructed Windshield Glare Driver Obstructed Car Obstructed Emergency Vehicle No DMV Match Found LASD Expired Other Total Framing of Plate Focus / Clarity of Plate Dark Interior Framing of Driver Focus / Clarity of Driver Framing of Car	2 0 0 0 0 0 0 0 0 0 0 0 0 0 0 0 0 0 0 0	% of Viol 15.38% 0.00% 0.00% 0.00% 0.00% 0.00% 0.00% 0.00% 0.00% 0.00% 0.00% 0.00% 0.00% 0.00% 3.07%	Quantity	% of Viol 7.32% 0.00% 0.00% 0.00% 2.44% 7.32% 0.00% 0.00% 4.88% 0.00% 36.59% 0.00% 4.88% 4.88% 0.00% 4.88% 0.00% 9.76%	Quantity 18 0 0 1 5 18 4 0 4 20 2 0 72 0 0 5 9 0 19	% of Viol 3.45% 0.00% 0.00% 0.19% 0.96% 3.45% 0.77% 0.00% 0.77% 3.83% 0.38% 0.00% 13.79% 0.00% 0.00% 0.00% 0.96% 1.72% 0.00% 3.64%	Quantity 1 0 0 0 0 0 0 0 1 0 0 5 0 0 0 0 1 0 2	% of Viol 2.20% 0.00% 0.00% 0.66% 1.54% 0.22% 0.00% 0.44% 2.20% 0.44% 0.00% 7.71% 0.00% 0.66% 1.10% 0.00% 2.86%	Quantity 1 0 0 0 0 0 3 0 0 0 2 0 1 8 0 0 1 0 1	% of Viol 2.80% 0.00% 0.00% 0.31% 1.86% 0.00% 0.93% 0.31% 4.66% 0.93% 0.00% 12.11% 0.00% 1.55% 0.00% 2.48%
No Plate Out of State Plate Glare on Plate Illegible Plate Plate Obstructed Windshield Glare Driver Obstructed Car Obstructed Emergency Vehicle No DMV Match Found LASD Expired Other Total Framing of Plate Focus / Clarity of Plate Dark Interior Framing of Driver Focus / Clarity of Driver Framing of Car Data Error	2 0 0 0 0 0 0 0 0 0 0 0 0 0 0 0 0 0 0 0	% of Viol 15.38% 0.00%	Quantity	% of Viol 7.32% 0.00% 0.00% 0.00% 2.44% 7.32% 0.00% 0.00% 14.63% 4.88% 0.00% 36.59% 0.00% 4.88% 4.88% 0.00% 9.76% 0.00%	Quantity 18 0 1 5 18 4 0 4 20 2 0 72 0 5 9 0 19 0	% of Viol 3.45% 0.00% 0.00% 0.19% 0.96% 3.45% 0.77% 0.00% 0.77% 3.83% 0.38% 0.00% 13.79% 0.00% 0.00% 0.96% 1.72% 0.00% 3.64% 0.00%	Quantity 1 0 0 0 0 0 0 0 1 0 0 5 0 0 0 0 1 0 2 0	% of Viol 2.20% 0.00% 0.00% 0.66% 1.54% 0.22% 0.00% 0.44% 2.20% 0.44% 0.00% 7.71% 0.00% 0.66% 1.10% 0.00% 2.86% 0.00%	Quantity 1 0 0 0 0 0 3 0 0 0 2 0 1 8 0 0 1 0 0 1 0 0 0 0 0 0 0 0 0 0 0	% of Viol 2.80% 0.00% 0.00% 0.31% 1.86% 0.00% 0.93% 0.31% 4.66% 0.93% 0.00% 12.11% 0.00% 1.55% 0.00% 2.48% 0.00%
No Plate Out of State Plate Glare on Plate Illegible Plate Plate Obstructed Windshield Glare Driver Obstructed Car Obstructed Emergency Vehicle No DMV Match Found LASD Expired Other Total Framing of Plate Focus / Clarity of Plate Dark Interior Framing of Car Data Error Exposure	2 0 0 0 0 0 0 0 0 0 0 0 0 0 0 0 0 0 0 0	% of Viol 15.38% 0.00%	Quantity	% of Viol 7.32% 0.00% 0.00% 0.00% 2.44% 7.32% 0.00% 0.00% 14.63% 4.88% 0.00% 36.59% 0.00% 4.88% 0.00% 4.88% 0.00% 0.00% 0.00% 0.00%	Quantity 18 0 0 1 5 18 4 0 4 20 2 0 72 0 5 9 0 19 0 0	% of Viol 3.45% 0.00% 0.00% 0.19% 0.96% 3.45% 0.77% 0.00% 0.77% 3.83% 0.38% 0.00% 13.79% 0.00% 0.00% 0.00% 0.96% 1.72% 0.00% 3.64% 0.00%	Quantity 1 0 0 0 0 0 0 0 0 0 5 0 0 0 0 1 0 2 0 0	% of Viol 2.20% 0.00% 0.00% 0.66% 1.54% 0.22% 0.00% 0.44% 2.20% 0.44% 0.00% 7.71% 0.00% 0.66% 1.10% 0.00% 2.86% 0.00%	Quantity 1 0 0 0 0 0 0 0 2 0 1 0 0 1 0 1 0 0 0	% of Viol 2.80% 0.00% 0.00% 0.31% 1.86% 0.93% 0.31% 4.66% 0.93% 0.00% 12.11% 0.00% 1.55% 0.00% 1.55% 0.00% 1.48%
No Plate Out of State Plate Glare on Plate Illegible Plate Plate Obstructed Windshield Glare Driver Obstructed Car Obstructed Emergency Vehicle No DMV Match Found LASD Expired Other Total Framing of Plate Focus / Clarity of Plate Dark Interior Framing of Driver Focus / Clarity of Driver Framing of Car Data Error Exposure Equipment Malfunction	2 0 0 0 0 0 0 0 0 0 0 0 0 0 0 0 0 0 0 0	% of Viol 15.38% 0.00%	Quantity	% of Viol 7.32% 0.00% 0.00% 0.00% 2.44% 0.00% 0.00% 0.00% 14.63% 4.88% 0.00% 36.59% 0.00% 4.88% 0.00% 4.88% 0.00% 0.00% 0.00% 0.00% 0.00%	Quantity 18 0 0 1 5 18 4 0 4 20 2 0 72 0 0 5 9 0 19 0 354	% of Viol 3.45% 0.00% 0.00% 0.19% 0.96% 3.45% 0.77% 0.00% 0.77% 3.83% 0.38% 0.00% 13.79% 0.00% 0.00% 0.00% 0.96% 1.72% 0.00% 0.00% 3.64% 0.00% 0.00% 67.82%	Quantity 1 0 0 0 0 0 0 0 0 0 5 0 0 0 0 0 0 0 0 0 0 0 51	% of Viol 2.20% 0.00% 0.00% 0.66% 1.54% 0.22% 0.00% 0.44% 2.20% 0.44% 0.00% 7.71% 0.00% 0.66% 1.10% 0.00% 2.86% 0.00% 77.97%	Quantity 1 0 0 0 0 0 3 0 0 0 2 0 1 8 0 0 1 0 0 0 0 0 0 0 0 0 0 0 0 0 0	% of Viol 2.80% 0.00% 0.31% 1.86% 0.00% 0.31% 4.66% 0.93% 0.00% 12.11% 0.31% 0.00% 12.55% 0.00% 1.55% 0.00% 1.48% 0.00% 1.44% 65.53%
No Plate Out of State Plate Glare on Plate Illegible Plate Plate Obstructed Windshield Glare Driver Obstructed Car Obstructed Emergency Vehicle No DMV Match Found LASD Expired Other Total Framing of Plate Focus / Clarity of Plate Dark Interior Framing of Driver Focus / Clarity of Driver Framing of Car Data Error Exposure Equipment Malfunction LASD Return	2 0 0 0 0 0 0 0 0 0 0 0 0 0 0 0 0 0 0 0	% of Viol 15.38% 0.00%	Quantity	% of Viol 7.32% 0.00% 0.00% 0.00% 2.44% 7.32% 0.00% 0.00% 14.63% 4.88% 0.00% 36.59% 0.00% 4.88% 0.00% 4.88% 0.00% 0.00% 0.00% 0.00% 0.00%	Quantity 18 0 0 1 5 18 4 0 4 20 2 0 72 0 0 5 9 0 19 0 354 1	% of Viol 3.45% 0.00% 0.00% 0.19% 0.96% 3.45% 0.77% 0.00% 0.77% 3.83% 0.38% 0.00% 13.79% 0.00% 0.00% 0.00% 0.96% 1.72% 0.00% 0.00% 3.64% 0.00% 0.00% 67.82% 0.19%	Quantity 1 0 0 0 0 0 0 0 0 0 5 0 0 0 0 0 0 0 0 0 0 0 51 0	% of Viol 2.20% 0.00% 0.00% 0.66% 1.54% 0.22% 0.00% 0.44% 2.20% 0.44% 0.00% 7.71% 0.00% 0.66% 1.10% 0.00% 2.86% 0.00% 0.00% 77.97% 0.22%	Quantity	% of Viol 2.80% 0.00% 0.31% 1.86% 0.93% 0.31% 4.66% 0.93% 0.00% 12.11% 0.31% 0.00% 1.55% 0.31% 0.00% 1.55% 0.31% 0.00% 1.55% 3.11%
No Plate Out of State Plate Glare on Plate Illegible Plate Plate Obstructed Windshield Glare Driver Obstructed Car Obstructed Emergency Vehicle No DMV Match Found LASD Expired Other Total Framing of Plate Focus / Clarity of Plate Dark Interior Framing of Driver Focus / Clarity of Driver Framing of Car Data Error Exposure Equipment Malfunction	2 0 0 0 0 0 0 0 0 0 0 0 0 0 0 0 0 0 0 0	% of Viol 15.38% 0.00%	Quantity	% of Viol 7.32% 0.00% 0.00% 0.00% 2.44% 0.00% 0.00% 0.00% 14.63% 4.88% 0.00% 36.59% 0.00% 4.88% 0.00% 4.88% 0.00% 0.00% 0.00% 0.00% 0.00%	Quantity 18 0 0 1 5 18 4 0 4 20 2 0 72 0 0 5 9 0 19 0 354	% of Viol 3.45% 0.00% 0.00% 0.19% 0.96% 3.45% 0.77% 0.00% 0.77% 3.83% 0.38% 0.00% 13.79% 0.00% 0.00% 0.00% 0.96% 1.72% 0.00% 0.00% 3.64% 0.00% 0.00% 67.82%	Quantity 1 0 0 0 0 0 0 0 0 0 5 0 0 0 0 0 0 0 0 0 0 0 51	% of Viol 2.20% 0.00% 0.00% 0.66% 1.54% 0.22% 0.00% 0.44% 2.20% 0.44% 0.00% 7.71% 0.00% 0.66% 1.10% 0.00% 2.86% 0.00% 77.97%	Quantity 1 0 0 0 0 0 3 0 0 0 2 0 1 8 0 0 1 0 0 0 0 0 0 0 0 0 0 0 0 0 0	% of Viol 2.80% 0.00% 0.31% 1.86% 0.93% 0.31% 4.66% 0.93% 0.00% 12.11% 0.31% 0.00% 1.55% 0.00% 1.55% 0.00% 1.44% 65.53%



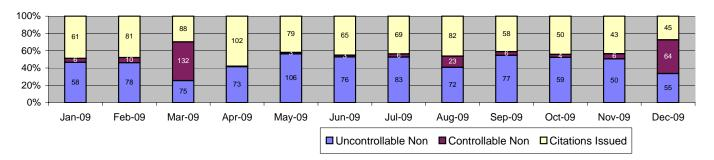
Location 1082: WB Stockwell Street @ Willowbrook Boulevard



Events	L	Dec-09	3 Mon	th Average	Year to	Date Total	Year to Da	te Average	2007	Average
Evens	Quantity	% of Events	Quantity	% of Events	Quantity	% of Events	Quantity	% of Events	Quantity	% of Events
Non Violations	0	0.0%	1	12.2%	13	10.5%	1	12.5%	1	58.2%
Violations	6	100.0%	9	87.8%	111	89.5%	9	87.5%	16	41.8%
Total Events	6	100.0%	10	100.0%	124	100.0%	10	100.0%	16	100.0%
Violations	Quantity	% of Viol	Quantity	% of Viol	Quantity	% of Viol	Quantity	% of Viol	Quantity	% of Viol
Uncont. Non-Issued Viol	2	33.3%	5	51.9%	47	42.3%	4	41.3%	10	37.6%
Cont. Non-Issued Viol	2	33.3%	3	29.6%	22	19.8%	2	22.2%	3	38.5%
Citations	2	33.3%	2	18.5%	42	37.8%	3	36.5%	4	23.9%
Vehicle Count-All Lanes	1	31,827	1	19,852	1,5	74,886	129	,777	15	2,325
Av. Violation Speed		11.33		11.77		3.12		.94		3.24
Av. Issued Speed		14.50		15.11	1	6.25	15	.15	1	3.93
Av. Violation Sec.		22.58	4	14.48	3	8.61	38	.22	3	8.39
Av. Issued Sec.		6.65	4	48.04	3	8.55	43	.07	3	3.59
Cal. Days/Enforc. Days	31	31	30	30	365	365	31	31	31	31
Daily Citation Yield	0.06	0.01	0.05	0.01	0.12	0.00	0.11	0.01	0.12	0.12
Cit /Viol. Iss. Rate		33%		19%		38%		%		23%
Controllable Iss. Rate		50%		38%		56%		%		59%
	L	Dec-09	3 Mon	th Average	Year to	Date Total	Year to Da	te Average	2007	Average
Non - Violations	Quantity	% of Events	Quantity	% of Events	Quantity	% of Events	Quantity	% of Events	Quantity	% of Events
Rear Axle Violation	0	0.00%	0	0.00%	1	0.81%	0	0.00%	0	0.00%
Gate Down - No Train	0	0.00%	0	0.00%	0	0.00%	0	0.00%	0	1.79%
Train Activation	0	0.00%	0	0.00%	0	0.00%	0	0.00%	0	0.00%
Right Turn	0	0.00%	0	0.00%	0	0.00%	0	0.00%	0	0.00%
No Violation Occurred	0	0.00%	1	12.90%	12	9.68%	1	12.50%	0	56.43%
Total Non Violations	0	0.000/	4	12 000/	12	10.400/	4	10 500/	4	EQ 210/
Total Note Violations	U	0.00%	1	12.90%	13	10.48%	1	12.50%	1	58.21%
Non - Issued	Quantity	% of Viol	Quantity	% of Viol	Quantity	% of Viol	Quantity	% of Viol	Quantity	% of Viol
Non - Issued	Quantity	% of Viol 16.67% 0.00%	Quantity	% of Viol 11.11% 0.00%	Quantity	% of Viol	Quantity	% of Viol	Quantity	% of Viol
Non - Issued No Plate	Quantity 1	% of Viol 16.67%	Quantity 1	% of Viol 11.11% 0.00% 0.00%	Quantity 12	% of Viol 10.81%	Quantity 1	% of Viol 9.52%	Quantity 2	% of Viol 12.82% 0.00% 1.71%
No Plate Out of State Plate Glare on Plate Illegible Plate	Quantity	% of Viol 16.67% 0.00% 0.00%	Quantity	% of Viol 11.11% 0.00% 0.00% 0.00%	0 0 0 0	% of Viol 10.81% 0.00% 0.00%	Quantity 1 0 0 0	% of Viol 9.52% 0.00% 0.00% 0.00%	Quantity 2 0 0 0	% of Viol 12.82% 0.00% 1.71% 0.85%
No Plate Out of State Plate Glare on Plate Illegible Plate Plate Obstructed	Quantity	% of Viol 16.67% 0.00% 0.00% 0.00%	Quantity	% of Viol 11.11% 0.00% 0.00% 0.00% 3.70%	Quantity 12 0 0 0 0 1	% of Viol 10.81% 0.00% 0.00% 0.00% 0.90%	Quantity 1 0 0 0 0 0	% of Viol 9.52% 0.00% 0.00% 0.00% 1.59%	Quantity 2 0 0 0 0 0	% of Viol 12.82% 0.00% 1.71% 0.85% 0.00%
No Plate Out of State Plate Glare on Plate Illegible Plate Plate Obstructed Windshield Glare	Quantity	% of Viol 16.67% 0.00% 0.00% 0.00% 0.00%	Quantity	% of Viol 11.11% 0.00% 0.00% 0.00% 3.70% 11.11%	Quantity 12 0 0 0 1 12	% of Viol 10.81% 0.00% 0.00% 0.00% 0.90% 10.81%	Ouantity 1 0 0 0 0 1	% of Viol 9.52% 0.00% 0.00% 0.00% 1.59% 12.70%	Quantity 2 0 0 0 0 3	% of Viol 12.82% 0.00% 1.71% 0.85% 0.00% 3.42%
No Plate Out of State Plate Glare on Plate Illegible Plate Plate Obstructed Windshield Glare Driver Obstructed	Ouantity	% of Viol 16.67% 0.00% 0.00% 0.00% 0.00% 0.00%	Quantity	% of Viol 11.11% 0.00% 0.00% 0.00% 3.70% 11.11% 3.70%	Ouantity 12 0 0 1 12 2	% of Viol 10.81% 0.00% 0.00% 0.00% 0.90% 10.81%	Ouantity 1 0 0 0 0 1 0 0	% of Viol 9.52% 0.00% 0.00% 0.00% 1.59% 12.70% 1.59%	Quantity 2 0 0 0 0 3 0	% of Viol 12.82% 0.00% 1.71% 0.85% 0.00% 3.42% 0.85%
No Plate Out of State Plate Glare on Plate Illegible Plate Plate Obstructed Windshield Glare Driver Obstructed Car Obstructed	Ouantity	% of Viol 16.67% 0.00% 0.00% 0.00% 0.00% 0.00% 0.00%	Quantity	% of Viol 11.11% 0.00% 0.00% 0.00% 3.70% 11.11% 3.70% 0.00%	Quantity 12 0 0 1 12 2 2	% of Viol 10.81% 0.00% 0.00% 0.00% 0.90% 10.81% 1.80%	Ouantity 1 0 0 0 0 1 0 0 0	% of Viol 9.52% 0.00% 0.00% 0.00% 1.59% 12.70% 1.59% 0.00%	Quantity 2 0 0 0 0 3 0 0	% of Viol 12.82% 0.00% 1.71% 0.85% 0.00% 3.42% 0.85% 0.85%
No Plate Out of State Plate Glare on Plate Illegible Plate Plate Obstructed Windshield Glare Driver Obstructed Car Obstructed Emergency Vehicle	Ouantity	% of Viol 16.67% 0.00% 0.00% 0.00% 0.00% 0.00% 0.00% 0.00%	Quantity	% of Viol 11.11% 0.00% 0.00% 0.00% 3.70% 11.11% 3.70% 0.00% 3.70%	Quantity 12 0 0 1 12 2 2 2 2	% of Viol 10.81% 0.00% 0.00% 0.00% 0.90% 10.81% 1.80% 1.80%	Quantity 1 0 0 0 0 1 0 0 0 0 0 0 0	% of Viol 9.52% 0.00% 0.00% 0.00% 1.59% 12.70% 1.59% 0.00% 3.17%	Quantity 2 0 0 0 0 3 0 0 0	% of Viol 12.82% 0.00% 1.71% 0.85% 0.00% 3.42% 0.85% 0.85% 2.56%
No Plate Out of State Plate Glare on Plate Illegible Plate Plate Obstructed Windshield Glare Driver Obstructed Car Obstructed Emergency Vehicle No DMV Match Found	Ouantity	% of Viol 16.67% 0.00% 0.00% 0.00% 0.00% 0.00% 0.00% 0.00% 16.67%	Quantity	% of Viol 11.11% 0.00% 0.00% 0.00% 3.70% 11.11% 3.70% 0.00% 3.70% 11.11%	Quantity 12 0 0 0 1 12 2 2 2 13	% of Viol 10.81% 0.00% 0.00% 0.00% 0.90% 10.81% 1.80% 1.80% 1.80%	Quantity 1 0 0 0 0 1 0 0 0 0 1	% of Viol 9.52% 0.00% 0.00% 0.00% 1.59% 12.70% 1.59% 0.00% 3.17% 7.94%	Quantity 2 0 0 0 3 0 0 3	% of Viol 12.82% 0.00% 1.71% 0.85% 0.00% 3.42% 0.85% 0.85% 2.56% 12.82%
No Plate Out of State Plate Glare on Plate Illegible Plate Plate Obstructed Windshield Glare Driver Obstructed Car Obstructed Emergency Vehicle No DMV Match Found LASD Expired	Quantity	% of Viol 16.67% 0.00% 0.00% 0.00% 0.00% 0.00% 0.00% 0.00% 16.67%	Quantity	% of Viol 11.11% 0.00% 0.00% 0.00% 3.70% 11.11% 3.70% 0.00% 3.70% 11.11% 7.41%	Quantity 12 0 0 1 12 2 2 13 2	% of Viol 10.81% 0.00% 0.00% 0.90% 10.81% 1.80% 1.80% 1.80%	Quantity 1 0 0 0 0 1 0 0 0 1 0 1 0	% of Viol 9.52% 0.00% 0.00% 0.00% 1.59% 12.70% 1.59% 0.00% 3.17% 7.94% 3.17%	Quantity 2 0 0 0 0 0 0 0 3 0 0 0 3 0 0 0	% of Viol 12.82% 0.00% 1.71% 0.85% 0.00% 3.42% 0.85% 0.85% 2.56% 12.82% 1.71%
Non - Issued No Plate Out of State Plate Glare on Plate Illegible Plate Plate Obstructed Windshield Glare Driver Obstructed Car Obstructed Emergency Vehicle No DMV Match Found LASD Expired Other	Quantity	% of Viol 16.67% 0.00% 0.00% 0.00% 0.00% 0.00% 0.00% 0.00% 0.00% 0.00% 0.00%	Quantity	% of Viol 11.11% 0.00% 0.00% 0.00% 3.70% 11.11% 3.70% 0.00% 3.70% 11.11% 7.41% 0.00%	Quantity 12 0 0 0 1 12 2 2 13 2 1	% of Viol 10.81% 0.00% 0.00% 0.90% 10.81% 1.80% 1.80% 1.80% 1.80% 1.80%	Quantity 1 0 0 0 0 1 0 0 1 0 0 1 0 0 0 0 0	% of Viol 9.52% 0.00% 0.00% 0.00% 1.59% 12.70% 1.59% 0.00% 3.17% 7.94% 3.17% 1.59%	Quantity 2 0 0 0 0 0 0 3 0 0 0 1	% of Viol 12.82% 0.00% 1.71% 0.85% 0.00% 3.42% 0.85% 0.85% 2.56% 12.82% 1.71% 0.00%
No Plate Out of State Plate Glare on Plate Illegible Plate Plate Obstructed Windshield Glare Driver Obstructed Car Obstructed Emergency Vehicle No DMV Match Found LASD Expired Other Total	Ouantity 1 0 0 0 0 0 0 0 0 0 1 0 0 2	% of Viol 16.67% 0.00% 0.00% 0.00% 0.00% 0.00% 0.00% 0.00% 0.00% 3.00% 3.33%	Quantity	% of Viol 11.11% 0.00% 0.00% 0.00% 3.70% 11.11% 3.70% 0.00% 3.70% 11.11% 7.41% 0.00% 51.85%	Quantity 12 0 0 1 12 2 2 13 2 13 2 1 47	% of Viol 10.81% 0.00% 0.00% 0.00% 0.90% 10.81% 1.80% 1.80% 1.80% 1.80% 42.34%	Quantity 1 0 0 0 0 1 0 0 1 0 0 1 0 0 4	% of Viol 9.52% 0.00% 0.00% 0.00% 1.59% 12.70% 1.59% 0.00% 3.17% 7.94% 3.17% 1.59% 41.27%	Quantity 2 0 0 0 3 0 0 3 0 1 10	% of Viol 12.82% 0.00% 1.71% 0.85% 0.00% 3.42% 0.85% 0.85% 2.56% 12.82% 1.71% 0.00% 37.61%
No Plate Out of State Plate Glare on Plate Illegible Plate Plate Obstructed Windshield Glare Driver Obstructed Car Obstructed Emergency Vehicle No DMV Match Found LASD Expired Other Total Framing of Plate	Quantity	% of Viol 16.67% 0.00% 0.00% 0.00% 0.00% 0.00% 0.00% 0.00% 0.00% 16.67%	Quantity	% of Viol 11.11% 0.00% 0.00% 0.00% 3.70% 11.11% 3.70% 11.11% 7.41% 0.00% 51.85%	Quantity 12 0 0 1 12 2 2 13 2 1 47 6	% of Viol 10.81% 0.00% 0.00% 0.00% 0.90% 10.81% 1.80% 1.80% 1.80% 1.71% 1.80% 0.90% 42.34%	Quantity 1 0 0 0 0 1 0 0 1 0 0 1 0 4	% of Viol 9.52% 0.00% 0.00% 0.00% 1.59% 12.70% 1.59% 0.00% 3.17% 7.94% 3.17% 41.27%	Quantity 2 0 0 0 3 0 0 3 0 1 10	% of Viol 12.82% 0.00% 1.71% 0.85% 0.00% 3.42% 0.85% 0.85% 2.56% 12.82% 1.71% 0.00%
No Plate Out of State Plate Glare on Plate Illegible Plate Plate Obstructed Windshield Glare Driver Obstructed Car Obstructed Emergency Vehicle No DMV Match Found LASD Expired Other Total Framing of Plate Focus / Clarity of Plate	Ouantity 1 0 0 0 0 0 0 0 0 0 1 0 0 2 1 0 0	% of Viol 16.67% 0.00% 0.00% 0.00% 0.00% 0.00% 0.00% 0.00% 0.00% 16.67% 0.00% 16.67%	Quantity	% of Viol 11.11% 0.00% 0.00% 0.00% 3.70% 11.11% 3.70% 0.00% 3.70% 11.11% 7.41% 0.00% 51.85%	Quantity 12 0 0 1 12 2 2 13 2 13 2 1 47 6 0	% of Viol 10.81% 0.00% 0.00% 0.90% 10.81% 1.80% 1.80% 1.80% 1.71% 1.80% 0.90% 42.34%	Quantity 1 0 0 0 0 1 0 0 1 0 1 0 4 0 0	% of Viol 9.52% 0.00% 0.00% 1.59% 12.70% 1.59% 0.00% 3.17% 7.94% 3.17% 41.27% 4.76% 0.00%	Quantity 2 0 0 0 3 0 0 3 0 1 10 0	% of Viol 12.82% 0.00% 1.71% 0.85% 0.00% 3.42% 0.85% 0.85% 2.56% 12.82% 1.71% 0.00% 1.71%
No Plate Out of State Plate Glare on Plate Illegible Plate Plate Obstructed Windshield Glare Driver Obstructed Car Obstructed Emergency Vehicle No DMV Match Found LASD Expired Other Total Framing of Plate Focus / Clarity of Plate Dark Interior	Quantity	% of Viol 16.67% 0.00% 0.00% 0.00% 0.00% 0.00% 0.00% 0.00% 0.00% 16.67% 0.00% 16.67% 0.00% 0.00%	Quantity	% of Viol 11.11% 0.00% 0.00% 0.00% 3.70% 11.11% 3.70% 0.00% 11.11% 7.41% 0.00% 51.85%	Quantity 12 0 0 1 12 2 2 13 2 1 47 6 0 1	% of Viol 10.81% 0.00% 0.00% 0.90% 10.81% 1.80% 1.80% 1.80% 1.71% 1.80% 0.90% 42.34%	Quantity 1 0 0 0 0 1 0 0 1 0 0 4 0 0 0 0 0 0 0	% of Viol 9.52% 0.00% 0.00% 1.59% 12.70% 1.59% 0.00% 3.17% 7.94% 3.17% 41.27% 4.76% 0.00% 0.00%	Quantity 2 0 0 0 3 0 0 3 0 1 10 0 0	% of Viol 12.82% 0.00% 1.71% 0.85% 0.00% 3.42% 0.85% 2.56% 12.82% 1.71% 0.00% 37.61%
Non - Issued No Plate Out of State Plate Glare on Plate Illegible Plate Plate Obstructed Windshield Glare Driver Obstructed Car Obstructed Emergency Vehicle No DMV Match Found LASD Expired Other Total Framing of Plate Focus / Clarity of Plate Dark Interior Framing of Driver	Quantity 1 0 0 0 0 0 0 0 0 0 1 0 2 1 0 0 0 0 0 0 0 0	% of Viol 16.67% 0.00% 0.00% 0.00% 0.00% 0.00% 0.00% 0.00% 16.67% 0.00% 16.67% 0.00% 0.00% 0.00%	Quantity 1 0 0 0 0 0 1 0 1 1 0 5 1 0 0 0 0 0 0	% of Viol 11.11% 0.00% 0.00% 0.00% 3.70% 11.11% 3.70% 0.00% 3.70% 11.11% 7.41% 0.00% 51.85% 7.41% 0.00% 0.00% 3.70%	Quantity 12 0 0 0 1 12 2 2 13 2 13 2 47 6 0 1 2	% of Viol 10.81% 0.00% 0.00% 0.90% 10.81% 1.80% 1.80% 1.80% 1.80% 42.34% 5.41% 0.00% 0.90% 1.80%	Quantity 1 0 0 0 0 1 0 0 1 0 0 4 0 0 0 0 0 0 0 0 0 0	% of Viol 9.52% 0.00% 0.00% 1.59% 12.70% 1.59% 0.00% 3.17% 7.94% 3.17% 4.76% 0.00% 0.00% 3.17%	Quantity 2 0 0 0 0 0 0 3 0 0 0 1 10 0 0 0 0 0 0 0	% of Viol 12.82% 0.00% 1.71% 0.85% 0.00% 3.42% 0.85% 0.85% 0.85% 0.85% 2.56% 12.82% 1.71% 0.00% 37.61% 0.00% 1.71%
Non - Issued No Plate Out of State Plate Glare on Plate Illegible Plate Plate Obstructed Windshield Glare Driver Obstructed Car Obstructed Emergency Vehicle No DMV Match Found LASD Expired Other Total Framing of Plate Focus / Clarity of Plate Dark Interior Framing of Driver Focus / Clarity of Driver	Quantity	% of Viol 16.67% 0.00% 0.00% 0.00% 0.00% 0.00% 0.00% 0.00% 16.67% 0.00% 16.67% 0.00% 0.00% 0.00% 0.00%	Quantity	% of Viol 11.11% 0.00% 0.00% 0.00% 3.70% 11.11% 3.70% 0.00% 3.70% 11.11% 7.41% 0.00% 51.85% 7.41% 0.00% 0.00% 3.70% 0.00%	Quantity 12 0 0 1 12 2 2 13 2 13 2 1 47 6 0 1 2 0	% of Viol 10.81% 0.00% 0.00% 0.90% 10.81% 1.80% 1.80% 1.80% 1.80% 1.80% 0.90% 42.34% 5.41% 0.00% 0.90% 1.80%	Quantity 1 0 0 0 0 0 0 1 0 0 1 0 0 4 0 0 0 0 0 0 0 0 0	% of Viol 9.52% 0.00% 0.00% 1.59% 12.70% 1.59% 0.00% 3.17% 7.94% 3.17% 1.59% 41.27% 4.76% 0.00% 0.00% 3.17%	Quantity 2 0 0 0 0 0 0 3 0 0 0 1 10 0 0 0 0 0 0 0	% of Viol 12.82% 0.00% 1.71% 0.85% 0.00% 3.42% 0.85% 0.85% 2.56% 12.82% 1.71% 0.00% 37.61% 0.00% 1.71% 0.00%
Non - Issued No Plate Out of State Plate Glare on Plate Illegible Plate Plate Obstructed Windshield Glare Driver Obstructed Car Obstructed Emergency Vehicle No DMV Match Found LASD Expired Other Total Framing of Plate Focus / Clarity of Plate Dark Interior Framing of Driver Focus / Clarity of Driver Frous / Clarity of Driver Framing of Car	Quantity 1 0 0 0 0 0 0 0 0 0 1 0 2 1 0 0 0 0 0 0 0 0 1	% of Viol 16.67% 0.00% 0.00% 0.00% 0.00% 0.00% 0.00% 16.67% 0.00% 16.67% 0.00% 0.00% 16.67% 0.00% 16.67%	Quantity	% of Viol 11.11% 0.00% 0.00% 0.00% 3.70% 11.11% 3.70% 0.00% 3.70% 11.11% 7.41% 0.00% 51.85% 7.41% 0.00% 0.00% 3.70% 0.00% 7.41%	Quantity 12 0 0 1 12 2 2 13 2 13 2 1 47 6 0 1 2 0 10	% of Viol 10.81% 0.00% 0.00% 0.90% 11.81% 1.80% 1.80% 1.80% 1.80% 0.90% 42.34% 5.41% 0.00% 0.90% 1.80% 0.90%	Quantity 1 0 0 0 0 0 0 1 0 0 4 0 0 0 0 0 0 0 0 0 1	% of Viol 9.52% 0.00% 0.00% 1.59% 12.70% 1.59% 0.00% 3.17% 7.94% 3.17% 1.59% 41.27% 4.76% 0.00% 0.00% 3.17%	Quantity 2 0 0 0 0 0 3 0 0 0 1 10 0 0 0 0 2	% of Viol 12.82% 0.00% 1.71% 0.85% 0.00% 3.42% 0.85% 0.85% 2.56% 12.82% 1.71% 0.00% 37.61% 0.00% 1.71% 0.00% 1.71% 0.85% 12.82%
Non - Issued No Plate Out of State Plate Glare on Plate Illegible Plate Plate Obstructed Windshield Glare Driver Obstructed Car Obstructed Emergency Vehicle No DMV Match Found LASD Expired Other Total Framing of Plate Focus / Clarity of Plate Dark Interior Framing of Driver Focus / Clarity of Driver Framing of Car Data Error	Quantity	% of Viol 16.67% 0.00% 0.00% 0.00% 0.00% 0.00% 0.00% 0.00% 16.67% 0.00% 16.67% 0.00% 0.00% 0.00% 0.00% 0.00% 0.00%	Quantity	% of Viol 11.11% 0.00% 0.00% 0.00% 3.70% 11.11% 3.70% 0.00% 3.70% 11.11% 7.41% 0.00% 51.85% 7.41% 0.00% 0.00% 3.70% 0.00%	Quantity 12 0 0 1 12 2 2 13 2 13 2 1 47 6 0 1 2 0 10 0	% of Viol 10.81% 0.00% 0.00% 0.90% 11.81% 1.80% 1.80% 1.80% 1.80% 0.90% 42.34% 5.41% 0.00% 0.90% 1.80% 0.90%	Quantity 1 0 0 0 0 1 0 0 1 0 0 4 0 0 0 0 0 0 1 0 0 0 1 0	% of Viol 9.52% 0.00% 0.00% 1.59% 12.70% 1.59% 0.00% 3.17% 7.94% 3.17% 1.59% 41.27% 4.76% 0.00% 0.00% 3.17% 0.00%	Quantity 2 0 0 0 0 0 3 0 0 0 1 10 0 0 0 0 2 0 0	% of Viol 12.82% 0.00% 1.71% 0.85% 0.00% 3.42% 0.85% 0.85% 2.56% 12.82% 1.71% 0.00% 37.61% 0.00% 1.71% 0.00% 1.71% 0.85% 12.82% 0.00%
Non - Issued No Plate Out of State Plate Glare on Plate Illegible Plate Plate Obstructed Windshield Glare Driver Obstructed Car Obstructed Emergency Vehicle No DMV Match Found LASD Expired Other Total Framing of Plate Focus / Clarity of Plate Dark Interior Framing of Car Data Error Exposure	Quantity	% of Viol 16.67% 0.00% 0.00% 0.00% 0.00% 0.00% 0.00% 0.00% 16.67% 0.00% 0.00% 0.00% 0.00% 0.00% 0.00% 0.00% 0.00% 0.00% 0.00%	Quantity	% of Viol 11.11% 0.00% 0.00% 3.70% 11.11% 3.70% 0.00% 3.70% 11.11% 7.41% 0.00% 51.85% 7.41% 0.00% 3.70% 0.00% 7.41% 0.00% 0.00%	Quantity 12 0 0 1 12 2 2 13 2 13 2 1 47 6 0 1 2 0 10 0 0	% of Viol 10.81% 0.00% 0.00% 0.90% 11.81% 1.80% 1.80% 1.80% 1.80% 1.80% 0.90% 42.34% 5.41% 0.00% 0.90% 1.80% 0.00% 0.00%	Quantity 1 0 0 0 0 1 0 0 1 0 0 4 0 0 0 0 0 0 1 0 0 0 0 0	% of Viol 9.52% 0.00% 0.00% 1.59% 12.70% 1.59% 0.00% 3.17% 7.94% 3.17% 1.59% 41.27% 4.76% 0.00% 0.00% 3.17% 0.00%	Quantity 2 0 0 0 0 0 0 0 1 10 0 0 0 0 0 0 0 0 0 0 0 0 0 0	% of Viol 12.82% 0.00% 1.71% 0.85% 0.00% 3.42% 0.85% 0.85% 2.56% 12.82% 1.71% 0.00% 37.61% 0.00% 1.71% 0.85% 12.82% 0.00% 0.85%
Non - Issued No Plate Out of State Plate Glare on Plate Illegible Plate Plate Obstructed Windshield Glare Driver Obstructed Emergency Vehicle No DMV Match Found LASD Expired Other Total Framing of Plate Focus / Clarity of Plate Dark Interior Framing of Car Data Error Exposure Equipment Malfunction	Quantity	% of Viol 16.67% 0.00% 0.00% 0.00% 0.00% 0.00% 0.00% 0.00% 16.67% 0.00% 0.00% 0.00% 0.00% 0.00% 0.00% 0.00% 0.00%	Quantity	% of Viol 11.11% 0.00% 0.00% 3.70% 11.11% 3.70% 0.00% 3.70% 11.11% 7.41% 0.00% 51.85% 7.41% 0.00% 3.70% 0.00% 3.70% 0.00% 3.70%	Quantity 12 0 0 1 12 2 2 13 2 13 2 1 47 6 0 1 2 0 10 0 1	% of Viol 10.81% 0.00% 0.00% 0.90% 11.80% 1.80% 1.80% 1.80% 1.80% 1.80% 1.80% 0.90% 42.34% 5.41% 0.00% 0.90% 1.80% 0.00% 0.00% 0.00% 0.00%	Quantity 1 0 0 0 0 1 0 0 1 0 0 4 0 0 0 0 0 0 0 0 0 0 0 0 0 0	% of Viol 9.52% 0.00% 0.00% 1.59% 12.70% 1.59% 0.00% 3.17% 7.94% 3.17% 1.59% 41.27% 4.76% 0.00% 0.00% 3.17% 0.00% 0.00% 1.59%	Quantity 2 0 0 0 0 0 0 0 1 10 0 0 0 0 0 0 0 0 0 0 0 0 0 0	% of Viol 12.82% 0.00% 1.71% 0.85% 0.00% 3.42% 0.85% 0.85% 2.56% 12.82% 1.71% 0.00% 37.61% 0.00% 1.71% 0.00% 1.71% 0.85% 12.82% 0.00%
Non - Issued No Plate Out of State Plate Glare on Plate Illegible Plate Plate Obstructed Windshield Glare Driver Obstructed Car Obstructed Emergency Vehicle No DMV Match Found LASD Expired Other Total Framing of Plate Focus / Clarity of Plate Dark Interior Framing of Car Data Error Exposure	Quantity	% of Viol 16.67% 0.00% 0.00% 0.00% 0.00% 0.00% 0.00% 0.00% 16.67% 0.00% 0.00% 0.00% 0.00% 0.00% 0.00% 0.00% 0.00% 0.00% 0.00%	Quantity	% of Viol 11.11% 0.00% 0.00% 3.70% 11.11% 3.70% 0.00% 3.70% 11.11% 7.41% 0.00% 51.85% 7.41% 0.00% 3.70% 0.00% 7.41% 0.00% 0.00%	Quantity 12 0 0 1 12 2 2 13 2 13 2 1 47 6 0 1 2 0 10 0 0	% of Viol 10.81% 0.00% 0.00% 0.90% 11.81% 1.80% 1.80% 1.80% 1.80% 1.80% 0.90% 42.34% 5.41% 0.00% 0.90% 1.80% 0.00% 0.00%	Quantity 1 0 0 0 0 1 0 0 1 0 0 4 0 0 0 0 0 0 1 0 0 0 0 0	% of Viol 9.52% 0.00% 0.00% 1.59% 12.70% 1.59% 0.00% 3.17% 7.94% 3.17% 1.59% 41.27% 4.76% 0.00% 0.00% 3.17% 0.00%	Quantity 2 0 0 0 0 0 0 0 1 10 0 0 0 0 0 0 0 0 0 0 0 0 0 0	% of Viol 12.82% 0.00% 1.71% 0.85% 0.00% 3.42% 0.85% 2.56% 12.82% 1.71% 0.00% 37.61% 0.00% 1.71% 0.00% 1.71% 0.00% 1.71% 0.85% 12.82% 0.00% 0.85%



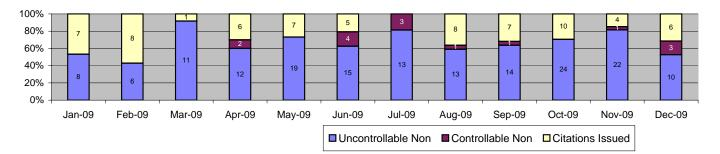
Location 2003: EB Washington Boulevard @ Los Angeles Street



Evente	L	Dec-09	3 Mon	th Average	Year to	Date Total	Year to Da	ite Average	2008	Average
Events	Quantity	% of Events	Quantity	% of Events	Quantity	% of Events	Quantity	% of Events	Quantity	% of Events
Non Violations	886	84.4%	789	83.8%	11,219	85.2%	903	84.6%	1,163	82.5%
Violations	164	15.6%	118	16.2%	1,949	14.8%	164	15.4%	184	17.5%
Total Events	1050	100.0%	906	100.0%	13,168	100.0%	1,066	100.0%	1,346	100.0%
Violations	Quantity	% of Viol	Quantity	% of Viol	Quantity	% of Viol	Quantity	% of Viol	Quantity	% of Viol
Uncont. Non-Issued Viol	55	33.5%	62	52.7%	862	44.2%	67	41.2%	107	31.5%
Cont. Non-Issued Viol	64	39.0%	5	4.5%	264	13.5%	31	19.1%	17	45.9%
Citations	45	27.4%	50	42.8%	823	42.2%	65	39.7%	60	22.6%
Vehicle Count-All Lanes	3	1,808	2	8,768	40	6,405	33.	,070	64.	
Av. Violation Speed		17.79		18.07		7.69	,	.66		7.30
Av. Issued Speed		17.62		17.85		7.82		7.76		7.24
Av. Violation Sec.		29.84		12.57		6.86		5.59		0.98
Av. Issued Sec.		2.10		4.92		4.59		.65		1.23
Cal. Days/Enforc. Days	31	31	30	30	365	365	31	31	31	31
Daily Citation Yield	1.45	0.01	1.66	0.01	2.25	0.00	2.13	0.01	1.97	1.97
Cit /Viol. Iss. Rate		27%		43%		12%		%		33%
Controllable Iss. Rate		41%		90%		76%		%		18%
		Dec-09		th Average		Date Total		ite Average		Average
Non - Violations	Quantity	% of Events	Quantity	% of Events	Quantity	% of Events	Quantity	% of Events	Quantity	% of Events
Rear Axle Violation	0	0.00%	2	0.18%	26	0.20%	2	0.15%	5	0.20%
Gate Down - No Train	0	0.00%	0	0.00%	0	0.00%	0	0.00%	0	0.00%
Train Activation	6	0.57%	4	0.48%	55	0.42%	5	0.50%	5	0.05%
Right Turn	0	0.00%	0	0.00%	0	0.00%	0	0.00%	0	0.00%
No Violation Occurred	880	83.81%	783	86.36%	11138	84.58%	896	84.01%	1153	82.26%
Total Non Violations	886	84.38%	789	87.02%	11219	85.20%	903	84.65%	1163	82.50%
Non - Issued	Quantity	% of Viol	Quantity	% of Viol	Quantity	% of Viol	Quantity	% of Viol	Quantity	% of Viol
No Plate	5	3.05%	12	9.92%	157	8.06%	12	7.24%	20	9.07%
Out of State Plate	1	0.61%	1	0.85%	19	0.97%	1	0.79%	2	0.79%
Glare on Plate										0.57%
Illegible Plate	2	1.22%	0	0.28%	7	0.36%	1	0.35%	0	
ilieqible Piale	2 4	1.22% 2.44%	0	0.28% 1.13%	7	0.36% 0.51%	1	0.35% 0.70%	0	0.48%
Plate Obstructed										
•	4	2.44%	1	1.13%	10	0.51%	1	0.70%	0	0.48%
Plate Obstructed	4 4	2.44% 2.44%	1 4	1.13% 3.12%	10 67	0.51% 3.44%	1 6	0.70% 3.66%	0 11	0.48% 3.26%
Plate Obstructed Windshield Glare	4 4 7	2.44% 2.44% 4.27%	1 4 16	1.13% 3.12% 13.88%	10 67 190	0.51% 3.44% 9.75%	1 6 16	0.70% 3.66% 9.60%	0 11 23	0.48% 3.26% 3.96%
Plate Obstructed Windshield Glare Driver Obstructed	4 4 7 4	2.44% 2.44% 4.27% 2.44%	1 4 16 3	1.13% 3.12% 13.88% 2.83%	10 67 190 43	0.51% 3.44% 9.75% 2.21%	1 6 16 3	0.70% 3.66% 9.60% 2.09%	0 11 23 6	0.48% 3.26% 3.96% 0.66%
Plate Obstructed Windshield Glare Driver Obstructed Car Obstructed	4 4 7 4 7	2.44% 2.44% 4.27% 2.44% 4.27%	1 4 16 3 9	1.13% 3.12% 13.88% 2.83% 7.93%	10 67 190 43 147	0.51% 3.44% 9.75% 2.21% 7.54%	1 6 16 3 11	0.70% 3.66% 9.60% 2.09% 6.54%	0 11 23 6 17	0.48% 3.26% 3.96% 0.66% 4.14%
Plate Obstructed Windshield Glare Driver Obstructed Car Obstructed Emergency Vehicle	4 4 7 4 7 7	2.44% 2.44% 4.27% 2.44% 4.27% 4.27%	1 4 16 3 9 1 11 4	1.13% 3.12% 13.88% 2.83% 7.93% 0.57%	10 67 190 43 147 31	0.51% 3.44% 9.75% 2.21% 7.54% 1.59%	1 6 16 3 11 2	0.70% 3.66% 9.60% 2.09% 6.54% 1.22%	0 11 23 6 17 3	0.48% 3.26% 3.96% 0.66% 4.14% 0.75%
Plate Obstructed Windshield Glare Driver Obstructed Car Obstructed Emergency Vehicle No DMV Match Found LASD Expired Other	4 4 7 4 7 7 7 14 0	2.44% 2.44% 4.27% 2.44% 4.27% 4.27% 4.27% 8.54% 0.00%	1 4 16 3 9 1	1.13% 3.12% 13.88% 2.83% 7.93% 0.57% 9.07% 3.12% 0.00%	10 67 190 43 147 31 175	0.51% 3.44% 9.75% 2.21% 7.54% 1.59% 8.98% 0.82% 0.00%	1 6 16 3 11 2 13	0.70% 3.66% 9.60% 2.09% 6.54% 1.22% 7.85% 1.13% 0.00%	0 11 23 6 17 3 15	0.48% 3.26% 3.96% 0.66% 4.14% 0.75% 6.60% 1.01% 0.22%
Plate Obstructed Windshield Glare Driver Obstructed Car Obstructed Emergency Vehicle No DMV Match Found LASD Expired	4 4 7 4 7 7 7 14 0	2.44% 2.44% 4.27% 2.44% 4.27% 4.27% 8.54% 0.00%	1 4 16 3 9 1 11 4	1.13% 3.12% 13.88% 2.83% 7.93% 0.57% 9.07% 3.12%	10 67 190 43 147 31 175	0.51% 3.44% 9.75% 2.21% 7.54% 1.59% 8.98% 0.82%	1 6 16 3 11 2 13	0.70% 3.66% 9.60% 2.09% 6.54% 1.22% 7.85% 1.13%	0 11 23 6 17 3 15	0.48% 3.26% 3.96% 0.66% 4.14% 0.75% 6.60% 1.01%
Plate Obstructed Windshield Glare Driver Obstructed Car Obstructed Emergency Vehicle No DMV Match Found LASD Expired Other	4 4 7 4 7 7 7 14 0	2.44% 2.44% 4.27% 2.44% 4.27% 4.27% 4.27% 8.54% 0.00%	1 4 16 3 9 1 11 4	1.13% 3.12% 13.88% 2.83% 7.93% 0.57% 9.07% 3.12% 0.00%	10 67 190 43 147 31 175 16 0	0.51% 3.44% 9.75% 2.21% 7.54% 1.59% 8.98% 0.82% 0.00%	1 6 16 3 11 2 13 2	0.70% 3.66% 9.60% 2.09% 6.54% 1.22% 7.85% 1.13% 0.00%	0 11 23 6 17 3 15 10	0.48% 3.26% 3.96% 0.66% 4.14% 0.75% 6.60% 1.01% 0.22%
Plate Obstructed Windshield Glare Driver Obstructed Car Obstructed Emergency Vehicle No DMV Match Found LASD Expired Other Total	4 4 7 4 7 7 7 14 0 0 55	2.44% 2.44% 4.27% 2.44% 4.27% 4.27% 8.54% 0.00% 33.54%	1 4 16 3 9 1 11 4 0 62	1.13% 3.12% 13.88% 2.83% 7.93% 0.57% 9.07% 3.12% 0.00% 52.69%	10 67 190 43 147 31 175 16 0	0.51% 3.44% 9.75% 2.21% 7.54% 1.59% 8.98% 0.82% 0.00% 44.23%	1 6 16 3 11 2 13 2 0 67	0.70% 3.66% 9.60% 2.09% 6.54% 1.22% 7.85% 1.13% 0.00% 41.19%	0 11 23 6 17 3 15 10 0	0.48% 3.26% 3.96% 0.66% 4.14% 0.75% 6.60% 1.01% 0.22% 31.51%
Plate Obstructed Windshield Glare Driver Obstructed Car Obstructed Emergency Vehicle No DMV Match Found LASD Expired Other Total Framing of Plate Focus / Clarity of Plate Dark Interior	4 4 7 4 7 7 7 14 0 0 55	2.44% 2.44% 4.27% 2.44% 4.27% 4.27% 8.54% 0.00% 0.00% 33.54%	1 4 16 3 9 1 11 4 0 62 1	1.13% 3.12% 13.88% 2.83% 7.93% 0.57% 9.07% 3.12% 0.00% 52.69% 1.13% 0.57% 0.57%	10 67 190 43 147 31 175 16 0 862	0.51% 3.44% 9.75% 2.21% 7.54% 1.59% 8.98% 0.82% 0.00% 44.23%	1 6 16 3 11 2 13 2 0 67	0.70% 3.66% 9.60% 2.09% 6.54% 1.22% 7.85% 1.13% 0.00% 41.19%	0 11 23 6 17 3 15 10 0 107	0.48% 3.26% 3.96% 0.66% 4.14% 0.75% 6.60% 1.01% 0.22% 31.51% 0.92% 4.80% 0.88%
Plate Obstructed Windshield Glare Driver Obstructed Car Obstructed Emergency Vehicle No DMV Match Found LASD Expired Other Total Framing of Plate Focus / Clarity of Plate	4 4 7 4 7 7 7 14 0 0 55	2.44% 2.44% 4.27% 2.44% 4.27% 4.27% 8.54% 0.00% 0.00% 33.54% 1.83% 0.00%	1 4 16 3 9 1 11 4 0 62 1 1 1	1.13% 3.12% 13.88% 2.83% 7.93% 0.57% 9.07% 3.12% 0.00% 52.69% 1.13% 0.57%	10 67 190 43 147 31 175 16 0 862	0.51% 3.44% 9.75% 2.21% 7.54% 1.59% 8.98% 0.82% 0.00% 44.23%	1 6 16 3 11 2 13 2 0 67	0.70% 3.66% 9.60% 2.09% 6.54% 1.22% 7.85% 1.13% 0.00% 41.19%	0 11 23 6 17 3 15 10 0 107	0.48% 3.26% 3.96% 0.66% 4.14% 0.75% 6.60% 1.01% 0.22% 31.51% 0.92% 4.80%
Plate Obstructed Windshield Glare Driver Obstructed Car Obstructed Emergency Vehicle No DMV Match Found LASD Expired Other Total Framing of Plate Focus / Clarity of Plate Dark Interior	4 4 7 4 7 7 7 14 0 0 55	2.44% 2.44% 4.27% 2.44% 4.27% 4.27% 8.54% 0.00% 33.54% 1.83% 0.00% 3.05%	1 4 16 3 9 1 11 4 0 62	1.13% 3.12% 13.88% 2.83% 7.93% 0.57% 9.07% 3.12% 0.00% 52.69% 1.13% 0.57% 0.57% 0.57% 0.00%	10 67 190 43 147 31 175 16 0 862 30 8	0.51% 3.44% 9.75% 2.21% 7.54% 1.59% 8.98% 0.82% 0.00% 44.23% 1.54% 0.41%	1 6 16 3 11 2 13 2 0 67	0.70% 3.66% 9.60% 2.09% 6.54% 1.22% 7.85% 1.13% 0.00% 41.19% 1.31% 0.44% 0.61% 0.17% 0.09%	0 11 23 6 17 3 15 10 0 107	0.48% 3.26% 3.96% 0.66% 4.14% 0.75% 6.60% 1.01% 0.22% 31.51% 0.92% 4.80% 0.88%
Plate Obstructed Windshield Glare Driver Obstructed Car Obstructed Emergency Vehicle No DMV Match Found LASD Expired Other Total Framing of Plate Focus / Clarity of Plate Dark Interior Framing of Driver	4 4 7 4 7 7 7 14 0 0 55 3 0 5 5	2.44% 2.44% 4.27% 2.44% 4.27% 4.27% 4.27% 8.54% 0.00% 0.00% 33.54% 1.83% 0.00% 3.05% 0.00% 0.61% 0.00%	1 4 16 3 9 1 11 4 0 62	1.13% 3.12% 13.88% 2.83% 7.93% 0.57% 9.07% 3.12% 0.00% 52.69% 1.13% 0.57% 0.57% 0.57% 0.00% 0.00%	10 67 190 43 147 31 175 16 0 862 30 8 8	0.51% 3.44% 9.75% 2.21% 7.54% 1.59% 8.98% 0.82% 0.00% 44.23% 1.54% 0.41% 0.41% 0.15% 0.05% 0.36%	1 6 16 3 11 2 13 2 0 67 2 1 1	0.70% 3.66% 9.60% 2.09% 6.54% 1.22% 7.85% 1.13% 0.00% 41.19% 1.31% 0.44% 0.61% 0.17% 0.09% 0.17%	0 11 23 6 17 3 15 10 0 107	0.48% 3.26% 3.96% 0.66% 4.14% 0.75% 6.60% 1.01% 0.22% 31.51% 0.92% 4.80% 0.88% 0.00%
Plate Obstructed Windshield Glare Driver Obstructed Car Obstructed Emergency Vehicle No DMV Match Found LASD Expired Other Total Framing of Plate Focus / Clarity of Plate Dark Interior Framing of Driver Focus / Clarity of Driver	4 4 7 4 7 7 7 14 0 0 55 3 0 5 0 1	2.44% 2.44% 4.27% 2.44% 4.27% 4.27% 4.27% 8.54% 0.00% 0.00% 33.54% 1.83% 0.00% 3.05% 0.00% 0.61%	1 4 16 3 9 1 11 4 0 62 1 1 1	1.13% 3.12% 13.88% 2.83% 7.93% 0.57% 9.07% 3.12% 0.00% 52.69% 1.13% 0.57% 0.57% 0.57% 0.00%	10 67 190 43 147 31 175 16 0 862 30 8 8	0.51% 3.44% 9.75% 2.21% 7.54% 1.59% 8.98% 0.82% 0.00% 44.23% 1.54% 0.41% 0.41% 0.15% 0.05%	1 6 16 3 11 2 13 2 0 67 2 1 1 0 0	0.70% 3.66% 9.60% 2.09% 6.54% 1.22% 7.85% 1.13% 0.00% 41.19% 1.31% 0.44% 0.61% 0.17% 0.09%	0 11 23 6 17 3 15 10 0 107 5 4 1	0.48% 3.26% 3.96% 0.66% 4.14% 0.75% 6.60% 1.01% 0.22% 31.51% 0.92% 4.80% 0.88% 0.00% 0.75%
Plate Obstructed Windshield Glare Driver Obstructed Car Obstructed Emergency Vehicle No DMV Match Found LASD Expired Other Total Framing of Plate Focus / Clarity of Plate Dark Interior Framing of Driver Focus / Clarity of Driver Framing of Car	4 4 7 4 7 7 14 0 0 55 3 0 5 0 1 0 0 1	2.44% 2.44% 4.27% 2.44% 4.27% 4.27% 8.54% 0.00% 0.00% 33.54% 1.83% 0.00% 3.05% 0.00% 0.61%	1 4 16 3 9 1 11 4 0 62 1 1 1 1 0	1.13% 3.12% 13.88% 2.83% 7.93% 0.57% 9.07% 3.12% 0.00% 52.69% 1.13% 0.57% 0.57% 0.057% 0.00% 0.28% 0.57%	10 67 190 43 147 31 175 16 0 862 30 8 8 8 7	0.51% 3.44% 9.75% 2.21% 7.54% 1.59% 8.98% 0.82% 0.00% 44.23% 1.54% 0.41% 0.41% 0.15% 0.05% 0.36% 0.05%	1 6 16 3 11 2 13 2 0 67 2 1 1 0 0 0 0 0 1 1	0.70% 3.66% 9.60% 2.09% 6.54% 1.22% 7.85% 1.13% 0.00% 41.19% 1.31% 0.44% 0.61% 0.17% 0.09% 0.17%	0 11 23 6 17 3 15 10 0 107 5 4 1 0 0	0.48% 3.26% 3.96% 0.66% 4.14% 0.75% 6.60% 1.01% 0.22% 31.51% 0.92% 4.80% 0.88% 0.00% 0.75% 0.66%
Plate Obstructed Windshield Glare Driver Obstructed Car Obstructed Emergency Vehicle No DMV Match Found LASD Expired Other Total Framing of Plate Focus / Clarity of Plate Dark Interior Framing of Driver Focus / Clarity of Driver Framing of Car Data Error Exposure Equipment Malfunction	4 4 7 4 7 7 14 0 0 55 3 0 5 0 1 0 0 1 54	2.44% 2.44% 4.27% 2.44% 4.27% 4.27% 8.54% 0.00% 0.00% 33.54% 1.83% 0.00% 0.00% 0.61% 0.00% 0.61% 32.93%	1 4 16 3 9 1 11 4 0 0 62 1 1 1 0 0 0 0 1 1 1 1	1.13% 3.12% 13.88% 2.83% 7.93% 0.57% 9.07% 3.12% 0.00% 52.69% 1.13% 0.57% 0.57% 0.057% 0.00% 0.28% 0.57% 0.85%	10 67 190 43 147 31 175 16 0 862 30 8 8 3	0.51% 3.44% 9.75% 2.21% 7.54% 1.59% 8.98% 0.82% 0.00% 44.23% 1.54% 0.41% 0.41% 0.15% 0.05% 0.36% 0.05% 0.31%	1 6 16 3 11 2 13 2 0 67 2 1 1 0 0 0 0 0 1 26	0.70% 3.66% 9.60% 2.09% 6.54% 1.22% 7.85% 1.13% 0.00% 41.19% 1.31% 0.44% 0.61% 0.17% 0.09% 0.17% 0.09% 0.35% 15.79%	0 11 23 6 17 3 15 10 0 107 5 4 1 0 0 1 0	0.48% 3.26% 3.96% 0.66% 4.14% 0.75% 6.60% 1.01% 0.22% 31.51% 0.92% 4.80% 0.88% 0.00% 0.75% 0.66% 0.31% 0.70% 23.90%
Plate Obstructed Windshield Glare Driver Obstructed Car Obstructed Emergency Vehicle No DMV Match Found LASD Expired Other Total Framing of Plate Focus / Clarity of Plate Dark Interior Framing of Driver Focus / Clarity of Driver Framing of Car Data Error Exposure Equipment Malfunction LASD Return	4 4 7 7 4 7 7 14 0 0 55 3 0 5 0 1 0 0 1 54 0	2.44% 2.44% 4.27% 2.44% 4.27% 4.27% 8.54% 0.00% 0.00% 33.54% 1.83% 0.00% 0.61% 0.00% 0.61% 32.93% 0.00%	1 4 16 3 9 1 11 4 0 62 1 1 1 0 0 0 0 1 1 1 0 0	1.13% 3.12% 13.88% 2.83% 7.93% 0.57% 9.07% 3.12% 0.00% 52.69% 1.13% 0.57% 0.57% 0.057% 0.00% 0.28% 0.57% 0.85% 0.85%	10 67 190 43 147 31 175 16 0 862 30 8 8 8 3 1 7 1 6 199	0.51% 3.44% 9.75% 2.21% 7.54% 1.59% 8.98% 0.82% 0.00% 44.23% 1.54% 0.41% 0.41% 0.15% 0.05% 0.36% 0.05% 0.31% 10.21% 0.05%	1 6 16 3 11 2 13 2 0 67 2 1 1 0 0 0 0 0 1 26 0 0	0.70% 3.66% 9.60% 2.09% 6.54% 1.22% 7.85% 1.13% 0.00% 41.19% 1.31% 0.44% 0.61% 0.17% 0.09% 0.17% 0.09% 0.35% 15.79% 0.09%	0 11 23 6 17 3 15 10 0 107 5 4 1 0 0 0 1 1 0 0	0.48% 3.26% 3.96% 0.66% 4.14% 0.75% 6.60% 1.01% 0.22% 31.51% 0.92% 4.80% 0.88% 0.00% 0.75% 0.66% 0.31% 0.70% 23.90% 6.21%
Plate Obstructed Windshield Glare Driver Obstructed Car Obstructed Emergency Vehicle No DMV Match Found LASD Expired Other Total Framing of Plate Focus / Clarity of Plate Dark Interior Framing of Driver Focus / Clarity of Driver Framing of Car Data Error Exposure Equipment Malfunction	4 4 7 4 7 7 14 0 0 55 3 0 5 0 1 0 0 1 54	2.44% 2.44% 4.27% 2.44% 4.27% 4.27% 8.54% 0.00% 0.00% 33.54% 1.83% 0.00% 0.00% 0.61% 0.00% 0.61% 32.93%	1 4 16 3 9 1 11 4 0 0 62 1 1 1 0 0 0 0 1 1 1 1	1.13% 3.12% 13.88% 2.83% 7.93% 0.57% 9.07% 3.12% 0.00% 52.69% 1.13% 0.57% 0.57% 0.057% 0.00% 0.28% 0.57% 0.85%	10 67 190 43 147 31 175 16 0 862 30 8 8 8 3 1 7	0.51% 3.44% 9.75% 2.21% 7.54% 1.59% 8.98% 0.82% 0.00% 44.23% 1.54% 0.41% 0.41% 0.15% 0.05% 0.36% 0.05% 0.31%	1 6 16 3 11 2 13 2 0 67 2 1 1 0 0 0 0 0 1 26	0.70% 3.66% 9.60% 2.09% 6.54% 1.22% 7.85% 1.13% 0.00% 41.19% 1.31% 0.44% 0.61% 0.17% 0.09% 0.17% 0.09% 0.35% 15.79%	0 11 23 6 17 3 15 10 0 107 5 4 1 0 0 1 0	0.48% 3.26% 3.96% 0.66% 4.14% 0.75% 6.60% 1.01% 0.22% 31.51% 0.92% 4.80% 0.88% 0.00% 0.75% 0.66% 0.31% 0.70% 23.90%



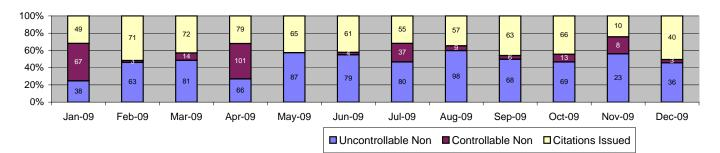
Location 2008: WB Washington Boulevard @ Los Angeles Street



Frants	L	Dec-09	3 Mon	th Average	Year to	Date Total	Year to Da	te Average	2008	Average
Events	Quantity	% of Events	Quantity	% of Events	Quantity	% of Events	Quantity	% of Events	Quantity	% of Events
Non Violations	620	97.0%	493	98.1%	7,952	96.9%	643	96.8%	814	96.6%
Violations	19	3.0%	28	1.9%	251	3.1%	21	3.2%	24	3.4%
Total Events	639	100.0%	521	100.0%	8,203	100.0%	665	100.0%	837	100.0%
Violations	Quantity	% of Viol	Quantity	% of Viol	Quantity	% of Viol	Quantity	% of Viol	Quantity	% of Viol
Uncont. Non-Issued Viol	10	52.6%	20	72.3%	167	66.5%	15	70.7%	16	32.2%
Cont. Non-Issued Viol	3	15.8%	1	2.4%	15	6.0%	1	6.7%	1	44.6%
Citations	6	31.6%	7	25.3%	69	27.5%	5	22.7%	7	23.3%
Vehicle Count-All Lanes		9,605	1	0,187	11	9,432	10.	082	1	0,413
Av. Violation Speed		16.11		19.00		8.01		.04		9.65
Av. Issued Speed		17.50		17.95		6.51		.67		20.32
Av. Violation Sec.		49.08		25.61	3	8.47		.25		38.15
Av. Issued Sec.		19.22		9.99	2	6.31	23	.76	1	8.27
Cal. Days/Enforc. Days	31	31	30	30	365	365	31	31	31	31
Daily Citation Yield	0.19	0.01	0.23	0.01	0.19	0.00	0.16	0.01	0.22	0.22
Cit /Viol. Iss. Rate		32%		25%		27%		%		29%
Controllable Iss. Rate		67%		91%		32%		%		84%
	1	Dec-09		th Average		Date Total		te Average		Average
Non - Violations	Quantity	% of Events	Quantity	% of Events	Quantity	% of Events	Quantity	% of Events	Quantity	% of Events
Rear Axle Violation	0	0.00%	0	0.00%	0	0.00%	0	0.00%	0	0.02%
Gate Down - No Train	0	0.00%	0	0.00%	0	0.00%	0	0.00%	0	0.00%
Train Activation	6	0.94%	7	1.34%	98	1.19%	9	1.29%	9	0.49%
Right Turn	0	0.00%	0	0.00%	0	0.00%	0	0.00%	0	0.00%
No Violation Occurred	614	96.09%	486	93.35%	7854	95.75%	635	95.49%	805	96.06%
Total Non Violations	620	97.03%	493	94.69%	7952	96.94%	643	96.78%	814	96.57%
		>1100 / 0	7/3	77.07/0	1732	70.77 /0	040	70.70 /0	014	70.51 /0
Non - Issued	Quantity	% of Viol	Quantity	% of Viol	Quantity	% of Viol	Quantity	% of Viol	Quantity	% of Viol
Non - Issued	Quantity	% of Viol	Quantity	% of Viol	Quantity	% of Viol	Quantity	% of Viol	Quantity	% of Viol
<i>Non - Issued</i> No Plate	Quantity 1	% of Viol 5.26%	Quantity 2	% of Viol 6.02%	Quantity 18	% of Viol 7.17%	Quantity 1	% of Viol 6.67%	Quantity 2	% of Viol 4.95%
Non - Issued No Plate Out of State Plate	Quantity 1 0	% of Viol 5.26% 0.00%	Quantity 2 0	% of Viol 6.02% 1.20%	Quantity 18 2	% of Viol 7.17% 0.80%	Quantity 1 0	% of Viol 6.67% 0.67%	Quantity 2 0	% of Viol 4.95% 1.49%
Non - Issued No Plate Out of State Plate Glare on Plate	Quantity 1 0 0	% of Viol 5.26% 0.00% 0.00%	Quantity 2 0 0	% of Viol 6.02% 1.20% 0.00% 1.20% 2.41%	Quantity 18 2 0	% of Viol 7.17% 0.80% 0.00% 0.80% 2.79%	Quantity 1 0 0	% of Viol 6.67% 0.67% 0.00%	Quantity 2 0 0	% of Viol 4.95% 1.49% 0.00% 0.00%
Non - Issued No Plate Out of State Plate Glare on Plate Illegible Plate	Quantity	% of Viol 5.26% 0.00% 0.00%	2 0 0 0	% of Viol 6.02% 1.20% 0.00% 1.20%	Quantity 18 2 0 2	% of Viol 7.17% 0.80% 0.00% 0.80%	Quantity 1 0 0 0	% of Viol 6.67% 0.67% 0.00% 0.67%	Quantity 2 0 0 0 0 1	% of Viol 4.95% 1.49% 0.00% 0.00% 0.00% 0.50%
Non - Issued No Plate Out of State Plate Glare on Plate Illegible Plate Plate Obstructed Windshield Glare Driver Obstructed	Quantity	% of Viol 5.26% 0.00% 0.00% 0.00% 0.00% 15.79%	Quantity 2	% of Viol 6.02% 1.20% 0.00% 1.20% 2.41% 1.20% 3.61%	Quantity 18 2 0 2 7 12 12	% of Viol 7.17% 0.80% 0.00% 0.80% 2.79% 4.78%	Quantity 1 0 0 1 0 1 0 1 1	% of Viol 6.67% 0.67% 0.00% 0.67% 4.00% 2.00%	Quantity 2 0 0 0 0 1 2	% of Viol 4.95% 1.49% 0.00% 0.00% 0.00% 0.50% 2.48%
Non - Issued No Plate Out of State Plate Glare on Plate Illegible Plate Plate Obstructed Windshield Glare Driver Obstructed Car Obstructed	Quantity	% of Viol 5.26% 0.00% 0.00% 0.00% 0.00% 15.79% 5.26%	Quantity 2 0 0 1 0 1 5	% of Viol 6.02% 1.20% 0.00% 1.20% 2.41% 1.20% 3.61% 19.28%	Quantity 18 2 0 2 7 12 12 54	% of Viol 7.17% 0.80% 0.00% 0.80% 2.79% 4.78% 4.78% 21.51%	Ouantity 1 0 0 0 1 0 1 5	% of Viol 6.67% 0.67% 0.00% 0.67% 4.00% 2.00% 4.00% 22.67%	Quantity 2 0 0 0 1 2 6	% of Viol 4.95% 1.49% 0.00% 0.00% 0.00% 0.50% 2.48% 3.96%
Non - Issued No Plate Out of State Plate Glare on Plate Illegible Plate Plate Obstructed Windshield Glare Driver Obstructed Car Obstructed Emergency Vehicle	Quantity	% of Viol 5.26% 0.00% 0.00% 0.00% 0.00% 15.79% 5.26% 10.53%	Quantity 2 0 0 1 0 1 5	% of Viol 6.02% 1.20% 0.00% 1.20% 2.41% 1.20% 3.61% 19.28% 16.87%	Quantity 18 2 0 2 7 12 12 54 27	% of Viol 7.17% 0.80% 0.00% 0.80% 2.79% 4.78% 4.78% 21.51% 10.76%	Quantity 1 0 0 0 1 0 1 5 3	% of Viol 6.67% 0.67% 0.00% 0.67% 4.00% 2.00% 4.00% 22.67% 14.00%	Quantity 2 0 0 0 1 2 6 2	% of Viol 4.95% 1.49% 0.00% 0.00% 0.50% 2.48% 3.96% 4.46%
Non - Issued No Plate Out of State Plate Glare on Plate Illegible Plate Plate Obstructed Windshield Glare Driver Obstructed Car Obstructed Emergency Vehicle No DMV Match Found	Ouantity 1 0 0 0 0 0 0 3 1 2 3	% of Viol 5.26% 0.00% 0.00% 0.00% 0.00% 15.79% 5.26% 10.53% 15.79%	Quantity 2 0 0 1 0 1 5 4	% of Viol 6.02% 1.20% 0.00% 1.20% 2.41% 1.20% 3.61% 19.28% 16.87% 14.46%	Quantity 18 2 0 2 7 12 12 54 27 28	% of Viol 7.17% 0.80% 0.00% 0.80% 2.79% 4.78% 4.78% 21.51% 10.76% 11.16%	Quantity 1 0 0 0 1 0 1 5 3 3	% of Viol 6.67% 0.67% 0.00% 4.00% 2.00% 4.00% 22.67% 14.00% 12.67%	Quantity 2 0 0 0 1 2 6 2 2	% of Viol 4.95% 1.49% 0.00% 0.00% 0.50% 2.48% 3.96% 4.46% 11.88%
Non - Issued No Plate Out of State Plate Glare on Plate Illegible Plate Plate Obstructed Windshield Glare Driver Obstructed Car Obstructed Emergency Vehicle No DMV Match Found LASD Expired	Quantity	% of Viol 5.26% 0.00% 0.00% 0.00% 0.00% 15.79% 5.26% 10.53% 15.79% 0.00%	Quantity 2 0 0 0 1 0 1 5 5 4 2	% of Viol 6.02% 1.20% 0.00% 1.20% 2.41% 1.20% 3.61% 19.28% 16.87% 14.46% 6.02%	Quantity 18 2 0 2 7 12 12 54 27 28 5	% of Viol 7.17% 0.80% 0.00% 0.80% 2.79% 4.78% 4.78% 21.51% 10.76% 11.16%	Quantity 1 0 0 0 1 0 1 5 3 1	% of Viol 6.67% 0.67% 0.00% 4.00% 2.00% 4.00% 22.67% 14.00% 12.67% 3.33%	Quantity 2 0 0 0 0 1 2 6 2 2 0	% of Viol 4.95% 1.49% 0.00% 0.00% 0.50% 2.48% 3.96% 4.46% 11.88% 1.98%
Non - Issued No Plate Out of State Plate Glare on Plate Illegible Plate Plate Obstructed Windshield Glare Driver Obstructed Car Obstructed Emergency Vehicle No DMV Match Found LASD Expired Other	Quantity	% of Viol 5.26% 0.00% 0.00% 0.00% 0.00% 15.79% 5.26% 10.53% 15.79% 0.00%	Quantity 2 0 0 0 1 0 1 5 4 2 0	% of Viol 6.02% 1.20% 0.00% 1.20% 2.41% 1.20% 3.61% 19.28% 16.87% 14.46% 6.02% 0.00%	Quantity 18 2 0 2 7 12 12 54 27 28 5 0	% of Viol 7.17% 0.80% 0.00% 0.80% 2.79% 4.78% 4.78% 21.51% 10.76% 11.16% 1.99% 0.00%	Quantity 1 0 0 0 1 0 1 5 3 1 0 0	% of Viol 6.67% 0.67% 0.00% 4.00% 2.00% 4.00% 22.67% 14.00% 12.67% 3.33% 0.00%	Quantity 2 0 0 0 0 1 2 6 2 2 0 0	% of Viol 4.95% 1.49% 0.00% 0.00% 0.50% 2.48% 3.96% 4.46% 11.88% 1.98% 0.50%
Non - Issued No Plate Out of State Plate Glare on Plate Illegible Plate Plate Obstructed Windshield Glare Driver Obstructed Car Obstructed Emergency Vehicle No DMV Match Found LASD Expired Other Total	Quantity	% of Viol 5.26% 0.00% 0.00% 0.00% 0.00% 15.79% 5.26% 10.53% 15.79% 0.00% 0.00%	Quantity 2 0 0 0 1 1 5 5 4 2 0 20	% of Viol 6.02% 1.20% 0.00% 1.20% 2.41% 1.20% 3.61% 19.28% 16.87% 14.46% 6.02% 0.00%	Quantity 18 2 0 2 7 12 54 27 28 5 0 167	% of Viol 7.17% 0.80% 0.00% 0.80% 2.79% 4.78% 4.78% 10.76% 11.16% 1.99% 0.00%	Quantity 1 0 0 0 1 1 0 1 5 3 3 1 0 15	% of Viol 6.67% 0.67% 0.00% 0.67% 4.00% 2.00% 4.00% 12.67% 12.67% 3.33% 0.00%	Quantity 2 0 0 0 1 2 6 2 0 0 1	% of Viol 4.95% 1.49% 0.00% 0.00% 0.50% 2.48% 3.96% 4.46% 11.88% 1.98% 0.50%
Non - Issued No Plate Out of State Plate Glare on Plate Illegible Plate Plate Obstructed Windshield Glare Driver Obstructed Car Obstructed Emergency Vehicle No DMV Match Found LASD Expired Other Total Framing of Plate	Quantity	% of Viol 5.26% 0.00% 0.00% 0.00% 0.00% 15.79% 5.26% 10.53% 15.79% 0.00% 52.63%	Quantity 2 0 0 1 0 1 5 4 2 0 20	% of Viol 6.02% 1.20% 0.00% 1.20% 2.41% 1.20% 3.61% 19.28% 16.87% 14.46% 6.02% 0.00% 72.29%	Quantity 18 2 0 2 7 12 12 54 27 28 5 0 167	% of Viol 7.17% 0.80% 0.00% 0.80% 2.79% 4.78% 4.78% 21.51% 10.76% 11.16% 1.99% 0.00% 66.53%	Quantity 1 0 0 0 1 0 1 5 3 3 1 0 15 0	% of Viol 6.67% 0.67% 0.00% 0.67% 4.00% 2.00% 4.00% 12.67% 12.67% 3.33% 0.00%	Quantity 2 0 0 0 1 2 6 2 0 0 16	% of Viol 4.95% 1.49% 0.00% 0.00% 0.50% 2.48% 3.96% 4.46% 11.88% 0.50% 32.18%
Non - Issued No Plate Out of State Plate Glare on Plate Illegible Plate Plate Obstructed Windshield Glare Driver Obstructed Car Obstructed Emergency Vehicle No DMV Match Found LASD Expired Other Total Framing of Plate Focus / Clarity of Plate	Quantity	% of Viol 5.26% 0.00% 0.00% 0.00% 0.00% 0.00% 15.79% 5.26% 10.53% 0.00% 0.00% 52.63%	Quantity 2 0 0 1 0 1 5 4 2 0 20 0 0	% of Viol 6.02% 1.20% 0.00% 1.20% 2.41% 1.20% 3.61% 19.28% 16.87% 14.46% 6.02% 0.00% 72.29%	Quantity 18 2 0 2 7 12 12 54 27 28 5 0 167	% of Viol 7.17% 0.80% 0.00% 0.80% 2.79% 4.78% 4.78% 10.76% 11.16% 1.99% 0.00% 66.53%	Quantity 1 0 0 0 1 0 1 5 3 3 1 0 15 0 0 0	% of Viol 6.67% 0.67% 0.00% 0.67% 4.00% 2.00% 4.00% 12.67% 12.67% 3.33% 0.00% 70.67%	Quantity 2 0 0 0 1 2 6 2 0 0 16 0 0	% of Viol 4.95% 1.49% 0.00% 0.00% 0.50% 2.48% 3.96% 4.46% 11.88% 0.50% 32.18% 0.00% 1.49%
Non - Issued No Plate Out of State Plate Glare on Plate Illegible Plate Plate Obstructed Windshield Glare Driver Obstructed Car Obstructed Emergency Vehicle No DMV Match Found LASD Expired Other Total Framing of Plate Focus / Clarity of Plate Dark Interior	Quantity	% of Viol 5.26% 0.00% 0.00% 0.00% 0.00% 15.79% 5.26% 10.53% 15.79% 0.00% 0.00% 52.63%	Quantity 2 0 0 1 0 1 5 4 2 0 20 0 0 0 0 0 0	% of Viol 6.02% 1.20% 0.00% 1.20% 2.41% 1.20% 3.61% 19.28% 16.87% 14.46% 6.02% 0.00% 72.29% 0.00% 0.00%	Quantity 18 2 0 2 7 12 54 27 28 5 0 167	% of Viol 7.17% 0.80% 0.00% 0.80% 2.79% 4.78% 4.78% 10.76% 11.16% 1.99% 0.00% 66.53% 0.40% 0.40%	Quantity 1 0 0 0 1 0 1 5 3 3 1 0 15 0 0 0 0 0	% of Viol 6.67% 0.67% 0.00% 4.00% 2.00% 4.00% 22.67% 14.00% 12.67% 3.33% 0.00% 70.67%	Quantity 2 0 0 0 1 2 6 2 2 0 0 16 0 0 0 0	% of Viol 4.95% 1.49% 0.00% 0.00% 0.50% 2.48% 3.96% 4.46% 11.88% 1.98% 0.50% 32.18% 0.00%
Non - Issued No Plate Out of State Plate Glare on Plate Illegible Plate Plate Obstructed Windshield Glare Driver Obstructed Car Obstructed Emergency Vehicle No DMV Match Found LASD Expired Other Total Framing of Plate Focus / Clarity of Plate Dark Interior Framing of Driver	Quantity	% of Viol 5.26% 0.00% 0.00% 0.00% 0.00% 15.79% 5.26% 10.53% 0.00% 52.63% 0.00% 0.00%	Quantity 2 0 0 0 1 1 5 5 4 2 2 0 0 0 0 0 0 0 0	% of Viol 6.02% 1.20% 0.00% 1.20% 2.41% 1.20% 3.61% 19.28% 16.87% 14.46% 6.02% 0.00% 72.29% 0.00% 0.00% 0.00%	Quantity 18 2 0 2 7 12 54 27 28 5 0 167 1 0 1 2 2 3 4 5 6 7 8 9 1 1 1 2 2 3 4 4 5 6 6 7 8 9 1 2 2 2 2 3 4 4 5 <td>% of Viol 7.17% 0.80% 0.80% 0.80% 2.79% 4.78% 4.78% 10.76% 11.16% 1.99% 0.00% 66.53% 0.40% 0.40% 0.40%</td> <td>Quantity 1 0 0 0 1 0 1 5 3 3 1 0 15 0 0 0 0 0 0 0 0</td> <td>% of Viol 6.67% 0.67% 0.00% 4.00% 2.00% 4.00% 22.67% 14.00% 12.67% 3.33% 0.00% 70.67%</td> <td>Quantity 2 0 0 0 0 1 2 6 2 2 0 0 0 0 0 0 0 0 0</td> <td>% of Viol 4.95% 1.49% 0.00% 0.00% 0.50% 2.48% 3.96% 4.46% 11.88% 1.98% 0.50% 32.18% 0.00% 1.49% 0.00%</td>	% of Viol 7.17% 0.80% 0.80% 0.80% 2.79% 4.78% 4.78% 10.76% 11.16% 1.99% 0.00% 66.53% 0.40% 0.40% 0.40%	Quantity 1 0 0 0 1 0 1 5 3 3 1 0 15 0 0 0 0 0 0 0 0	% of Viol 6.67% 0.67% 0.00% 4.00% 2.00% 4.00% 22.67% 14.00% 12.67% 3.33% 0.00% 70.67%	Quantity 2 0 0 0 0 1 2 6 2 2 0 0 0 0 0 0 0 0 0	% of Viol 4.95% 1.49% 0.00% 0.00% 0.50% 2.48% 3.96% 4.46% 11.88% 1.98% 0.50% 32.18% 0.00% 1.49% 0.00%
Non - Issued No Plate Out of State Plate Glare on Plate Illegible Plate Plate Obstructed Windshield Glare Driver Obstructed Car Obstructed Emergency Vehicle No DMV Match Found LASD Expired Other Total Framing of Plate Focus / Clarity of Plate Dark Interior Framing of Driver Focus / Clarity of Driver	Quantity	% of Viol 5.26% 0.00% 0.00% 0.00% 0.00% 15.79% 5.26% 10.53% 15.79% 0.00% 52.63% 0.00% 5.26% 0.00% 5.26%	Quantity 2	% of Viol 6.02% 1.20% 0.00% 1.20% 2.41% 1.20% 3.61% 19.28% 16.87% 14.46% 6.02% 0.00% 72.29% 0.00% 0.00% 0.00%	Quantity 18 2 0 2 7 12 12 54 27 28 5 0 167 1 0 1 2 2 3 4 4 5 6 7 8 9 9 9 9 9 9 10 10 1 1 1 1 1 1 1 2 2 2 3 4 4 5 6<	% of Viol 7.17% 0.80% 0.00% 0.80% 2.79% 4.78% 4.78% 21.51% 10.76% 11.16% 1.99% 0.00% 66.53% 0.40% 0.40% 0.40%	Quantity 1 0 0 0 1 0 1 5 3 3 1 0 15 0 0 0 0 0 0 0 0 0 0	% of Viol 6.67% 0.67% 0.00% 4.00% 4.00% 2.2.67% 14.00% 12.67% 3.33% 0.00% 70.67% 0.67% 0.67%	Quantity 2 0 0 0 0 1 2 6 2 2 0 0 0 0 0 0 0 0 0 0 0	% of Viol 4.95% 1.49% 0.00% 0.00% 0.50% 2.48% 3.96% 4.46% 11.88% 1.98% 0.50% 32.18% 0.00% 0.00% 0.00%
Non - Issued No Plate Out of State Plate Glare on Plate Illegible Plate Plate Obstructed Windshield Glare Driver Obstructed Car Obstructed Emergency Vehicle No DMV Match Found LASD Expired Other Total Framing of Plate Focus / Clarity of Plate Dark Interior Framing of Driver Focus / Clarity of Driver Framing of Car	Quantity	% of Viol 5.26% 0.00% 0.00% 0.00% 0.00% 15.79% 5.26% 10.53% 15.79% 0.00% 52.63% 0.00% 52.63% 0.00% 5.26% 0.00%	Quantity 2	% of Viol 6.02% 1.20% 0.00% 1.20% 2.41% 1.20% 3.61% 19.28% 16.87% 14.46% 6.02% 0.00% 72.29% 0.00% 0.00% 0.00% 0.00%	Quantity 18 2 0 2 7 12 12 54 27 28 5 0 167 1 2 2 3 4 5 6 7 8 9 9 9 9 9 9 10 10 10 10 11 12 12 13 14 15 16 17 18 10 11 12 <	% of Viol 7.17% 0.80% 0.00% 0.80% 2.79% 4.78% 4.78% 21.51% 10.76% 11.16% 1.99% 0.00% 66.53% 0.40% 0.40% 0.40% 0.40%	Quantity 1 0 0 0 1 0 1 5 3 3 1 0 15 0 0 0 0 0 0 0 0 0 0 0	% of Viol 6.67% 0.67% 0.00% 4.00% 2.00% 4.00% 12.67% 14.00% 12.67% 0.00% 0.00% 0.67% 0.67%	Quantity 2 0 0 0 0 1 2 6 2 2 0 0 0 0 0 0 0 0 0 0 0 0 0 0	% of Viol 4.95% 1.49% 0.00% 0.00% 0.50% 2.48% 3.96% 4.46% 11.88% 0.50% 32.18% 0.00% 0.00% 0.00% 0.50%
Non - Issued No Plate Out of State Plate Glare on Plate Illegible Plate Plate Obstructed Windshield Glare Driver Obstructed Car Obstructed Emergency Vehicle No DMV Match Found LASD Expired Other Total Framing of Plate Focus / Clarity of Plate Dark Interior Framing of Driver Focus / Clarity of Driver Framing of Car Data Error	Quantity	% of Viol 5.26% 0.00% 0.00% 0.00% 0.00% 15.79% 5.26% 10.53% 15.79% 0.00% 52.63% 0.00% 5.26% 0.00% 5.26% 0.00% 5.26% 0.00%	Quantity 2 0 0 0 0 1 0 1 5 4 2 0 20 0 0 0 0 0 0 0 0 0 0 0	% of Viol 6.02% 1.20% 0.00% 1.20% 2.41% 1.20% 3.61% 19.28% 16.87% 14.46% 6.02% 0.00% 72.29% 0.00% 0.00% 0.00% 0.00% 0.00%	Quantity 18 2 0 2 7 12 12 54 27 28 5 0 167 1 0 1 1 1 0	% of Viol 7.17% 0.80% 0.00% 0.80% 2.79% 4.78% 4.78% 21.51% 10.76% 11.16% 1.99% 0.00% 66.53% 0.40% 0.40% 0.40% 0.40% 0.40% 0.40%	Quantity 1 0 0 0 1 0 1 5 3 3 1 0 15 0 0 0 0 0 0 0 0 0 0 0 0 0 0	% of Viol 6.67% 0.67% 0.00% 4.00% 4.00% 4.00% 12.67% 14.00% 12.67% 0.00% 0.00% 0.67% 0.67% 0.67% 0.67% 0.67%	Quantity 2 0 0 0 0 1 2 6 2 2 0 0 0 0 0 0 0 0 0 0 0 0 0 0	% of Viol 4.95% 1.49% 0.00% 0.00% 0.50% 2.48% 3.96% 4.46% 11.88% 0.50% 32.18% 0.00% 0.00% 0.50% 0.00%
Non - Issued No Plate Out of State Plate Glare on Plate Illegible Plate Plate Obstructed Windshield Glare Driver Obstructed Emergency Vehicle No DMV Match Found LASD Expired Other Total Framing of Plate Focus / Clarity of Plate Dark Interior Framing of Driver Focus / Clarity of Driver Framing of Car Data Error Exposure	Quantity	% of Viol 5.26% 0.00% 0.00% 0.00% 15.79% 5.26% 10.53% 15.79% 0.00% 52.63% 0.00% 5.26% 0.00% 5.26% 0.00% 5.26%	Quantity 2 0 0 1 0 1 5 4 2 0 20 0 0 0 0 0 0 0 0 0 0 0 0 0	% of Viol 6.02% 1.20% 0.00% 1.20% 2.41% 1.20% 3.61% 19.28% 16.87% 14.46% 6.02% 0.00% 72.29% 0.00% 0.00% 0.00% 0.00% 0.00% 0.00%	Quantity 18 2 0 2 7 12 54 27 28 5 0 167 1 1 1 1 0 4	% of Viol 7.17% 0.80% 0.00% 0.80% 2.79% 4.78% 4.78% 21.51% 10.76% 11.16% 1.99% 0.00% 66.53% 0.40% 0.40% 0.40% 0.40% 0.40% 0.40% 0.40% 0.59%	Quantity 1 0 0 0 1 0 1 5 3 1 0 15 0 0 0 0 0 0 0 0 0 0 0 0 0 0 0	% of Viol 6.67% 0.67% 0.00% 4.00% 4.00% 4.00% 12.67% 14.00% 12.67% 3.33% 0.00% 70.67% 0.67% 0.67% 0.67% 0.67% 0.67% 0.67% 0.67% 0.00%	Quantity 2 0 0 0 0 0 1 2 6 2 2 0 0 0 0 0 0 0 0 0 0 0 0 0 0 0 1	% of Viol 4.95% 1.49% 0.00% 0.00% 0.50% 2.48% 3.96% 4.46% 11.88% 0.50% 32.18% 0.00% 0.00% 0.50% 0.00% 0.50% 0.50% 0.50% 0.50% 0.50% 0.50% 0.50%
Non - Issued No Plate Out of State Plate Glare on Plate Illegible Plate Plate Obstructed Windshield Glare Driver Obstructed Emergency Vehicle No DMV Match Found LASD Expired Other Total Framing of Plate Focus / Clarity of Plate Dark Interior Framing of Car Data Error Exposure Equipment Malfunction	Quantity	% of Viol 5.26% 0.00% 0.00% 0.00% 15.79% 5.26% 10.53% 15.79% 0.00% 52.63% 0.00% 52.63% 0.00% 5.26% 0.00% 5.26% 0.00%	Quantity 2	% of Viol 6.02% 1.20% 0.00% 1.20% 2.41% 1.20% 3.61% 19.28% 16.87% 14.46% 6.02% 0.00% 72.29% 0.00% 0.00% 0.00% 0.00% 0.00% 0.00% 0.00%	Quantity 18 2 0 2 7 12 54 27 28 5 0 167 1 1 1 1 0 4 4	% of Viol 7.17% 0.80% 0.00% 0.80% 2.79% 4.78% 4.78% 21.51% 10.76% 11.16% 1.99% 0.00% 66.53% 0.40% 0.40% 0.40% 0.40% 0.40% 0.40% 1.59%	Quantity 1 0 0 0 1 0 1 5 3 1 0 15 0 0 0 0 0 0 0 0 0 0 0 0 0 0 0 0 0 0 0	% of Viol 6.67% 0.67% 0.00% 4.00% 4.00% 2.2.67% 14.00% 12.67% 3.33% 0.00% 70.67% 0.67% 0.67% 0.67% 0.67% 0.67%	Quantity 2 0 0 0 0 0 1 2 6 2 2 0 0 0 0 0 0 0 0 0 0 0 0 0 0 1 0	% of Viol 4.95% 1.49% 0.00% 0.00% 0.50% 2.48% 3.96% 4.46% 11.88% 0.50% 32.18% 0.00% 0.00% 0.50% 0.00% 0.50% 0.50% 0.99%
Non - Issued No Plate Out of State Plate Glare on Plate Illegible Plate Plate Obstructed Windshield Glare Driver Obstructed Emergency Vehicle No DMV Match Found LASD Expired Other Total Framing of Plate Focus / Clarity of Plate Dark Interior Framing of Driver Focus / Clarity of Driver Framing of Car Data Error Exposure	Quantity	% of Viol 5.26% 0.00% 0.00% 0.00% 15.79% 5.26% 10.53% 15.79% 0.00% 52.63% 0.00% 5.26% 0.00% 5.26% 0.00% 5.26%	Quantity 2 0 0 1 0 1 5 4 2 0 20 0 0 0 0 0 0 0 0 0 0 0 0 0	% of Viol 6.02% 1.20% 0.00% 1.20% 2.41% 1.20% 3.61% 19.28% 16.87% 14.46% 6.02% 0.00% 72.29% 0.00% 0.00% 0.00% 0.00% 0.00% 0.00% 0.00%	Quantity 18 2 0 2 7 12 54 27 28 5 0 167 1 1 1 1 0 4	% of Viol 7.17% 0.80% 0.00% 0.80% 2.79% 4.78% 4.78% 21.51% 10.76% 11.16% 1.99% 0.00% 66.53% 0.40% 0.40% 0.40% 0.40% 0.40% 0.40% 0.40% 0.59%	Quantity 1 0 0 0 1 0 1 5 3 1 0 15 0 0 0 0 0 0 0 0 0 0 0 0 0 0 0	% of Viol 6.67% 0.67% 0.00% 4.00% 4.00% 4.00% 12.67% 14.00% 12.67% 3.33% 0.00% 70.67% 0.67% 0.67% 0.67% 0.67% 0.67% 0.67% 0.67% 0.00%	Quantity 2 0 0 0 0 0 1 2 6 2 2 0 0 0 0 0 0 0 0 0 0 0 0 0 0 0 1	% of Viol 4.95% 1.49% 0.00% 0.00% 0.50% 2.48% 3.96% 4.46% 11.88% 0.50% 32.18% 0.00% 0.00% 0.50% 0.00% 0.50% 0.50% 0.50% 0.50% 0.50% 0.50% 0.50%



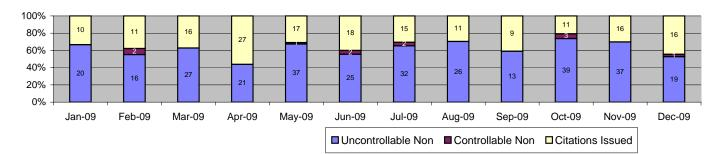
Location 2017: EB Washington Boulevard @ San Pedro Street



	L	Dec-09	3 Mon	th Average	Year to	Date Total	Year to Da	ite Average	2008	Average
Events	Quantity	% of Events	Quantity	% of Events	Quantity	% of Events	Quantity	% of Events	Quantity	% of Events
Non Violations	506	86.5%	481	75.9%	6,653	79.3%	517	78.5%	450	50.8%
Violations	79	13.5%	109	24.1%	1,741	20.7%	141	21.5%	241	49.2%
Total Events	585	100.0%	589	100.0%	8,394	100.0%	659	100.0%	690	100.0%
Violations	Quantity	% of Viol	Quantity	% of Viol	Quantity	% of Viol	Quantity	% of Viol	Quantity	% of Viol
Uncont. Non-Issued Viol	36	45.6%	53	49.1%	788	45.3%	60	42.7%	154	43.3%
Cont. Non-Issued Viol	3	3.8%	9	8.3%	265	15.2%	26	18.4%	13	27.2%
Citations	40	50.6%	46	42.6%	688	39.5%	55	38.9%	74	29.5%
Vehicle Count-All Lanes	6	53,600	6	2,288	76	68,063	63	971	6	5,988
Av. Violation Speed		18.24		17.17		7.59		.55		7.59
Av. Issued Speed		18.25		17.44		7.66		7.59		7.54
Av. Violation Sec.		9.56		11.47		0.22		.87		3.99
Av. Issued Sec.		6.57		1.89		2.57		.61		1.79
Cal. Days/Enforc. Days	21	31	20	30	265	265	21	21	21	21
Daily Citation Yield	31 1.29	0.02	30 1.53	0.01	365 1.88	365 0.00	31 1.80	31 0.01	31 2.42	2.42
Cit /Viol. Iss. Rate		51%		43%		10%		%		31%
Controllable Iss. Rate		93%		84%		72%		%		31 /6
		Dec-09		th Average		Date Total	_	nte Average		Average
Non - Violations	Quantity	% of Events	Quantity	% of Events	Quantity	% of Events	Quantity	% of Events	Quantity	% of Events
Rear Axle Violation	0	0.00%	0	0.00%	1	0.01%	0	0.00%	1	0.01%
Gate Down - No Train	0	0.00%	0	0.00%	0	0.00%	0	0.00%	0	0.00%
Train Activation	3	0.51%	9	1.47%	83	0.99%	7	1.11%	3	0.05%
Right Turn	0	0.00%	0	0.00%	0	0.00%	0	0.00%	0	0.00%
No Violation Occurred	503	85.98%	472	80.09%	6569	78.26%	510	77.43%	446	50.70%
Total Non Violations	506	86.50%	481	81.56%	6653	79.26%	517	78.53%	450	50.77%
Non - Issued	Quantity	% of Viol	Quantity	% of Viol	Quantity	% of Viol	Quantity	% of Viol	Quantity	% of Viol
Non - Issued No Plate	Quantity 4	% of Viol 5.06%	<i>Quantity</i> 8	% of Viol 7.67%	<i>Quantity</i> 144	% of Viol 8.27%	<i>Quantity</i> 11	% of Viol 7.47%	Quantity 28	% of Viol 9.10%
									Í	
No Plate	4	5.06%	8	7.67%	144	8.27%	11	7.47%	28	9.10%
No Plate Out of State Plate	4 2	5.06% 2.53% 0.00% 0.00%	8 2	7.67% 1.53% 0.00% 0.31%	144 28 0 1	8.27% 1.61%	11 2	7.47% 1.62%	28 3	9.10% 1.45% 0.19% 0.46%
No Plate Out of State Plate Glare on Plate Illegible Plate Plate Obstructed	4 2 0 0 1	5.06% 2.53% 0.00% 0.00% 1.27%	8 2 0 0	7.67% 1.53% 0.00% 0.31% 1.23%	144 28 0 1 7	8.27% 1.61% 0.00% 0.06% 0.40%	11 2 0 0	7.47% 1.62% 0.00% 0.10% 0.71%	28 3 0 1 10	9.10% 1.45% 0.19% 0.46% 5.29%
No Plate Out of State Plate Glare on Plate Illegible Plate Plate Obstructed Windshield Glare	4 2 0 0 1 1	5.06% 2.53% 0.00% 0.00% 1.27% 1.27%	8 2 0 0 1 11	7.67% 1.53% 0.00% 0.31% 1.23% 10.12%	144 28 0 1 7 147	8.27% 1.61% 0.00% 0.06% 0.40% 8.44%	11 2 0 0 1	7.47% 1.62% 0.00% 0.10% 0.71% 7.37%	28 3 0 1 10 33	9.10% 1.45% 0.19% 0.46% 5.29% 6.42%
No Plate Out of State Plate Glare on Plate Illegible Plate Plate Obstructed Windshield Glare Driver Obstructed	4 2 0 0 1 1 3	5.06% 2.53% 0.00% 0.00% 1.27% 1.27% 3.80%	8 2 0 0 1 11 4	7.67% 1.53% 0.00% 0.31% 1.23% 10.12% 3.37%	144 28 0 1 7 147 59	8.27% 1.61% 0.00% 0.06% 0.40% 8.44% 3.39%	11 2 0 0 1 10 4	7.47% 1.62% 0.00% 0.10% 0.71% 7.37% 2.83%	28 3 0 1 10 33 9	9.10% 1.45% 0.19% 0.46% 5.29% 6.42% 1.21%
No Plate Out of State Plate Glare on Plate Illegible Plate Plate Obstructed Windshield Glare Driver Obstructed Car Obstructed	4 2 0 0 1 1 3 13	5.06% 2.53% 0.00% 0.00% 1.27% 1.27% 3.80% 16.46%	8 2 0 0 1 11 4 12	7.67% 1.53% 0.00% 0.31% 1.23% 10.12% 3.37% 11.35%	144 28 0 1 7 147 59 200	8.27% 1.61% 0.00% 0.06% 0.40% 8.44% 3.39% 11.49%	11 2 0 0 1 10 4 17	7.47% 1.62% 0.00% 0.10% 0.71% 7.37% 2.83% 12.22%	28 3 0 1 10 33 9 29	9.10% 1.45% 0.19% 0.46% 5.29% 6.42% 1.21% 7.76%
No Plate Out of State Plate Glare on Plate Illegible Plate Plate Obstructed Windshield Glare Driver Obstructed Car Obstructed Emergency Vehicle	4 2 0 0 1 1 3 13 2	5.06% 2.53% 0.00% 0.00% 1.27% 1.27% 3.80% 16.46% 2.53%	8 2 0 0 1 11 4 12	7.67% 1.53% 0.00% 0.31% 1.23% 10.12% 3.37% 11.35% 0.92%	144 28 0 1 7 147 59 200 38	8.27% 1.61% 0.00% 0.06% 0.40% 8.44% 3.39% 11.49% 2.18%	11 2 0 0 1 10 4 17 3	7.47% 1.62% 0.00% 0.10% 0.71% 7.37% 2.83% 12.22% 2.12%	28 3 0 1 10 33 9 29 6	9.10% 1.45% 0.19% 0.46% 5.29% 6.42% 1.21% 7.76% 0.86%
No Plate Out of State Plate Glare on Plate Illegible Plate Plate Obstructed Windshield Glare Driver Obstructed Car Obstructed Emergency Vehicle No DMV Match Found	4 2 0 0 1 1 1 3 13 2	5.06% 2.53% 0.00% 0.00% 1.27% 1.27% 3.80% 16.46% 2.53% 11.39%	8 2 0 0 1 11 4 12 1 12	7.67% 1.53% 0.00% 0.31% 1.23% 10.12% 3.37% 11.35% 0.92% 10.74%	144 28 0 1 7 147 59 200 38 157	8.27% 1.61% 0.00% 0.06% 0.40% 8.44% 3.39% 11.49% 2.18% 9.02%	11 2 0 0 1 10 4 17 3	7.47% 1.62% 0.00% 0.10% 0.71% 7.37% 2.83% 12.22% 2.12% 7.58%	28 3 0 1 10 33 9 29 6 22	9.10% 1.45% 0.19% 0.46% 5.29% 6.42% 1.21% 7.76% 0.86% 9.77%
No Plate Out of State Plate Glare on Plate Illegible Plate Plate Obstructed Windshield Glare Driver Obstructed Car Obstructed Emergency Vehicle No DMV Match Found LASD Expired	4 2 0 0 1 1 1 3 13 2 9	5.06% 2.53% 0.00% 0.00% 1.27% 1.27% 3.80% 16.46% 2.53% 11.39% 0.00%	8 2 0 0 1 11 4 12 1 12 0	7.67% 1.53% 0.00% 0.31% 1.23% 10.12% 3.37% 11.35% 0.92% 10.74% 0.31%	144 28 0 1 7 147 59 200 38 157	8.27% 1.61% 0.00% 0.06% 0.40% 8.44% 3.39% 11.49% 2.18% 9.02% 0.06%	11 2 0 0 1 10 4 17 3 11	7.47% 1.62% 0.00% 0.10% 0.71% 7.37% 2.83% 12.22% 2.12% 7.58% 0.10%	28 3 0 1 10 33 9 29 6 22 14	9.10% 1.45% 0.19% 0.46% 5.29% 6.42% 1.21% 7.76% 0.86% 9.77% 0.78%
No Plate Out of State Plate Glare on Plate Illegible Plate Plate Obstructed Windshield Glare Driver Obstructed Car Obstructed Emergency Vehicle No DMV Match Found LASD Expired Other	4 2 0 0 1 1 3 13 2 9 0	5.06% 2.53% 0.00% 0.00% 1.27% 1.27% 3.80% 16.46% 2.53% 11.39% 0.00% 1.27%	8 2 0 0 1 11 4 12 1 12 0 2	7.67% 1.53% 0.00% 0.31% 1.23% 10.12% 3.37% 11.35% 0.92% 10.74% 0.31% 1.53%	144 28 0 1 7 147 59 200 38 157 1 6	8.27% 1.61% 0.00% 0.06% 0.40% 8.44% 3.39% 11.49% 2.18% 9.02% 0.06% 0.34%	11 2 0 0 1 10 4 17 3 11 0	7.47% 1.62% 0.00% 0.10% 0.71% 7.37% 2.83% 12.22% 2.12% 7.58% 0.10% 0.61%	28 3 0 1 10 33 9 29 6 22 14 0	9.10% 1.45% 0.19% 0.46% 5.29% 6.42% 1.21% 7.76% 0.86% 9.77% 0.78% 0.05%
No Plate Out of State Plate Glare on Plate Illegible Plate Plate Obstructed Windshield Glare Driver Obstructed Car Obstructed Emergency Vehicle No DMV Match Found LASD Expired Other Total	4 2 0 0 1 1 3 13 2 9 0 1 1 3	5.06% 2.53% 0.00% 0.00% 1.27% 1.27% 3.80% 16.46% 2.53% 11.39% 0.00% 1.27% 45.57%	8 2 0 0 1 11 4 12 1 12 0 2 53	7.67% 1.53% 0.00% 0.31% 1.23% 10.12% 3.37% 11.35% 0.92% 10.74% 0.31% 1.53% 49.08%	144 28 0 1 7 147 59 200 38 157 1 6 788	8.27% 1.61% 0.00% 0.06% 0.40% 8.44% 3.39% 11.49% 2.18% 9.02% 0.06% 0.34% 45.26%	11 2 0 0 1 10 4 17 3 11 0	7.47% 1.62% 0.00% 0.10% 0.71% 7.37% 2.83% 12.22% 2.12% 7.58% 0.10% 0.61% 42.73%	28 3 0 1 10 33 9 29 6 22 14 0 154	9.10% 1.45% 0.19% 0.46% 5.29% 6.42% 1.21% 7.76% 0.86% 9.77% 0.78% 0.05% 43.34%
No Plate Out of State Plate Glare on Plate Illegible Plate Plate Obstructed Windshield Glare Driver Obstructed Car Obstructed Emergency Vehicle No DMV Match Found LASD Expired Other Total Framing of Plate	4 2 0 0 1 1 1 3 13 2 9 0 1 1 3 3	5.06% 2.53% 0.00% 0.00% 1.27% 1.27% 3.80% 16.46% 2.53% 11.39% 0.00% 1.27% 45.57%	8 2 0 0 1 11 4 12 1 12 0 2 53	7.67% 1.53% 0.00% 0.31% 1.23% 10.12% 3.37% 11.35% 0.92% 10.74% 0.31% 49.08%	144 28 0 1 7 147 59 200 38 157 1 6 788	8.27% 1.61% 0.00% 0.06% 0.40% 8.44% 3.39% 11.49% 2.18% 9.02% 0.06% 0.34% 45.26%	11 2 0 0 1 10 4 17 3 11 0 1 60	7.47% 1.62% 0.00% 0.10% 0.71% 7.37% 2.83% 12.22% 2.12% 7.58% 0.10% 0.61% 42.73%	28 3 0 1 10 33 9 29 6 22 14 0 154	9.10% 1.45% 0.19% 0.46% 5.29% 6.42% 1.21% 7.76% 0.86% 9.77% 0.78% 0.05% 43.34%
No Plate Out of State Plate Glare on Plate Illegible Plate Plate Obstructed Windshield Glare Driver Obstructed Car Obstructed Emergency Vehicle No DMV Match Found LASD Expired Other Total Framing of Plate Focus / Clarity of Plate	4 2 0 0 1 1 3 13 2 9 0 1 1 3 6	5.06% 2.53% 0.00% 0.00% 1.27% 1.27% 3.80% 16.46% 2.53% 11.39% 0.00% 45.57% 0.00%	8 2 0 0 1 11 4 12 1 12 0 2 53	7.67% 1.53% 0.00% 0.31% 1.23% 10.12% 3.37% 11.35% 0.92% 10.74% 0.31% 49.08% 0.31% 0.00%	144 28 0 1 7 147 59 200 38 157 1 6 788	8.27% 1.61% 0.00% 0.06% 0.40% 8.44% 3.39% 11.49% 2.18% 9.02% 0.06% 0.34% 45.26%	11 2 0 0 1 10 4 17 3 11 0 1 60	7.47% 1.62% 0.00% 0.10% 0.71% 7.37% 2.83% 12.22% 2.12% 7.58% 0.10% 0.61% 42.73% 0.30% 0.00%	28 3 0 1 10 33 9 29 6 22 14 0 154	9.10% 1.45% 0.19% 0.46% 5.29% 6.42% 1.21% 7.76% 0.86% 9.77% 0.78% 0.05% 43.34%
No Plate Out of State Plate Glare on Plate Illegible Plate Plate Obstructed Windshield Glare Driver Obstructed Car Obstructed Emergency Vehicle No DMV Match Found LASD Expired Other Total Framing of Plate Focus / Clarity of Plate Dark Interior	4 2 0 0 1 1 3 13 2 9 0 1 1 36	5.06% 2.53% 0.00% 0.00% 1.27% 1.27% 3.80% 16.46% 2.53% 11.39% 0.00% 45.57% 0.00% 0.00%	8 2 0 0 1 11 4 12 1 12 0 2 53	7.67% 1.53% 0.00% 0.31% 1.23% 10.12% 3.37% 11.35% 0.92% 10.74% 0.31% 1.53% 49.08% 0.31% 0.00% 0.31%	144 28 0 1 7 147 59 200 38 157 1 6 788	8.27% 1.61% 0.00% 0.06% 0.40% 8.44% 3.39% 11.49% 2.18% 9.02% 0.06% 0.34% 45.26% 0.17% 0.06% 0.34%	11 2 0 0 1 10 4 17 3 11 0 1 60	7.47% 1.62% 0.00% 0.10% 0.71% 7.37% 2.83% 12.22% 2.12% 7.58% 0.10% 0.61% 42.73% 0.30% 0.00% 0.10%	28 3 0 1 10 33 9 29 6 22 14 0 154 2 1 3	9.10% 1.45% 0.19% 0.46% 5.29% 6.42% 1.21% 7.76% 0.86% 9.77% 0.78% 0.05% 43.34% 1.02% 1.48% 0.91%
No Plate Out of State Plate Glare on Plate Illegible Plate Plate Obstructed Windshield Glare Driver Obstructed Car Obstructed Emergency Vehicle No DMV Match Found LASD Expired Other Total Framing of Plate Focus / Clarity of Plate Dark Interior Framing of Driver	4 2 0 0 1 1 3 13 2 9 0 1 36	5.06% 2.53% 0.00% 0.00% 1.27% 1.27% 3.80% 16.46% 2.53% 11.39% 0.00% 1.27% 45.57% 0.00% 0.00% 1.27%	8 2 0 0 1 11 4 12 1 12 0 2 53 0 0	7.67% 1.53% 0.00% 0.31% 1.23% 10.12% 3.37% 11.35% 0.92% 10.74% 0.31% 1.53% 49.08% 0.31% 0.00% 0.31% 1.23%	144 28 0 1 7 147 59 200 38 157 1 6 788 3 1 6 22	8.27% 1.61% 0.00% 0.06% 0.40% 8.44% 3.39% 11.49% 2.18% 9.02% 0.06% 0.34% 45.26% 0.17% 0.06% 0.34% 1.26%	11 2 0 0 1 10 4 17 3 11 0 1 60	7.47% 1.62% 0.00% 0.10% 0.71% 7.37% 2.83% 12.22% 2.12% 7.58% 0.10% 0.61% 42.73% 0.30% 0.00% 0.10% 1.72%	28 3 0 1 10 33 9 29 6 22 14 0 154 2 1 3 3	9.10% 1.45% 0.19% 0.46% 5.29% 6.42% 1.21% 7.76% 0.86% 9.77% 0.78% 0.05% 43.34% 1.02% 1.48% 0.91% 0.43%
No Plate Out of State Plate Glare on Plate Illegible Plate Plate Obstructed Windshield Glare Driver Obstructed Car Obstructed Emergency Vehicle No DMV Match Found LASD Expired Other Total Framing of Plate Focus / Clarity of Plate Dark Interior Framing of Driver Focus / Clarity of Driver	4 2 0 0 1 1 3 13 2 9 0 1 36	5.06% 2.53% 0.00% 0.00% 1.27% 1.27% 3.80% 16.46% 2.53% 11.39% 0.00% 1.27% 45.57% 0.00% 0.00% 0.00% 0.00%	8 2 0 0 1 11 4 12 1 12 0 2 53 0 0	7.67% 1.53% 0.00% 0.31% 1.23% 10.12% 3.37% 11.35% 0.92% 10.74% 0.31% 1.53% 49.08% 0.31% 0.00% 0.31% 1.23% 0.31%	144 28 0 1 7 147 59 200 38 157 1 6 788 3 1 6 22 1	8.27% 1.61% 0.00% 0.06% 0.40% 8.44% 3.39% 11.49% 2.18% 9.02% 0.06% 0.34% 45.26% 0.17% 0.06% 0.34% 1.26% 0.06%	11 2 0 0 1 10 4 17 3 11 0 1 60 0 0	7.47% 1.62% 0.00% 0.10% 0.71% 7.37% 2.83% 12.22% 2.12% 7.58% 0.10% 0.61% 42.73% 0.30% 0.00% 0.10% 1.72% 0.10%	28 3 0 1 10 33 9 29 6 22 14 0 154 2 1 3 3	9.10% 1.45% 0.19% 0.46% 5.29% 6.42% 1.21% 7.76% 0.86% 9.77% 0.78% 0.05% 43.34% 1.02% 1.48% 0.91% 0.43%
No Plate Out of State Plate Glare on Plate Illegible Plate Plate Obstructed Windshield Glare Driver Obstructed Car Obstructed Emergency Vehicle No DMV Match Found LASD Expired Other Total Framing of Plate Focus / Clarity of Plate Dark Interior Framing of Driver Focus / Clarity of Driver Framing of Car	4 2 0 0 1 1 3 13 2 9 0 1 36 0 0 0 1 0 0 1 1 0 0 0 0 0 0 0 0 0 0 0 0 0	5.06% 2.53% 0.00% 0.00% 1.27% 1.27% 3.80% 16.46% 2.53% 11.39% 0.00% 45.57% 0.00% 0.00% 0.00% 0.00% 0.00%	8 2 0 0 1 11 4 12 1 12 0 2 53 0 0 0	7.67% 1.53% 0.00% 0.31% 1.23% 10.12% 3.37% 11.35% 0.92% 10.74% 0.31% 1.53% 49.08% 0.31% 0.00% 0.31% 1.23% 0.31% 1.23%	144 28 0 1 7 147 59 200 38 157 1 6 788 3 1 6 22 1 13	8.27% 1.61% 0.00% 0.06% 0.40% 8.44% 3.39% 11.49% 2.18% 9.02% 0.06% 0.34% 45.26% 0.17% 0.06% 0.34% 1.26% 0.06% 0.75%	11 2 0 0 1 10 4 17 3 11 0 1 60 0 0 0 2	7.47% 1.62% 0.00% 0.10% 0.71% 7.37% 2.83% 12.22% 2.12% 7.58% 0.10% 0.61% 42.73% 0.30% 0.00% 0.10% 1.72% 0.10% 1.31%	28 3 0 1 10 33 9 29 6 22 14 0 154 2 1 3 3 0	9.10% 1.45% 0.19% 0.46% 5.29% 6.42% 1.21% 7.76% 0.86% 9.77% 0.78% 0.05% 43.34% 1.02% 1.48% 0.91% 0.43% 0.32% 1.58%
No Plate Out of State Plate Glare on Plate Illegible Plate Plate Obstructed Windshield Glare Driver Obstructed Car Obstructed Emergency Vehicle No DMV Match Found LASD Expired Other Total Framing of Plate Focus / Clarity of Plate Dark Interior Framing of Driver Focus / Clarity of Driver Framing of Car Data Error	4 2 0 0 1 1 3 13 2 9 0 1 36 0 0 0 0 1 0 0 1 1 0 0 0 0 0 0 0 0 0 0 0 0 0	5.06% 2.53% 0.00% 0.00% 1.27% 1.27% 3.80% 16.46% 2.53% 11.39% 0.00% 45.57% 0.00% 0.00% 0.00% 0.00% 0.00% 0.00%	8 2 0 0 1 11 4 12 1 12 0 2 53 0 0 0 1 0	7.67% 1.53% 0.00% 0.31% 1.23% 10.12% 3.37% 11.35% 0.92% 10.74% 0.31% 1.53% 49.08% 0.31% 0.00% 0.31% 1.23% 0.31% 0.00%	144 28 0 1 7 147 59 200 38 157 1 6 788 3 1 6 22 1 13	8.27% 1.61% 0.00% 0.06% 0.40% 8.44% 3.39% 11.49% 2.18% 9.02% 0.06% 0.34% 45.26% 0.17% 0.06% 0.34% 1.26% 0.06% 0.75% 0.06%	11 2 0 0 1 10 4 17 3 11 0 1 60 0 0 0 0 0	7.47% 1.62% 0.00% 0.10% 0.71% 7.37% 2.83% 12.22% 2.12% 7.58% 0.10% 0.61% 42.73% 0.30% 0.00% 1.72% 0.10% 1.31% 0.00%	28 3 0 1 10 33 9 29 6 22 14 0 154 2 1 3 3 0 1	9.10% 1.45% 0.19% 0.46% 5.29% 6.42% 1.21% 7.76% 0.86% 9.77% 0.78% 0.05% 43.34% 1.02% 1.48% 0.91% 0.43% 0.32% 1.58% 0.00%
No Plate Out of State Plate Glare on Plate Illegible Plate Plate Obstructed Windshield Glare Driver Obstructed Car Obstructed Emergency Vehicle No DMV Match Found LASD Expired Other Total Framing of Plate Focus / Clarity of Plate Dark Interior Framing of Driver Focus / Clarity of Driver Framing of Car Data Error Exposure	4 2 0 0 1 1 3 13 2 9 0 1 36 0 0 0 0 0 1 0 0 0 0 0 0 0 0 0 0 0 0 0	5.06% 2.53% 0.00% 0.00% 1.27% 1.27% 3.80% 16.46% 2.53% 11.39% 0.00% 45.57% 0.00% 0.00% 0.00% 0.00% 1.27% 0.00% 0.00% 1.27%	8 2 0 0 1 11 4 12 1 12 0 2 53 0 0 0 1 0 1 1 1 1 1 1 1 1 1 1 1 1 1	7.67% 1.53% 0.00% 0.31% 1.23% 10.12% 3.37% 11.35% 0.92% 10.74% 0.31% 1.53% 49.08% 0.31% 0.00% 0.31% 1.23% 0.31% 0.00% 0.31% 1.25% 0.00% 0.92%	144 28 0 1 7 147 59 200 38 157 1 6 788 3 1 6 22 1 13 1	8.27% 1.61% 0.00% 0.06% 0.40% 8.44% 3.39% 11.49% 2.18% 9.02% 0.06% 0.34% 45.26% 0.17% 0.06% 0.34% 1.26% 0.06% 0.75% 0.06% 0.52%	11 2 0 0 1 10 4 17 3 11 0 1 60 0 0 0 2 0 1	7.47% 1.62% 0.00% 0.10% 0.71% 7.37% 2.83% 12.22% 2.12% 7.58% 0.10% 0.61% 42.73% 0.30% 0.00% 1.72% 0.10% 1.31% 0.00% 0.91%	28 3 0 1 10 33 9 29 6 22 14 0 154 2 1 3 3 0 1 0	9.10% 1.45% 0.19% 0.46% 5.29% 6.42% 1.21% 7.76% 0.86% 9.77% 0.78% 0.05% 43.34% 1.02% 1.48% 0.91% 0.43% 0.32% 1.58% 0.00% 0.32%
No Plate Out of State Plate Glare on Plate Illegible Plate Plate Obstructed Windshield Glare Driver Obstructed Emergency Vehicle No DMV Match Found LASD Expired Other Total Framing of Plate Focus / Clarity of Plate Dark Interior Framing of Driver Frous / Clarity of Driver Framing of Car Data Error Exposure Equipment Malfunction	4 2 0 0 1 1 3 13 2 9 0 1 36 0 0 0 0 0 1 0 0 0 0 0 0 0 0 0 0 0 0 0	5.06% 2.53% 0.00% 0.00% 1.27% 1.27% 3.80% 16.46% 2.53% 11.39% 0.00% 45.57% 0.00% 0.00% 0.00% 1.27% 0.00% 1.27% 1.27%	8 2 0 0 1 11 4 12 1 12 0 2 53 0 0 0 1 0 1 1 12 0 2 5 0 0 0 0 0 0 0 0 0 0 0 0 0	7.67% 1.53% 0.00% 0.31% 1.23% 10.12% 3.37% 11.35% 0.92% 10.74% 0.31% 1.53% 49.08% 0.31% 0.00% 0.31% 1.23% 0.31% 0.00% 0.31% 1.25% 0.00% 0.31% 2.15% 0.00% 0.92% 3.07%	144 28 0 1 7 147 59 200 38 157 1 6 788 3 1 6 22 1 13 1 9 208	8.27% 1.61% 0.00% 0.06% 0.40% 8.44% 3.39% 11.49% 2.18% 9.02% 0.06% 0.34% 45.26% 0.17% 0.06% 0.34% 1.26% 0.06% 0.75% 0.06% 0.52% 11.95%	11 2 0 0 1 10 4 17 3 11 0 1 60 0 0 0 2 0 2 0 1 1 1 1 1 1 1 1 1 1 1 1 1	7.47% 1.62% 0.00% 0.10% 0.71% 7.37% 2.83% 12.22% 2.12% 7.58% 0.10% 0.61% 42.73% 0.30% 0.00% 1.72% 0.10% 1.31% 0.00% 0.91% 13.94%	28 3 0 1 10 33 9 29 6 22 14 0 154 2 1 3 3 0 1 0 0 1 0	9.10% 1.45% 0.19% 0.46% 5.29% 6.42% 1.21% 7.76% 0.86% 9.77% 0.78% 0.05% 43.34% 1.02% 1.48% 0.91% 0.43% 0.32% 1.58% 0.00% 0.32% 5.37%
No Plate Out of State Plate Glare on Plate Illegible Plate Plate Obstructed Windshield Glare Driver Obstructed Car Obstructed Emergency Vehicle No DMV Match Found LASD Expired Other Total Framing of Plate Focus / Clarity of Plate Dark Interior Framing of Driver Focus / Clarity of Driver Framing of Car Data Error Exposure	4 2 0 0 1 1 3 13 2 9 0 1 36 0 0 0 0 0 1 0 0 0 0 0 0 0 0 0 0 0 0 0	5.06% 2.53% 0.00% 0.00% 1.27% 1.27% 3.80% 16.46% 2.53% 11.39% 0.00% 45.57% 0.00% 0.00% 0.00% 0.00% 1.27% 0.00% 0.00% 1.27%	8 2 0 0 1 11 4 12 1 12 0 2 53 0 0 0 1 0 1 1 1 1 1 1 1 1 1 1 1 1 1	7.67% 1.53% 0.00% 0.31% 1.23% 10.12% 3.37% 11.35% 0.92% 10.74% 0.31% 1.53% 49.08% 0.31% 0.00% 0.31% 1.23% 0.31% 0.00% 0.31% 1.25% 0.00% 0.92%	144 28 0 1 7 147 59 200 38 157 1 6 788 3 1 6 22 1 13 1	8.27% 1.61% 0.00% 0.06% 0.40% 8.44% 3.39% 11.49% 2.18% 9.02% 0.06% 0.34% 45.26% 0.17% 0.06% 0.34% 1.26% 0.06% 0.75% 0.06% 0.52%	11 2 0 0 1 10 4 17 3 11 0 1 60 0 0 0 2 0 1	7.47% 1.62% 0.00% 0.10% 0.71% 7.37% 2.83% 12.22% 2.12% 7.58% 0.10% 0.61% 42.73% 0.30% 0.00% 1.72% 0.10% 1.31% 0.00% 0.91%	28 3 0 1 10 33 9 29 6 22 14 0 154 2 1 3 3 0 1 0	9.10% 1.45% 0.19% 0.46% 5.29% 6.42% 1.21% 7.76% 0.86% 9.77% 0.78% 0.05% 43.34% 1.02% 1.48% 0.91% 0.43% 0.32% 1.58% 0.00% 0.32%



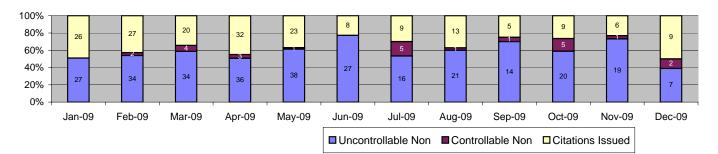
Location 2018: WB Washington Boulevard @ San Pedro Street



Frants	L	Dec-09	3 Mon	th Average	Year to	Date Total	Year to Da	te Average	2008	Average
Events	Quantity	% of Events	Quantity	% of Events	Quantity	% of Events	Quantity	% of Events	Quantity	% of Events
Non Violations	505	93.3%	687	89.8%	5,512	91.7%	510	92.1%	475	77.6%
Violations	36	6.7%	43	10.2%	500	8.3%	43	7.9%	127	22.4%
Total Events	541	100.0%	729	100.0%	6,012	100.0%	553	100.0%	602	100.0%
Violations	Quantity	% of Viol	Quantity	% of Viol	Quantity	% of Viol	Quantity	% of Viol	Quantity	% of Viol
Uncont. Non-Issued Viol	19	52.8%	30	69.5%	312	62.4%	27	61.8%	81	45.1%
Cont. Non-Issued Viol	1	2.8%	1	2.3%	11	2.2%	1	2.0%	13	22.3%
Citations	16	44.4%	12	28.1%	177	35.4%	16	36.2%	33	32.6%
Vehicle Count-All Lanes	1 1	38,138	3	1,452	43	34,022	35	651	3	7,479
Av. Violation Speed		20.50		19.11		9.17		.16		7.82
Av. Issued Speed		20.00		18.89		8.93		.92		7.64
Av. Violation Sec.		14.98		23.68		6.61		.53		2.54
Av. Issued Sec.		8.80		4.65		4.33		87		5.85
Cal. Days/Enforc. Days	31	31	30	30	365	365	31	31	31	31
Daily Citation Yield Cit /Viol. Iss. Rate	0.52	0.01 44%	0.40	0.01 28%	0.48	0.00	0.51	% 0.01	1.08	1.08
Controllable Iss. Rate		94%		92%		94%		70 %		72%
CONTROLLADIE ISS. Rate		Dec-09		th Average		Date Total		nte Average		Average
Non - Violations	Quantity	% of Events	Quantity	% of Events	Quantity	% of Events	Quantity	% of Events	Quantity	% of Events
Rear Axle Violation	0	0.00%	0	0.00%	0	0.00%	0	0.00%	0	0.00%
Gate Down - No Train	0	0.00%	0	0.00%	0	0.00%	0	0.00%	0	0.00%
Train Activation	7	1.29%	12	1.65%	85	1.41%	8	1.45%	8	0.36%
Right Turn	0	0.00%	0	0.00%	0	0.00%	0	0.00%	0	0.00%
No Violation Occurred	498	92.05%	675	92.50%	5427	90.27%	502	90.70%	467	77.21%
Total Non Violations	505	93.35%	687	94.15%	5512	91.68%	510	92.15%	475	77.57%
Non - Issued	Quantity	% of Vial	Quantity						Quantity	
Non - Issued	Quantity 2	% of Viol 5,56%	Quantity 3	% of Viol	Quantity	% of Viol	Quantity	% of Viol	Quantity 11	% of Viol
Non - Issued No Plate Out of State Plate	Quantity 2 1	% of Viol 5.56% 2.78%	Quantity 3						Quantity 11	
No Plate	2	5.56%	3	% of Viol 6.25%	Quantity 41	% of Viol 8.20%	Quantity 3	% of Viol 6.25%	11	% of Viol 7.35%
No Plate Out of State Plate	2	5.56% 2.78%	3	% of Viol 6.25% 2.34%	Quantity 41 7	% of Viol 8.20% 1.40%	Quantity 3	% of Viol 6.25% 2.30%	11 1	% of Viol 7.35% 0.73%
No Plate Out of State Plate Glare on Plate	2 1 0	5.56% 2.78% 0.00%	3 1 0	% of Viol 6.25% 2.34% 0.00%	<i>Quantity</i> 41 7 0	% of Viol 8.20% 1.40% 0.00%	20	% of Viol 6.25% 2.30% 0.00%	11 1 0	% of Viol 7.35% 0.73% 0.05%
No Plate Out of State Plate Glare on Plate Illegible Plate	2 1 0 0	5.56% 2.78% 0.00% 0.00%	3 1 0 0	% of Viol 6.25% 2.34% 0.00% 0.78%	41 7 0 2	% of Viol 8.20% 1.40% 0.00% 0.40%	Quantity 3 1 0 0	% of Viol 6.25% 2.30% 0.00% 0.66%	11 1 0 0	% of Viol 7.35% 0.73% 0.05% 0.36%
No Plate Out of State Plate Glare on Plate Illegible Plate Plate Obstructed	2 1 0 0	5.56% 2.78% 0.00% 0.00% 0.00%	3 1 0 0	% of Viol 6.25% 2.34% 0.00% 0.78% 2.34%	Quantity 41 7 0 2 7	% of Viol 8.20% 1.40% 0.00% 0.40% 1.40%	Quantity 3 1 0 0 1	% of Viol 6.25% 2.30% 0.00% 0.66% 1.97%	11 1 0 0	% of Viol 7.35% 0.73% 0.05% 0.36% 2.19%
No Plate Out of State Plate Glare on Plate Illegible Plate Plate Obstructed Windshield Glare Driver Obstructed Car Obstructed	2 1 0 0 0 1 2 3	5.56% 2.78% 0.00% 0.00% 0.00% 2.78%	3 1 0 0 1 1 2 9	% of Viol 6.25% 2.34% 0.00% 0.78% 2.34% 1.56% 4.69% 21.88%	Quantity 41 7 0 2 7 28 20 80	% of Viol 8.20% 1.40% 0.00% 0.40% 1.40% 5.60% 4.00%	Ouantity 3 1 0 0 1 2 2 7	% of Viol 6.25% 2.30% 0.00% 0.66% 1.97% 5.59% 4.61% 15.13%	11 0 0 0 1 25 4	% of Viol 7.35% 0.73% 0.05% 0.36% 2.19% 1.51% 0.89% 8.39%
No Plate Out of State Plate Glare on Plate Illegible Plate Plate Obstructed Windshield Glare Driver Obstructed Car Obstructed Emergency Vehicle	2 1 0 0 0 1 2 3 4	5.56% 2.78% 0.00% 0.00% 0.00% 2.78% 5.56% 8.33% 11.11%	3 1 0 0 1 1 2 9	% of Viol 6.25% 2.34% 0.00% 0.78% 2.34% 1.56% 4.69% 21.88% 7.81%	Quantity 41 7 0 2 7 28 20 80 33	% of Viol 8.20% 1.40% 0.00% 0.40% 1.40% 5.60% 4.00% 16.00%	Quantity 3 1 0 0 1 2 2 7 3	% of Viol 6.25% 2.30% 0.00% 0.66% 1.97% 5.59% 4.61% 15.13% 6.91%	11 0 0 0 1 25 4 14 3	% of Viol 7.35% 0.73% 0.05% 0.36% 2.19% 1.51% 0.89% 8.39% 0.94%
No Plate Out of State Plate Glare on Plate Illegible Plate Plate Obstructed Windshield Glare Driver Obstructed Car Obstructed Emergency Vehicle No DMV Match Found	2 1 0 0 0 1 2 3 4 6	5.56% 2.78% 0.00% 0.00% 0.00% 2.78% 5.56% 8.33% 11.11% 16.67%	3 1 0 0 1 1 1 2 9	% of Viol 6.25% 2.34% 0.00% 0.78% 2.34% 1.56% 4.69% 21.88% 7.81% 9.38%	Quantity 41 7 0 2 7 28 20 80 33 78	% of Viol 8.20% 1.40% 0.00% 0.40% 1.40% 5.60% 4.00% 16.00% 6.60%	Quantity 3 1 0 0 1 2 2 7 3 6	% of Viol 6.25% 2.30% 0.00% 0.66% 1.97% 5.59% 4.61% 15.13% 6.91% 13.16%	11 0 0 0 1 25 4 14 3	% of Viol 7.35% 0.73% 0.05% 0.36% 2.19% 1.51% 0.89% 8.39% 0.94% 20.86%
No Plate Out of State Plate Glare on Plate Illegible Plate Plate Obstructed Windshield Glare Driver Obstructed Car Obstructed Emergency Vehicle No DMV Match Found LASD Expired	2 1 0 0 0 1 2 3 4 6	5.56% 2.78% 0.00% 0.00% 0.00% 2.78% 5.56% 8.33% 11.11% 16.67% 0.00%	3 1 0 0 1 1 1 2 9 3 4 5	% of Viol 6.25% 2.34% 0.00% 0.78% 2.34% 1.56% 4.69% 21.88% 7.81% 9.38% 12.50%	Quantity 41 7 0 2 7 28 20 80 33 78 16	% of Viol 8.20% 1.40% 0.00% 0.40% 1.40% 5.60% 4.00% 16.00% 6.60% 15.60% 3.20%	Quantity 3 1 0 0 1 2 2 7 3 6 2	% of Viol 6.25% 2.30% 0.00% 0.66% 1.97% 5.59% 4.61% 15.13% 6.91% 13.16% 5.26%	11 0 0 1 25 4 14 3 15 6	% of Viol 7.35% 0.73% 0.05% 0.36% 2.19% 1.51% 0.89% 8.39% 0.94% 20.86% 1.82%
No Plate Out of State Plate Glare on Plate Illegible Plate Plate Obstructed Windshield Glare Driver Obstructed Car Obstructed Emergency Vehicle No DMV Match Found LASD Expired Other	2 1 0 0 0 1 2 3 4 6 0	5.56% 2.78% 0.00% 0.00% 0.00% 2.78% 5.56% 8.33% 11.11% 16.67% 0.00%	3 1 0 0 1 1 1 2 9 3 4 5	% of Viol 6.25% 2.34% 0.00% 0.78% 2.34% 1.56% 4.69% 21.88% 7.81% 9.38% 12.50% 0.00%	Quantity 41 7 0 2 7 0 2 7 28 20 80 33 78 16 0	% of Viol 8.20% 1.40% 0.00% 0.40% 1.40% 5.60% 4.00% 16.00% 6.60% 15.60% 3.20% 0.00%	Quantity 3 1 0 0 1 2 2 7 3 6 2 0	% of Viol 6.25% 2.30% 0.00% 0.66% 1.97% 5.59% 4.61% 15.13% 6.91% 13.16% 5.26% 0.00%	11 0 0 1 25 4 14 3 15 6	% of Viol 7.35% 0.73% 0.05% 0.36% 2.19% 1.51% 0.89% 8.39% 0.94% 20.86% 1.82% 0.00%
No Plate Out of State Plate Glare on Plate Illegible Plate Plate Obstructed Windshield Glare Driver Obstructed Car Obstructed Emergency Vehicle No DMV Match Found LASD Expired	2 1 0 0 0 1 2 3 4 6	5.56% 2.78% 0.00% 0.00% 0.00% 2.78% 5.56% 8.33% 11.11% 16.67% 0.00%	3 1 0 0 1 1 1 2 9 3 4 5	% of Viol 6.25% 2.34% 0.00% 0.78% 2.34% 1.56% 4.69% 21.88% 7.81% 9.38% 12.50%	Quantity 41 7 0 2 7 28 20 80 33 78 16	% of Viol 8.20% 1.40% 0.00% 0.40% 1.40% 5.60% 4.00% 16.00% 6.60% 15.60% 3.20%	Quantity 3 1 0 0 1 2 2 7 3 6 2	% of Viol 6.25% 2.30% 0.00% 0.66% 1.97% 5.59% 4.61% 15.13% 6.91% 13.16% 5.26%	11 0 0 1 25 4 14 3 15 6	% of Viol 7.35% 0.73% 0.05% 0.36% 2.19% 1.51% 0.89% 8.39% 0.94% 20.86% 1.82%
No Plate Out of State Plate Glare on Plate Illegible Plate Plate Obstructed Windshield Glare Driver Obstructed Car Obstructed Emergency Vehicle No DMV Match Found LASD Expired Other Total Framing of Plate	2 1 0 0 0 1 2 3 4 6 0	5.56% 2.78% 0.00% 0.00% 0.00% 2.78% 5.56% 8.33% 11.11% 16.67% 0.00%	3 1 0 0 1 1 1 2 9 3 4 5	% of Viol 6.25% 2.34% 0.00% 0.78% 2.34% 1.56% 4.69% 21.88% 7.81% 9.38% 12.50% 0.00%	Quantity 41 7 0 2 7 0 2 7 28 20 80 33 78 16 0	% of Viol 8.20% 1.40% 0.00% 0.40% 1.40% 5.60% 4.00% 16.00% 6.60% 15.60% 3.20% 0.00%	Quantity 3 1 0 0 1 2 2 7 3 6 2 0	% of Viol 6.25% 2.30% 0.00% 0.66% 1.97% 5.59% 4.61% 15.13% 6.91% 13.16% 5.26% 0.00%	11 0 0 1 25 4 14 3 15 6	% of Viol 7.35% 0.73% 0.05% 0.36% 2.19% 1.51% 0.89% 8.39% 0.94% 20.86% 1.82% 0.00%
No Plate Out of State Plate Glare on Plate Illegible Plate Plate Obstructed Windshield Glare Driver Obstructed Car Obstructed Emergency Vehicle No DMV Match Found LASD Expired Other Total	2 1 0 0 0 1 2 3 4 6 0	5.56% 2.78% 0.00% 0.00% 0.00% 2.78% 5.56% 8.33% 11.11% 16.67% 0.00% 52.78%	3 1 0 0 1 1 2 9 3 4 5 0 0 1 1 2 9 3	% of Viol 6.25% 2.34% 0.00% 0.78% 2.34% 1.56% 4.69% 21.88% 7.81% 9.38% 12.50% 0.00% 69.53%	Quantity 41 7 0 2 7 28 20 80 33 78 16 0 312	% of Viol 8.20% 1.40% 0.00% 0.40% 1.40% 5.60% 4.00% 6.60% 15.60% 3.20% 0.00%	Quantity 3 1 0 0 1 2 2 7 3 6 2 0 27	% of Viol 6.25% 2.30% 0.00% 0.66% 1.97% 5.59% 4.61% 15.13% 6.91% 13.16% 5.26% 0.00%	11 1 0 0 1 25 4 14 3 15 6 0 81	% of Viol 7.35% 0.73% 0.05% 0.36% 2.19% 1.51% 0.89% 8.39% 0.94% 20.86% 1.82% 0.00%
No Plate Out of State Plate Glare on Plate Illegible Plate Plate Obstructed Windshield Glare Driver Obstructed Car Obstructed Emergency Vehicle No DMV Match Found LASD Expired Other Total Framing of Plate Focus / Clarity of Plate Dark Interior	2 1 0 0 0 1 2 3 4 6 0 0 19	5.56% 2.78% 0.00% 0.00% 0.00% 2.78% 5.56% 8.33% 11.11% 16.67% 0.00% 52.78% 0.00% 0.00%	3 1 0 0 1 1 1 2 9 3 4 5 0 30	% of Viol 6.25% 2.34% 0.00% 0.78% 2.34% 1.56% 4.69% 21.88% 7.81% 9.38% 12.50% 0.00% 69.53%	Quantity 41 7 0 2 7 28 20 80 33 78 16 0 312 0 0 1	% of Viol 8.20% 1.40% 0.00% 0.40% 1.40% 5.60% 4.00% 16.00% 6.60% 15.60% 3.20% 0.00% 62.40% 0.00% 0.00%	Quantity 3 1 0 1 2 7 3 6 2 0 27 0 0 0 0 0 0	% of Viol 6.25% 2.30% 0.00% 0.66% 1.97% 5.59% 4.61% 15.13% 6.91% 13.16% 5.26% 0.00% 61.84%	11 1 0 0 1 25 4 14 3 15 6 0 81	% of Viol 7.35% 0.73% 0.05% 0.36% 2.19% 1.51% 0.89% 8.39% 0.94% 20.86% 1.82% 0.00% 45.10% 1.09% 0.89%
No Plate Out of State Plate Glare on Plate Illegible Plate Plate Obstructed Windshield Glare Driver Obstructed Car Obstructed Emergency Vehicle No DMV Match Found LASD Expired Other Total Framing of Plate Focus / Clarity of Plate Dark Interior Framing of Driver	2 1 0 0 0 1 2 3 4 6 0 0 19	5.56% 2.78% 0.00% 0.00% 0.00% 2.78% 5.56% 8.33% 11.11% 16.67% 0.00% 52.78% 0.00% 0.00% 0.00%	3 1 0 0 1 1 1 2 9 3 4 5 0 30	% of Viol 6.25% 2.34% 0.00% 0.78% 2.34% 1.56% 4.69% 21.88% 7.81% 9.38% 12.50% 0.00% 69.53% 0.00% 0.00%	Quantity 41 7 0 2 7 28 20 80 33 78 16 0 312 0 1 0	% of Viol 8.20% 1.40% 0.00% 0.40% 1.40% 5.60% 4.00% 16.00% 6.60% 15.60% 0.00% 62.40% 0.00% 0.00% 0.00%	Quantity 3 1 0 0 1 2 2 7 3 6 2 0 2 0 0 0 0 0 0 0 0	% of Viol 6.25% 2.30% 0.00% 0.66% 1.97% 5.59% 4.61% 15.13% 6.91% 13.16% 5.26% 0.00% 61.84% 0.00% 0.00% 0.00%	11 1 0 0 1 25 4 14 3 15 6 0 81 1	% of Viol 7.35% 0.73% 0.05% 0.36% 2.19% 1.51% 0.89% 8.39% 0.94% 20.86% 1.82% 0.00% 45.10% 1.09% 0.89% 0.68% 0.31%
No Plate Out of State Plate Glare on Plate Illegible Plate Plate Obstructed Windshield Glare Driver Obstructed Emergency Vehicle No DMV Match Found LASD Expired Other Total Framing of Plate Focus / Clarity of Plate Dark Interior Framing of Driver Focus / Clarity of Driver	2 1 0 0 0 1 2 3 4 6 0 0 19 0	5.56% 2.78% 0.00% 0.00% 0.00% 2.78% 5.56% 8.33% 11.11% 16.67% 0.00% 52.78% 0.00% 0.00% 0.00%	3 1 0 0 1 1 1 2 9 3 4 5 0 0 0 0 0 1 1 0 0 0 0 0 0 0 0 0 0 0 0	% of Viol 6.25% 2.34% 0.00% 0.78% 2.34% 1.56% 4.69% 21.88% 7.81% 9.38% 12.50% 0.00% 69.53% 0.00% 0.00% 0.00%	Quantity 41 7 0 2 7 28 20 80 33 78 16 0 312 0 0 1 0 0	% of Viol 8.20% 1.40% 0.00% 1.40% 1.40% 5.60% 4.00% 16.00% 6.60% 15.60% 0.00% 0.00% 0.00% 0.00%	Quantity 3 1 0 0 1 2 2 7 3 6 2 0 2 0 0 0 0 0 0 0 0 0	% of Viol 6.25% 2.30% 0.00% 0.66% 1.97% 5.59% 4.61% 15.13% 6.91% 13.16% 5.26% 0.00% 61.84% 0.00% 0.00% 0.00%	11 1 0 0 1 25 4 14 3 15 6 0 81 1 0 5 1	% of Viol 7.35% 0.73% 0.05% 0.36% 2.19% 1.51% 0.89% 8.39% 0.94% 20.86% 1.82% 0.00% 45.10% 1.09% 0.89% 0.68% 0.31% 0.36%
No Plate Out of State Plate Glare on Plate Illegible Plate Plate Obstructed Windshield Glare Driver Obstructed Emergency Vehicle No DMV Match Found LASD Expired Other Total Framing of Plate Focus / Clarity of Plate Dark Interior Framing of Car	2 1 0 0 0 1 2 3 4 6 0 0 19 0 0	5.56% 2.78% 0.00% 0.00% 0.00% 2.78% 5.56% 8.33% 11.11% 16.67% 0.00% 52.78% 0.00% 0.00% 0.00% 0.00% 2.78%	3 1 0 0 1 1 1 2 9 3 4 5 0 0 0 0 0 1 1 0 0 0 0 0 0 0 0 0 0 0 0	% of Viol 6.25% 2.34% 0.00% 0.78% 2.34% 1.56% 4.69% 21.88% 7.81% 9.38% 12.50% 0.00% 69.53% 0.00% 0.00% 0.00% 0.00%	Quantity 41 7 0 2 7 0 2 7 28 20 80 33 78 16 0 312 0 0 0 0 0 0 0 4	% of Viol 8.20% 1.40% 0.00% 1.40% 5.60% 4.00% 16.00% 6.60% 15.60% 3.20% 0.00% 62.40% 0.00% 0.00% 0.00% 0.00% 0.80%	Quantity 3 1 0 0 1 2 2 7 3 6 2 0 2 0 0 0 0 0 0 0 0 0 0 0 0 0	% of Viol 6.25% 2.30% 0.00% 0.66% 1.97% 5.59% 4.61% 15.13% 6.91% 13.16% 5.26% 0.00% 61.84% 0.00% 0.00% 0.00% 0.00%	11 1 0 0 1 25 4 14 3 15 6 0 81 1 0 5 1	% of Viol 7.35% 0.73% 0.05% 0.36% 2.19% 1.51% 0.89% 8.39% 0.94% 20.86% 1.82% 0.00% 45.10% 1.09% 0.89% 0.68% 0.31% 0.36% 2.03%
No Plate Out of State Plate Glare on Plate Illegible Plate Plate Obstructed Windshield Glare Driver Obstructed Emergency Vehicle No DMV Match Found LASD Expired Other Total Framing of Plate Focus / Clarity of Plate Dark Interior Framing of Car Data Error	2 1 0 0 0 1 2 3 4 6 0 0 19 0 0 0 19	5.56% 2.78% 0.00% 0.00% 0.00% 2.78% 5.56% 8.33% 11.11% 16.67% 0.00% 52.78% 0.00% 0.00% 0.00% 0.00% 0.00% 0.00%	3 1 0 0 1 1 1 2 9 3 4 5 0 30 0 0 0 0 0 1 0 0 0 0 0 0 0 0 0 0 0	% of Viol 6.25% 2.34% 0.00% 0.78% 2.34% 1.56% 4.69% 21.88% 7.81% 9.38% 12.50% 0.00% 69.53% 0.00% 0.00% 0.00% 0.00% 0.00%	Quantity 41 7 0 2 7 28 20 80 33 78 16 0 312 0 0 1 0 0 4 0	% of Viol 8.20% 1.40% 0.00% 1.40% 1.40% 5.60% 4.00% 16.00% 6.60% 15.60% 0.00% 0.00% 0.00% 0.00% 0.00% 0.00% 0.00%	Quantity 3 1 0 0 1 2 2 7 3 6 2 0 2 0 0 0 0 0 0 0 0 0 0 0 0 0 0	% of Viol 6.25% 2.30% 0.00% 0.66% 1.97% 5.59% 4.61% 15.13% 6.91% 13.16% 5.26% 0.00% 61.84% 0.00% 0.00% 0.00% 0.00% 0.00%	11 1 0 0 1 25 4 14 3 15 6 0 81 1 0 5 1 0	% of Viol 7.35% 0.73% 0.05% 0.36% 2.19% 1.51% 0.89% 8.39% 0.94% 20.86% 1.82% 0.00% 45.10% 1.09% 0.89% 0.68% 0.31% 0.36% 2.03% 0.00%
No Plate Out of State Plate Glare on Plate Illegible Plate Plate Obstructed Windshield Glare Driver Obstructed Emergency Vehicle No DMV Match Found LASD Expired Other Total Framing of Plate Focus / Clarity of Plate Dark Interior Framing of Car Data Error Exposure	2 1 0 0 0 1 2 3 4 6 0 0 19 0 0 0 1 0 0 1 0 0 0 0 0 0 0 0 0 0 0 0 0	5.56% 2.78% 0.00% 0.00% 0.00% 2.78% 5.56% 8.33% 11.11% 16.67% 0.00% 52.78% 0.00% 0.00% 0.00% 0.00% 0.00% 0.00% 0.00% 0.00%	3 1 0 0 1 1 1 2 9 3 4 5 0 30 0 0 0 0 0 0 0 0 0 0 0 0 0 0 0 0	% of Viol 6.25% 2.34% 0.00% 2.34% 1.56% 4.69% 21.88% 7.81% 9.38% 12.50% 0.00% 69.53% 0.00% 0.00% 0.00% 0.00% 0.00% 0.00%	Quantity 41 7 0 2 7 28 20 80 33 78 16 0 312 0 0 1 0 0 4 0 0	% of Viol 8.20% 1.40% 0.00% 0.40% 1.40% 5.60% 4.00% 16.00% 6.60% 0.00% 0.00% 0.00% 0.00% 0.80% 0.00%	Quantity 3 1 0 0 1 2 2 7 3 6 2 0 2 0 0 0 0 0 0 0 0 0 0 0 0 0 0 0	% of Viol 6.25% 2.30% 0.00% 0.66% 1.97% 5.59% 4.61% 15.13% 6.91% 13.16% 5.26% 0.00% 61.84% 0.00% 0.00% 0.00% 0.00% 0.00% 0.00% 0.00%	11 1 0 0 1 25 4 14 3 15 6 0 81 1 0 5 1 0 0	% of Viol 7.35% 0.73% 0.05% 0.36% 2.19% 1.51% 0.89% 8.39% 0.94% 20.86% 1.82% 0.00% 45.10% 1.09% 0.89% 0.68% 0.31% 0.36% 2.03% 0.00% 0.63%
No Plate Out of State Plate Glare on Plate Illegible Plate Plate Obstructed Windshield Glare Driver Obstructed Emergency Vehicle No DMV Match Found LASD Expired Other Total Framing of Plate Focus / Clarity of Plate Dark Interior Framing of Car Data Error Exposure Equipment Malfunction	2 1 0 0 0 1 2 3 4 6 0 0 19 0 0 0 1 0 0 1 0 0 0 0 0 0 0 0 0 0 0 0 0	5.56% 2.78% 0.00% 0.00% 0.00% 2.78% 5.56% 8.33% 11.11% 16.67% 0.00% 0.00% 52.78% 0.00% 0.00% 0.00% 0.00% 0.00% 0.00% 0.00% 0.00% 0.00%	3 1 0 0 1 1 1 2 9 3 4 5 0 30 0 0 0 0 0 0 0 0 0 0 0 0 0	% of Viol 6.25% 2.34% 0.00% 2.34% 1.56% 4.69% 21.88% 7.81% 9.38% 12.50% 0.00% 69.53% 0.00% 0.00% 0.00% 0.00% 0.00% 0.00% 0.00% 0.00% 0.00% 0.00%	Quantity 41 7 0 2 7 28 20 80 33 78 16 0 312 0 0 1 0 0 4 0 5	% of Viol 8.20% 1.40% 0.00% 1.40% 5.60% 4.00% 16.00% 6.60% 15.60% 3.20% 0.00% 6.240% 0.00% 0.00% 0.00% 0.00% 0.00% 0.00% 1.00%	Quantity 3 1 0 0 1 2 2 7 3 6 2 0 2 0 0 0 0 0 0 0 0 0 0 0 0 0 0 1	% of Viol 6.25% 2.30% 0.00% 0.66% 1.97% 5.59% 4.61% 15.13% 6.91% 13.16% 5.26% 0.00% 61.84% 0.00% 0.00% 0.00% 0.00% 0.00% 0.00% 0.00% 0.00% 1.64%	11 1 0 0 1 25 4 14 3 15 6 0 81 1 0 5 1 0 0 1 0 1 0 1 0 0 0 0 0 0 0 0 0 0 0 0 0	% of Viol 7.35% 0.73% 0.05% 0.36% 2.19% 1.51% 0.89% 8.39% 0.94% 20.86% 1.82% 0.00% 45.10% 1.09% 0.89% 0.68% 0.31% 0.36% 2.03% 0.00% 0.63% 1.30%
No Plate Out of State Plate Glare on Plate Illegible Plate Plate Obstructed Windshield Glare Driver Obstructed Emergency Vehicle No DMV Match Found LASD Expired Other Total Framing of Plate Focus / Clarity of Plate Dark Interior Framing of Car Data Error Exposure Equipment Malfunction LASD Return	2 1 0 0 0 1 2 3 4 6 0 0 19 0 0 0 1 0 0 1 0 0 0 1 0 0 0 0 0 0 0 0 0 0 0 0 0	5.56% 2.78% 0.00% 0.00% 0.00% 2.78% 5.56% 8.33% 11.11% 16.67% 0.00% 0.00% 0.00% 0.00% 0.00% 0.00% 0.00% 0.00% 0.00% 0.00% 0.00% 0.00% 0.00%	3 1 0 0 1 1 1 2 9 3 4 5 0 30 0 0 0 0 0 0 0 0 0 0 0 0 0	% of Viol 6.25% 2.34% 0.00% 0.78% 2.34% 1.56% 4.69% 21.88% 7.81% 9.38% 12.50% 0.00% 69.53% 0.00% 0.00% 0.00% 0.00% 0.00% 0.00% 0.00% 0.00% 0.00%	Quantity 41 7 0 2 7 28 20 80 33 78 16 0 312 0 0 1 0 0 4 0 0 5 1	% of Viol 8.20% 1.40% 0.00% 1.40% 5.60% 4.00% 16.00% 6.60% 15.60% 3.20% 0.00% 62.40% 0.00% 0.00% 0.00% 0.00% 0.00% 0.00% 0.00% 0.00% 0.00% 0.00%	Quantity 3 1 0 0 1 2 2 7 3 6 2 0 2 0<	% of Viol 6.25% 2.30% 0.00% 0.66% 1.97% 5.59% 4.61% 15.13% 6.91% 13.16% 5.26% 0.00% 61.84% 0.00% 0.00% 0.00% 0.00% 0.00% 0.00% 0.00% 0.00% 0.00% 0.00%	11 1 0 0 1 25 4 14 3 15 6 0 81 1 0 5 1 0 0 1 0 1 0 1 0 0 0 0 0 0 0 0 0 0 0 0 0	% of Viol 7.35% 0.73% 0.05% 0.36% 2.19% 1.51% 0.89% 8.39% 0.94% 20.86% 1.82% 0.00% 45.10% 1.09% 0.89% 0.68% 0.31% 0.36% 2.03% 0.00% 0.63% 1.30% 4.64%
No Plate Out of State Plate Glare on Plate Illegible Plate Plate Obstructed Windshield Glare Driver Obstructed Emergency Vehicle No DMV Match Found LASD Expired Other Total Framing of Plate Focus / Clarity of Plate Dark Interior Framing of Car Data Error Exposure Equipment Malfunction	2 1 0 0 0 1 2 3 4 6 0 0 19 0 0 0 1 0 0 1 0 0 0 0 0 0 0 0 0 0 0 0 0	5.56% 2.78% 0.00% 0.00% 0.00% 2.78% 5.56% 8.33% 11.11% 16.67% 0.00% 0.00% 52.78% 0.00% 0.00% 0.00% 0.00% 0.00% 0.00% 0.00% 0.00% 0.00%	3 1 0 0 1 1 1 2 9 3 4 5 0 30 0 0 0 0 0 0 0 0 0 0 0 0 0	% of Viol 6.25% 2.34% 0.00% 2.34% 1.56% 4.69% 21.88% 7.81% 9.38% 12.50% 0.00% 69.53% 0.00% 0.00% 0.00% 0.00% 0.00% 0.00% 0.00% 0.00% 0.00% 0.00%	Quantity 41 7 0 2 7 28 20 80 33 78 16 0 312 0 0 1 0 0 4 0 5	% of Viol 8.20% 1.40% 0.00% 1.40% 5.60% 4.00% 16.00% 6.60% 15.60% 3.20% 0.00% 6.240% 0.00% 0.00% 0.00% 0.00% 0.00% 0.00% 1.00%	Quantity 3 1 0 0 1 2 2 7 3 6 2 0 2 0 1	% of Viol 6.25% 2.30% 0.00% 0.66% 1.97% 5.59% 4.61% 15.13% 6.91% 13.16% 5.26% 0.00% 61.84% 0.00% 0.00% 0.00% 0.00% 0.00% 0.00% 0.00% 0.00% 1.64%	11 1 0 0 1 25 4 14 3 15 6 0 81 1 0 5 1 0 0 1 0 1 0 1 0 0 0 0 0 0 0 0 0 0 0 0 0	% of Viol 7.35% 0.73% 0.05% 0.36% 2.19% 1.51% 0.89% 8.39% 0.94% 20.86% 1.82% 0.00% 45.10% 1.09% 0.89% 0.68% 0.31% 0.36% 2.03% 0.00% 0.63% 1.30%



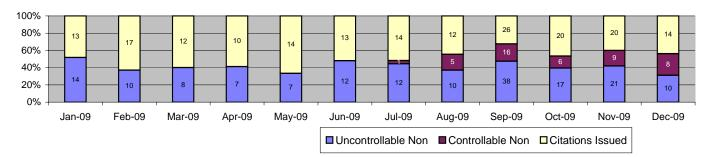
Location 2027: EB Washington Boulevard @ Broadway Street



Fuente	L	Dec-09	3 Mon	th Average	Year to	Date Total	Year to Da	te Average	2008	Average
Events	Quantity	% of Events	Quantity	% of Events	Quantity	% of Events	Quantity	% of Events	Quantity	% of Events
Non Violations	399	95.7%	415	90.5%	6,061	92.3%	475	92.8%	785	91.6%
Violations	18	4.3%	27	9.5%	505	7.7%	37	7.2%	78	8.4%
Total Events	417	100.0%	442	100.0%	6,566	100.0%	512	100.0%	863	100.0%
Violations	Quantity	% of Viol	Quantity	% of Viol	Quantity	% of Viol	Quantity	% of Viol	Quantity	% of Viol
Uncont. Non-Issued Viol	7	38.9%	18	66.3%	293	58.0%	21	56.8%	42	50.3%
Cont. Non-Issued Viol	2	11.1%	2	8.8%	25	5.0%	3	8.2%	15	22.5%
Citations	9	50.0%	7	25.0%	187	37.0%	13	35.0%	21	27.2%
Vehicle Count-All Lanes	1	0,339	1	0,394	34	7,573	38.	408	2	0,634
Av. Violation Speed		18.17		19.90		8.18		.32		7.28
Av. Issued Speed		16.78		19.09		7.70		.78		7.31
Av. Violation Sec.		41.48		26.49		4.84		.42		4.39
Av. Issued Sec.		42.10		4.82	1	2.71	13	.36		9.36
Cal. Days/Enforc. Days	31	31	30	26	365	351	31	29	31	31
Daily Citation Yield	0.29	0.02	0.22	0.01	0.51	0.00	0.42	0.01	0.67	0.67
Cit /Viol. Iss. Rate		50%		25%		37%		%		26%
Controllable Iss. Rate		82%		74%		38%		%		57%
	L	Dec-09	3 Mon	th Average	Year to	Date Total	Year to Da	te Average	2008	Average
Non - Violations	Quantity	% of Events	Quantity	% of Events	Quantity	% of Events	Quantity	% of Events	Quantity	% of Events
Rear Axle Violation	0	0.00%	0	0.00%	1	0.02%	0	0.00%	0	0.00%
Gate Down - No Train	0	0.00%	0	0.00%	0	0.00%	0	0.00%	0	0.00%
Train Activation	3	0.72%	6	1.36%	78	1.19%	6	1.12%	11	0.21%
Right Turn	0	0.00%	0	0.00%	0	0.00%	0	0.00%	0	0.00%
No Violation Occurred	396	94.96%	409	92.60%	5982	91.11%	470	91.72%	774	91.42%
Total Non Violations	399	95.68%	415	93.96%	6061	92.31%	475	92.83%	785	91.62%
	0,,,	25.00 / 0	713	73.70 /0	0001	72.31 /0	4/3	94.0570	765	91.0270
Non - Issued	Quantity	% of Viol	Quantity	% of Viol	Quantity	% of Viol	Quantity	% of Viol	Quantity	% of Viol
Non - Issued	Quantity	% of Viol	Quantity	% of Viol	Quantity	% of Viol	Quantity	% of Viol	Quantity	% of Viol
<i>Non - Issued</i> No Plate	Quantity 0	% of Viol 0.00%	Quantity 2	% of Viol 8.75%	Quantity 32	% of Viol 6.34%	Quantity 2	% of Viol 5.45%	Quantity 6	% of Viol 10.29%
Non - Issued No Plate Out of State Plate	Quantity 0 0	% of Viol 0.00% 0.00% 0.00% 0.00%	Quantity 2 0	% of Viol 8.75% 0.00%	Quantity 32 2	% of Viol 6.34% 0.40%	Quantity 2 0	% of Viol 5.45% 0.39%	Quantity 6	% of Viol 10.29% 0.58%
Non - Issued No Plate Out of State Plate Glare on Plate Illegible Plate Plate Obstructed	0 0 0 0 0 0	% of Viol 0.00% 0.00% 0.00% 0.00% 5.56%	2 0 0 0 0 1	% of Viol 8.75% 0.00% 0.00% 1.25% 3.75%	2 0 2 28	% of Viol 6.34% 0.40% 0.00% 0.40% 5.54%	Quantity 2 0 0 0 2	% of Viol 5.45% 0.39% 0.00% 0.39% 4.67%	Quantity 6 1 0 0 3	% of Viol 10.29% 0.58% 0.00% 0.29% 4.20%
Non - Issued No Plate Out of State Plate Glare on Plate Illegible Plate Plate Obstructed Windshield Glare	0 0 0 0 0 1 1 1	% of Viol 0.00% 0.00% 0.00% 0.00% 5.56%	2 0 0 0 0 1 1 1	% of Viol 8.75% 0.00% 0.00% 1.25% 3.75% 2.50%	2 0 2 28 28	% of Viol 6.34% 0.40% 0.00% 0.40% 5.54%	Quantity 2 0 0 0 2 2 2 2 2	% of Viol 5.45% 0.39% 0.00% 0.39% 4.67% 5.84%	Quantity 6 1 0 0 3 2	% of Viol 10.29% 0.58% 0.00% 0.29% 4.20% 1.74%
Non - Issued No Plate Out of State Plate Glare on Plate Illegible Plate Plate Obstructed Windshield Glare Driver Obstructed	Ouantity 0 0 0 0 1 1 1	% of Viol 0.00% 0.00% 0.00% 0.00% 5.56% 5.56%	Quantity 2 0 0 1 1 2	% of Viol 8.75% 0.00% 0.00% 1.25% 3.75% 2.50% 6.25%	2 0 2 28 28 20	% of Viol 6.34% 0.40% 0.00% 0.40% 5.54% 5.54%	Quantity 2 0 0 2 2 2 2 2 2 2 2	% of Viol 5.45% 0.39% 0.00% 0.39% 4.67% 5.84% 4.28%	Quantity 6 1 0 3 2 2	% of Viol 10.29% 0.58% 0.00% 0.29% 4.20% 1.74%
Non - Issued No Plate Out of State Plate Glare on Plate Illegible Plate Plate Obstructed Windshield Glare Driver Obstructed Car Obstructed	0 0 0 0 1 1 1 1 3	% of Viol 0.00% 0.00% 0.00% 0.00% 5.56% 5.56% 16.67%	Quantity 2 0 0 1 2 8	% of Viol 8.75% 0.00% 0.00% 1.25% 3.75% 2.50% 6.25% 30.00%	Quantity 32 2 0 2 28 28 20 125	% of Viol 6.34% 0.40% 0.00% 0.40% 5.54% 5.54% 3.96% 24.75%	Quantity 2 0 0 2 2 2 2 2 2 9	% of Viol 5.45% 0.39% 0.00% 0.39% 4.67% 5.84% 4.28% 24.51%	Ouantity 6 1 0 0 3 2 17	% of Viol 10.29% 0.58% 0.00% 0.29% 4.20% 1.74% 1.30% 13.19%
Non - Issued No Plate Out of State Plate Glare on Plate Illegible Plate Plate Obstructed Windshield Glare Driver Obstructed Car Obstructed Emergency Vehicle	Quantity	% of Viol 0.00% 0.00% 0.00% 0.00% 5.56% 5.56% 16.67% 5.56%	Quantity 2 0 0 1 2 8 1	% of Viol 8.75% 0.00% 0.00% 1.25% 3.75% 2.50% 6.25% 30.00% 3.75%	Quantity 32 2 0 2 28 28 20 125 23	% of Viol 6.34% 0.40% 0.00% 0.40% 5.54% 5.54% 3.96% 24.75% 4.55%	Quantity 2 0 0 2 2 2 2 2 2 2 2 2 2 2 2 2 2	% of Viol 5.45% 0.39% 0.00% 0.39% 4.67% 5.84% 4.28% 24.51% 5.45%	Ouantity 6 1 0 0 3 2 17 2	% of Viol 10.29% 0.58% 0.00% 0.29% 4.20% 1.74% 1.30% 13.19% 2.75%
Non - Issued No Plate Out of State Plate Glare on Plate Illegible Plate Plate Obstructed Windshield Glare Driver Obstructed Car Obstructed Emergency Vehicle No DMV Match Found	Ouantity 0 0 0 1 1 1 3 1 0	% of Viol 0.00% 0.00% 0.00% 0.00% 5.56% 5.56% 16.67% 5.56% 0.00%	Quantity 2 0 0 1 2 8 1 2	% of Viol 8.75% 0.00% 0.00% 1.25% 3.75% 2.50% 6.25% 30.00% 3.75% 6.25%	2 2 2 2 2 2 2 2 2 2 2 2 2 2 2 2 2 2 2	% of Viol 6.34% 0.40% 0.00% 5.54% 5.54% 3.96% 24.75% 4.55% 5.74%	Quantity 2 0 0 2 2 2 2 9 2 2	% of Viol 5.45% 0.39% 0.00% 0.39% 4.67% 5.84% 4.28% 24.51% 5.45% 4.67%	Ouantity 6 1 0 0 3 2 2 17 2 7	% of Viol 10.29% 0.58% 0.00% 4.20% 1.74% 1.30% 13.19% 2.75% 14.20%
Non - Issued No Plate Out of State Plate Glare on Plate Illegible Plate Plate Obstructed Windshield Glare Driver Obstructed Car Obstructed Emergency Vehicle No DMV Match Found LASD Expired	Ouantity 0 0 0 0 1 1 1 1 0 0 0 0 0 0 0 0 0 0 0	% of Viol 0.00% 0.00% 0.00% 0.00% 5.56% 5.56% 5.56% 16.67% 5.56% 0.00%	Quantity 2 0 0 0 1 2 8 1 2 1 2 1	% of Viol 8.75% 0.00% 0.00% 1.25% 3.75% 6.25% 30.00% 3.75% 6.25% 3.75%	2 28 28 20 125 23 29 4	% of Viol 6.34% 0.40% 0.00% 5.54% 5.54% 3.96% 24.75% 4.55% 5.74% 0.79%	Quantity 2 0 0 0 2 2 2 2 9 2 0 0 0 0 0 0 0 0 0	% of Viol 5.45% 0.39% 0.00% 4.67% 5.84% 4.28% 24.51% 5.45% 4.67% 1.17%	Quantity 6 1 0 0 3 2 2 17 2 7 2	% of Viol 10.29% 0.58% 0.00% 4.20% 1.74% 1.30% 13.19% 2.75% 14.20% 1.74%
Non - Issued No Plate Out of State Plate Glare on Plate Illegible Plate Plate Obstructed Windshield Glare Driver Obstructed Car Obstructed Emergency Vehicle No DMV Match Found LASD Expired Other	Ouantity 0 0 0 0 1 1 1 1 0 0 0 0 0 0 0 0 0 0 0	% of Viol 0.00% 0.00% 0.00% 0.00% 5.56% 5.56% 5.56% 16.67% 5.56% 0.00% 0.00%	Quantity 2 0 0 1 1 2 8 1 2 1 0 1 0	% of Viol 8.75% 0.00% 0.00% 1.25% 3.75% 6.25% 30.00% 3.75% 6.25% 3.75% 0.00%	2 2 2 2 2 2 2 2 2 2 2 2 2 2 2 2 2 2 2	% of Viol 6.34% 0.40% 0.00% 5.54% 5.54% 3.96% 24.75% 4.55% 5.74% 0.79%	Quantity 2 0 0 2 2 2 2 2 2 2 2 2 0 0 0	% of Viol 5.45% 0.39% 0.00% 4.67% 5.84% 4.28% 24.51% 5.45% 4.67% 1.17% 0.00%	Quantity 6 1 0 0 3 2 2 17 2 7 2 0	% of Viol 10.29% 0.58% 0.00% 0.29% 4.20% 1.74% 1.30% 13.19% 2.75% 14.20% 1.74% 0.00%
Non - Issued No Plate Out of State Plate Glare on Plate Illegible Plate Plate Obstructed Windshield Glare Driver Obstructed Car Obstructed Emergency Vehicle No DMV Match Found LASD Expired Other Total	Quantity	% of Viol 0.00% 0.00% 0.00% 0.00% 5.56% 5.56% 5.56% 16.67% 5.56% 0.00% 0.00%	Quantity 2 0 0 1 2 8 1 2 1 0 1 2 1 0 18	% of Viol 8.75% 0.00% 0.00% 1.25% 3.75% 6.25% 30.00% 3.75% 6.25% 0.00%	Quantity 32 2 0 2 28 28 20 125 23 29 4 0 293	% of Viol 6.34% 0.40% 0.00% 0.40% 5.54% 5.54% 3.96% 24.75% 4.55% 5.74% 0.79% 0.00% 58.02%	Quantity 2 0 0 0 2 2 2 2 2 9 2 0 0 21	% of Viol 5.45% 0.39% 0.00% 0.39% 4.67% 5.84% 4.28% 24.51% 5.45% 4.67% 1.17% 0.00% 56.81%	Quantity 6 1 0 3 2 17 2 7 2 0 42	% of Viol 10.29% 0.58% 0.00% 0.29% 4.20% 1.74% 1.30% 13.19% 2.75% 14.20% 1.74% 0.00% 50.29%
Non - Issued No Plate Out of State Plate Glare on Plate Illegible Plate Plate Obstructed Windshield Glare Driver Obstructed Car Obstructed Emergency Vehicle No DMV Match Found LASD Expired Other Total Framing of Plate	Quantity	% of Viol 0.00% 0.00% 0.00% 0.00% 5.56% 5.56% 5.56% 16.67% 5.56% 0.00% 0.00% 38.89%	Quantity 2 0 0 1 2 8 1 2 1 0 18	% of Viol 8.75% 0.00% 0.00% 1.25% 3.75% 2.50% 6.25% 30.00% 3.75% 6.25% 0.00% 66.25%	Quantity 32 2 0 2 28 28 20 125 23 29 4 0 293 11	% of Viol 6.34% 0.40% 0.00% 0.40% 5.54% 5.54% 3.96% 24.75% 4.55% 5.74% 0.79% 0.00% 58.02%	Quantity 2 0 0 0 2 2 2 2 2 2 2 0 0 21	% of Viol 5.45% 0.39% 0.00% 0.39% 4.67% 5.84% 4.28% 24.51% 5.45% 4.67% 1.17% 0.00% 56.81%	Quantity 6 1 0 0 3 2 17 2 7 2 0 42	% of Viol 10.29% 0.58% 0.00% 0.29% 4.20% 1.74% 1.30% 13.19% 2.75% 14.20% 1.74% 0.00% 50.29%
Non - Issued No Plate Out of State Plate Glare on Plate Illegible Plate Plate Obstructed Windshield Glare Driver Obstructed Car Obstructed Emergency Vehicle No DMV Match Found LASD Expired Other Total Framing of Plate Focus / Clarity of Plate	Quantity	% of Viol 0.00% 0.00% 0.00% 0.00% 5.56% 5.56% 5.56% 16.67% 5.56% 0.00% 0.00% 0.00%	Quantity 2 0 0 1 1 2 8 1 2 1 0 18 0 0	% of Viol 8.75% 0.00% 0.00% 1.25% 3.75% 2.50% 6.25% 30.00% 3.75% 0.00% 66.25% 1.25%	Quantity 32 2 0 2 28 28 20 125 23 29 4 0 293 11 2	% of Viol 6.34% 0.40% 0.00% 0.40% 5.54% 5.54% 3.96% 24.75% 4.55% 5.74% 0.79% 0.00% 58.02%	Quantity 2 0 0 0 2 2 2 2 2 2 2 0 0 21 0 0	% of Viol 5.45% 0.39% 0.00% 0.39% 4.67% 5.84% 4.28% 24.51% 5.45% 4.67% 1.17% 0.00% 56.81%	Quantity 6 1 0 0 3 2 17 2 7 2 0 42	% of Viol 10.29% 0.58% 0.00% 0.29% 4.20% 1.74% 1.30% 2.75% 14.20% 1.74% 0.00% 50.29%
Non - Issued No Plate Out of State Plate Glare on Plate Illegible Plate Plate Obstructed Windshield Glare Driver Obstructed Car Obstructed Emergency Vehicle No DMV Match Found LASD Expired Other Total Framing of Plate Focus / Clarity of Plate Dark Interior	Quantity	% of Viol 0.00% 0.00% 0.00% 0.00% 5.56% 5.56% 5.56% 16.67% 5.56% 0.00% 0.00% 0.00% 0.00%	Quantity 2 0 0 1 1 2 8 1 2 1 0 18 0 0 0 0	% of Viol 8.75% 0.00% 0.00% 1.25% 3.75% 2.50% 6.25% 30.00% 3.75% 6.25% 0.00% 66.25% 1.25% 1.25%	Quantity 32 2 0 2 28 28 20 125 23 29 4 0 293 11 2 0	% of Viol 6.34% 0.40% 0.00% 5.54% 5.54% 3.96% 24.75% 4.55% 5.74% 0.79% 0.00% 58.02%	Quantity 2 0 0 0 2 2 2 2 9 2 2 0 0 21 0 0 0 0	% of Viol 5.45% 0.39% 0.00% 0.39% 4.67% 5.84% 4.28% 24.51% 5.45% 4.67% 1.17% 0.00% 56.81% 3.11% 0.78% 0.00%	Quantity 6 1 0 3 2 17 2 7 2 0 42 4 1 0	% of Viol 10.29% 0.58% 0.00% 4.20% 1.74% 1.30% 13.19% 2.75% 14.20% 1.74% 0.00% 50.29% 4.49% 2.75% 0.00%
Non - Issued No Plate Out of State Plate Glare on Plate Illegible Plate Plate Obstructed Windshield Glare Driver Obstructed Car Obstructed Emergency Vehicle No DMV Match Found LASD Expired Other Total Framing of Plate Focus / Clarity of Plate Dark Interior Framing of Driver	Quantity	% of Viol 0.00% 0.00% 0.00% 0.00% 5.56% 5.56% 5.56% 16.67% 5.56% 0.00% 0.00% 0.00% 0.00% 0.00% 0.00%	Quantity 2 0 0 0 1 1 2 8 1 2 1 0 1 0 0 0 0 0 0 0 0	% of Viol 8.75% 0.00% 1.25% 3.75% 2.50% 6.25% 30.00% 3.75% 6.25% 3.75% 6.25% 1.25% 1.25% 0.00% 0.00%	Quantity 32 2 0 2 28 28 20 125 23 29 4 0 293 11 2 0 2 2	% of Viol 6.34% 0.40% 0.40% 5.54% 5.54% 3.96% 24.75% 4.55% 5.74% 0.79% 0.00% 58.02% 2.18% 0.40% 0.40%	Quantity 2 0 0 0 2 2 2 2 2 2 2 0 0 21 0 0 0 0 0 0	% of Viol 5.45% 0.39% 0.00% 4.67% 5.84% 4.28% 24.51% 5.45% 4.67% 1.17% 0.00% 56.81% 3.11% 0.78% 0.00% 0.78%	Quantity 6 1 0 0 3 2 2 17 2 7 2 0 42 4 1 0 0	% of Viol 10.29% 0.58% 0.00% 0.29% 4.20% 1.74% 1.30% 13.19% 2.75% 14.20% 1.74% 0.00% 50.29% 4.49% 2.75% 0.00%
Non - Issued No Plate Out of State Plate Glare on Plate Illegible Plate Plate Obstructed Windshield Glare Driver Obstructed Car Obstructed Emergency Vehicle No DMV Match Found LASD Expired Other Total Framing of Plate Focus / Clarity of Plate Dark Interior Framing of Driver Focus / Clarity of Driver	Quantity	% of Viol 0.00% 0.00% 0.00% 5.56% 5.56% 5.56% 0.00% 0.00% 0.00% 0.00% 0.00% 0.00% 0.00% 0.00% 0.00%	Quantity 2	% of Viol 8.75% 0.00% 1.25% 3.75% 2.50% 6.25% 30.00% 3.75% 6.25% 1.25% 1.25% 0.00% 0.00% 0.00%	Quantity 32 2 0 2 28 28 20 125 23 29 4 0 293 11 2 0 2 1	% of Viol 6.34% 0.40% 0.00% 5.54% 5.54% 3.96% 24.75% 4.55% 5.74% 0.79% 0.00% 58.02% 2.18% 0.40% 0.40% 0.40%	Quantity 2 0 0 0 2 2 2 2 2 2 2 0 0 0 0 0 0 0 0 0 0 0	% of Viol 5.45% 0.39% 0.00% 4.67% 5.84% 4.28% 24.51% 5.45% 4.67% 1.17% 0.00% 56.81% 3.11% 0.78% 0.00% 0.78%	Quantity 6 1 0 0 3 2 2 17 2 7 2 0 42 4 1 0 0 0	% of Viol 10.29% 0.58% 0.00% 4.20% 1.74% 1.30% 13.19% 2.75% 14.20% 1.74% 0.00% 50.29% 4.49% 2.75% 0.00% 0.00%
Non - Issued No Plate Out of State Plate Glare on Plate Illegible Plate Plate Obstructed Windshield Glare Driver Obstructed Car Obstructed Emergency Vehicle No DMV Match Found LASD Expired Other Total Framing of Plate Focus / Clarity of Plate Dark Interior Framing of Driver Focus / Clarity of Driver Framing of Car	Quantity	% of Viol 0.00% 0.00% 0.00% 5.56% 5.56% 5.56% 0.00% 0.00% 0.00% 0.00% 0.00% 0.00% 0.00% 0.00% 0.00% 0.00%	Quantity 2	% of Viol 8.75% 0.00% 0.00% 1.25% 3.75% 6.25% 30.00% 3.75% 6.25% 0.00% 6.25% 0.00% 0.00% 0.00% 3.75%	Quantity 32 2 0 2 28 28 20 125 23 29 4 0 293 11 2 0 2 1 5	% of Viol 6.34% 0.40% 0.00% 5.54% 5.54% 3.96% 24.75% 4.55% 5.74% 0.79% 0.00% 58.02% 2.18% 0.40% 0.40% 0.20% 0.99%	Quantity 2 0 0 0 2 2 2 2 2 2 2 0 0 0 0 0 0 0 1	% of Viol 5.45% 0.39% 0.00% 4.67% 5.84% 4.28% 24.51% 5.45% 4.67% 1.17% 0.00% 56.81% 3.11% 0.78% 0.00% 0.78% 0.00% 1.95%	Quantity 6 1 0 0 2 2 17 2 7 2 0 42 4 1 0 0 0 0	% of Viol 10.29% 0.58% 0.00% 4.20% 1.74% 1.30% 13.19% 2.75% 14.20% 1.74% 0.00% 50.29% 4.49% 2.75% 0.00% 0.00% 0.00%
Non - Issued No Plate Out of State Plate Glare on Plate Illegible Plate Plate Obstructed Windshield Glare Driver Obstructed Car Obstructed Emergency Vehicle No DMV Match Found LASD Expired Other Total Framing of Plate Focus / Clarity of Plate Dark Interior Framing of Driver Focus / Clarity of Driver Framing of Car Data Error	Quantity	% of Viol 0.00% 0.00% 0.00% 5.56% 5.56% 5.56% 0.00% 0.00% 0.00% 0.00% 0.00% 0.00% 0.00% 0.00% 0.00% 0.00% 0.00%	Quantity 2	% of Viol 8.75% 0.00% 1.25% 3.75% 6.25% 30.00% 3.75% 6.25% 3.75% 0.00% 66.25% 1.25% 1.25% 0.00% 0.00% 0.00% 0.00%	Quantity 32 2 0 2 28 28 20 125 23 29 4 0 293 11 2 0 2 1 5 0	% of Viol 6.34% 0.40% 0.00% 5.54% 5.54% 3.96% 24.75% 4.55% 5.74% 0.79% 0.00% 58.02% 2.18% 0.40% 0.40% 0.20% 0.99% 0.00%	Quantity 2 0 0 0 2 2 2 2 2 2 0 0 0 0 0 0 0 1 0	% of Viol 5.45% 0.39% 0.00% 4.67% 5.84% 4.28% 24.51% 5.45% 4.67% 1.17% 0.00% 56.81% 0.78% 0.00% 0.78% 0.00% 1.95% 0.00%	Quantity 6 1 0 0 3 2 2 17 2 7 2 0 42 4 1 0 0 0 0 0 0 0	% of Viol 10.29% 0.58% 0.00% 4.20% 1.74% 1.30% 13.19% 2.75% 14.20% 1.74% 0.00% 50.29% 4.49% 2.75% 0.00% 0.00% 0.00% 0.00% 0.00%
Non - Issued No Plate Out of State Plate Glare on Plate Illegible Plate Plate Obstructed Windshield Glare Driver Obstructed Emergency Vehicle No DMV Match Found LASD Expired Other Total Framing of Plate Focus / Clarity of Plate Dark Interior Framing of Driver Focus / Clarity of Driver Framing of Car Data Error Exposure	Quantity	% of Viol 0.00% 0.00% 0.00% 5.56% 5.56% 5.56% 0.00% 0.00% 0.00% 0.00% 0.00% 0.00% 0.00% 0.00% 0.00% 0.00% 0.00%	Quantity	% of Viol 8.75% 0.00% 1.25% 3.75% 2.50% 6.25% 30.00% 3.75% 6.25% 3.75% 0.00% 66.25% 1.25% 0.00% 0.00% 0.00% 0.00% 1.25%	Quantity 32 2 0 2 28 28 20 125 23 29 4 0 293 11 2 0 2 1 5 0 1	% of Viol 6.34% 0.40% 0.00% 5.54% 5.54% 3.96% 24.75% 4.55% 5.74% 0.79% 0.00% 58.02% 2.18% 0.40% 0.40% 0.20% 0.99% 0.00%	Quantity 2 0 0 0 2 2 2 2 9 2 0 0 0 0 0 0 0 0 0 0 0 0 0 0	% of Viol 5.45% 0.39% 0.00% 4.67% 5.84% 4.28% 24.51% 5.45% 4.67% 1.17% 0.00% 56.81% 0.78% 0.00% 0.78% 0.00% 1.95% 0.00% 0.39%	Quantity 6 1 0 3 2 2 17 2 7 2 0 42 4 1 0 0 0 0 0 0 0 0 0	% of Viol 10.29% 0.58% 0.00% 4.20% 1.74% 1.30% 13.19% 2.75% 14.20% 1.74% 0.00% 50.29% 4.49% 2.75% 0.00% 0.00% 0.00% 0.00% 0.00% 1.74%
Non - Issued No Plate Out of State Plate Glare on Plate Illegible Plate Plate Obstructed Windshield Glare Driver Obstructed Emergency Vehicle No DMV Match Found LASD Expired Other Total Framing of Plate Focus / Clarity of Plate Dark Interior Framing of Car Data Error Exposure Equipment Malfunction	Quantity	% of Viol 0.00% 0.00% 0.00% 5.56% 5.56% 5.56% 0.00% 0.00% 0.00% 0.00% 0.00% 0.00% 0.00% 0.00% 0.00% 0.00% 0.00% 0.00% 0.00%	Quantity 2	% of Viol 8.75% 0.00% 1.25% 3.75% 2.50% 6.25% 30.00% 3.75% 6.25% 3.75% 0.00% 66.25% 1.25% 0.00% 0.00% 0.00% 1.25% 0.00% 0.00% 0.00%	Quantity 32 2 0 2 28 28 20 125 23 29 4 0 293 11 2 1 5 0 1 0 1 0	% of Viol 6.34% 0.40% 0.00% 5.54% 5.54% 3.96% 24.75% 4.55% 5.74% 0.79% 0.00% 58.02% 2.18% 0.40% 0.40% 0.20% 0.99% 0.00% 0.20% 0.20%	Quantity 2 0 0 0 2 2 2 2 2 2 0 0 0 0 0 0 0 1 0	% of Viol 5.45% 0.39% 0.00% 4.67% 5.84% 4.28% 24.51% 5.45% 4.67% 1.17% 0.00% 56.81% 0.78% 0.00% 0.78% 0.00% 1.95% 0.00% 0.39% 0.00%	Quantity 6 1 0 0 3 2 2 17 2 7 2 0 42 4 1 0 0 0 0 0 0 0	% of Viol 10.29% 0.58% 0.00% 4.20% 1.74% 1.30% 13.19% 2.75% 14.20% 1.74% 0.00% 50.29% 4.49% 2.75% 0.00% 0.00% 0.14%
Non - Issued No Plate Out of State Plate Glare on Plate Illegible Plate Plate Obstructed Windshield Glare Driver Obstructed Emergency Vehicle No DMV Match Found LASD Expired Other Total Framing of Plate Focus / Clarity of Plate Dark Interior Framing of Driver Focus / Clarity of Driver Framing of Car Data Error Exposure	Quantity	% of Viol 0.00% 0.00% 0.00% 5.56% 5.56% 5.56% 0.00% 0.00% 0.00% 0.00% 0.00% 0.00% 0.00% 0.00% 0.00% 0.00% 0.00%	Quantity 2	% of Viol 8.75% 0.00% 1.25% 3.75% 2.50% 6.25% 30.00% 3.75% 6.25% 3.75% 0.00% 66.25% 1.25% 0.00% 0.00% 0.00% 0.00% 1.25%	Quantity 32 2 0 2 28 28 20 125 23 29 4 0 293 11 2 0 2 1 5 0 1	% of Viol 6.34% 0.40% 0.00% 5.54% 5.54% 3.96% 24.75% 4.55% 5.74% 0.79% 0.00% 58.02% 2.18% 0.40% 0.40% 0.20% 0.99% 0.00%	Quantity 2 0 0 0 2 2 2 2 2 2 0 0 0 0 0 0 0 0 0 0 0 0 0 0	% of Viol 5.45% 0.39% 0.00% 4.67% 5.84% 4.28% 24.51% 5.45% 4.67% 1.17% 0.00% 56.81% 0.78% 0.00% 0.78% 0.00% 1.95% 0.00% 0.39%	Quantity 6 1 0 3 2 2 17 2 7 2 0 42 4 1 0 0 0 0 0 0 0 0 0 0 0 10	% of Viol 10.29% 0.58% 0.00% 4.20% 1.74% 1.30% 13.19% 2.75% 14.20% 1.74% 0.00% 50.29% 4.49% 2.75% 0.00% 0.00% 0.00% 0.00% 0.00% 1.74%



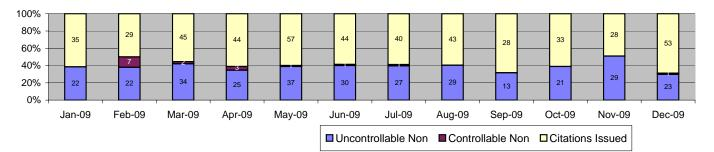
Location 2036: SB Flower Street @ 18th Street



	L	Dec-09	3 Mon	th Average	Year to	Date Total	Year to Da	te Average	2008	Average
Events	Quantity	% of Events	Quantity	% of Events	Quantity	% of Events	Quantity	% of Events	Quantity	% of Events
Non Violations	136	81.0%	172	84.2%	1,559	79.7%	141	78.6%	406	73.6%
Violations	32	19.0%	58	15.8%	396	20.3%	38	21.4%	30	26.4%
Total Events	168	100.0%	230	100.0%	1,955	100.0%	179	100.0%	436	100.0%
Violations	Quantity	% of Viol	Quantity	% of Viol	Quantity	% of Viol	Quantity	% of Viol	Quantity	% of Viol
Uncont. Non-Issued Viol	10	31.3%	25	43.9%	166	41.9%	16	42.0%	13	30.9%
Cont. Non-Issued Viol	8	25.0%	10	17.9%	45	11.4%	6	14.9%	2	27.6%
Citations	14	43.8%	22	38.2%	185	46.7%	17	43.1%	15	41.5%
Vehicle Count-All Lanes		8,812		9,592	8	0,058	7.0	539	6	5,568
Av. Violation Speed		15.60		16.99		6.17		.13		7.29
Av. Issued Speed		16.21		17.19		5.10		.82		8.19
Av. Violation Sec.		26.80		15.92		32.67		.05		8.81
Av. Issued Sec.		14.72		6.46		1.02		65		3.36
	21	21	20	20	265	265	21	21	21	21
Cal. Days/Enforc. Days Daily Citation Yield	31 0.45	0.01	30 0.73	30 0.01	365	365 0.00	31 0.54	31 0.01	0.49	0.49
Cit /Viol. Iss. Rate		44%		38%	0.51	17%		% %		0.49 50%
Controllable Iss. Rate		64%		68%		30%		/0 %		30 /8 39%
		Dec-09		th Average		Date Total	-	ite Average		Average
Non - Violations	Quantity	% of Events	Quantity	% of Events	Quantity	% of Events	Quantity	% of Events	Quantity	% of Events
Rear Axle Violation	Quantity	0.00%	1	0.29%	3	0.15%	0	0.19%	1	0.00%
Gate Down - No Train	0	0.00%	0	0.00%	0	0.00%	0	0.00%	0	0.00%
Train Activation	3	1.79%	2	0.87%	25	1.28%	2	1.35%	81	0.36%
Right Turn	0	0.00%	0	0.00%	0	0.00%	0	0.00%	0	0.00%
No Violation Occurred	133	79.17%	169	73.73%	1531	78.31%	138	77.05%	325	73.28%
Total Non Violations	136	80.95%	172	74.89%	1559	79.74%	141	78.59%	406	73.64%
					1007				.00	75.0-170
Non - Issued	Quantity	% of Vial								
Non - Issued No Plate	Quantity 2	% of Viol 6.25%	Quantity 6	% of Viol	Quantity 54	% of Viol	Quantity 5	% of Viol	Quantity 3	% of Viol
Non - Issued No Plate Out of State Plate		% of Viol 6.25% 3.13%	Quantity		Quantity		Quantity		Quantity	
No Plate	2	6.25%	Quantity 6	% of Viol 10.40%	Quantity 54	% of Viol 13.64%	Quantity 5	% of Viol 13.01%	Quantity 3	% of Viol 12.36%
No Plate Out of State Plate	2 1	6.25% 3.13%	Quantity 6 2	% of Viol 10.40% 2.89%	Quantity 54 10	% of Viol 13.64% 2.53%	Quantity 5	% of Viol 13.01% 2.60%	Quantity 3 0	% of Viol 12.36% 0.97%
No Plate Out of State Plate Glare on Plate	2 1 0	6.25% 3.13% 0.00% 6.25% 0.00%	<i>Quantity</i> 6 2 0	% of Viol 10.40% 2.89% 0.00%	Quantity 54 10 0 3 0	% of Viol 13.64% 2.53% 0.00%	Quantity 5 1 0	% of Viol 13.01% 2.60% 0.00% 0.74% 0.00%	<i>Quantity</i> 3 0 0	% of Viol 12.36% 0.97% 0.39% 0.39%
No Plate Out of State Plate Glare on Plate Illegible Plate	2 1 0 2	6.25% 3.13% 0.00% 6.25% 0.00% 0.00%	6 2 0 0	% of Viol 10.40% 2.89% 0.00% 0.00% 1.16%	Quantity 54 10 0 3	% of Viol 13.64% 2.53% 0.00% 0.76%	Ouantity 5 1 0 0 1 1	% of Viol 13.01% 2.60% 0.00% 0.74%	Quantity 3 0 0 0 0 0 0	% of Viol 12.36% 0.97% 0.39% 0.39%
No Plate Out of State Plate Glare on Plate Illegible Plate Plate Obstructed Windshield Glare Driver Obstructed	2 1 0 2 0	6.25% 3.13% 0.00% 6.25% 0.00% 0.00% 12.50%	0 0 0 1 3	% of Viol 10.40% 2.89% 0.00% 0.00% 0.00% 1.16% 4.62%	Quantity 54 10 0 3 0 5 20	% of Viol 13.64% 2.53% 0.00% 0.76% 0.00% 1.26% 5.05%	Ouantity 5 1 0 0 1 1 2	% of Viol 13.01% 2.60% 0.00% 0.74% 0.00% 1.49% 4.83%	Ouantity 3 0 0 0 0 0 0 2	% of Viol 12.36% 0.97% 0.39% 0.39% 0.39% 0.58% 0.97%
No Plate Out of State Plate Glare on Plate Illegible Plate Plate Obstructed Windshield Glare Driver Obstructed Car Obstructed	2 1 0 2 0 0 0 4	6.25% 3.13% 0.00% 6.25% 0.00% 0.00% 12.50% 3.13%	Quantity 6 2 0 0 1 3 1	% of Viol 10.40% 2.89% 0.00% 0.00% 0.00% 1.16% 4.62% 1.73%	Quantity 54 10 0 3 0 5 20 9	% of Viol 13.64% 2.53% 0.00% 0.76% 0.00% 1.26% 5.05% 2.27%	Ouantity 5 1 0 0 1 1 2 1	% of Viol 13.01% 2.60% 0.00% 0.74% 0.00% 1.49% 4.83% 2.23%	Ouantity 3 0 0 0 0 0 2 2	% of Viol 12.36% 0.97% 0.39% 0.39% 0.39% 0.58% 0.97%
No Plate Out of State Plate Glare on Plate Illegible Plate Plate Obstructed Windshield Glare Driver Obstructed Car Obstructed Emergency Vehicle	2 1 0 2 0 0 0 4 1	6.25% 3.13% 0.00% 6.25% 0.00% 0.00% 12.50% 3.13% 0.00%	Quantity 6 2 0 0 1 3 1 3	% of Viol 10.40% 2.89% 0.00% 0.00% 1.16% 4.62% 1.73% 4.62%	Quantity 54 10 0 3 0 5 20 9 21	% of Viol 13.64% 2.53% 0.00% 0.76% 0.00% 1.26% 5.05% 2.27% 5.30%	Quantity 5 1 0 0 1 2 1 2 1 2	% of Viol 13.01% 2.60% 0.00% 0.74% 0.00% 1.49% 4.83% 2.23% 4.46%	Ouantity 3 0 0 0 0 0 2 1	% of Viol 12.36% 0.97% 0.39% 0.39% 0.58% 0.97% 0.58% 2.32%
No Plate Out of State Plate Glare on Plate Illegible Plate Plate Obstructed Windshield Glare Driver Obstructed Car Obstructed Emergency Vehicle No DMV Match Found	2 1 0 2 0 0 4 1 0	6.25% 3.13% 0.00% 6.25% 0.00% 0.00% 12.50% 3.13% 0.00% 0.00%	Quantity 6 2 0 0 1 3 1 3 8	% of Viol 10.40% 2.89% 0.00% 0.00% 1.16% 4.62% 1.73% 4.62% 14.45%	Quantity 54 10 0 3 0 5 20 9 21 37	% of Viol 13.64% 2.53% 0.00% 0.76% 0.00% 1.26% 5.05% 2.27% 5.30% 9.34%	Quantity 5 1 0 0 1 2 1 2 4	% of Viol 13.01% 2.60% 0.00% 0.74% 0.00% 1.49% 4.83% 2.23% 4.46% 10.04%	Ouantity 3 0 0 0 0 0 2 2 1 2	% of Viol 12.36% 0.97% 0.39% 0.39% 0.58% 0.97% 0.58% 2.32% 10.81%
No Plate Out of State Plate Glare on Plate Illegible Plate Plate Obstructed Windshield Glare Driver Obstructed Car Obstructed Emergency Vehicle No DMV Match Found LASD Expired	2 1 0 2 0 0 4 1 0 0	6.25% 3.13% 0.00% 6.25% 0.00% 0.00% 12.50% 3.13% 0.00% 0.00% 0.00%	Quantity 6 2 0 0 0 1 3 1 3 8 2	% of Viol 10.40% 2.89% 0.00% 0.00% 1.16% 4.62% 1.73% 4.62% 14.45% 4.05%	Quantity 54 10 0 3 0 5 20 9 21 37 7	% of Viol 13.64% 2.53% 0.00% 0.76% 0.00% 1.26% 5.05% 2.27% 5.30% 9.34% 1.77%	Quantity 5 1 0 0 0 1 2 1 2 4 1	% of Viol 13.01% 2.60% 0.00% 0.74% 0.00% 1.49% 4.83% 2.23% 4.46% 10.04% 2.60%	Ouantity 3 0 0 0 0 0 2 2 1 2 2	% of Viol 12.36% 0.97% 0.39% 0.39% 0.58% 0.97% 0.58% 2.32% 10.81%
No Plate Out of State Plate Glare on Plate Illegible Plate Plate Obstructed Windshield Glare Driver Obstructed Car Obstructed Emergency Vehicle No DMV Match Found LASD Expired Other	2 1 0 2 0 0 4 1 0 0	6.25% 3.13% 0.00% 6.25% 0.00% 0.00% 12.50% 3.13% 0.00% 0.00% 0.00%	Quantity 6 2 0 0 1 3 1 3 2 0	% of Viol 10.40% 2.89% 0.00% 0.00% 1.16% 4.62% 1.73% 4.62% 14.45% 4.05% 0.00%	Quantity 54 10 0 3 0 5 20 9 21 37 7 0	% of Viol 13.64% 2.53% 0.00% 0.76% 0.00% 1.26% 5.05% 2.27% 5.30% 9.34% 1.77% 0.00%	Quantity 5 1 0 0 0 1 2 1 2 4 1 0	% of Viol 13.01% 2.60% 0.00% 0.74% 0.00% 1.49% 4.83% 2.23% 4.46% 10.04% 2.60% 0.00%	Quantity 3 0 0 0 0 0 2 2 1 2 0	% of Viol 12.36% 0.97% 0.39% 0.39% 0.58% 0.97% 0.58% 2.32% 10.81% 1.16% 0.00%
No Plate Out of State Plate Glare on Plate Illegible Plate Plate Obstructed Windshield Glare Driver Obstructed Car Obstructed Emergency Vehicle No DMV Match Found LASD Expired Other Total	2 1 0 2 0 0 4 1 0 0 0 0	6.25% 3.13% 0.00% 6.25% 0.00% 0.00% 12.50% 3.13% 0.00% 0.00% 0.00%	Quantity 6 2 0 0 1 3 1 3 2 0 25	% of Viol 10.40% 2.89% 0.00% 0.00% 1.16% 4.62% 1.73% 4.62% 14.45% 4.05% 0.00% 43.93%	Quantity 54 10 0 3 0 5 20 9 21 37 7	% of Viol 13.64% 2.53% 0.00% 0.76% 0.00% 1.26% 5.05% 2.27% 5.30% 9.34% 1.77%	Quantity 5 1 0 0 0 1 2 1 2 4 1	% of Viol 13.01% 2.60% 0.00% 0.74% 0.00% 1.49% 4.83% 2.23% 4.46% 10.04% 2.60%	Ouantity 3 0 0 0 0 0 2 2 1 2 2	% of Viol 12.36% 0.97% 0.39% 0.39% 0.58% 0.97% 0.58% 2.32% 10.81%
No Plate Out of State Plate Glare on Plate Illegible Plate Plate Obstructed Windshield Glare Driver Obstructed Car Obstructed Emergency Vehicle No DMV Match Found LASD Expired Other Total Framing of Plate	2 1 0 2 0 0 4 1 0 0 0 0 0	6.25% 3.13% 0.00% 6.25% 0.00% 0.00% 12.50% 3.13% 0.00% 0.00% 0.00% 31.25%	Quantity 6 2 0 0 1 3 1 3 2 0 25 0	% of Viol 10.40% 2.89% 0.00% 0.00% 1.16% 4.62% 1.73% 4.62% 14.45% 4.05% 0.00% 43.93%	Quantity 54 10 0 3 0 5 20 9 21 37 7 0 166	% of Viol 13.64% 2.53% 0.00% 0.76% 0.00% 1.26% 5.05% 2.27% 5.30% 9.34% 1.77% 0.00% 41.92%	Quantity 5 1 0 0 0 1 2 1 2 4 1 0 16 0	% of Viol 13.01% 2.60% 0.00% 0.74% 0.00% 1.49% 4.83% 2.23% 4.46% 10.04% 2.60% 0.00% 42.01%	Quantity 3 0 0 0 0 0 2 2 1 2 2 0 13	% of Viol 12.36% 0.97% 0.39% 0.39% 0.58% 0.97% 0.58% 2.32% 10.81% 1.16% 0.00% 30.89%
No Plate Out of State Plate Glare on Plate Illegible Plate Plate Obstructed Windshield Glare Driver Obstructed Car Obstructed Emergency Vehicle No DMV Match Found LASD Expired Other Total Framing of Plate Focus / Clarity of Plate	2 1 0 2 0 0 4 1 0 0 0 0 0 0 1 0	6.25% 3.13% 0.00% 6.25% 0.00% 0.00% 12.50% 3.13% 0.00% 0.00% 0.00% 0.00% 31.25%	Quantity 6 2 0 0 1 3 1 3 2 0 25 0 0	% of Viol 10.40% 2.89% 0.00% 0.00% 1.16% 4.62% 1.73% 4.62% 14.45% 4.05% 0.00% 0.00%	Quantity 54 10 0 3 0 5 20 9 21 37 7 0 166	% of Viol 13.64% 2.53% 0.00% 0.76% 0.00% 1.26% 5.05% 2.27% 5.30% 9.34% 1.77% 0.00% 41.92%	Quantity 5 1 0 0 0 1 2 1 2 4 1 0 16 0 0	% of Viol 13.01% 2.60% 0.00% 0.74% 0.00% 1.49% 4.83% 2.23% 4.46% 10.04% 2.60% 0.00% 42.01%	Quantity 3 0 0 0 0 0 2 2 1 2 2 0 13 0 0	% of Viol 12.36% 0.97% 0.39% 0.39% 0.58% 0.97% 0.58% 2.32% 10.81% 1.16% 0.00% 30.89%
No Plate Out of State Plate Glare on Plate Illegible Plate Plate Obstructed Windshield Glare Driver Obstructed Car Obstructed Emergency Vehicle No DMV Match Found LASD Expired Other Total Framing of Plate Focus / Clarity of Plate Dark Interior	2 1 0 2 0 0 4 1 0 0 0 0 0 0 0 0 0 0 0 0 0 0 0 0	6.25% 3.13% 0.00% 6.25% 0.00% 0.00% 12.50% 3.13% 0.00% 0.00% 0.00% 0.00% 0.00% 0.00% 0.00%	Quantity 6 2 0 0 1 3 1 3 2 0 25 0 0 0 0 0 0	% of Viol 10.40% 2.89% 0.00% 0.00% 1.16% 4.62% 1.73% 4.62% 14.45% 4.05% 0.00% 0.00% 0.00%	Quantity 54 10 0 3 0 5 20 9 21 37 7 0 166 1 0	% of Viol 13.64% 2.53% 0.00% 0.76% 0.00% 1.26% 5.05% 2.27% 5.30% 9.34% 1.77% 0.00% 41.92% 0.25% 0.25%	Quantity 5 1 0 0 1 2 1 2 4 1 0 16 0 0 0 0 0	% of Viol 13.01% 2.60% 0.00% 0.74% 0.00% 1.49% 4.83% 2.23% 4.46% 10.04% 2.60% 0.00% 42.01%	Quantity 3 0 0 0 0 0 2 1 2 2 1 2 0 13 0 0 0 0	% of Viol 12.36% 0.97% 0.39% 0.39% 0.58% 0.97% 0.58% 2.32% 10.81% 1.16% 0.00% 30.89% 0.00% 0.19%
No Plate Out of State Plate Glare on Plate Illegible Plate Plate Obstructed Windshield Glare Driver Obstructed Car Obstructed Emergency Vehicle No DMV Match Found LASD Expired Other Total Framing of Plate Focus / Clarity of Plate Dark Interior Framing of Driver	2 1 0 2 0 0 4 1 0 0 0 0 0 0 0 0 0 0 0 0 0 0 0 0	6.25% 3.13% 0.00% 6.25% 0.00% 0.00% 12.50% 3.13% 0.00% 0.00% 0.00% 0.00% 0.00% 0.00% 0.00% 0.00%	Quantity 6 2 0 0 0 1 3 1 3 1 3 2 0 2 0 0 0 0 0 0 0 0	% of Viol 10.40% 2.89% 0.00% 0.00% 1.16% 4.62% 1.73% 4.62% 14.45% 4.05% 0.00% 0.00% 0.00%	Quantity 54 10 0 3 0 5 20 9 21 37 7 0 166 1 0 0	% of Viol 13.64% 2.53% 0.00% 0.76% 0.00% 1.26% 5.05% 2.27% 5.30% 9.34% 1.77% 0.00% 41.92% 0.25% 0.25% 0.00%	Quantity 5 1 0 0 1 2 1 2 4 1 0 16 0 0 0 0 0 0 0	% of Viol 13.01% 2.60% 0.00% 0.74% 0.00% 1.49% 4.83% 2.23% 4.46% 10.04% 2.60% 0.00% 42.01% 0.00% 0.37% 0.00%	Quantity 3 0 0 0 0 0 2 2 1 2 2 1 2 0 0 0 0 0 0	% of Viol 12.36% 0.97% 0.39% 0.39% 0.58% 0.97% 0.58% 2.32% 10.81% 1.16% 0.00% 30.89% 0.00% 0.19% 0.77% 0.39%
No Plate Out of State Plate Glare on Plate Illegible Plate Plate Obstructed Windshield Glare Driver Obstructed Car Obstructed Emergency Vehicle No DMV Match Found LASD Expired Other Total Framing of Plate Focus / Clarity of Plate Dark Interior Framing of Driver Focus / Clarity of Driver	2 1 0 2 0 0 4 1 0 0 0 0 0 0 0 0 0 0 0 0 0 0 0 0	6.25% 3.13% 0.00% 6.25% 0.00% 0.00% 12.50% 3.13% 0.00% 0.00% 0.00% 0.00% 0.00% 0.00% 0.00% 0.00% 0.00%	Quantity 6 2 0 0 0 1 3 1 3 1 3 2 0 25 0 0 0 0 0 0 0 0 0	% of Viol 10.40% 2.89% 0.00% 0.00% 1.16% 4.62% 1.73% 4.62% 14.45% 0.00% 4.05% 0.00% 0.00% 0.00%	Quantity 54 10 0 3 0 5 20 9 21 37 7 0 166 1 0 0 0 0 0	% of Viol 13.64% 2.53% 0.00% 0.76% 0.00% 1.26% 5.05% 2.27% 5.30% 9.34% 1.77% 0.00% 41.92% 0.25% 0.25% 0.00% 0.00%	Quantity 5 1 0 0 0 1 2 1 2 4 1 0 16 0 0 0 0 0 0 0 0 0	% of Viol 13.01% 2.60% 0.00% 0.74% 0.00% 1.49% 4.83% 2.23% 4.46% 10.04% 2.60% 0.00% 42.01% 0.00% 0.00% 0.00%	Quantity 3 0 0 0 0 0 2 2 1 2 2 0 13 0 0 0 0 0 0 0 0	% of Viol 12.36% 0.97% 0.39% 0.39% 0.58% 0.97% 0.58% 2.32% 10.81% 1.16% 0.00% 30.89% 0.00% 0.19% 0.77% 0.39%
No Plate Out of State Plate Glare on Plate Illegible Plate Plate Obstructed Windshield Glare Driver Obstructed Car Obstructed Emergency Vehicle No DMV Match Found LASD Expired Other Total Framing of Plate Focus / Clarity of Plate Dark Interior Framing of Driver Focus / Clarity of Driver Framing of Car	2 1 0 2 0 0 4 1 0 0 0 0 0 0 0 0 0 0 0 0 0 0 0 0	6.25% 3.13% 0.00% 6.25% 0.00% 0.00% 12.50% 3.13% 0.00% 0.00% 0.00% 0.00% 0.00% 0.00% 0.00% 0.00% 0.00% 0.00% 0.00% 0.00%	Quantity 6 2 0 0 0 0 1 3 1 3 2 0 25 0 0 0 0 0 0 0 0 0 0	% of Viol 10.40% 2.89% 0.00% 0.00% 1.16% 4.62% 1.73% 4.62% 14.45% 4.05% 0.00% 43.93% 0.00% 0.00% 0.00% 0.00% 0.00%	Quantity 54 10 0 3 0 5 20 9 21 37 7 0 166 1 0 0 0 0 5	% of Viol 13.64% 2.53% 0.00% 0.76% 0.00% 1.26% 5.05% 2.27% 5.30% 9.34% 1.77% 0.00% 41.92% 0.25% 0.05% 0.00% 0.00% 1.26%	Quantity 5 1 0 0 0 1 2 1 2 4 1 0 16 0 0 0 0 0 0 0 0 0 0 0	% of Viol 13.01% 2.60% 0.00% 0.74% 0.00% 1.49% 4.83% 2.23% 4.46% 10.04% 2.60% 0.00% 42.01% 0.00% 0.37% 0.00% 0.00% 0.00% 0.74%	Quantity 3 0 0 0 0 0 2 2 1 2 2 2 2 0 0 0 0 0 0 0 0 0 0 0	% of Viol 12.36% 0.97% 0.39% 0.39% 0.58% 0.97% 0.58% 2.32% 10.81% 1.16% 0.00% 30.89% 0.77% 0.39%
No Plate Out of State Plate Glare on Plate Illegible Plate Plate Obstructed Windshield Glare Driver Obstructed Emergency Vehicle No DMV Match Found LASD Expired Other Total Framing of Plate Focus / Clarity of Plate Dark Interior Framing of Car Data Error	2 1 0 2 0 0 4 1 1 0 0 0 0 0 10	6.25% 3.13% 0.00% 6.25% 0.00% 0.00% 12.50% 3.13% 0.00% 0.00% 0.00% 0.00% 0.00% 0.00% 0.00% 0.00% 0.00% 0.00% 0.00% 0.00%	Quantity 6 2 0 0 0 0 1 3 1 3 2 0 25 0 0 0 0 0 0 0 0 0 0 0	% of Viol 10.40% 2.89% 0.00% 0.00% 1.16% 4.62% 1.73% 4.62% 14.45% 4.05% 0.00% 43.93% 0.00% 0.00% 0.00% 0.00% 0.00%	Quantity 54 10 0 3 0 5 20 9 21 37 7 0 166 1 0 0 0 5 0	% of Viol 13.64% 2.53% 0.00% 0.76% 0.00% 1.26% 5.05% 2.27% 5.30% 9.34% 1.77% 0.00% 41.92% 0.25% 0.05% 0.00% 0.00% 1.26% 0.00%	Quantity 5 1 0 0 0 1 2 1 2 4 1 0 16 0 0 0 0 0 0 0 0 0 0 0 0 0 0	% of Viol 13.01% 2.60% 0.00% 0.74% 0.00% 1.49% 4.83% 2.23% 4.46% 10.04% 2.60% 0.00% 42.01% 0.00% 0.37% 0.00% 0.00% 0.00% 0.74% 0.00%	Quantity 3 0 0 0 0 0 2 2 1 2 2 2 2 2 0 0 0 0 0 0 0 0 0 0 1	% of Viol 12.36% 0.97% 0.39% 0.39% 0.58% 0.97% 0.58% 2.32% 10.81% 1.16% 0.00% 30.89% 0.77% 0.39% 0.77% 0.19%
No Plate Out of State Plate Glare on Plate Illegible Plate Plate Obstructed Windshield Glare Driver Obstructed Car Obstructed Emergency Vehicle No DMV Match Found LASD Expired Other Total Framing of Plate Focus / Clarity of Plate Dark Interior Framing of Driver Focus / Clarity of Driver Framing of Car Data Error Exposure	2 1 0 2 0 0 4 1 0 0 0 0 10 0 0 0 0 0 0 0 0 0 0 0 0 0	6.25% 3.13% 0.00% 6.25% 0.00% 0.00% 12.50% 3.13% 0.00% 0.00% 0.00% 0.00% 0.00% 0.00% 31.25% 0.00% 0.00% 0.00% 0.00% 0.00% 0.00% 0.00%	Quantity 6 2 0 0 0 0 1 3 1 3 2 0 25 0 0 0 0 0 0 0 0 0 0 0 0 0 0	% of Viol 10.40% 2.89% 0.00% 0.00% 1.16% 4.62% 1.73% 4.62% 14.45% 0.00% 4.05% 0.00% 0.00% 0.00% 0.00% 0.00% 0.00% 0.00% 0.00% 0.00%	Quantity 54 10 0 3 0 5 20 9 21 37 7 0 166 1 0 0 0 0 0 0 0 0 0	% of Viol 13.64% 2.53% 0.00% 0.76% 0.00% 1.26% 5.05% 2.27% 5.30% 9.34% 1.77% 0.00% 41.92% 0.25% 0.00% 0.00% 0.00% 1.26% 0.00%	Quantity 5 1 0 0 0 1 2 1 2 4 1 0 16 0 0 0 0 0 0 0 0 0 0 0 0 0 0 0	% of Viol 13.01% 2.60% 0.00% 0.74% 0.00% 1.49% 4.83% 2.23% 4.46% 10.04% 2.60% 0.00% 42.01% 0.00% 0.37% 0.00% 0.00% 0.74% 0.00% 0.00%	Quantity 3 0 0 0 0 0 2 2 1 2 2 2 2 0 0 0 0 0 0 0 0 0 1 0	% of Viol 12.36% 0.97% 0.39% 0.39% 0.58% 0.97% 0.58% 2.32% 10.81% 1.16% 0.00% 30.89% 0.19% 0.77% 0.39% 0.00% 0.77% 0.19% 1.93%
No Plate Out of State Plate Glare on Plate Illegible Plate Plate Obstructed Windshield Glare Driver Obstructed Emergency Vehicle No DMV Match Found LASD Expired Other Total Framing of Plate Focus / Clarity of Plate Dark Interior Framing of Driver Focus / Clarity of Driver Framing of Car Data Error Exposure Equipment Malfunction	2 1 0 2 0 0 4 1 0 0 0 0 10 0 0 0 0 0 0 0 0 0 0 0 0 0	6.25% 3.13% 0.00% 6.25% 0.00% 0.00% 12.50% 3.13% 0.00% 0.00% 0.00% 0.00% 0.00% 0.00% 0.00% 0.00% 0.00% 0.00% 0.00% 0.00% 0.00% 0.00% 0.00%	Quantity 6	% of Viol 10.40% 2.89% 0.00% 0.00% 1.16% 4.62% 1.73% 4.62% 14.45% 0.00% 4.05% 0.00% 0.00% 0.00% 0.00% 0.00% 0.00% 0.00% 0.00% 0.58% 0.00% 0.00% 0.00%	Quantity 54 10 0 3 0 5 20 9 21 37 7 0 166 1 0 0 0 0 0 0 0 0 0 0 0 5	% of Viol 13.64% 2.53% 0.00% 0.76% 0.00% 1.26% 5.05% 2.27% 5.30% 9.34% 1.77% 0.00% 41.92% 0.25% 0.00% 0.00% 1.26% 0.00% 1.26% 0.00%	Quantity 5 1 0 0 0 0 1 2 1 2 4 1 0 16 0 0 0 0 0 0 0 0 0 0 0 0 0 1	% of Viol 13.01% 2.60% 0.00% 0.74% 0.00% 1.49% 4.83% 2.23% 4.46% 10.04% 2.60% 0.00% 42.01% 0.00% 0.37% 0.00% 0.00% 0.74% 0.00% 0.00% 1.86%	Quantity 3 0 0 0 0 0 2 2 1 2 2 2 2 2 2 0 0 0 0 0 0 0 0 0 0 0 0 0 0 0 0 0 0 0	% of Viol 12.36% 0.97% 0.39% 0.39% 0.58% 0.97% 0.58% 2.32% 10.81% 1.16% 0.00% 30.89% 0.77% 0.39% 0.00% 0.77% 0.19% 1.93% 4.63%
No Plate Out of State Plate Glare on Plate Illegible Plate Plate Obstructed Windshield Glare Driver Obstructed Emergency Vehicle No DMV Match Found LASD Expired Other Total Framing of Plate Focus / Clarity of Plate Dark Interior Framing of Driver Focus / Clarity of Driver Framing of Car Data Error Exposure	2 1 0 2 0 0 4 1 0 0 0 0 10 0 0 0 0 0 0 0 0 0 0 0 0 0	6.25% 3.13% 0.00% 6.25% 0.00% 0.00% 12.50% 3.13% 0.00% 0.00% 0.00% 0.00% 0.00% 0.00% 31.25% 0.00% 0.00% 0.00% 0.00% 0.00% 0.00% 0.00%	Quantity 6 2 0 0 0 0 1 3 1 3 2 0 25 0 0 0 0 0 0 0 0 0 0 0 0 0 0	% of Viol 10.40% 2.89% 0.00% 0.00% 1.16% 4.62% 1.73% 4.62% 14.45% 0.00% 4.05% 0.00% 0.00% 0.00% 0.00% 0.00% 0.00% 0.00% 0.00% 0.00%	Quantity 54 10 0 3 0 5 20 9 21 37 7 0 166 1 0 0 0 0 0 0 0 0 0	% of Viol 13.64% 2.53% 0.00% 0.76% 0.00% 1.26% 5.05% 2.27% 5.30% 9.34% 1.77% 0.00% 41.92% 0.25% 0.00% 0.00% 0.00% 1.26% 0.00%	Quantity 5 1 0 0 0 1 2 1 2 4 1 0 16 0 0 0 0 0 0 0 0 0 0 0 0 0 0 0	% of Viol 13.01% 2.60% 0.00% 0.74% 0.00% 1.49% 4.83% 2.23% 4.46% 10.04% 2.60% 0.00% 42.01% 0.00% 0.37% 0.00% 0.00% 0.74% 0.00% 0.00%	Quantity 3 0 0 0 0 0 2 2 1 2 2 2 2 0 0 0 0 0 0 0 0 0 1 0	% of Viol 12.36% 0.97% 0.39% 0.39% 0.58% 0.97% 0.58% 2.32% 10.81% 1.16% 0.00% 30.89% 0.19% 0.77% 0.39% 0.00% 0.77% 0.19% 1.93%



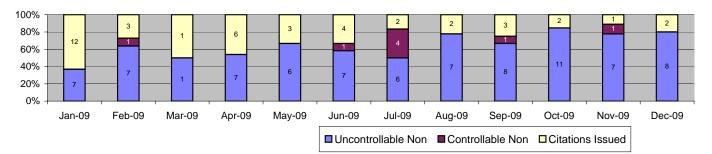
Location 2046: SB Flower to EB 10 Fwy On Ramp



		Dec-09	3 Mon	th Average	Year to	Date Total	Year to Da	ite Average	2008	'Average
Events	Quantity	% of Events	Quantity	% of Events	Quantity	% of Events	Quantity	% of Events	Quantity	% of Events
Non Violations	283	78.6%	264	83.9%	3,819	82.6%	290	81.9%	309	92.4%
Violations	77	21.4%	51	16.1%	807	17.4%	64	18.1%	54	7.6%
Total Events	360	100.0%	315	100.0%	4,626	100.0%	354	100.0%	363	100.0%
Violations	Quantity	% of Viol	Quantity	% of Viol	Quantity	% of Viol	Quantity	% of Viol	Quantity	% of Viol
Uncont. Non-Issued Viol	23	29.9%	21	41.4%	312	38.7%	25	38.2%	24	46.7%
Cont. Non-Issued Viol	1	1.3%	0	0.0%	16	2.0%	1	1.6%	3	2.8%
Citations	53	68.8%	30	58.6%	479	59.4%	39	60.2%	28	50.4%
Vehicle Count-All Lanes	8	5,230	6	6,892	92	23,548	76	979	6	5,241
Av. Violation Speed		20.30		19.86		20.20		.14		20.39
Av. Issued Speed		20.36		19.80		20.22		.14		20.40
Av. Violation Sec.		10.21		10.30		9.00		.22		6.78
Av. Issued Sec.		10.67		8.71	,	7.91		.76		4.51
Cal. Days/Enforc. Days	21	31	20	27	265	254	21	29	21	21
Daily Citation Yield	31 1.71	0.02	30 0.98	0.02	365 1.31	354 0.00	31 1.27	0.02	0.90	0.90
Cit /Viol. Iss. Rate			1 11 11	0.02 59%		0.00 59%		%		0.90 51%
Controllable Iss. Rate		69% 98%		100%		97%		%		91%
		Dec-09		th Average	-	Date Total		nte Average		Average
Non - Violations	Quantity	% of Events	Quantity	% of Events	Quantity	% of Events	Quantity	% of Events	Quantity	% of Events
Rear Axle Violation	0	0.00%	0	0.00%	2	0.04%	0	0.04%	0	0.00%
Gate Down - No Train	0	0.00%	0	0.00%	0	0.00%	0	0.00%	0	0.00%
Train Activation	11	3.06%	7	2.12%	169	3.65%	10	2.86%	11	2.49%
Right Turn	0	0.00%	0	0.00%	0	0.00%	0	0.00%	0	0.00%
No Violation Occurred	272	75.56%	257	81.78%	3648	78.86%	280	78.95%	298	89.93%
Total Non Violations	283	78.61%	264	83.90%	3819	82.56%	290	81.85%	309	92.43%
Non - Issued	Quantity	% of Viol	Quantity	% of Viol	Quantity	% of Viol	Quantity	% of Viol	Quantity	% of Viol
<i>Non - Issued</i> No Plate	Quantity 7	% of Viol 9.09%	<i>Quantity</i> 8	% of Viol 15.13%	Quantity 136	% of Viol 16.85%	<i>Quantity</i> 9	% of Viol 14.67%	<i>Quantity</i>	% of Viol 20.33%
No Plate	7	9.09%	8	15.13%	136	16.85%	9	14.67%	9	20.33%
No Plate Out of State Plate	7	9.09% 1.30%	8 0	15.13% 0.00%	136 9	16.85% 1.12%	9 1	14.67% 1.11%	9	20.33% 1.22%
No Plate Out of State Plate Glare on Plate	7 1 2 2 0	9.09% 1.30% 2.60% 2.60% 0.00%	8 0 0	15.13% 0.00% 0.66%	136 9 3 3 4	16.85% 1.12% 0.37% 0.37% 0.50%	9 1 0 0	14.67% 1.11% 0.67% 0.67% 0.44%	9 1 0 0 0	20.33% 1.22% 0.00% 0.81% 0.81%
No Plate Out of State Plate Glare on Plate Illegible Plate Plate Obstructed Windshield Glare	7 1 2 2 0 2	9.09% 1.30% 2.60% 2.60% 0.00% 2.60%	8 0 0 0 0 0	15.13% 0.00% 0.66% 0.66% 0.66% 1.97%	136 9 3 3 4 26	16.85% 1.12% 0.37% 0.37% 0.50% 3.22%	9 1 0 0 0 0	14.67% 1.11% 0.67% 0.67% 0.44% 3.33%	9 1 0 0 0 0 3	20.33% 1.22% 0.00% 0.81% 0.81% 0.00%
No Plate Out of State Plate Glare on Plate Illegible Plate Plate Obstructed Windshield Glare Driver Obstructed	7 1 2 2 2 0 2 4	9.09% 1.30% 2.60% 2.60% 0.00% 2.60% 5.19%	8 0 0 0 0 1 2	15.13% 0.00% 0.66% 0.66% 0.66% 1.97% 4.61%	136 9 3 3 4 26 35	16.85% 1.12% 0.37% 0.37% 0.50% 3.22% 4.34%	9 1 0 0 0 2 3	14.67% 1.11% 0.67% 0.67% 0.44% 3.33% 4.67%	9 1 0 0 0 3 2	20.33% 1.22% 0.00% 0.81% 0.81% 0.00% 0.41%
No Plate Out of State Plate Glare on Plate Illegible Plate Plate Obstructed Windshield Glare Driver Obstructed Car Obstructed	7 1 2 2 0 2 0 2 4	9.09% 1.30% 2.60% 2.60% 0.00% 2.60% 5.19% 1.30%	8 0 0 0 0 1 2	15.13% 0.00% 0.66% 0.66% 0.66% 1.97% 4.61% 0.00%	136 9 3 3 4 26 35 7	16.85% 1.12% 0.37% 0.37% 0.50% 3.22% 4.34% 0.87%	9 1 0 0 0 2 3	14.67% 1.11% 0.67% 0.67% 0.44% 3.33% 4.67% 0.44%	9 1 0 0 0 0 3 2	20.33% 1.22% 0.00% 0.81% 0.81% 0.00% 0.41% 2.44%
No Plate Out of State Plate Glare on Plate Illegible Plate Plate Obstructed Windshield Glare Driver Obstructed Car Obstructed Emergency Vehicle	7 1 2 2 0 2 4 1	9.09% 1.30% 2.60% 2.60% 0.00% 2.60% 5.19% 1.30%	8 0 0 0 0 1 2 0	15.13% 0.00% 0.66% 0.66% 0.66% 1.97% 4.61% 0.00% 1.32%	136 9 3 3 4 26 35 7 13	16.85% 1.12% 0.37% 0.37% 0.50% 3.22% 4.34% 0.87% 1.61%	9 1 0 0 0 2 3 0	14.67% 1.11% 0.67% 0.67% 0.44% 3.33% 4.67% 0.44% 1.78%	9 1 0 0 0 3 2 1	20.33% 1.22% 0.00% 0.81% 0.81% 0.00% 0.41% 2.44% 0.81%
No Plate Out of State Plate Glare on Plate Illegible Plate Plate Obstructed Windshield Glare Driver Obstructed Car Obstructed Emergency Vehicle No DMV Match Found	7 1 2 2 0 2 4 1 1 3	9.09% 1.30% 2.60% 2.60% 0.00% 2.60% 5.19% 1.30% 1.30% 3.90%	8 0 0 0 0 1 2 0 1 6	15.13% 0.00% 0.66% 0.66% 0.66% 1.97% 4.61% 0.00% 1.32% 11.18%	136 9 3 3 4 26 35 7 13 65	16.85% 1.12% 0.37% 0.37% 0.50% 3.22% 4.34% 0.87% 1.61% 8.05%	9 1 0 0 0 2 3 0 1 6	14.67% 1.11% 0.67% 0.67% 0.44% 3.33% 4.67% 0.44% 1.78% 8.67%	9 1 0 0 0 3 2 1 1 4	20.33% 1.22% 0.00% 0.81% 0.81% 0.00% 0.41% 2.44% 0.81% 9.76%
No Plate Out of State Plate Glare on Plate Illegible Plate Plate Obstructed Windshield Glare Driver Obstructed Car Obstructed Emergency Vehicle No DMV Match Found LASD Expired	7 1 2 2 0 2 4 1 1 3	9.09% 1.30% 2.60% 2.60% 0.00% 2.60% 5.19% 1.30% 1.30% 0.00%	8 0 0 0 0 1 2 0 1 6 3	15.13% 0.00% 0.66% 0.66% 0.66% 1.97% 4.61% 0.00% 1.32% 11.18% 5.26%	136 9 3 3 4 26 35 7 13 65	16.85% 1.12% 0.37% 0.37% 0.50% 3.22% 4.34% 0.87% 1.61% 8.05% 1.36%	9 1 0 0 0 2 3 0 1 6	14.67% 1.11% 0.67% 0.67% 0.44% 3.33% 4.67% 0.44% 1.78% 8.67%	9 1 0 0 0 3 2 1 1 4 3	20.33% 1.22% 0.00% 0.81% 0.81% 0.00% 0.41% 2.44% 0.81% 9.76% 10.16%
No Plate Out of State Plate Glare on Plate Illegible Plate Plate Obstructed Windshield Glare Driver Obstructed Car Obstructed Emergency Vehicle No DMV Match Found LASD Expired Other	7 1 2 2 0 2 4 1 1 3 0	9.09% 1.30% 2.60% 2.60% 0.00% 2.60% 5.19% 1.30% 1.30% 0.00% 0.00%	8 0 0 0 0 1 2 0 1 6 3	15.13% 0.00% 0.66% 0.66% 0.66% 1.97% 4.61% 0.00% 1.32% 11.18% 5.26% 0.00%	136 9 3 3 4 26 35 7 13 65 11	16.85% 1.12% 0.37% 0.37% 0.50% 3.22% 4.34% 0.87% 1.61% 8.05% 1.36% 0.00%	9 1 0 0 0 2 3 0 1 6 1	14.67% 1.11% 0.67% 0.67% 0.44% 3.33% 4.67% 0.44% 1.78% 8.67% 1.78% 0.00%	9 1 0 0 0 3 2 1 1 4 3 0	20.33% 1.22% 0.00% 0.81% 0.81% 0.00% 0.41% 2.44% 0.81% 9.76% 10.16% 0.00%
No Plate Out of State Plate Glare on Plate Illegible Plate Plate Obstructed Windshield Glare Driver Obstructed Car Obstructed Emergency Vehicle No DMV Match Found LASD Expired Other Total	7 1 2 2 0 2 4 1 1 3 0 0 2 4 2 2 4 1 2 2 2 3 4 1 1 1 1 1 1 1 1 1 1 1 1 1 1 1 1 1 1	9.09% 1.30% 2.60% 2.60% 0.00% 2.60% 5.19% 1.30% 3.90% 0.00% 29.87%	8 0 0 0 0 1 2 0 1 6 3 0 21	15.13% 0.00% 0.66% 0.66% 0.66% 1.97% 4.61% 0.00% 1.32% 11.18% 5.26% 0.00% 41.45%	136 9 3 3 4 26 35 7 13 65 11 0 312	16.85% 1.12% 0.37% 0.37% 0.50% 3.22% 4.34% 0.87% 1.61% 8.05% 1.36% 0.00% 38.66%	9 1 0 0 0 2 3 0 1 6 1 0 25	14.67% 1.11% 0.67% 0.67% 0.44% 3.33% 4.67% 0.44% 1.78% 8.67% 1.78% 0.00% 38.22%	9 1 0 0 0 3 2 1 1 4 3 0 24	20.33% 1.22% 0.00% 0.81% 0.81% 0.00% 0.41% 2.44% 0.81% 9.76% 10.16% 0.00% 46.75%
No Plate Out of State Plate Glare on Plate Illegible Plate Plate Obstructed Windshield Glare Driver Obstructed Car Obstructed Emergency Vehicle No DMV Match Found LASD Expired Other Total Framing of Plate	7 1 2 2 0 2 4 1 1 3 0 0 2 2 4 2 2 3 0 2 4 1 0 0 0 0 0 0 0 0 0 0 0 0 0 0 0 0 0 0	9.09% 1.30% 2.60% 2.60% 0.00% 2.60% 5.19% 1.30% 1.30% 0.00% 2.987%	8 0 0 0 0 1 2 0 1 6 3 0 21	15.13% 0.00% 0.66% 0.66% 0.66% 1.97% 4.61% 0.00% 1.32% 11.18% 5.26% 0.00% 41.45%	136 9 3 3 4 26 35 7 13 65 11 0 312	16.85% 1.12% 0.37% 0.37% 0.50% 3.22% 4.34% 0.87% 1.61% 8.05% 1.36% 0.00% 38.66%	9 1 0 0 0 2 3 0 1 6 1 0 25	14.67% 1.11% 0.67% 0.67% 0.44% 3.33% 4.67% 0.44% 1.78% 8.67% 1.78% 0.00% 38.22%	9 1 0 0 0 3 2 1 1 4 3 0 24	20.33% 1.22% 0.00% 0.81% 0.81% 0.00% 0.41% 2.44% 0.81% 9.76% 10.16% 0.00% 46.75%
No Plate Out of State Plate Glare on Plate Illegible Plate Plate Obstructed Windshield Glare Driver Obstructed Car Obstructed Emergency Vehicle No DMV Match Found LASD Expired Other Total Framing of Plate Focus / Clarity of Plate	7 1 2 2 0 2 4 1 1 3 0 0 2 3 0 2 4 1 1 0 0 0 0 0 0 0 0 0 0 0 0 0 0 0 0 0	9.09% 1.30% 2.60% 2.60% 0.00% 2.60% 5.19% 1.30% 3.90% 0.00% 0.00% 29.87% 0.00%	8 0 0 0 0 1 2 0 1 6 3 0 21	15.13% 0.00% 0.66% 0.66% 0.66% 1.97% 4.61% 0.00% 1.32% 11.18% 5.26% 0.00% 41.45% 0.00%	136 9 3 3 4 26 35 7 13 65 11 0 312	16.85% 1.12% 0.37% 0.37% 0.50% 3.22% 4.34% 0.87% 1.61% 8.05% 1.36% 0.00% 38.66%	9 1 0 0 0 2 3 0 1 6 1 0 25	14.67% 1.11% 0.67% 0.67% 0.44% 3.33% 4.67% 0.44% 1.78% 8.67% 1.78% 0.00% 38.22%	9 1 0 0 0 3 2 1 1 4 3 0 24	20.33% 1.22% 0.00% 0.81% 0.81% 0.00% 0.41% 2.44% 0.81% 9.76% 10.16% 0.00% 46.75% 0.00%
No Plate Out of State Plate Glare on Plate Illegible Plate Plate Obstructed Windshield Glare Driver Obstructed Car Obstructed Emergency Vehicle No DMV Match Found LASD Expired Other Total Framing of Plate Focus / Clarity of Plate Dark Interior	7 1 2 2 0 2 4 1 1 3 0 0 2 3	9.09% 1.30% 2.60% 2.60% 0.00% 2.60% 5.19% 1.30% 1.30% 0.00% 0.00% 0.00% 0.00% 0.00%	8 0 0 0 0 1 2 0 1 6 3 0 21	15.13% 0.00% 0.66% 0.66% 0.66% 1.97% 4.61% 0.00% 1.32% 11.18% 5.26% 0.00% 41.45% 0.00% 0.00%	136 9 3 3 4 26 35 7 13 65 11 0 312 0 2	16.85% 1.12% 0.37% 0.37% 0.50% 3.22% 4.34% 0.87% 1.61% 8.05% 1.36% 0.00% 38.66% 0.00% 0.25% 0.12%	9 1 0 0 0 2 3 0 1 6 1 0 25	14.67% 1.11% 0.67% 0.67% 0.44% 3.33% 4.67% 0.44% 1.78% 8.67% 1.78% 0.00% 38.22% 0.00%	9 1 0 0 0 3 2 1 1 4 3 0 24	20.33% 1.22% 0.00% 0.81% 0.81% 0.00% 0.41% 2.44% 0.81% 9.76% 10.16% 0.00% 46.75% 0.00% 0.00%
No Plate Out of State Plate Glare on Plate Illegible Plate Plate Obstructed Windshield Glare Driver Obstructed Car Obstructed Emergency Vehicle No DMV Match Found LASD Expired Other Total Framing of Plate Focus / Clarity of Plate Dark Interior Framing of Driver	7 1 2 2 0 2 4 1 1 3 0 0 23	9.09% 1.30% 2.60% 2.60% 0.00% 2.60% 5.19% 1.30% 1.30% 0.00% 0.00% 0.00% 0.00% 0.00% 0.00%	8 0 0 0 0 1 2 0 1 6 3 0 21	15.13% 0.00% 0.66% 0.66% 0.66% 1.97% 4.61% 0.00% 1.32% 11.18% 5.26% 0.00% 41.45% 0.00% 0.00% 0.00%	136 9 3 3 4 26 35 7 13 65 11 0 312 0 2	16.85% 1.12% 0.37% 0.37% 0.50% 3.22% 4.34% 0.87% 1.61% 8.05% 1.36% 0.00% 38.66% 0.00% 0.25% 0.12% 0.00%	9 1 0 0 0 2 3 0 1 6 1 0 25	14.67% 1.11% 0.67% 0.67% 0.44% 3.33% 4.67% 0.44% 1.78% 8.67% 1.78% 0.00% 38.22% 0.00% 0.02% 0.00%	9 1 0 0 0 3 2 1 1 4 3 0 24	20.33% 1.22% 0.00% 0.81% 0.81% 0.00% 0.41% 2.44% 0.81% 9.76% 10.16% 0.00% 46.75% 0.00% 0.00% 0.00%
No Plate Out of State Plate Glare on Plate Illegible Plate Plate Obstructed Windshield Glare Driver Obstructed Car Obstructed Emergency Vehicle No DMV Match Found LASD Expired Other Total Framing of Plate Focus / Clarity of Plate Dark Interior Framing of Driver Focus / Clarity of Driver	7 1 2 2 0 2 4 1 1 3 0 0 23 0 0 0 0 0 0 0	9.09% 1.30% 2.60% 2.60% 0.00% 2.60% 5.19% 1.30% 1.30% 0.00% 0.00% 0.00% 0.00% 0.00% 0.00%	8 0 0 0 0 1 2 0 1 6 3 0 21 0 0 0 0 0 1 0 0 1 0 0 0 0 0 0 0 0 0 0 0 0 0	15.13% 0.00% 0.66% 0.66% 0.66% 1.97% 4.61% 0.00% 1.32% 11.18% 5.26% 0.00% 41.45% 0.00% 0.00% 0.00%	136 9 3 3 4 26 35 7 13 65 11 0 312 0 2 1 0	16.85% 1.12% 0.37% 0.37% 0.50% 3.22% 4.34% 0.87% 1.61% 8.05% 1.36% 0.00% 38.66% 0.00% 0.25% 0.12% 0.00% 0.00%	9 1 0 0 0 2 3 0 1 6 1 0 25	14.67% 1.11% 0.67% 0.67% 0.44% 3.33% 4.67% 0.44% 1.78% 8.67% 1.78% 0.00% 38.22% 0.00% 0.02% 0.00% 0.00%	9 1 0 0 0 3 2 1 1 4 3 0 24	20.33% 1.22% 0.00% 0.81% 0.81% 0.00% 0.41% 2.44% 0.81% 9.76% 10.16% 0.00% 46.75% 0.00% 0.00% 0.00%
No Plate Out of State Plate Glare on Plate Illegible Plate Plate Obstructed Windshield Glare Driver Obstructed Car Obstructed Emergency Vehicle No DMV Match Found LASD Expired Other Total Framing of Plate Focus / Clarity of Plate Dark Interior Framing of Driver Focus / Clarity of Driver Framing of Car	7 1 2 2 0 2 4 1 1 3 0 0 23 0 0 0 0 0 0 0 0	9.09% 1.30% 2.60% 2.60% 0.00% 2.60% 5.19% 1.30% 1.30% 0.00% 0.00% 0.00% 0.00% 0.00% 0.00% 0.00%	8 0 0 0 0 1 2 0 1 6 3 0 21 0 0 0 0 0 0 1 0 0 0 0 0 0 0 0 0 0 0 0 0	15.13% 0.00% 0.66% 0.66% 0.66% 1.97% 4.61% 0.00% 1.32% 11.18% 5.26% 0.00% 41.45% 0.00% 0.00% 0.00% 0.00%	136 9 3 3 4 26 35 7 13 65 11 0 312 0 2 1 0 0 0	16.85% 1.12% 0.37% 0.37% 0.50% 3.22% 4.34% 0.87% 1.61% 8.05% 1.36% 0.00% 38.66% 0.00% 0.25% 0.12% 0.00% 0.00% 0.00%	9 1 0 0 0 2 3 0 1 6 1 0 25	14.67% 1.11% 0.67% 0.67% 0.44% 3.33% 4.67% 0.44% 1.78% 8.67% 1.78% 0.00% 38.22% 0.00% 0.02% 0.00% 0.00%	9 1 0 0 0 3 2 1 1 4 3 0 24 0 0 0 0 0 3 2 1 0 0 0 0 0 0 0 0 0 0 0 0 0 0 0 0 0 0	20.33% 1.22% 0.00% 0.81% 0.81% 0.00% 0.41% 2.44% 0.81% 9.76% 10.16% 0.00% 46.75% 0.00% 0.00% 0.00% 0.00%
No Plate Out of State Plate Glare on Plate Illegible Plate Plate Obstructed Windshield Glare Driver Obstructed Car Obstructed Emergency Vehicle No DMV Match Found LASD Expired Other Total Framing of Plate Focus / Clarity of Plate Dark Interior Framing of Driver Focus / Clarity of Driver Framing of Car Data Error	7 1 2 2 0 2 4 1 1 3 0 0 23 0 0 0 0 0 0 0 0 0 0	9.09% 1.30% 2.60% 2.60% 0.00% 2.60% 5.19% 1.30% 1.30% 0.00% 0.00% 0.00% 0.00% 0.00% 0.00% 0.00% 0.00%	8 0 0 0 0 1 2 0 1 6 3 0 21 0 0 0 0 0 0 1 0 0 0 0 0 0 0 0 0 0 0 0 0	15.13% 0.00% 0.66% 0.66% 0.66% 1.97% 4.61% 0.00% 1.32% 11.18% 5.26% 0.00% 41.45% 0.00% 0.00% 0.00% 0.00% 0.00%	136 9 3 3 4 26 35 7 13 65 11 0 312 0 2 1 0 0 0 0	16.85% 1.12% 0.37% 0.37% 0.50% 3.22% 4.34% 0.87% 1.61% 8.05% 1.36% 0.00% 38.66% 0.00% 0.25% 0.12% 0.00% 0.00% 0.00%	9 1 0 0 0 2 3 0 1 6 1 0 25 0 0 0 0 1 0 0 2 3 0 0 0 0 0 0 0 0 0 0 0 0 0 0 0 0	14.67% 1.11% 0.67% 0.67% 0.44% 3.33% 4.67% 0.44% 1.78% 8.67% 1.78% 0.00% 38.22% 0.00% 0.00% 0.00% 0.00%	9 1 0 0 0 3 2 1 1 4 3 0 24 0 0 0 0 0 3 2 1 0 0 0 0 0 0 0 0 0 0 0 0 0 0 0 0 0 0	20.33% 1.22% 0.00% 0.81% 0.81% 0.00% 0.41% 2.44% 0.81% 9.76% 10.16% 0.00% 46.75% 0.00% 0.00% 0.00% 0.00% 0.00%
No Plate Out of State Plate Glare on Plate Illegible Plate Plate Obstructed Windshield Glare Driver Obstructed Car Obstructed Emergency Vehicle No DMV Match Found LASD Expired Other Total Framing of Plate Focus / Clarity of Plate Dark Interior Framing of Driver Focus / Clarity of Driver Framing of Car Data Error Exposure	7 1 2 2 0 2 4 1 1 3 0 0 23 0 0 0 0 0 0 1	9.09% 1.30% 2.60% 2.60% 0.00% 2.60% 5.19% 1.30% 1.30% 0.00% 0.00% 0.00% 0.00% 0.00% 0.00% 0.00% 0.00% 1.30%	8 0 0 0 0 1 2 0 1 6 3 0 21 0 0 0 0 0 0 0 1 0 0 0 0 0 0 0 0 0 0 0 0 0	15.13% 0.00% 0.66% 0.66% 0.66% 1.97% 4.61% 0.00% 1.32% 11.18% 5.26% 0.00% 41.45% 0.00% 0.00% 0.00% 0.00% 0.00% 0.00% 0.00%	136 9 3 3 4 26 35 7 13 65 11 0 312 0 2 1 0 0 0 0 2	16.85% 1.12% 0.37% 0.37% 0.50% 3.22% 4.34% 0.87% 1.61% 8.05% 1.36% 0.00% 38.66% 0.00% 0.25% 0.12% 0.00% 0.00% 0.00% 0.00%	9 1 0 0 0 2 3 0 1 6 1 0 25 0 0 0 0 0 1 0 0 1 0 0 0 0 0 0 0 0 0 0	14.67% 1.11% 0.67% 0.67% 0.44% 3.33% 4.67% 0.44% 1.78% 8.67% 1.78% 0.00% 38.22% 0.00% 0.00% 0.00% 0.00% 0.00% 0.00%	9 1 0 0 0 3 2 1 1 4 3 0 24 0 0 0 0 0 3 2 1 0 0 0 0 0 0 0 0 0 0 0 0 0 0 0 0 0 0	20.33% 1.22% 0.00% 0.81% 0.81% 0.00% 0.41% 2.44% 0.81% 9.76% 10.16% 0.00% 46.75% 0.00% 0.00% 0.00% 0.00% 0.00% 0.00%
No Plate Out of State Plate Glare on Plate Illegible Plate Plate Obstructed Windshield Glare Driver Obstructed Car Obstructed Emergency Vehicle No DMV Match Found LASD Expired Other Total Framing of Plate Focus / Clarity of Plate Dark Interior Framing of Driver Focus / Clarity of Driver Framing of Car Data Error Exposure Equipment Malfunction	7 1 2 2 0 2 4 1 1 3 0 0 23 0 0 0 0 0 0 1 0 0	9.09% 1.30% 2.60% 2.60% 0.00% 2.60% 5.19% 1.30% 1.30% 0.00% 0.00% 0.00% 0.00% 0.00% 0.00% 0.00% 0.00% 0.00% 0.00% 0.00% 0.00% 0.00%	8 0 0 0 0 1 2 0 1 6 3 0 21 0 0 0 0 0 0 0 1 0 0 0 0 0 0 0 0 0 0 0 0 0	15.13% 0.00% 0.66% 0.66% 1.97% 4.61% 0.00% 1.32% 11.18% 5.26% 0.00% 41.45% 0.00% 0.00% 0.00% 0.00% 0.00% 0.00% 0.00% 0.00%	136 9 3 3 4 26 35 7 13 65 11 0 312 0 2 1 0 0 0 0 2 10	16.85% 1.12% 0.37% 0.37% 0.50% 3.22% 4.34% 0.87% 1.61% 8.05% 1.36% 0.00% 38.66% 0.00% 0.25% 0.12% 0.00% 0.00% 0.00% 0.00%	9 1 0 0 0 2 3 0 1 6 1 0 25 0 0 0 0 0 1 0 0 1 0 0 0 0 0 0 0 0 0 0	14.67% 1.11% 0.67% 0.67% 0.44% 3.33% 4.67% 0.44% 1.78% 8.67% 1.78% 0.00% 38.22% 0.00% 0.00% 0.00% 0.00% 0.00% 0.00% 0.44% 0.67%	9 1 0 0 0 3 2 1 1 4 3 0 24 0 0 0 0 0 0 3 2 1 0 0 0 0 0 0 0 0 0 0 0 0 0 0 0 0 0 0	20.33% 1.22% 0.00% 0.81% 0.81% 0.00% 0.41% 2.44% 0.81% 9.76% 10.16% 0.00% 46.75% 0.00% 0.00% 0.00% 0.00% 0.00% 0.00% 0.00% 0.00% 0.00%
No Plate Out of State Plate Glare on Plate Illegible Plate Plate Obstructed Windshield Glare Driver Obstructed Car Obstructed Emergency Vehicle No DMV Match Found LASD Expired Other Total Framing of Plate Focus / Clarity of Plate Dark Interior Framing of Driver Focus / Clarity of Driver Framing of Car Data Error Exposure	7 1 2 2 0 2 4 1 1 3 0 0 23 0 0 0 0 0 0 1	9.09% 1.30% 2.60% 2.60% 0.00% 2.60% 5.19% 1.30% 1.30% 0.00% 0.00% 0.00% 0.00% 0.00% 0.00% 0.00% 0.00% 1.30%	8 0 0 0 0 1 2 0 1 6 3 0 21 0 0 0 0 0 0 0 1 0 0 0 0 0 0 0 0 0 0 0 0 0	15.13% 0.00% 0.66% 0.66% 0.66% 1.97% 4.61% 0.00% 1.32% 11.18% 5.26% 0.00% 41.45% 0.00% 0.00% 0.00% 0.00% 0.00% 0.00% 0.00%	136 9 3 3 4 26 35 7 13 65 11 0 312 0 2 1 0 0 0 0 2	16.85% 1.12% 0.37% 0.37% 0.50% 3.22% 4.34% 0.87% 1.61% 8.05% 1.36% 0.00% 38.66% 0.00% 0.25% 0.12% 0.00% 0.00% 0.00% 0.00%	9 1 0 0 0 2 3 0 1 6 1 0 25 0 0 0 0 0 1 0 0 1 0 0 0 0 0 0 0 0 0 0	14.67% 1.11% 0.67% 0.67% 0.44% 3.33% 4.67% 0.44% 1.78% 8.67% 1.78% 0.00% 38.22% 0.00% 0.00% 0.00% 0.00% 0.00% 0.00%	9 1 0 0 0 3 2 1 1 4 3 0 24 0 0 0 0 0 3 2 1 0 0 0 0 0 0 0 0 0 0 0 0 0 0 0 0 0 0	20.33% 1.22% 0.00% 0.81% 0.81% 0.00% 0.41% 2.44% 0.81% 9.76% 10.16% 0.00% 46.75% 0.00% 0.00% 0.00% 0.00% 0.00% 0.00% 0.00% 0.00% 0.00%



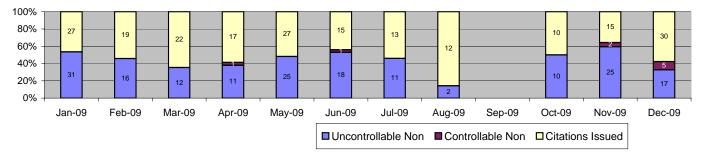
Location 2054: WB Venice @ Flower



Frants	L	Dec-09	3 Mon	th Average	Year to	Date Total	Year to Da	ite Average	2008	'Average
Events	Quantity	% of Events	Quantity	% of Events	Quantity	% of Events	Quantity	% of Events	Quantity	% of Events
Non Violations	74	88.1%	80	93.0%	1,109	89.4%	81	88.9%	142	89.9%
Violations	10	11.9%	11	7.0%	131	10.6%	10	11.1%	13	10.1%
Total Events	84	100.0%	92	100.0%	1,240	100.0%	91	100.0%	155	100.0%
Violations	Quantity	% of Viol	Quantity	% of Viol	Quantity	% of Viol	Quantity	% of Viol	Quantity	% of Viol
Uncont. Non-Issued Viol	8	80.0%	9	76.5%	82	62.6%	7	67.6%	9	47.5%
Cont. Non-Issued Viol	0	0.0%	1	5.9%	8	6.1%	1	8.5%	2	24.4%
Citations	2	20.0%	2	17.6%	41	31.3%	2	23.9%	3	28.1%
Vehicle Count-All Lanes	1′	24,304	1	16,338	1.4	09,552	116	,998	1/	11,641
Av. Violation Speed		20.40		22.00		21.71		.37		22.31
Av. Issued Speed		23.00		28.78		26.31		5.57		23.65
Av. Violation Sec.		17.23		24.15		7.78		3.65		13.35
Av. Issued Sec.		19.05		1.74		6.50		.85		5.12
Cal. Days/Enforc. Days	0.06	31	30 0.07	30	365	365 0.00	31	31	31	31
Daily Citation Yield Cit /Viol. Iss. Rate		0.01 20%		0.01 18%	0.11	0.00 31%	0.08	%	0.11	0.11 24%
Controllable Iss. Rate		20% 100%		75%		31 % 84%		%		67%
CONTROLLADIE ISS. Rate		Dec-09		th Average		Date Total		nte Average		Average
Non - Violations	Quantity	% of Events	Quantity	% of Events	Quantity	% of Events	Quantity	% of Events	Quantity	% of Events
Rear Axle Violation	0	0.00%	0	0.36%	2	0.16%	0	0.31%	0	0.13%
Gate Down - No Train	0	0.00%	0	0.00%	0	0.00%	0	0.00%	0	0.00%
Train Activation	0	0.00%	0	0.36%	2	0.16%	0	0.31%	0	0.13%
Right Turn	0	0.00%	0	0.36%	1	0.08%	0	0.16%	0	0.06%
No Violation Occurred	74	88.10%	79	86.55%	1104	89.03%	80	88.11%	142	89.55%
Total Non Violations	74	88.10%	80	87.64%	1109	89.44%	81	88.89%	142	89.87%
Non - Issued	Quantity	% of Viol	Quantity	% of Viol	Quantity	% of Viol	Quantity	% of Viol	Quantity	% of Viol
Non - Issued	Quantity 1	% of Viol 10.00%	Quantity 2	% of Viol	Quantity 12	% of Viol 9.16%	Quantity 1	% of Viol 11.27%	Quantity 2	% of Viol 11.88%
No Plate		10.00%	2	14.71%	Quantity 12 0	9.16%		11.27%	Quantity 2 0	11.88%
No Plate Out of State Plate	1 0	10.00% 0.00%	2 0	14.71% 0.00%	12	9.16% 0.00%	1 0	11.27% 0.00%	2	11.88% 1.25%
No Plate Out of State Plate Glare on Plate	1	10.00%	2	14.71%	12 0	9.16%	1	11.27%	2 0	11.88%
No Plate Out of State Plate	1 0 0	10.00% 0.00% 0.00%	2 0 0	14.71% 0.00% 0.00%	12 0 0	9.16% 0.00% 0.00%	1 0 0	11.27% 0.00% 0.00%	2 0 0	11.88% 1.25% 0.00%
No Plate Out of State Plate Glare on Plate Illegible Plate	1 0 0 0	10.00% 0.00% 0.00% 0.00%	2 0 0 0	14.71% 0.00% 0.00% 0.00%	12 0 0 0	9.16% 0.00% 0.00% 0.00%	1 0 0 0	11.27% 0.00% 0.00% 0.00%	2 0 0 0	11.88% 1.25% 0.00% 0.00%
No Plate Out of State Plate Glare on Plate Illegible Plate Plate Obstructed	1 0 0 0 0	10.00% 0.00% 0.00% 0.00% 0.00%	2 0 0 0 0	14.71% 0.00% 0.00% 0.00% 2.94%	12 0 0 0 0 2	9.16% 0.00% 0.00% 0.00% 1.53%	1 0 0 0 0	11.27% 0.00% 0.00% 0.00% 2.82%	2 0 0 0 0	11.88% 1.25% 0.00% 0.00% 0.63%
No Plate Out of State Plate Glare on Plate Illegible Plate Plate Obstructed Windshield Glare	1 0 0 0 0 0	10.00% 0.00% 0.00% 0.00% 0.00%	2 0 0 0 0 0	14.71% 0.00% 0.00% 0.00% 2.94% 8.82%	12 0 0 0 0 2 13	9.16% 0.00% 0.00% 0.00% 1.53% 9.92%	1 0 0 0 0	11.27% 0.00% 0.00% 0.00% 2.82% 5.63%	2 0 0 0 0 0	11.88% 1.25% 0.00% 0.00% 0.63% 2.50%
No Plate Out of State Plate Glare on Plate Illegible Plate Plate Obstructed Windshield Glare Driver Obstructed Car Obstructed Emergency Vehicle	1 0 0 0 0 0	10.00% 0.00% 0.00% 0.00% 0.00% 0.00%	2 0 0 0 0 0 1	14.71% 0.00% 0.00% 0.00% 2.94% 8.82% 0.00% 11.76% 20.59%	12 0 0 0 2 13 1 22 18	9.16% 0.00% 0.00% 0.00% 1.53% 9.92% 0.76% 16.79% 13.74%	1 0 0 0 0 0	11.27% 0.00% 0.00% 0.00% 2.82% 5.63% 1.41%	2 0 0 0 0 0 2	11.88% 1.25% 0.00% 0.00% 0.63% 2.50% 0.00% 6.88% 11.25%
No Plate Out of State Plate Glare on Plate Illegible Plate Plate Obstructed Windshield Glare Driver Obstructed Car Obstructed Emergency Vehicle No DMV Match Found	1 0 0 0 0 0 0 0 0 2 4	10.00% 0.00% 0.00% 0.00% 0.00% 0.00% 0.00% 20.00% 40.00%	2 0 0 0 0 1 0 1 2	14.71% 0.00% 0.00% 0.00% 2.94% 8.82% 0.00% 11.76% 20.59% 11.76%	12 0 0 0 2 13 1 22 18 12	9.16% 0.00% 0.00% 0.00% 1.53% 9.92% 0.76% 16.79% 13.74% 9.16%	1 0 0 0 0 1 0 2 2	11.27% 0.00% 0.00% 0.00% 2.82% 5.63% 1.41% 16.90% 18.31% 8.45%	2 0 0 0 0 2 0 2 2 2 1	11.88% 1.25% 0.00% 0.00% 0.63% 2.50% 0.00% 6.88% 11.25% 8.75%
No Plate Out of State Plate Glare on Plate Illegible Plate Plate Obstructed Windshield Glare Driver Obstructed Car Obstructed Emergency Vehicle No DMV Match Found LASD Expired	1 0 0 0 0 0 0 0 0 2 4 1	10.00% 0.00% 0.00% 0.00% 0.00% 0.00% 0.00% 20.00% 40.00% 10.00%	2 0 0 0 0 1 0 1 2 1	14.71% 0.00% 0.00% 0.00% 2.94% 8.82% 0.00% 11.76% 20.59% 11.76% 5.88%	12 0 0 0 2 13 1 22 18 12 2	9.16% 0.00% 0.00% 0.00% 1.53% 9.92% 0.76% 16.79% 13.74% 9.16% 1.53%	1 0 0 0 0 1 0 2 2 1	11.27% 0.00% 0.00% 0.00% 2.82% 5.63% 1.41% 16.90% 18.31% 8.45% 2.82%	2 0 0 0 0 2 0 2 2 2 1	11.88% 1.25% 0.00% 0.00% 0.63% 2.50% 0.00% 6.88% 11.25% 8.75% 4.38%
No Plate Out of State Plate Glare on Plate Illegible Plate Plate Obstructed Windshield Glare Driver Obstructed Car Obstructed Emergency Vehicle No DMV Match Found LASD Expired Other	1 0 0 0 0 0 0 0 2 4 1 0	10.00% 0.00% 0.00% 0.00% 0.00% 0.00% 0.00% 0.00% 10.00% 0.00% 0.00% 0.00%	2 0 0 0 0 1 0 1 2 1 1	14.71% 0.00% 0.00% 0.00% 2.94% 8.82% 0.00% 11.76% 20.59% 11.76% 5.88% 0.00%	12 0 0 0 2 13 1 22 18 12 2	9.16% 0.00% 0.00% 0.00% 1.53% 9.92% 0.76% 16.79% 13.74% 9.16% 1.53% 0.00%	1 0 0 0 0 1 0 2 2 2 1 0	11.27% 0.00% 0.00% 0.00% 2.82% 5.63% 1.41% 16.90% 18.31% 8.45% 2.82% 0.00%	2 0 0 0 0 2 0 2 2 2 1 0	11.88% 1.25% 0.00% 0.00% 0.63% 2.50% 0.00% 6.88% 11.25% 8.75% 4.38% 0.00%
No Plate Out of State Plate Glare on Plate Illegible Plate Plate Obstructed Windshield Glare Driver Obstructed Car Obstructed Emergency Vehicle No DMV Match Found LASD Expired	1 0 0 0 0 0 0 0 0 2 4 1	10.00% 0.00% 0.00% 0.00% 0.00% 0.00% 0.00% 20.00% 40.00% 10.00%	2 0 0 0 0 1 0 1 2 1	14.71% 0.00% 0.00% 0.00% 2.94% 8.82% 0.00% 11.76% 20.59% 11.76% 5.88%	12 0 0 0 2 13 1 22 18 12 2	9.16% 0.00% 0.00% 0.00% 1.53% 9.92% 0.76% 16.79% 13.74% 9.16% 1.53%	1 0 0 0 0 1 0 2 2 1	11.27% 0.00% 0.00% 0.00% 2.82% 5.63% 1.41% 16.90% 18.31% 8.45% 2.82%	2 0 0 0 0 2 0 2 2 2 1	11.88% 1.25% 0.00% 0.00% 0.63% 2.50% 0.00% 6.88% 11.25% 8.75% 4.38%
No Plate Out of State Plate Glare on Plate Illegible Plate Plate Obstructed Windshield Glare Driver Obstructed Car Obstructed Emergency Vehicle No DMV Match Found LASD Expired Other	1 0 0 0 0 0 0 0 2 4 1 0	10.00% 0.00% 0.00% 0.00% 0.00% 0.00% 0.00% 20.00% 40.00% 10.00% 0.00%	2 0 0 0 0 1 0 1 2 1 1	14.71% 0.00% 0.00% 0.00% 2.94% 8.82% 0.00% 11.76% 20.59% 11.76% 5.88% 0.00%	12 0 0 0 2 13 1 22 18 12 2	9.16% 0.00% 0.00% 0.00% 1.53% 9.92% 0.76% 16.79% 13.74% 9.16% 1.53% 0.00%	1 0 0 0 0 1 0 2 2 2 1 0	11.27% 0.00% 0.00% 0.00% 2.82% 5.63% 1.41% 16.90% 18.31% 8.45% 2.82% 0.00%	2 0 0 0 0 2 0 2 2 2 1 0	11.88% 1.25% 0.00% 0.00% 0.63% 2.50% 0.00% 6.88% 11.25% 8.75% 4.38% 0.00%
No Plate Out of State Plate Glare on Plate Illegible Plate Plate Obstructed Windshield Glare Driver Obstructed Car Obstructed Emergency Vehicle No DMV Match Found LASD Expired Other Total	1 0 0 0 0 0 0 0 2 4 1 0 0	10.00% 0.00% 0.00% 0.00% 0.00% 0.00% 0.00% 0.00% 0.00% 40.00% 0.00% 0.00% 80.00%	2 0 0 0 0 1 0 1 2 1 1 0 9	14.71% 0.00% 0.00% 0.00% 2.94% 8.82% 0.00% 11.76% 20.59% 11.76% 5.88% 0.00% 76.47%	12 0 0 0 2 13 1 22 18 12 2 0 82	9.16% 0.00% 0.00% 0.00% 1.53% 9.92% 0.76% 16.79% 13.74% 9.16% 1.53% 0.00% 62.60%	1 0 0 0 0 1 0 2 2 2 1 0	11.27% 0.00% 0.00% 0.00% 2.82% 5.63% 1.41% 16.90% 18.31% 8.45% 2.82% 0.00% 67.61%	2 0 0 0 0 2 0 2 2 2 1 0 0 9	11.88% 1.25% 0.00% 0.00% 0.63% 2.50% 0.00% 6.88% 11.25% 8.75% 4.38% 0.00% 47.50%
No Plate Out of State Plate Glare on Plate Illegible Plate Plate Obstructed Windshield Glare Driver Obstructed Car Obstructed Emergency Vehicle No DMV Match Found LASD Expired Other Total Framing of Plate Focus / Clarity of Plate Dark Interior	1 0 0 0 0 0 0 0 2 4 1 0 0 8	10.00% 0.00% 0.00% 0.00% 0.00% 0.00% 0.00% 0.00% 40.00% 10.00% 0.00% 0.00% 0.00%	2 0 0 0 0 1 0 1 2 1 1 0 9	14.71% 0.00% 0.00% 0.00% 2.94% 8.82% 0.00% 11.76% 20.59% 11.76% 5.88% 0.00% 76.47% 2.94% 0.00% 2.94%	12 0 0 0 2 13 1 22 18 12 2 0 82	9.16% 0.00% 0.00% 0.00% 1.53% 9.92% 0.76% 16.79% 13.74% 9.16% 1.53% 0.00% 62.60% 0.76% 0.00% 3.82%	1 0 0 0 0 1 0 2 2 2 1 0 0 7	11.27% 0.00% 0.00% 0.00% 2.82% 5.63% 1.41% 16.90% 18.31% 8.45% 2.82% 0.00% 67.61% 1.41% 0.00% 5.63%	2 0 0 0 0 2 0 2 2 1 0 0 9	11.88% 1.25% 0.00% 0.00% 0.63% 2.50% 0.00% 6.88% 11.25% 8.75% 4.38% 0.00% 47.50% 0.63% 1.88%
No Plate Out of State Plate Glare on Plate Illegible Plate Plate Obstructed Windshield Glare Driver Obstructed Car Obstructed Emergency Vehicle No DMV Match Found LASD Expired Other Total Framing of Plate Focus / Clarity of Plate Dark Interior Framing of Driver	1 0 0 0 0 0 0 0 2 4 1 0 0 8	10.00% 0.00% 0.00% 0.00% 0.00% 0.00% 0.00% 20.00% 40.00% 0.00% 0.00% 0.00% 0.00% 0.00% 0.00%	2 0 0 0 0 1 0 1 2 1 1 0 9	14.71% 0.00% 0.00% 0.00% 2.94% 8.82% 0.00% 11.76% 20.59% 11.76% 5.88% 0.00% 76.47% 2.94% 0.00%	12 0 0 0 2 13 1 22 18 12 2 0 82 1	9.16% 0.00% 0.00% 0.00% 1.53% 9.92% 0.76% 16.79% 13.74% 9.16% 1.53% 0.00% 62.60% 0.76% 0.00% 3.82% 0.00%	1 0 0 0 0 1 0 2 2 2 1 0 0 7	11.27% 0.00% 0.00% 0.00% 2.82% 5.63% 1.41% 16.90% 18.31% 8.45% 2.82% 0.00% 67.61% 1.41% 0.00%	2 0 0 0 0 2 0 2 2 1 0 0 9	11.88% 1.25% 0.00% 0.00% 0.63% 2.50% 0.00% 6.88% 11.25% 8.75% 4.38% 0.00% 47.50% 0.63% 1.88% 0.63%
No Plate Out of State Plate Glare on Plate Illegible Plate Plate Obstructed Windshield Glare Driver Obstructed Car Obstructed Emergency Vehicle No DMV Match Found LASD Expired Other Total Framing of Plate Focus / Clarity of Plate Dark Interior Framing of Driver Focus / Clarity of Driver	1 0 0 0 0 0 0 0 2 4 1 0 0 8	10.00% 0.00% 0.00% 0.00% 0.00% 0.00% 0.00% 0.00% 40.00% 10.00% 0.00% 0.00% 0.00% 0.00% 0.00% 0.00%	2 0 0 0 0 1 0 1 2 1 1 0 9	14.71% 0.00% 0.00% 0.00% 2.94% 8.82% 0.00% 11.76% 20.59% 11.76% 5.88% 0.00% 76.47% 2.94% 0.00% 2.94% 0.00%	12 0 0 0 2 13 1 22 18 12 2 0 82 1 0	9.16% 0.00% 0.00% 0.00% 1.53% 9.92% 0.76% 16.79% 13.74% 9.16% 1.53% 0.00% 62.60% 0.76% 0.00% 3.82% 0.00%	1 0 0 0 0 1 0 2 2 2 1 0 0 7	11.27% 0.00% 0.00% 0.00% 2.82% 5.63% 1.41% 16.90% 18.31% 8.45% 2.82% 0.00% 67.61% 1.41% 0.00% 5.63% 0.00%	2 0 0 0 0 2 0 2 2 1 0 0 9	11.88% 1.25% 0.00% 0.00% 0.63% 2.50% 0.00% 6.88% 11.25% 8.75% 4.38% 0.00% 47.50% 0.63% 1.88% 0.63% 0.63%
No Plate Out of State Plate Glare on Plate Illegible Plate Plate Obstructed Windshield Glare Driver Obstructed Car Obstructed Emergency Vehicle No DMV Match Found LASD Expired Other Total Framing of Plate Focus / Clarity of Plate Dark Interior Framing of Driver Focus / Clarity of Driver Framing of Car	1 0 0 0 0 0 0 0 2 4 1 0 0 8 0 0 0 0 0 0 0 0 0 0 0 0 0 0 0 0	10.00% 0.00% 0.00% 0.00% 0.00% 0.00% 0.00% 20.00% 40.00% 0.00% 0.00% 0.00% 0.00% 0.00% 0.00% 0.00% 0.00%	2 0 0 0 0 1 0 1 2 1 1 0 9 0 0 0 1 0 0 1 0 0 0 0 0 0 0 0 0	14.71% 0.00% 0.00% 0.00% 2.94% 8.82% 0.00% 11.76% 20.59% 11.76% 5.88% 0.00% 76.47% 2.94% 0.00% 2.94% 0.00% 0.00%	12 0 0 0 2 13 1 22 18 12 2 0 82 1 0 5 0	9.16% 0.00% 0.00% 0.00% 1.53% 9.92% 0.76% 16.79% 13.74% 9.16% 1.53% 0.00% 62.60% 0.76% 0.00% 3.82% 0.00% 0.76%	1 0 0 0 0 1 0 2 2 2 1 0 0 7 0 0 1 0 0 1 0 0 1 0 0 0 0 0 0 0	11.27% 0.00% 0.00% 0.00% 2.82% 5.63% 1.41% 16.90% 18.31% 8.45% 2.82% 0.00% 67.61% 1.41% 0.00% 5.63% 0.00% 0.00%	2 0 0 0 0 2 0 2 2 1 0 0 9 0 9	11.88% 1.25% 0.00% 0.00% 0.63% 2.50% 0.00% 6.88% 11.25% 8.75% 4.38% 0.00% 47.50% 0.63% 1.88% 0.63% 0.63% 0.63% 6.88%
No Plate Out of State Plate Glare on Plate Illegible Plate Plate Obstructed Windshield Glare Driver Obstructed Emergency Vehicle No DMV Match Found LASD Expired Other Total Framing of Plate Focus / Clarity of Plate Dark Interior Framing of Car Data Error	1 0 0 0 0 0 0 0 2 4 1 0 0 8 0 0 0 8 0 0 0 0 0 0 0 0 0 0 0 0	10.00% 0.00% 0.00% 0.00% 0.00% 0.00% 0.00% 20.00% 40.00% 0.00% 0.00% 0.00% 0.00% 0.00% 0.00% 0.00% 0.00% 0.00%	2 0 0 0 0 1 0 1 2 1 1 0 9 0 0 0 0 1 0 0 1 0 0 0 0 0 0 0 0	14.71% 0.00% 0.00% 0.00% 2.94% 8.82% 0.00% 11.76% 20.59% 11.76% 5.88% 0.00% 76.47% 2.94% 0.00% 0.00% 0.00%	12 0 0 0 2 13 1 22 18 12 2 0 82 1 0 5 0 0	9.16% 0.00% 0.00% 0.00% 1.53% 9.92% 0.76% 16.79% 13.74% 9.16% 1.53% 0.00% 62.60% 0.76% 0.00% 3.82% 0.00% 0.76% 0.00%	1 0 0 0 0 1 0 2 2 2 1 0 0 0 7 0 0 1 0 0 1 0 0 1 0 0 0 0 0 0	11.27% 0.00% 0.00% 0.00% 2.82% 5.63% 1.41% 16.90% 18.31% 8.45% 2.82% 0.00% 67.61% 1.41% 0.00% 5.63% 0.00% 0.00% 0.00%	2 0 0 0 0 2 0 2 2 1 0 0 9 0 0 9	11.88% 1.25% 0.00% 0.00% 0.63% 2.50% 0.00% 6.88% 11.25% 8.75% 4.38% 0.00% 47.50% 0.63% 1.88% 0.63% 0.63% 0.63% 6.88% 0.00%
No Plate Out of State Plate Glare on Plate Illegible Plate Plate Obstructed Windshield Glare Driver Obstructed Emergency Vehicle No DMV Match Found LASD Expired Other Total Framing of Plate Focus / Clarity of Plate Dark Interior Framing of Car Data Error Exposure	1 0 0 0 0 0 0 0 2 4 1 0 0 8 0 0 8	10.00% 0.00% 0.00% 0.00% 0.00% 0.00% 0.00% 20.00% 40.00% 0.00% 0.00% 0.00% 0.00% 0.00% 0.00% 0.00% 0.00% 0.00% 0.00%	2 0 0 0 0 1 1 0 1 2 1 1 0 9 0 0 0 1 0 0 1 0 0 0 0 0 0 0 0 0	14.71% 0.00% 0.00% 0.00% 2.94% 8.82% 0.00% 11.76% 20.59% 11.76% 5.88% 0.00% 76.47% 2.94% 0.00% 0.00% 0.00% 0.00%	12 0 0 0 2 13 1 22 18 12 2 0 82 1 0 5 0 0	9.16% 0.00% 0.00% 0.00% 1.53% 9.92% 0.76% 16.79% 13.74% 9.16% 1.53% 0.00% 62.60% 0.76% 0.00% 3.82% 0.00% 0.76% 0.00% 0.76% 0.00%	1 0 0 0 0 1 0 2 2 2 1 0 0 0 7 0 0 1 0 0 0 1 0 0 0 0 0 0 0 0	11.27% 0.00% 0.00% 0.00% 2.82% 5.63% 1.41% 16.90% 18.31% 8.45% 2.82% 0.00% 67.61% 1.41% 0.00% 5.63% 0.00% 0.00% 0.00%	2 0 0 0 0 2 0 2 2 2 1 0 0 9 0 9	11.88% 1.25% 0.00% 0.00% 0.63% 2.50% 0.00% 6.88% 11.25% 8.75% 4.38% 0.00% 47.50% 0.63% 1.88% 0.63% 0.63% 6.88% 0.00% 0.63%
No Plate Out of State Plate Glare on Plate Illegible Plate Plate Obstructed Windshield Glare Driver Obstructed Car Obstructed Emergency Vehicle No DMV Match Found LASD Expired Other Total Framing of Plate Focus / Clarity of Plate Dark Interior Framing of Driver Focus / Clarity of Driver Framing of Car Data Error Exposure Equipment Malfunction	1 0 0 0 0 0 0 0 2 4 1 0 0 8 0 0 8 0 0 0 0 0 0 0 0 0 0 0 0 0	10.00% 0.00% 0.00% 0.00% 0.00% 0.00% 0.00% 20.00% 40.00% 0.00% 0.00% 0.00% 0.00% 0.00% 0.00% 0.00% 0.00% 0.00% 0.00% 0.00%	2 0 0 0 0 1 1 0 1 2 1 1 0 9 0 0 0 0 1 0 0 1 0 0 0 0 0 0 0 0	14.71% 0.00% 0.00% 0.00% 2.94% 8.82% 0.00% 11.76% 20.59% 11.76% 5.88% 0.00% 76.47% 2.94% 0.00% 0.00% 0.00% 0.00% 0.00%	12 0 0 0 2 13 1 22 18 12 2 0 82 1 0 5 0 0 1 0 0 0 0 0 0 0 0 0 0 0 0 0	9.16% 0.00% 0.00% 0.00% 1.53% 9.92% 0.76% 16.79% 13.74% 9.16% 1.53% 0.00% 62.60% 0.76% 0.00% 3.82% 0.00% 0.76% 0.00% 0.00% 0.76% 0.00%	1 0 0 0 0 1 0 2 2 2 1 0 0 0 7 0 0 1 0 0 0 1 0 0 0 0 0 0 0 0	11.27% 0.00% 0.00% 0.00% 2.82% 5.63% 1.41% 16.90% 18.31% 8.45% 2.82% 0.00% 67.61% 1.41% 0.00% 5.63% 0.00% 0.00% 0.00% 0.00%	2 0 0 0 0 2 0 2 2 2 1 0 0 9 0 9	11.88% 1.25% 0.00% 0.00% 0.63% 2.50% 0.00% 6.88% 11.25% 8.75% 4.38% 0.00% 47.50% 0.63% 1.88% 0.63% 0.63% 0.63% 0.63% 0.63% 0.63% 0.63%
No Plate Out of State Plate Glare on Plate Illegible Plate Plate Obstructed Windshield Glare Driver Obstructed Car Obstructed Emergency Vehicle No DMV Match Found LASD Expired Other Total Framing of Plate Focus / Clarity of Plate Dark Interior Framing of Car Data Error Exposure Equipment Malfunction LASD Return	1 0 0 0 0 0 0 0 0 0 0 0 0 0 0 0 0 0 0 0	10.00% 0.00% 0.00% 0.00% 0.00% 0.00% 0.00% 20.00% 40.00% 0.00% 0.00% 0.00% 0.00% 0.00% 0.00% 0.00% 0.00% 0.00% 0.00% 0.00% 0.00% 0.00%	2 0 0 0 0 1 1 0 1 2 1 1 0 9 0 0 0 0 0 1 1 0 0 0 0 0 0 0 0 0	14.71% 0.00% 0.00% 0.00% 2.94% 8.82% 0.00% 11.76% 20.59% 11.76% 5.88% 0.00% 76.47% 2.94% 0.00% 0.00% 0.00% 0.00% 0.00% 0.00%	12 0 0 0 2 13 1 22 18 12 2 0 82 1 0 5 0 0 1 0 0 0 0 0 0 0 0 0 0 0 0 0	9.16% 0.00% 0.00% 0.00% 1.53% 9.92% 0.76% 16.79% 13.74% 9.16% 1.53% 0.00% 62.60% 0.76% 0.00% 3.82% 0.00% 0.76% 0.00% 0.00% 0.76%	1 0 0 0 0 1 0 2 2 2 1 0 0 0 7 0 0 1 0 0 0 1 0 0 0 0 0 0 0 0	11.27% 0.00% 0.00% 0.00% 2.82% 5.63% 1.41% 16.90% 18.31% 8.45% 2.82% 0.00% 67.61% 1.41% 0.00% 0.00% 0.00% 0.00% 0.00% 1.41%	2 0 0 0 0 2 0 2 2 2 1 0 0 9 0 9	11.88% 1.25% 0.00% 0.00% 0.63% 2.50% 0.00% 6.88% 11.25% 8.75% 4.38% 0.00% 47.50% 0.63% 1.88% 0.63% 0.63% 0.63% 0.63% 0.63% 0.63% 0.63% 1.25%
No Plate Out of State Plate Glare on Plate Illegible Plate Plate Obstructed Windshield Glare Driver Obstructed Car Obstructed Emergency Vehicle No DMV Match Found LASD Expired Other Total Framing of Plate Focus / Clarity of Plate Dark Interior Framing of Driver Focus / Clarity of Driver Framing of Car Data Error Exposure Equipment Malfunction	1 0 0 0 0 0 0 0 2 4 1 0 0 8 0 0 8 0 0 0 0 0 0 0 0 0 0 0 0 0	10.00% 0.00% 0.00% 0.00% 0.00% 0.00% 0.00% 20.00% 40.00% 0.00% 0.00% 0.00% 0.00% 0.00% 0.00% 0.00% 0.00% 0.00% 0.00% 0.00%	2 0 0 0 0 1 1 0 1 2 1 1 0 9 0 0 0 0 1 0 0 1 0 0 0 0 0 0 0 0	14.71% 0.00% 0.00% 0.00% 2.94% 8.82% 0.00% 11.76% 20.59% 11.76% 5.88% 0.00% 76.47% 2.94% 0.00% 0.00% 0.00% 0.00% 0.00%	12 0 0 0 2 13 1 22 18 12 2 0 82 1 0 5 0 0 1 0 0 0 0 0 0 0 0 0 0 0 0 0	9.16% 0.00% 0.00% 0.00% 1.53% 9.92% 0.76% 16.79% 13.74% 9.16% 1.53% 0.00% 62.60% 0.76% 0.00% 3.82% 0.00% 0.76% 0.00% 0.00% 0.76% 0.00%	1 0 0 0 0 1 0 2 2 2 1 0 0 0 7 0 0 1 0 0 0 1 0 0 0 0 0 0 0 0	11.27% 0.00% 0.00% 0.00% 2.82% 5.63% 1.41% 16.90% 18.31% 8.45% 2.82% 0.00% 67.61% 1.41% 0.00% 5.63% 0.00% 0.00% 0.00% 0.00%	2 0 0 0 0 2 0 2 2 2 1 0 0 9 0 9	11.88% 1.25% 0.00% 0.00% 0.63% 2.50% 0.00% 6.88% 11.25% 8.75% 4.38% 0.00% 47.50% 0.63% 0.63% 0.63% 0.63% 0.63% 0.63% 0.63%



Location 2056: SB Venice @ Flower



		Dec-09	3 Mon	th Average	Year to	Date Total	Year to Da	te Average	2008	Average
Events	Quantity	% of Events	Quantity	% of Events	Quantity	% of Events	Quantity	% of Events	Quantity	% of Events
Non Violations	77	59.7%	45	83.8%	1,493	79.1%	102	78.1%	175	82.4%
Violations	52	40.3%	21	16.2%	394	20.9%	29	21.9%	41	17.6%
Total Events	129	100.0%	66	100.0%	1,887	100.0%	131	100.0%	216	100.0%
Violations	Quantity	% of Viol	Quantity	% of Viol	Quantity	% of Viol	Quantity	% of Viol	Quantity	% of Viol
Uncont. Non-Issued Viol	17	32.7%	12	56.5%	178	45.2%	12	42.8%	21	36.3%
Cont. Non-Issued Viol	5	9.6%	1	3.2%	9	2.3%	1	4.0%	3	17.8%
Citations	30	57.7%	8	40.3%	207	52.5%	15	53.2%	16	45.9%
Vehicle Count-All Lanes	1	0,190		1,461	Q	8,255	7 4	577		0,562
Av. Violation Speed		16.35		11.38		4.88	,	.67		7.91
Av. Issued Speed		17.23		11.24		5.16		.96		7.60
Av. Violation Sec.		24.24		25.46		31.40		.18		38.77
Av. Issued Sec.		18.36		24.40		8.37		.51		34.00
Cal. Days/Enforc. Days	21	31	20	20	265	225	21	26	21	21
Daily Citation Yield	0.97	0.02	30 0.27	0.02	365 0.57	0.00	31 0.50	26 0.02	31 0.52	0.52
Cit /Viol. Iss. Rate		58%		40%		53%		% %		0.52 39%
Controllable Iss. Rate		86%		93%		96%		/0 %		33%
		Dec-09		th Average		Date Total	-	te Average		Average
Non - Violations	Quantity	% of Events	Quantity	% of Events	Quantity	% of Events	Quantity	% of Events	Quantity	% of Events
Rear Axle Violation	0	0.00%	0	0.00%	1	0.05%	0	0.11%	0	0.09%
Gate Down - No Train	0	0.00%	0	0.00%	0	0.00%	0	0.00%	0	0.00%
Train Activation	1	0.78%	2	3.03%	41	2.17%	3	1.96%	4	0.26%
Right Turn	0	0.00%	0	0.00%	0	0.00%	0	0.00%	0	0.00%
No Violation Occurred	76	58.91%	43	65.66%	1451	76.89%	100	76.01%	171	82.09%
Total Non Violations	77	59.69%	45	68.69%	1493	79.12%	102	78.08%	175	82.44%
Non - Issued	Quantity	% of Viol	Quantity	% of Viol	Quantity	% of Viol	Quantity	% of Viol	Quantity	% of Viol
Non - Issued No Plate	Quantity 1	% of Viol 1.92%	<i>Quantity</i> 2	% of Viol 8.06%	<i>Quantity</i> 47	% of Viol 11.93%	Quantity 2	% of Viol 6.97%	<i>Quantity</i> 5	% of Viol 14.41%
No Plate	1	1.92%	2	8.06%	47	11.93%	2	6.97%	5	14.41%
No Plate Out of State Plate	3	1.92% 5.77%	2	8.06% 4.84%	47 12	11.93% 3.05%	2	6.97% 2.99%	5 1	14.41% 1.34%
No Plate Out of State Plate Glare on Plate	1 3 0	1.92% 5.77% 0.00% 0.00% 0.00%	2 1 0	8.06% 4.84% 0.00% 1.61%	47 12 0	11.93% 3.05% 0.00%	2 1 0	6.97% 2.99% 0.00% 0.50% 1.00%	5 1 0	14.41% 1.34% 0.00% 0.50% 0.34%
No Plate Out of State Plate Glare on Plate Illegible Plate	1 3 0 0 0 0	1.92% 5.77% 0.00% 0.00% 0.00% 0.00%	2 1 0 0 0	8.06% 4.84% 0.00% 1.61% 1.61% 0.00%	47 12 0 1 3 2	11.93% 3.05% 0.00% 0.25% 0.76% 0.51%	2 1 0 0 0 0	6.97% 2.99% 0.00% 0.50% 1.00% 0.00%	5 1 0 0 0 2	14.41% 1.34% 0.00% 0.50% 0.34% 0.00%
No Plate Out of State Plate Glare on Plate Illegible Plate Plate Obstructed Windshield Glare Driver Obstructed	1 3 0 0 0 0 0	1.92% 5.77% 0.00% 0.00% 0.00% 0.00% 11.54%	2 1 0 0 0 0 0 4	8.06% 4.84% 0.00% 1.61% 1.61% 0.00% 17.74%	47 12 0 1 3 2 51	11.93% 3.05% 0.00% 0.25% 0.76% 0.51% 12.94%	2 1 0 0 0 0 0 4	6.97% 2.99% 0.00% 0.50% 1.00% 0.00% 14.43%	5 1 0 0 0 2 5	14.41% 1.34% 0.00% 0.50% 0.34% 0.00% 3.52%
No Plate Out of State Plate Glare on Plate Illegible Plate Plate Obstructed Windshield Glare Driver Obstructed Car Obstructed	1 3 0 0 0 0 0 0 6 3	1.92% 5.77% 0.00% 0.00% 0.00% 0.00% 11.54% 5.77%	2 1 0 0 0 0 0 4	8.06% 4.84% 0.00% 1.61% 1.61% 0.00% 17.74% 0.00%	47 12 0 1 3 2 51	11.93% 3.05% 0.00% 0.25% 0.76% 0.51% 12.94% 3.30%	2 1 0 0 0 0 0 4 1	6.97% 2.99% 0.00% 0.50% 1.00% 0.00% 14.43% 4.48%	5 1 0 0 0 0 2 5	14.41% 1.34% 0.00% 0.50% 0.34% 0.00% 3.52% 1.34%
No Plate Out of State Plate Glare on Plate Illegible Plate Plate Obstructed Windshield Glare Driver Obstructed Car Obstructed Emergency Vehicle	1 3 0 0 0 0 0 6 3	1.92% 5.77% 0.00% 0.00% 0.00% 0.00% 11.54% 5.77% 3.85%	2 1 0 0 0 0 0 4 0	8.06% 4.84% 0.00% 1.61% 1.61% 0.00% 17.74% 0.00% 3.23%	47 12 0 1 3 2 51 13 15	11.93% 3.05% 0.00% 0.25% 0.76% 0.51% 12.94% 3.30% 3.81%	2 1 0 0 0 0 0 4 1	6.97% 2.99% 0.00% 0.50% 1.00% 0.00% 14.43% 4.48% 3.48%	5 1 0 0 0 2 5 1 2	14.41% 1.34% 0.00% 0.50% 0.34% 0.00% 3.52% 1.34% 2.85%
No Plate Out of State Plate Glare on Plate Illegible Plate Plate Obstructed Windshield Glare Driver Obstructed Car Obstructed Emergency Vehicle No DMV Match Found	1 3 0 0 0 0 0 6 3 2	1.92% 5.77% 0.00% 0.00% 0.00% 0.00% 11.54% 5.77% 3.85% 3.85%	2 1 0 0 0 0 0 4 0 1 2	8.06% 4.84% 0.00% 1.61% 1.61% 0.00% 17.74% 0.00% 3.23% 8.06%	47 12 0 1 3 2 51 13 15 27	11.93% 3.05% 0.00% 0.25% 0.76% 0.51% 12.94% 3.30% 3.81% 6.85%	2 1 0 0 0 0 0 4 1 1 2	6.97% 2.99% 0.00% 0.50% 1.00% 0.00% 14.43% 4.48% 3.48% 5.47%	5 1 0 0 0 2 5 1 2 3	14.41% 1.34% 0.00% 0.50% 0.34% 0.00% 3.52% 1.34% 2.85% 8.88%
No Plate Out of State Plate Glare on Plate Illegible Plate Plate Obstructed Windshield Glare Driver Obstructed Car Obstructed Emergency Vehicle No DMV Match Found LASD Expired	1 3 0 0 0 0 0 6 3 2 2	1.92% 5.77% 0.00% 0.00% 0.00% 0.00% 11.54% 5.77% 3.85% 3.85% 0.00%	2 1 0 0 0 0 4 0 1 2 2	8.06% 4.84% 0.00% 1.61% 1.61% 0.00% 17.74% 0.00% 3.23% 8.06% 11.29%	47 12 0 1 3 2 51 13 15 27	11.93% 3.05% 0.00% 0.25% 0.76% 0.51% 12.94% 3.30% 3.81% 6.85% 1.78%	2 1 0 0 0 0 4 1 1 1 2	6.97% 2.99% 0.00% 0.50% 1.00% 0.00% 14.43% 4.48% 3.48% 5.47% 3.48%	5 1 0 0 0 2 5 1 2 3	14.41% 1.34% 0.00% 0.50% 0.34% 0.00% 3.52% 1.34% 2.85% 8.88% 3.02%
No Plate Out of State Plate Glare on Plate Illegible Plate Plate Obstructed Windshield Glare Driver Obstructed Car Obstructed Emergency Vehicle No DMV Match Found LASD Expired Other	1 3 0 0 0 0 0 6 3 2 2 0	1.92% 5.77% 0.00% 0.00% 0.00% 0.00% 11.54% 5.77% 3.85% 3.85% 0.00%	2 1 0 0 0 0 4 0 1 2 2	8.06% 4.84% 0.00% 1.61% 1.61% 0.00% 17.74% 0.00% 3.23% 8.06% 11.29% 0.00%	47 12 0 1 3 2 51 13 15 27 7	11.93% 3.05% 0.00% 0.25% 0.76% 0.51% 12.94% 3.30% 3.81% 6.85% 1.78% 0.00%	2 1 0 0 0 0 4 1 1 1 2	6.97% 2.99% 0.00% 0.50% 1.00% 0.00% 14.43% 4.48% 3.48% 5.47% 3.48% 0.00%	5 1 0 0 0 2 5 1 2 3 2	14.41% 1.34% 0.00% 0.50% 0.34% 0.00% 3.52% 1.34% 2.85% 8.88% 3.02% 0.17%
No Plate Out of State Plate Glare on Plate Illegible Plate Plate Obstructed Windshield Glare Driver Obstructed Car Obstructed Emergency Vehicle No DMV Match Found LASD Expired	1 3 0 0 0 0 0 6 3 2 2	1.92% 5.77% 0.00% 0.00% 0.00% 0.00% 11.54% 5.77% 3.85% 3.85% 0.00%	2 1 0 0 0 0 4 0 1 2 2	8.06% 4.84% 0.00% 1.61% 1.61% 0.00% 17.74% 0.00% 3.23% 8.06% 11.29% 0.00% 56.45%	47 12 0 1 3 2 51 13 15 27	11.93% 3.05% 0.00% 0.25% 0.76% 0.51% 12.94% 3.30% 3.81% 6.85% 1.78%	2 1 0 0 0 0 4 1 1 1 2	6.97% 2.99% 0.00% 0.50% 1.00% 0.00% 14.43% 4.48% 3.48% 5.47% 3.48%	5 1 0 0 0 2 5 1 2 3	14.41% 1.34% 0.00% 0.50% 0.34% 0.00% 3.52% 1.34% 2.85% 8.88% 3.02% 0.17% 36.35%
No Plate Out of State Plate Glare on Plate Illegible Plate Plate Obstructed Windshield Glare Driver Obstructed Car Obstructed Emergency Vehicle No DMV Match Found LASD Expired Other Total Framing of Plate	1 3 0 0 0 0 0 6 3 2 2 0 0	1.92% 5.77% 0.00% 0.00% 0.00% 0.00% 11.54% 5.77% 3.85% 0.00% 0.00% 32.69%	2 1 0 0 0 0 4 0 1 2 2 0 12	8.06% 4.84% 0.00% 1.61% 1.61% 0.00% 17.74% 0.00% 3.23% 8.06% 11.29% 0.00% 56.45%	47 12 0 1 3 2 51 13 15 27 7 0 178	11.93% 3.05% 0.00% 0.25% 0.76% 0.51% 12.94% 3.30% 3.81% 6.85% 1.78% 0.00%	2 1 0 0 0 0 4 1 1 2 1 0	6.97% 2.99% 0.00% 0.50% 1.00% 0.00% 14.43% 4.48% 3.48% 5.47% 3.48% 0.00% 42.79%	5 1 0 0 0 2 5 1 2 3 2 0 2 1	14.41% 1.34% 0.00% 0.50% 0.34% 0.00% 3.52% 1.34% 2.85% 8.88% 3.02% 0.17% 36.35% 0.34%
No Plate Out of State Plate Glare on Plate Illegible Plate Plate Obstructed Windshield Glare Driver Obstructed Car Obstructed Emergency Vehicle No DMV Match Found LASD Expired Other Total Framing of Plate Focus / Clarity of Plate	1 3 0 0 0 0 0 6 3 2 2 0 0 0 17	1.92% 5.77% 0.00% 0.00% 0.00% 0.00% 11.54% 5.77% 3.85% 0.00% 0.00% 0.00%	2 1 0 0 0 0 4 0 1 2 2 0 12	8.06% 4.84% 0.00% 1.61% 1.61% 0.00% 17.74% 0.00% 3.23% 8.06% 11.29% 0.00% 56.45% 0.00%	47 12 0 1 3 2 51 13 15 27 7 0 178	11.93% 3.05% 0.00% 0.25% 0.76% 0.51% 12.94% 3.30% 3.81% 6.85% 1.78% 0.00% 45.18%	2 1 0 0 0 0 4 1 1 2 1 0 12	6.97% 2.99% 0.00% 0.50% 1.00% 0.00% 14.43% 4.48% 3.48% 5.47% 3.48% 0.00% 42.79% 0.00%	5 1 0 0 0 2 5 1 2 3 2 0 2 1 0	14.41% 1.34% 0.00% 0.50% 0.34% 0.00% 3.52% 1.34% 2.85% 8.88% 3.02% 0.17% 36.35% 0.34%
No Plate Out of State Plate Glare on Plate Illegible Plate Plate Obstructed Windshield Glare Driver Obstructed Car Obstructed Emergency Vehicle No DMV Match Found LASD Expired Other Total Framing of Plate Focus / Clarity of Plate Dark Interior	1 3 0 0 0 0 0 6 3 2 2 0 0 0 17	1.92% 5.77% 0.00% 0.00% 0.00% 0.00% 11.54% 5.77% 3.85% 0.00% 0.00% 32.69%	2 1 0 0 0 0 4 0 1 2 2 0 12	8.06% 4.84% 0.00% 1.61% 1.61% 0.00% 17.74% 0.00% 3.23% 8.06% 11.29% 0.00% 56.45% 0.00% 0.00%	47 12 0 1 3 2 51 13 15 27 7 0 178	11.93% 3.05% 0.00% 0.25% 0.76% 0.51% 12.94% 3.30% 3.81% 6.85% 1.78% 0.00% 45.18%	2 1 0 0 0 0 4 1 1 2 1 0 12	6.97% 2.99% 0.00% 0.50% 1.00% 0.00% 14.43% 4.48% 3.48% 5.47% 3.48% 0.00% 42.79% 0.00% 0.00% 0.50%	5 1 0 0 0 2 5 1 2 3 2 0 21	14.41% 1.34% 0.00% 0.50% 0.34% 0.00% 3.52% 1.34% 2.85% 8.88% 3.02% 0.17% 36.35% 0.34% 0.34% 0.17%
No Plate Out of State Plate Glare on Plate Illegible Plate Plate Obstructed Windshield Glare Driver Obstructed Car Obstructed Emergency Vehicle No DMV Match Found LASD Expired Other Total Framing of Plate Focus / Clarity of Plate Dark Interior Framing of Driver	1 3 0 0 0 0 0 6 3 2 2 0 0 0 17	1.92% 5.77% 0.00% 0.00% 0.00% 0.00% 11.54% 5.77% 3.85% 0.00% 0.00% 0.00% 1.5269%	2 1 0 0 0 0 4 0 1 2 2 0 12	8.06% 4.84% 0.00% 1.61% 1.61% 0.00% 17.74% 0.00% 3.23% 8.06% 11.29% 0.00% 56.45% 0.00% 0.00% 0.00%	47 12 0 1 3 2 51 13 15 27 7 0 178 0 0 1 2	11.93% 3.05% 0.00% 0.25% 0.76% 0.51% 12.94% 3.30% 3.81% 6.85% 1.78% 0.00% 45.18% 0.00% 0.00% 0.25% 0.51%	2 1 0 0 0 0 4 1 1 2 1 0 12	6.97% 2.99% 0.00% 0.50% 1.00% 0.00% 14.43% 4.48% 3.48% 5.47% 3.48% 0.00% 42.79% 0.00% 0.50%	5 1 0 0 0 2 5 1 2 3 2 0 21	14.41% 1.34% 0.00% 0.50% 0.34% 0.00% 3.52% 1.34% 2.85% 8.88% 3.02% 0.17% 36.35% 0.34% 0.34% 0.17% 0.00%
No Plate Out of State Plate Glare on Plate Illegible Plate Plate Obstructed Windshield Glare Driver Obstructed Car Obstructed Emergency Vehicle No DMV Match Found LASD Expired Other Total Framing of Plate Focus / Clarity of Plate Dark Interior Framing of Driver Focus / Clarity of Driver	1 3 0 0 0 0 0 6 3 2 2 0 0 0 17	1.92% 5.77% 0.00% 0.00% 0.00% 0.00% 11.54% 5.77% 3.85% 0.00% 0.00% 0.00% 1.92% 0.00% 0.00%	2 1 0 0 0 0 4 0 1 2 2 0 12	8.06% 4.84% 0.00% 1.61% 1.61% 0.00% 17.74% 0.00% 3.23% 8.06% 11.29% 0.00% 56.45% 0.00% 0.00% 0.00%	47 12 0 1 3 2 51 13 15 27 7 0 178 0 0 1 2 0	11.93% 3.05% 0.00% 0.25% 0.76% 0.51% 12.94% 3.30% 3.81% 6.85% 1.78% 0.00% 45.18% 0.00% 0.00% 0.25% 0.51%	2 1 0 0 0 0 4 1 1 2 1 0 0 0 0 4 1 1 0 0 0 0 0 0 0 0 0 0 0 0	6.97% 2.99% 0.00% 0.50% 1.00% 0.00% 14.43% 4.48% 3.48% 5.47% 3.48% 0.00% 42.79% 0.00% 0.50% 0.50% 0.50%	5 1 0 0 0 2 5 1 2 3 2 0 2 1 0 0 1 2 1 0 0 1 1 0 0 1 0 0 1 0 0 1 0 0 0 1 0	14.41% 1.34% 0.00% 0.50% 0.34% 0.00% 3.52% 1.34% 2.85% 8.88% 3.02% 0.17% 36.35% 0.34% 0.17% 0.00%
No Plate Out of State Plate Glare on Plate Illegible Plate Plate Obstructed Windshield Glare Driver Obstructed Car Obstructed Emergency Vehicle No DMV Match Found LASD Expired Other Total Framing of Plate Focus / Clarity of Plate Dark Interior Framing of Driver Focus / Clarity of Driver Framing of Car	1 3 0 0 0 0 0 6 3 2 2 0 0 0 17	1.92% 5.77% 0.00% 0.00% 0.00% 0.00% 11.54% 5.77% 3.85% 0.00% 0.00% 32.69% 0.00% 1.92% 0.00% 0.00% 5.77%	2 1 0 0 0 0 4 0 1 2 2 0 12 0 0 0 0 1 0 0 0 0 0 0 0 0	8.06% 4.84% 0.00% 1.61% 1.61% 0.00% 17.74% 0.00% 3.23% 8.06% 11.29% 0.00% 56.45% 0.00% 0.00% 0.00% 0.00% 3.23%	47 12 0 1 3 2 51 13 15 27 7 0 178 0 0 1 2 0 5	11.93% 3.05% 0.00% 0.25% 0.76% 0.51% 12.94% 3.30% 3.81% 6.85% 1.78% 0.00% 45.18% 0.00% 0.25% 0.51% 0.00%	2 1 0 0 0 0 4 1 1 1 2 1 0 0 0 0 4 1 1 0 0 0 0 0 0 0 0 0 0 0 0	6.97% 2.99% 0.00% 0.50% 1.00% 0.00% 14.43% 4.48% 3.48% 5.47% 3.48% 0.00% 42.79% 0.00% 0.50% 0.50% 0.50% 0.50% 0.50%	5 1 0 0 0 2 5 1 2 3 2 0 21 0 0 0 1 0 0 2 5 1 0 0 0 0 0 0 0 0 0 0 0 0 0 0 0 0 0 0	14.41% 1.34% 0.00% 0.50% 0.34% 0.00% 3.52% 1.34% 2.85% 8.88% 3.02% 0.17% 36.35% 0.34% 0.17% 0.00% 0.00% 0.34%
No Plate Out of State Plate Glare on Plate Illegible Plate Plate Obstructed Windshield Glare Driver Obstructed Emergency Vehicle No DMV Match Found LASD Expired Other Total Framing of Plate Focus / Clarity of Plate Dark Interior Framing of Car Data Error	1 3 0 0 0 0 0 6 3 2 2 0 0 0 17	1.92% 5.77% 0.00% 0.00% 0.00% 0.00% 11.54% 5.77% 3.85% 0.00% 0.00% 0.00% 1.92% 0.00% 0.00% 5.77% 0.00%	2 1 0 0 0 0 4 0 1 2 2 0 12 0 0 0 0 1 2 0 0 0 0 0 0 0	8.06% 4.84% 0.00% 1.61% 1.61% 0.00% 17.74% 0.00% 3.23% 8.06% 11.29% 0.00% 56.45% 0.00% 0.00% 0.00% 0.00% 0.00% 0.00%	47 12 0 1 3 2 51 13 15 27 7 0 178 0 0 1 2 0 5 0 0	11.93% 3.05% 0.00% 0.25% 0.76% 0.51% 12.94% 3.30% 3.81% 6.85% 1.78% 0.00% 45.18% 0.00% 0.25% 0.51% 0.00%	2 1 0 0 0 0 4 1 1 2 1 0 12 0 0 0 0 12	6.97% 2.99% 0.00% 0.50% 1.00% 0.00% 14.43% 4.48% 3.48% 5.47% 3.48% 0.00% 42.79% 0.00% 0.50% 0.50% 0.50% 0.50% 0.50% 0.00% 2.49% 0.00%	5 1 0 0 0 2 5 1 2 3 2 0 2 1 0 0 0 1 2 5 1 0 0 0 1 0 0 0 0 0 0 0 0 0 0 0 0 0 0	14.41% 1.34% 0.00% 0.50% 0.34% 0.00% 3.52% 1.34% 2.85% 8.88% 3.02% 0.17% 36.35% 0.34% 0.17% 0.00% 0.34% 0.00%
No Plate Out of State Plate Glare on Plate Illegible Plate Plate Obstructed Windshield Glare Driver Obstructed Emergency Vehicle No DMV Match Found LASD Expired Other Total Framing of Plate Focus / Clarity of Plate Dark Interior Framing of Car Data Error Exposure	1 3 0 0 0 0 0 6 3 2 2 0 0 0 17	1.92% 5.77% 0.00% 0.00% 0.00% 11.54% 5.77% 3.85% 3.85% 0.00% 0.00% 32.69% 0.00% 1.92% 0.00% 1.92%	2 1 0 0 0 0 4 0 1 2 2 0 12 0 0 0 0 1 0 0 0 0 0 0 0 0	8.06% 4.84% 0.00% 1.61% 1.61% 0.00% 17.74% 0.00% 3.23% 8.06% 11.29% 0.00% 56.45% 0.00% 0.00% 0.00% 0.00% 0.00% 0.00% 0.00%	47 12 0 1 3 2 51 13 15 27 7 0 178 0 0 1 2 0 5 0 1	11.93% 3.05% 0.00% 0.25% 0.76% 0.51% 12.94% 3.30% 3.81% 6.85% 1.78% 0.00% 45.18% 0.00% 0.25% 0.51% 0.00% 0.25%	2 1 0 0 0 0 4 1 1 1 2 1 0 12 0 0 0 0 12 0 0 0 1 0 0 0 0 0 0 0 0 0 0 0 0 0	6.97% 2.99% 0.00% 0.50% 1.00% 0.00% 14.43% 4.48% 3.48% 5.47% 3.48% 0.00% 42.79% 0.00% 0.50% 0.50% 0.50%	5 1 0 0 0 2 5 1 2 3 2 0 21 0 0 0 1 0 0 1 0 0 0 1 0 0 0 0 0 0 0 0 0 0 0 0 0	14.41% 1.34% 0.00% 0.50% 0.34% 0.00% 3.52% 1.34% 2.85% 8.88% 3.02% 0.17% 36.35% 0.34% 0.34% 0.17% 0.00% 0.00% 0.34% 0.00% 0.17%
No Plate Out of State Plate Glare on Plate Illegible Plate Plate Obstructed Windshield Glare Driver Obstructed Car Obstructed Emergency Vehicle No DMV Match Found LASD Expired Other Total Framing of Plate Focus / Clarity of Plate Dark Interior Framing of Driver Focus / Clarity of Driver Framing of Car Data Error Exposure Equipment Malfunction	1 3 0 0 0 0 0 6 3 2 2 0 0 17 0 0 0 17	1.92% 5.77% 0.00% 0.00% 0.00% 0.00% 11.54% 5.77% 3.85% 0.00% 0.00% 32.69% 0.00% 1.92% 0.00% 1.92% 0.00%	2 1 0 0 0 0 4 0 1 2 2 0 12 0 0 0 0 1 2 0 0 0 0 0 0 0 0 0 0 0 0 0	8.06% 4.84% 0.00% 1.61% 1.61% 0.00% 17.74% 0.00% 3.23% 8.06% 11.29% 0.00% 56.45% 0.00% 0.00% 0.00% 0.00% 0.00% 0.00% 0.00% 0.00% 0.00%	47 12 0 1 1 3 2 51 13 15 27 7 0 178 0 0 1 2 0 5 0 1 0	11.93% 3.05% 0.00% 0.25% 0.76% 0.51% 12.94% 3.30% 3.81% 6.85% 1.78% 0.00% 45.18% 0.00% 0.25% 0.51% 0.00% 0.25% 0.51% 0.00%	2 1 0 0 0 0 4 1 1 1 2 1 0 12 0 0 0 0 12 0 0 0 1 0 0 0 0 0 0 0 0 0 0 0 0 0	6.97% 2.99% 0.00% 0.50% 1.00% 0.00% 14.43% 4.48% 3.48% 5.47% 3.48% 0.00% 42.79% 0.00% 0.50% 0.50% 0.00% 2.49% 0.00% 0.50% 0.50% 0.00%	5 1 0 0 0 2 5 1 2 3 2 0 21 0 0 0 1 0 0 0 2 5 1 2 0 0 0 0 0 0 0 0 0 0 0 0 0	14.41% 1.34% 0.00% 0.50% 0.34% 0.00% 3.52% 1.34% 2.85% 8.88% 3.02% 0.17% 36.35% 0.34% 0.17% 0.00% 0.34% 0.17% 0.00% 0.34% 0.17% 3.02%
No Plate Out of State Plate Glare on Plate Illegible Plate Plate Obstructed Windshield Glare Driver Obstructed Car Obstructed Emergency Vehicle No DMV Match Found LASD Expired Other Total Framing of Plate Focus / Clarity of Plate Dark Interior Framing of Car Data Error Exposure Equipment Malfunction LASD Return	1 3 0 0 0 0 0 0 6 3 2 2 0 0 0 17 0 0 0 0 17 0 0 0 0 0 0 0 0 0 0	1.92% 5.77% 0.00% 0.00% 0.00% 0.00% 11.54% 5.77% 3.85% 3.85% 0.00% 0.00% 0.00% 5.77% 0.00% 1.92% 0.00% 1.92% 0.00% 0.00%	2 1 0 0 0 0 4 0 1 2 2 0 12 0 0 0 0 1 2 0 0 1 0 0 0 0 0 0 0 0 0 0 0 0 0	8.06% 4.84% 0.00% 1.61% 1.61% 0.00% 17.74% 0.00% 3.23% 8.06% 11.29% 0.00% 56.45% 0.00% 0.00% 0.00% 0.00% 0.00% 0.00% 0.00% 0.00% 0.00%	47 12 0 1 3 2 51 13 15 27 7 0 178 0 0 1 2 0 1 0 0 0 0	11.93% 3.05% 0.00% 0.25% 0.76% 0.51% 12.94% 3.30% 3.81% 6.85% 1.78% 0.00% 45.18% 0.00% 0.25% 0.51% 0.00% 0.25% 0.51% 0.00% 0.25% 0.00% 0.25% 0.00%	2 1 0 0 0 0 4 1 1 1 2 1 0 12 0 0 0 0 1 0 1 0 0 0 0 0 0 0 0 0 0 0 0 0	6.97% 2.99% 0.00% 0.50% 1.00% 0.00% 14.43% 4.48% 3.48% 5.47% 3.48% 0.00% 42.79% 0.00% 0.50% 0.50% 0.00% 2.49% 0.00% 0.50% 0.50% 0.00% 0.50% 0.00%	5 1 0 0 0 2 5 1 2 3 2 0 21 0 0 0 1 0 0 0 2 5 1 2 0 0 0 0 0 0 0 0 0 0 0 0 0	14.41% 1.34% 0.00% 0.50% 0.34% 0.00% 3.52% 1.34% 2.85% 8.88% 3.02% 0.17% 36.35% 0.34% 0.34% 0.17% 0.00% 0.00% 0.34% 0.17% 3.02% 2.35%
No Plate Out of State Plate Glare on Plate Illegible Plate Plate Obstructed Windshield Glare Driver Obstructed Car Obstructed Emergency Vehicle No DMV Match Found LASD Expired Other Total Framing of Plate Focus / Clarity of Plate Dark Interior Framing of Driver Focus / Clarity of Driver Framing of Car Data Error Exposure Equipment Malfunction	1 3 0 0 0 0 0 6 3 2 2 0 0 17 0 0 0 17	1.92% 5.77% 0.00% 0.00% 0.00% 0.00% 11.54% 5.77% 3.85% 0.00% 0.00% 32.69% 0.00% 1.92% 0.00% 1.92% 0.00%	2 1 0 0 0 0 4 0 1 2 2 0 12 0 0 0 0 1 2 0 0 0 0 0 0 0 0 0 0 0 0 0	8.06% 4.84% 0.00% 1.61% 1.61% 0.00% 17.74% 0.00% 3.23% 8.06% 11.29% 0.00% 56.45% 0.00% 0.00% 0.00% 0.00% 0.00% 0.00% 0.00% 0.00% 0.00%	47 12 0 1 1 3 2 51 13 15 27 7 0 178 0 0 1 2 0 5 0 1 0	11.93% 3.05% 0.00% 0.25% 0.76% 0.51% 12.94% 3.30% 3.81% 6.85% 1.78% 0.00% 45.18% 0.00% 0.25% 0.51% 0.00% 0.25% 0.51% 0.00%	2 1 0 0 0 0 4 1 1 1 2 1 0 12 0 0 0 0 12 0 0 0 1 0 0 0 0 0 0 0 0 0 0 0 0 0	6.97% 2.99% 0.00% 0.50% 1.00% 0.00% 14.43% 4.48% 3.48% 5.47% 3.48% 0.00% 42.79% 0.00% 0.50% 0.50% 0.00% 2.49% 0.00% 0.50% 0.50% 0.00%	5 1 0 0 0 2 5 1 2 3 2 0 21 0 0 0 1 0 0 0 2 5 1 2 0 0 0 0 0 0 0 0 0 0 0 0 0	14.41% 1.34% 0.00% 0.50% 0.34% 0.00% 3.52% 1.34% 2.85% 8.88% 3.02% 0.17% 36.35% 0.34% 0.17% 0.00% 0.34% 0.17% 0.00% 0.34% 0.17% 3.02%



Calls For Information

Reason for Call	Dec-09	3 Month Average	Year to Date Average	Year to Date Total	2008 Average
Appointment	3	7	6	77	6
Bail	7	4	11	131	12
Complaint	0	0	0	0	0
Contest Violation	5	12	10	123	10
Courtesy Notice	0	0	0	0	0
Explain Citation	0	1	1	13	3
Explain Court	0	0	0	2	0
Explain the Project	0	0	0	0	0
Extension	1	3	4	48	6
Other	0	0	0	0	0
Affidavit of Non-Liability	4	6	10	121	19
Affidavit of Non-Liability Status	0	1	1	10	1
Traffic School	1	3	3	38	5
Total Calls	21	36	47	563	63
Appointments Scheduled	7	6	6	77	7
Affidavits of Non-Liability Processed	35	45	53	636	61
Amavits of Non-Liability Processed	33	10	33	030	01
Court Packets Prepared	33	33	39	466	42



Los Angeles County MTA Blue Line Dialy Citation Yield - By Location December 2009

DATE	322	421	821	822	841	981	982	1051	1052	1081	1082	2003	2008	2017	2018	2027	2036	2046	2054	2056	Total
12/01/2009						1	1											2		3	7
12/02/2009														3			1	1		2	7
12/03/2009												1	1	4			1	3			10
12/04/2009			1	1								2	1	1			1	2		1	10
12/05/2009												4		5		1	1	4		2	17
12/06/2009														2	2	1	1	1		2	9
12/07/2009					1		1		1			3		1			1	1			9
12/08/2009					1	1	1					1	1	1	2			2			10
12/09/2009					1							4		1			1	3		3	13
12/10/2009			1	1	3				1	1		1	1	1	3	1		2		1	17
12/11/2009			1				1					2		1	2			1		3	11
12/12/2009											1						1	2		1	5
12/13/2009												1			1			3		1	6
12/14/2009			1				2		1				1			1		1	1	1	9
12/15/2009				2	1		1					1					1	4		1	11
12/16/2009												2				1		1	1	1	6
12/17/2009												2		4		1	1	3			11
12/18/2009							2					2						2			6
12/19/2009												4					1	1		2	8
12/20/2009												1		1				1			3
12/21/2009							1					2		1				1		3	8
12/22/2009										1		3		4	2		1	2		2	15
12/23/2009								1			1			3	1		2	2			10
12/24/2009							1			1		3		1		1		1		1	9
12/25/2009							1											1			2
12/26/2009								1		1				1				2			5
12/27/2009			1			3						1		1	1			1			8
12/28/2009				1	1	1						2		2	1			1			9
12/29/2009				1					1	1		2		1	1	1		1			9
12/30/2009				1										1							2
12/31/2009										1		1	1			1		1			5
Totals	0	0	5	7	8	6	12	2	4	6	2	45	6	40	16	9	14	53	2	30	267

322 = WB 20th @ Long Beach Blvd.

421 = EB Vernon Ave @ Long Beach Blvd.

821 = EB Century Blvd. @ Grandee

822 = WB Century Blvd. @ Grandee

841 = EB 103rd St @ Long Beach Blvd.

981 = EB 119th St. @ Willowbrook Blvd.

982 = WB 119th St. @ Willowbrook Blvd.

1051 = EB 130th @ Willowbrook Blvd.

1052 = EB Stockwell @ Willowbrook Blvd.

1081 = EB Stockwell @ Willowbrook Blvd.

1082 = WB Stockwell @ Willowbrook Blvd.

2003 = EB Washington to NB Los Angeles

2008 = WB Washinton to SB Los Angeles

2017 = EB Washinton to NB San Pedro

2018 = WB Washinton to SB San Pedro

2027 = EB Washinton to NB Broadway

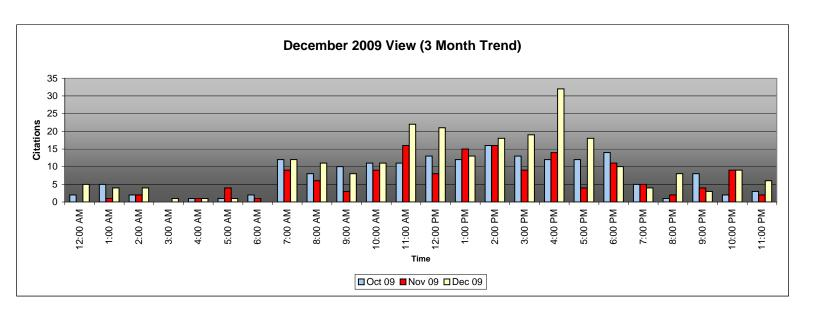
2036 = SB Flower to EB 18th Street

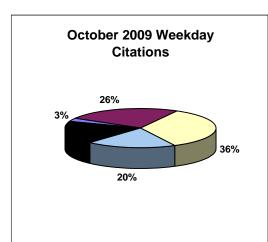
2046 = SB Flower to EB 18th Street

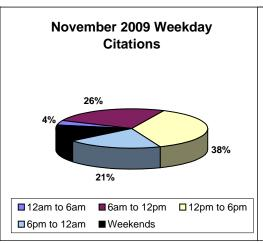
2054 = WB Venice @ Flower

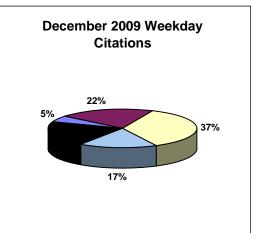
2056 = SB Flower to EB Venice

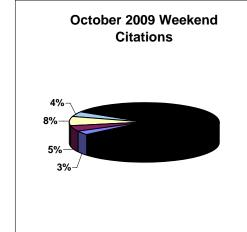


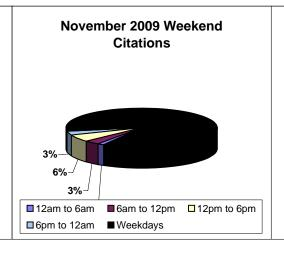


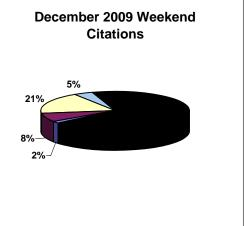




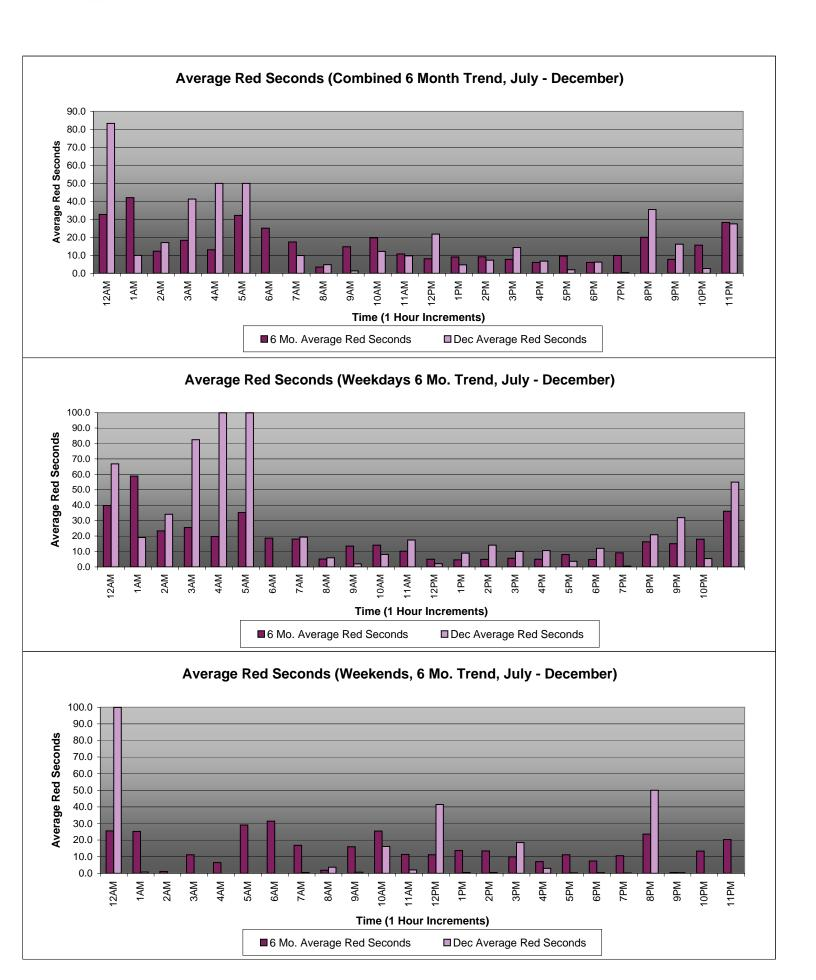




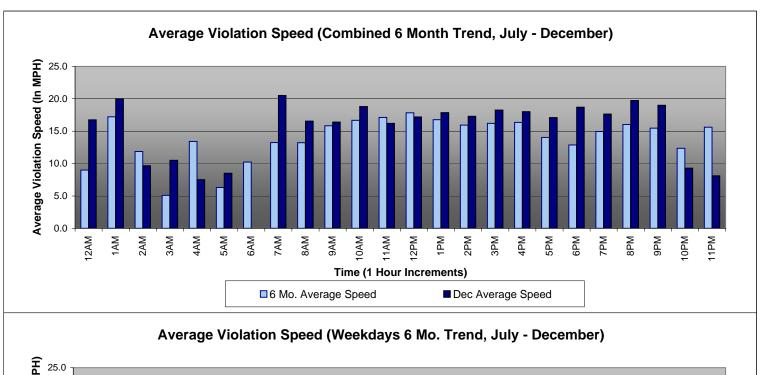


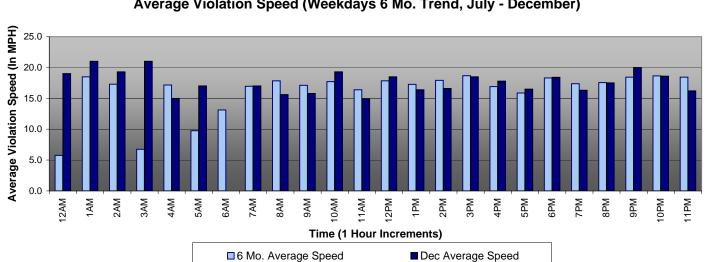


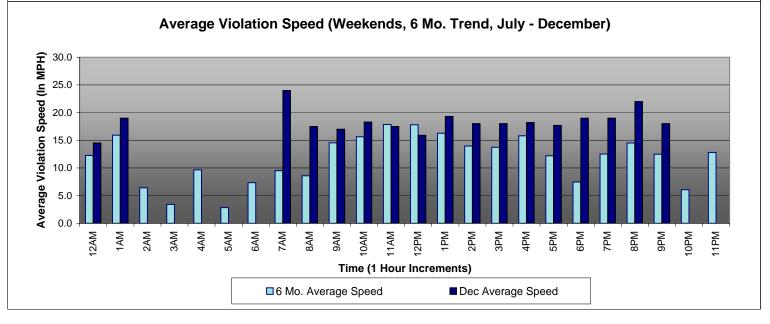














Los Angeles County MTA Blue Line Monthly Citation Yield - By Location December 2009

Direction	n Location Code		Days of Enforcement	Events	Violations	Citations	Yield*
WB	20th St @ Long Beach Blvd.	322	31	2	1	0	0.00
EB	Vernon Ave @ Long Beach	421	31	7	4	0	0.00
EB	Century Blvd. @ Grandee	821	31	9	7	5	0.16
WB	Century Blvd. @ Grandee	822	31	21	19	7	0.23
EB	103rd St @ Grandee	841	31	19	19	8	0.26
EB	119th St @ Willowbrook	981	31	12	11	6	0.19
WB	119th St @ Willowbrook	982	31	47	40	12	0.39
EB	130th @ Willowbrook	1051	31	7	6	2	0.06
WB	130th @ Willowbrook	1052	31	17	15	4	0.13
EB	Stockwell @ Willowbrook	1081	31	19	13	6	0.19
WB	Stockwell @ Willowbrook	1082	31	6	6	2	0.06
EB	Washington to NB Los Angeles	2003	31	1050	164	45	1.45
WB	Washington to SB Los Angeles	2008	31	639	19	6	0.19
EB	Washington to NB San Pedro	2017	31	585	79	40	1.29
WB	Washington to SB San Pedro	2018	31	541	36	16	0.52
EB	Washington to NB Broadway	2027	31	417	18	9	0.29
SB	Flower to EB 18th Street	2036	31	168	32	14	0.45
SB	Flower to EB 10 Fwy On Ramp	2046	31	360	77	53	1.71
WB	Vanice @ Flower	2054	31	84	10	2	0.06
SB	Flower to EB Venice	2056	31	129	52	30	0.97
	TOTALS FOR December 2009	9	31	4139	628	267	8.61

^{*}Yield is the number of citations issued per day of enforcement.

2/10/2010 Page 29 of 32



Los Angeles County MTA Blue Line Disposition Summary Report December 2009

		Dec-09	3 Me	onth Average	Y	TD Total	YT	D Average	2008 Average		
Disposition Type	Count	/Amount Paid	Count	/Amount Paid	Count	/Amount Paid	Count	/Amount Paid	Count /Amount Paid		
Bail Forfeiture	46	\$21,501.00	59	\$27,274.67	905	\$402,359.00	75	\$33,529.92	97	\$39,550.83	
Fine Paid	18	\$8,896.00	23	\$9,724.67	296	\$130,209.50	25	\$10,850.79	25	\$11,466.08	
Department Void	4 \$0.00		9 \$0.00		41 \$0.00		3 \$0.00		1	\$0.00	
Not Guilty	12	\$0.00	22	\$0.00	255	\$0.00	21	\$0.00	27	\$0.00	
Section D Void	31	\$0.00	42	\$0.00	631	\$0.00	53	\$0.00	59	\$0.00	
Traffic School	46 \$22,587.00		52 \$24,446.33		657	\$301,721.00	55 \$25,143.4		69	\$28,562.17	
Court Gross Total	157	\$52,984.00	207	\$61,445.67	2,785	\$834,289.50	232	\$69,524.13	278	\$79,579.08	
MTA Gross Total*	110	\$15,982.14	464	\$19,387.25	1858	\$269,384.16	155	\$22,448.68	190	\$29,259.52	

^{*}Logic built on following model (assuming the new 2009 fine and fee structure):

MTA receives \$146.31of \$446.00 citation where bail forfeiture and fine paid occurs

MTA receives \$148.05 of \$509.00 citation when traffic school option is paid for





	Total	Non	Potential	Percent	Non Issued	No DMV	Police/ Client	Citations	<u>DMV</u> Match	Issuance	Dispo	<u>Pay</u>	Closed	Pending	Closure	Contest
	Events	Violations	Violations	Citable	Violations	Match	Rejected	Issued	Rate	Rate	Paid	Rate	No Pay	Open	Rate	Rate
Jan-04	5235	4080	1155	22.06%	420	11	1	735	98.53%	63.64%	541	74%	43	151	79%	-
Feb-04	4775	3564	1211	25.36%	450	13	6	761	98.33%	62.84%	562	74%	53	146	81%	-
Mar-04	5478	4052	1426	26.03%	637	20	3	789	97.54%	55.33%	569	72%	47	173	78%	-
Apr-04	4159	2638	1521	36.57%	788	20	6	733	97.36%	48.19%	551	75%	50	132	82%	-
May-04	4008	2442	1566	39.07%	595	24	4	971	97.60%	62.01%	684	70%	66	221	77%	-
Jun-04	3563	2232	1331	37.36%	729	22	2	602	96.49%	45.23%	421	70%	45	136	77%	-
Jul-04	3772	2425	1347	35.71%	532	19	4	815	97.73%	60.50%	581	71%	64	170	79%	-
Aug-04	3476	2270	1206	34.70%	696	28	12	510	94.91%	42.29%	366	72%	38	106	79%	-
Sep-04	3701	2417	1284	34.69%	823	22	6	461	95.50%	35.90%	340	74%	33	88	81%	-
Oct-04	3497	2260	1237	35.37%	549	15	3	688	97.88%	55.62%	487	71%	65	136	80%	-
Nov-04	3218	2056	1162	36.11%	467	20	15	695	97.26%	59.81%	500	72%	44	151	78%	-
Dec-04	3843	2736	1107	28.81%	590	15	14	517	97.25%	46.70%	374	72%	49	94	82%	-
Jan-05	3656	2621	1035	28.31%	456	15	41	579	97.64%	55.94%	421	73%	35	123	79%	-
Feb-05	3200	2207	993	31.03%	440	9	27	553	98.47%	55.69%	404	73%	43	106	81%	-
Mar-05	3156	2116	1040	32.95%	454	26	29	586	95.94%	56.35%	434	74%	47	105	82%	-
Apr-05	3688	2383	1305	35.39%	755	126	32	550	82.20%	42.15%	403	73%	48	99	82%	-
May-05	3617	2390	1227	33.92%	618	117	24	609	84.40%	49.63%	441	72%	52	116	81%	-
Jun-05	3871	2719	1152	29.76%	650	114	41	502	82.65%	43.58%	350	70%	38	114	77%	-
Jul-05	3507	2277	1230	35.07%	538	111	0	692	86.18%	56.26%	456	66%	102	134	81%	-
Aug-05	3711	2481	1230	33.14%	675	142	19	555	80.17%	45.12%	394	71%	46	115	79%	-
Sep-05	3855	2629	1226	31.80%	562	125	8	664	84.32%	54.16%	474	71%	50	140	79%	-
Oct-05	4897	3728	1169	23.87%	566	97	18	603	86.49%	51.58%	419	69%	57	127	79%	-
Nov-05	4956	3785	1171	23.63%	633	105	16	538	84.07%	45.94%	397	74%	34	107	80%	-
Dec-05	4919	3937	982	19.96%	529	116	26	453	80.50%	46.13%	342	75%	35	76	83%	-
Jan-06	4752	3726	1026	21.59%	558	98	30	468	83.56%	45.61%	348	74%	38	82	82%	14.77%
Feb-06	4929	3808	1121	22.74%	657	97	33	464	83.67%	41.39%	336	72%	34	94	80%	9.31%
Mar-06	5620	4412	1208	21.49%	710	110	72	498	83.82%	41.23%	345	69%	54	99	80%	11.34%
Apr-06	5159	4084	1075	20.84%	572	126	30	503	80.88%	46.79%	368	73%	53	82	84%	19.30%
May-06	4914	3801	1113	22.65%	566	124	26	547	82.21%	49.15%	396	72%	55	96	82%	19.54%
Jun-06	4855	3834	1021	21.03%	531	153	17	490	76.82%	47.99%	364	74%	37	89	82%	14.58%
Jul-06	4835	3620	1215	25.13%	647 820	108	40	568	84.92%	46.75%	394	69%	59	115	80%	11.59%
Aug-06 Sep-06	4677 4487	3572 3396	1105 1091	23.63% 24.31%	702	123 115	19 21	285 389	71.19% 78.10%	25.79% 35.66%	195	68% 68%	26 46	64	78% 80%	16.85% 13.38%
Oct-06	7566	6244	1322	17.47%	913	181	27	409	70.66%	30.94%	265 302	74%	21	78 86	79%	14.29%
Nov-06	5897	4690	1207	20.47%	706	112	52	501	83.16%	41.51%	358	71%	48	95	81%	10.66%
Dec-06	5891	4671	1220	20.47 %	697	128	78	523	82.44%	42.87%	378	72%	34	111	79%	36.41%
Jan-07	5244	4035	1209	23.05%	822	129	63	387	77.72%	32.01%	274	71%	37	76	80%	15.09%
Feb-07	4897	3777	1120	22.87%	913	140	61	207	65.69%	18.48%	154	74%	17	36	83%	21.52%
Mar-07	5936	4506	1430	24.09%	967	191	90	463	74.33%	32.38%	325	70%	47	91	80%	11.17%
Apr-07	5139	4237	902	17.55%	595	111	88	307	78.06%	34.04%	200	65%	54	53	83%	24.07%
May-07	1148	471	677	58.97%	270	100	76	407	82.85%	60.12%	287	71%	30	90	78%	18.25%
Jun-07	3802	2589	1213	31.90%	955	125	85	258	73.29%	21.27%	178	69%	13	67	74%	37.01%
Jul-07	3417	2250	1167	34.15%	932	116	96	235	74.05%	20.14%	144	61%	19	72	69%	12.31%
Aug-07	4301	3151	1150	26.74%	861	130	66	289	73.20%	25.13%	192	66%	20	77	73%	49.00%
Sep-07	3904	3069	835	21.39%	588	104	56	247	74.45%	29.58%	144	58%	21	82	67%	13.94%
Oct-07	6157	5056	1101	17.88%	771	100	43	330	78.86%	29.97%	182	55%	38	110	67%	29.78%
Nov-07	7367	6035	1332	18.08%	913	115	2	419	78.54%	31.46%	169	40%	159	91	78%	30.56%
Dec-07	5880	4659	1221	20.77%	869	122	0	352	74.26%	28.83%	156	44%	116	80	77%	25.00%

2/10/2010 Page 31 of 32



	<u>Total</u> <u>Events</u>	<u>Non</u> Violations	Potential Violations	Percent Citable	Non Issued Violations	No DMV Match	Police/ Client Rejected	Citations Issued	<u>DMV</u> <u>Match</u> <u>Rate</u>	Issuance Rate	<u>Dispo</u> <u>Paid</u>	<u>Pay</u> <u>Rate</u>	Closed No Pay	Pending Open	Closure Rate	Contest Rate
Jan-08	6059	5047	1012	16.70%	679	112	0	333	74.83%	32.91%	206	62%	81	46	86%	28.47%
Feb-08	7348	6296	1052	14.32%	695	122	1	357	74.58%	33.94%	209	59%	85	63	82%	32.97%
Mar-08	6761	5525	1236	18.28%	890	110	2	346	75.98%	27.99%	188	54%	93	65	81%	19.53%
Apr-08	6259	4964	1295	20.69%	1025	94	0	270	74.18%	20.85%	179	66%	45	46	83%	36.54%
May-08	6273	5174	1099	17.52%	906	63	2	193	75.58%	17.56%	116	60%	41	36	81%	24.27%
Jun-08	5517	4350	1167	21.15%	957	74	0	210	73.94%	17.99%	131	62%	40	39	81%	19.62%
Jul-08	5736	4740	996	17.36%	745	74	3	251	77.44%	25.20%	169	67%	37	45	82%	21.81%
Aug-08	5001	3982	1019	20.38%	687	91	2	332	78.59%	32.58%	198	60%	72	62	81%	12.85%
Sep-08	5049	4204	845	16.74%	514	77	1	331	81.17%	39.17%	188	57%	75	68	79%	41.38%
Oct-08	5045	4313	732	14.51%	451	59	0	281	82.65%	38.39%	146	52%	48	87	69%	33.59%
Nov-08	4824	4190	634	13.14%	339	65	0	295	81.94%	46.53%	162	55%	61	72	76%	24.26%
Dec-08	5295	4552	743	14.03%	391	70	0	352	83.41%	47.38%	161	46%	142	49	86%	15.15%
Jan-09	4838	4178	660	13.64%	377	68	0	283	80.63%	42.88%	131	46%	90	62	78%	22.34%
Feb-09	4965	4299	666	13.41%	354	61	1	312	83.69%	46.85%	173	55%	67	72	77%	21.23%
Mar-09	5197	4390	807	15.53%	525	70	2	282	80.23%	34.94%	163	58%	50	69	76%	26.54%
Apr-09	5448	4301	1147	21.05%	782	23	2	365	94.10%	31.82%	149	41%	131	85	77%	32.30%
May-09	4847	4078	769	15.87%	445	92	0	324	77.88%	42.13%	140	43%	92	92	72%	32.82%
Jun-09	4247	3588	659	15.52%	394	54	2	265	83.18%	40.21%	94	35%	77	94	65%	42.20%
Jul-09	4226	3533	693	16.40%	432	64	1	261	80.37%	37.66%	91	35%	52	118	55%	21.47%
Aug-09	4471	3814	657	14.69%	387	60	1	270	81.87%	41.10%	75	28%	63	132	51%	21.48%
Sep-09	3864	3282	582	15.06%	345	53	18	237	82.79%	40.72%	46	19%	67	124	48%	6.43%
Oct-09	4644	4002	642	13.82%	388	75	2	254	77.34%	39.56%	30	12%	75	149	41%	38.30%
Nov-09	3626	3082	544	15.00%	359	53	12	185	78.80%	34.01%	4	2%	40	141	24%	45.05%
Dec-09	4139	3511	628	15.17%	361	49	8	267	84.88%	42.52%	0	0%	34	233	13%	44.00%
Total	336,072	260,022	76,050	22.63%	44,754	5,974	1,580	31,296	84.62%	41.15%	20,514	64.90%	3,884	6,898	78.52%	23.41%

^{*} Pay Rate and Closure Rate percentages are based on a 3 month (90 day) lag

2/10/2010 Page 32 of 32

^{**} Contested Citations Data Available from January 2006 to present

^{***} Contested Citations take into account a 3 month (90 day) lag from the violation date to the trail date.