

San Francisco Monthly Report

SFMTA

Municipal Transportation Agency

December 2017



Confidential





Table of Contents

Report Title	Page
Program Summary - Violations	3
Program Summary - Citations.	4
Approach Summary Report, All Locations	5
Approach Summary Report - Film Locations	
Approach Summary Report - Digital Locations	
Approach Summary Report, Loc. 2004: WB Howard St & Fifth St.	
Approach Summary Report, Loc. 2011: NB 19th Ave & Sloat Blvd.	
Approach Summary Report, Loc. 2012: SB 19th Ave & Sloat Blvd. Ave	
Approach Summary Report, Loc. 2021: NB 7th St. & Mission St.	
Approach Summary Report, Loc. 2024: WB Mission St. & 7th St.	
Approach Summary Report, Loc. 2031: NB 9th St & Howard St.	
Approach Summary Report, Loc. 2051: NB 6th St. & Bryant St.	
Approach Summary Report, Loc. 2052: SB 6th St. & Bryant St.	
Approach Summary Report, Loc. 2053: EB Bryant St. & 6th St.	
Approach Summary Report, Loc. 2062: SB 1st St. & Folsom St.	
Approach Summary Report, Loc. 2071: NB 3rd St & Harrison St.	
Approach Summary Report, Loc. 2074: WB Harrison St. & 3rd St.	
Approach Summary Report, Loc. 2081 NB South Van Ness Ave & 14th St.	
Approach Summary Report, Loc. 2081: RB South Van Ness Ave	
Approach Summary Report, Loc. 2091: NB Franklin St & Geary St	
Approach Summary Report, Loc. 2094: WB Geary St & Franklin St	
Approach Summary Report, Loc. 2104: WB Pine St & Polk St	
Approach Summary Report, Loc. 2111: NB Mission St & 15th St	
Approach Summary Report, Loc. 2112: SB Mission St. & Hayes St.	
Approach Summary Report, Loc. 2122: SB Polk St. & Hayes St.	
Approach Summary Report, Loc. 2124: WB Hayes St. & Polk St.	
Approach Summary Report, Loc. 2131: NB 5th St. & Mission St.	
Approach Summary Report, Loc. 2132: SB 5th St. & Mission St.	
Approach Summary Report, Loc. 2134: WB 5th St. & Mission St	
Approach Summary Report, Loc. 2142: SB 8th St & Harrison St	
Approach Summary Report, Loc. 2144: WB Harrison St. & 8th St.	
Approach Summary Report, Loc. 2152: SB 5th St. & Harrison St	
Approach Summary Report, Loc. 2154: WB Harrison St. & 8th St	
Approach Summary Report, Loc. 2161: NB Van Ness St & Bush St	
Approach Summary Report, Loc. 2184: WB Howard St & 4th St	
Approach Summary Report, Loc. 2211: NB Park Presidio Ave. (Rt.1) & Fulton St.	38
Approach Summary Report, Loc. 2212: SB Park Presidio Ave. (Rt.1) & Fulton St	39
Approach Summary Report, Loc. 2221: NB Park Presidio Ave. (Rt. 1) & Geary Blvd	40
Approach Summary Report, Loc. 2222: SB Park Presidio Ave. (Rt. 1) & Geary Blvd	41
Approach Summary Report, Loc. 2233: EB Geary Blvd. & Park Presidio Ave. (Rt. 1)	42
Approach Summary Report, Loc. 2234: WB Geary Blvd. & Park Presidio Ave (Rt. 1)	43
Approach Summary Report, Loc. 2241:NB Park Presidio Ave. (Rt. 1) & Lake St	44
Approach Summary Report, Loc. 2242: SB Park Presidio Ave (Rt. 1) & Lake St.	45
Approach Summary Report, Loc. 2253: EB Marina Blvd. & Lyon St	46
Approach Summary Report, Loc. 2263: EB Richardson Ave. (Rt. 101) & Francsico St	
Approach Summary Report, Loc. 2264: WB Richardson Ave. (Rt. 101) & Francsico St.	
Approach Summary Report, Loc. 3001: NB Octavia St & Oak St.	
Approach Summary Report, Loc. 3003: EB Oak St. & Octavia St	
Approach Summary Report, Loc. 3011: NB Larkin St. & Ellis St.	51
Approach Summary Report, Loc. 3034 WB Howard St. & 9th St.	
Approach Summary Report, Loc. 3044 WB Fell St.& Masonic Ave	
Approach Summary Report, Loc. 3053 EB Market St & Octavia Blvd	



City of San Francisco Photo Enforcement Services December 2017

Prog	gram Summary
Code	Intersection
2004	Howard @ 5th
2011	19th @ Sloat
2012	19th @ Sloat
2021	7th @ Mission
2024	Mission @ 7th
2031	9th @ Howard
2051	6th @ Bryant
2052	6th @ Bryant
2053	Bryant @ 6th
2062	1st @ Folsom
2071	3rd @ Harrison
2074	Harrison @ 3rd
2081	So. Van Ness @ 14th
2083	14th @ So. Van Ness
2091	Franklin @ Geary
2094	Geary @ Franklin
2104	Pine @ Polk
2111	Mission @ 15th
2112	Mission @ 15th
2122	Polk @ Hayes
2124	Hayes @ Polk
2131	5th @ Mission
2132	5th @ Mission
2134	Mission @ 5th
2142	8th @ Harrison
2144	Harrison @ 8th
2152	5th @ Harrison
2154	Harrison @ 5th
2161	Van Ness @ Bush
2184	Howard @ 4th
2211	Park Presidio @ Fulton
2212	Park Presidio @ Fulton
2221	Park Presidio @ Geary
2222	Park Presidio @ Geary
2233	Geary @ Park Presidio
2234 2241	Geary @ Park Presidio Park Presidio @ Lake
2241	Park Presidio @ Lake
2253	Marina @ Lyon
2263	Richardson @ Francisco
2264	Richardson @ Francisco
3001	Octavia @ Oak
3003	Oak @ Octavia
3011	Larkin @ Ellis
3034	Howard @ 9th
3044	Fell @ Masonic
3053	Octavia @ Market
3003	Octavia & ividiket

					2017 Violations								
Jan	Feb	Mar	Apr	May	Jun	Jul	Aug	Sep	Oct	Nov	Dec		
15	17	13	2	38	21	29	18	29	13	15	27		
38	41	54	32	46	27	111	148	65	110	192	161		
0	0	80	48	197	133	100	125	79	184	150	43		
12	23	38	0	0	0	0	0	13	23	36	75		
28	29	30	4	0	0	11	11	28	0	0	0		
0	0	0	0	0	0	0	0	0	0	0	0		
14	53	55	79	102	93	43	64	139	128	144	238		
0	0	0	0	29	53	98	79	0	120	96	13		
0	17	21	21	38	38	54	44	57	0	26	56		
0	0	0	0	0	0	0	0	0	0	0	0		
30	46	55	2	12	0	47	40	17	59	38	52		
36	34	21	0	0	0	0	0	0	0	0	36		
26	31	20	73	74	0	99	27	12	17	2	23		
9	15	21	0	0	0	0	0	0	9	2	0		
0	0	0	0	0	0	0	0	0	0	0	0		
0	0	0	0	0	0	0	0	0	0	0	0		
0	72	0	0	0	0	8	62	68	104	49	42		
0	0	0	0	0	0	11	3	27	17	14	8		
0	0	0	0	0	0	0	0	2	0	0	0		
0	0	0	0	0	0	0	75	2	49	82	16		
0	0	0	0	0	0	0	0	0	0	0	0		
0	0	0	8	16	24	3	10	14	6	7	7		
63	126	66	21	125	170	166	184	128	240	207	166		
16	22	21	32	88	72	51	61	77	91	79	47		
1	0	0	0	3 0	0	0 11	0 13	0 5	0 12	0 13	15		
23	46	50	28	50	56	25	62	56	68	68	15 11		
9	5	30	9	19	21	20	10	50	15	18	1		
0	0	0	0	0	0	0	0	0	0	0	0		
0	0	0	0	0	0	0	0	0	1	6	0		
0	0	0	0	0	0	0	0	0	0	0	0		
0	0	0	0	0	0	0	0	0	0	0	0		
0	0	0	0	0	0	0	0	0	0	0	0		
0	0	0	0	0	0	0	0	0	0	0	0		
0	0	0	0	0	0	0	0	0	0	0	0		
0	0	0	0	0	0	0	0	0	0	0	0		
45	24	24	1	17	29	54	61	72	65	55	0		
0	37	50	47	96	114	89	79	53	48	49	5		
0	0	0	0	0	0	0	0	0	0	0	0		
0	0	0	0	0	0	0	0	0	0	0	0		
0	0	0	0	0	0	0	0	0	0	0	0		
1	138	176	171	189	200	116	150	219	186	157	117		
0	0	2	0	0	0	110	98	42	115	34	0		
0	0	0	0	0	0	0	0	0	0	0	0		
13	686	161	191	194	279	132	198	56	66	91	125		
141	140	153	156	210	161	129	195	159	130	155	139		
0	0	0	0	0	0	0	0	0	0	0	0		
520	1,602	1,114	925	1,543	1,491	1,517	1,817	1,424	1,876	1,785	1,423		



City of San Francisco Photo Enforcement Services December 2017

Pro	gram Summary
Code	Intersection
2004	Howard @ 5th
2011	19th @ Sloat
2012	19th @ Sloat
2021	7th @ Mission
2024	Mission @ 7th
2031	9th @ Howard
2051	6th @ Bryant
2052	6th @ Bryant
2053	Bryant @ 6th
2062	1st @ Folsom
2071	3rd @ Harrison
2074	Harrison @ 3rd
2081	So. Van Ness @ 14th
2083	14th @ So. Van Ness
2091	Franklin @ Geary
2094	Geary @ Franklin
2104	Pine @ Polk
2111	Mission @ 15th
2112	Mission @ 15th
2122	Polk @ Hayes
2124	January 2012
2131	5th @ Mission
2132	5th @ Mission
2134	Mission @ 5th
2142	8th @ Harrison
2144	Harrison @ 8th
2152	5th @ Harrison
2154	Harrison @ 5th
2161	Van Ness @ Bush
2184	Howard @ 4th
2211	Park Presidio @ Fulton
2212	Park Presidio @ Fulton
2221	Park Presidio @ Geary
2222	Park Presidio @ Geary
2233	Geary @ Park Presidio
2234	Geary @ Park Presidio
2241	Park Presidio @ Lake
2242	Park Presidio @ Lake
2253	Marina @ Lyon
2263	Richardson @ Francisco
2264	Richardson @ Francisco
3001	Octavia @ Oak
3003	Oak @ Octavia
3011	Larkin @ Ellis
3034	Howard @ 9th
3044	Fell @ Masonic
3053	Market @ Octavia

Total:

									Dec	,embe	2017
					2017 Ci	itations					
Jan	Feb	Mar	Apr	May	Jun	Jul	Aug	Sep	Oct	Nov	Dec
4	0	0	0	5	1	0	0	0	0	0	2
5	0	3	1	6	2	10	1	5	0	6	4
0	0	5	5	37	28	11	9	2	3	0	10
1	0	0	0	0	0	0	0	0	0	0	1
0	0	2	0	0	0	0	0	0	0	0	0
0	0	0	0	0	0	0	0	0	0	0	0
8	1	2	0	14	18	5	9	8	1	6	56
0	0	0	0	0	2	1	0	0	0	0	0
0	0	0	0	2	5	6	2	1	0	3	3
0	0	0	0	0	0	0	0	0	0	0	0
0	1	1	0	1	0	4	0	0	0	2	4
7	4	0	0	0	0	0	0	0	0	0	12
2	0	0	0	3	0	5	2	2	0	0	4
3	0	0	0	0	0	0	0	0	0	0	0
0	0	0	0	0	0	0	0	0	0	0	0
0	0	0	0	0	0	0	0	0	0	0	0
0	0	0	0	0	0	0	2	0	0	0	0
0	0	0	0	0	0	2	0	0	0	0	0
0	0	0	0	0	0	0	0	0	0	0	0
0	0	0	0	0	0	0	0	0	0	0	0
0	0	0	0	0	0	0	0	0	0	0	0
0	0	0	0	1	4	1	0	1	0	0	0
9	0	0	0	10	7	12	19	8	3	2	13
1	0	0	0	1	3 0	1	0	1	0	2 0	6 0
0	0	0	0	0	0	0	0	0	0	0	0
11	1	2	0	7	6	4	9	1	4	0	0
1	0	0	0	1	4	1	2	0	0	1	0
0	0	0	0	0	0	0	0	0	0	0	0
0	0	0	0	0	0	0	0	0	0	0	0
0	0	0	0	0	0	0	0	0	0	0	0
0	0	0	0	0	0	0	0	0	0	0	0
0	0	0	0	0	0	0	0	0	0	0	0
0	0	0	0	0	0	0	0	0	0	0	0
0	0	0	0	0	0	0	0	0	0	0	0
0	0	0	0	0	0	0	0	0	0	0	0
15	1	0	0	2	3	2	7	4	0	2	0
0	0	3	0	1	5	1	0	0	0	0	0
0	0	0	0	0	0	0	0	0	0	0	0
0	0	0	0	0	0	0	0	0	0	0	0
0	0	0	0	0	0	0	0	0	0	0	0
0	77	104	87	90	83	38	53	81	19	18	49
0	0	0	0	0	0	0	13	10	0	0	0
0	0	0	0	0	0	0	0	0	0	0	0
2	1	38	91	93	141	63	84	16	0	11	61
70	72	90	79	108	93	53	104	58	0	21	66
0	0	0	0	0	0	0	0	0	0	0	0
139	158	250	263	382	405	220	316	198	31	74	291



City of San Francisco Approach Summary Report All Locations

Equats Series S		1 47	F 1 47	14 47	4 47	14 47	1 47	1 1 47	4 47	0 47	0 1 17	N 47	D 47
Vocalemen													
Total Events			,			-				-			
Vocations Voca		_				,	,	,	· · · · · · · · · · · · · · · · · · ·	,		-	
Uncomprolate Non-Issued 242													
Controllable Non-Instant 139													
Citations												-	
Daily Average Vehicle Passes			-										
Average Volation Speed 0 0 0 0 0 0 0 0 0 0 0 0 0 0 0 0 0 0		,										/4	291
Average Violation Red Seconds 0 0 0 0 0 0 0 0 0 0 0 0 0 0 0 0 0 0 0	, ,					-					-	_	
Average Volation Red Seconds		_	-									_	
Average Issued Red Seconds													
Calendar Days	Š												
Daily Citation Yield	Average Issued Red Seconds	0	0	0	0	0	0	0	0	0	0	0	0
Cliston / Violation Issuance Rate 27% 10% 22% 28% 28% 27% 15% 17% 14% 2% 4% 20% 20% Controllable Issuance Rate 73% 37% 63% 74% 73% 74% 32% 35% 33% 73% 3	Calendar Days	31	28	31	30	31	30	31	31	30	31	30	31
Controllable Issuance Rate 73% 37% 63% 74% 77% 74% 32% 33% 33% 73% 13% 43%	Daily Citation Yield	4	6	8	9	12	14	7	10	7	1	2	9
Non-Volations	Citiation / Violation Issuance Rate	27%	10%	22%	28%	25%	27%	15%	17%	14%	2%	4%	20%
Emergency Vehicle 47 94 71 66 115 93 63 100 91 154 102 90 No Violation Occurred 589 1,550 1,497 1,571 1,246 1,257 993 1,214 1,119 923 1,841 1,504 Officer Present 0 0 0 0 0 0 0 0 0 0 0 0 0 0 0 0 0 0 0	Controllable Issuance Rate	73%	37%	63%	74%	77%	74%	32%	35%	33%	7%	13%	43%
FuneralParade		Jan-17	Feb-17	Mar-17	Apr-17	May-17	Jun-17	Jul-17	Aug-17	Sep-17	Oct-17	Nov-17	Dec-17
No Violation Occurred													
Officer Present Officer Presen													
Other (Non-Violation)		_	,	-	,	,			,			,	
Rear Ayele Activation 8	Officer Present		0	0		0	0	0	0	0	0	0	
Right Turn - No Violation	,						-					_	
Total													
December	3										_	_	
Age Mismatch 4 9 3 4 1 5 1 2 1 22 0 1 Car Obstructed 23 44 53 36 79 72 47 50 51 57 53 46 Diffyor Obstructed 0 5 6 1 3 12 7 3 13 8 8 2 Framing of Car Uncontrollable 7 17 27 88 176 101 82 91 83 89 71 21 Gender Match Failure 39 47 38 42 44 45 53 36 86 32 11 4 3 Glare on Windshield 25 105 112 55 55 67 58 98 82 59 55 54 Government Tag 3 1 2 3 10 6 2 0 2 0 0 1		•											
Car Obstructed 23 44 53 36 79 72 47 50 51 57 53 46 DMV No Hit 40 45 34 40 78 82 79 85 61 18 49 169 Diver Obstructed 0 5 6 1 3 12 7 3 13 8 8 2 Framing of Car: Uncontrollable 7 17 27 88 176 101 82 91 83 89 71 21 Gender Match Failure 39 47 38 42 44 45 53 36 86 32 111 43 Glare on Plate 5 87 6 3 4 1 5 6 16 4 1 16 Giare on Windshield 25 105 112 55 55 67 58 98 82 259 55 54 <						May-17		Jul-17	ĭ	_			Dec-17
DMV N Hit 40	· ·											_	
Driver Obstructed													
Framing of Car: Uncontrollable 7 17 27 88 176 101 82 91 83 89 71 21 Gender Match Failure 39 47 38 42 44 44 45 53 36 86 32 111 43 43 41 5 66 16 4 1 1 61 61 61 61 61 61 61 61 61 61 61 61													
Gender Match Failure												_	
Glare on Plate 5 8 7 6 3 4 1 5 6 16 4 1 1 6 6 16 4 1 1 6 6 6 16 6 4 1 1 6 6 6 6	<u> </u>												
Glare on Windshield													
Government Tag 3													
Illegible Plate		_											
Multiple Vehicles 0 1 1 1 1 3 0 2 4 4 29 6 5 No Plate 23 46 45 85 200 171 215 239 200 348 362 240 Other (Violation) 6 3 3 4 8 1 34 10 68 523 465 1 Out of State Plate 15 32 28 16 51 45 48 34 32 38 40 34 Plate Damaged 1 0 1 0 1 0 0 1 1 2 0 0 Plate Dobtructed 0 3 5 0 9 6 6 7 4 5 5 6 8 Rejected by PD-Other 27 27 27 27 37 76 47 26 25 25 6 18	Ü											_	
No Plate 23												_	
Other (Violation) 6 3 3 4 8 1 34 10 68 523 465 1 Out of State Plate 15 32 28 16 51 45 48 34 32 38 40 34 Plate Damaged 1 0 1 0 0 1 1 2 0 0 Plate Dostructed 0 3 5 0 9 6 6 7 4 5 5 6 8 Rejected by PD-Other 27 27 27 37 76 47 26 25 25 6 18 36 Vehicle Match Failure 0													
Out of State Plate 15 32 28 16 51 45 48 34 32 38 40 34 Plate Damaged 1 0 1 0 1 0 1 1 2 0 0 Plate Obstructed 0 3 5 0 9 6 6 7 4 5 5 6 Rejected by PD-Other 27 27 27 37 76 47 26 25 25 6 18 36 Vehicle Match Failure 0 <t< td=""><td></td><td></td><td></td><td></td><td></td><td></td><td></td><td></td><td></td><td></td><td></td><td></td><td></td></t<>													
Plate Damaged 1 0 1 0 1 0 0 1 1 2 0 0 Plate Obstructed 0 3 5 0 9 6 6 7 4 5 5 6 Rejected by PD-Other 27 27 27 37 76 47 26 25 25 6 18 36 Vehicle Match Failure 0	,												-
Plate Obstructed 0 3 5 0 9 6 6 7 4 5 5 6 6 Rejected by PD-Other 27 27 27 37 76 47 26 25 25 6 18 36 7 70 10 11 11 11 14 126 17 17 107 170 148 29 14 28 109 10 10 10 10 10 10 1													
Rejected by PD-Other 27 27 27 37 76 47 26 25 25 6 18 36 Vehicle Match Failure 0 1 1 2 4 0 1 0 0 0 0 1 <	Ÿ							0					
Vehicle Match Failure 0								6	7	4	5	5	6
Total 242 446 457 426 812 697 789 812 816 1,347 1,225 719 Controllable Non-Issued Violations Jan-17 Feb-17 Mar-17 Apr-17 May-17 Jun-17 Jul-17 Aug-17 Sep-17 Oct-17 Nov-17 Dec-17 Clarity of Driver 33 73 87 35 49 74 66 83 80 82 63 81 Clarity of Plate 0 1 1 2 4 0 1 0 0 0 0 1 Dark Interior 43 87 111 98 97 48 67 77 158 156 163 100 Data Error 20 156 53 1 1 0 2 77 50 7 1 0 Expired 0 0 1 1 0 2 0 5 0 2		0	3	5	0	9	6						
Controllable Non-Issued Violations Jan-17 Feb-17 Mar-17 Apr-17 May-17 Jul-17 Jul-17 Aug-17 Sep-17 Oct-17 Nov-17 Dec-17 Clarity of Driver 33 73 87 35 49 74 66 83 80 82 63 81 Clarity of Plate 0 1 1 2 4 0 1 0 0 0 0 1 Dark Interior 43 87 111 98 97 48 67 77 158 156 163 100 Data Error 20 156 53 1 1 0 2 77 50 7 1 0 Equipment Malfunction 3 686 135 82 49 121 144 126 67 161 62 25 Expired 0 0 1 1 0 2 0 5 0 2	Rejected by PD-Other	0 27	3 27	5 27	0 37	9 76	6 47	26	25	25	6	18	36
Clarity of Driver 33 73 87 35 49 74 66 83 80 82 63 81 Clarity of Plate 0 1 1 2 4 0 1 0 0 0 0 1 Dark Interior 43 87 111 98 97 48 67 77 158 156 163 100 Data Error 20 156 53 1 1 0 2 77 50 7 1 0 Equipment Malfunction 3 686 135 82 49 121 144 126 67 161 62 25 Expired 0 0 1 1 0 2 0 5 0 2 155 0 Exposed 5 11 11 4 28 22 16 45 17 7 10 11 Framing of Car	Rejected by PD-Other Vehicle Match Failure	0 27 0	3 27 0	5 27 0	0 37 0	9 76 0	6 47 0	26 0	25 0	25 0	6	18 0	36 0
Clarity of Plate 0 1 1 2 4 0 1 0 0 0 0 1 Dark Interior 43 87 111 98 97 48 67 77 158 156 163 100 Data Error 20 156 53 1 1 0 2 77 50 7 1 0 Equipment Malfunction 3 686 135 82 49 121 144 126 67 161 62 25 Expired 0 0 1 1 0 2 0 5 0 2 155 0 Exposed 5 11 11 4 28 22 16 45 17 7 10 11 Framing of Car 0 0 0 1 0 0 0 1 0 0 0 0 0 0 0	Rejected by PD-Other Vehicle Match Failure Total	0 27 0 242	3 27 0 446	5 27 0 457	0 37 0 426	9 76 0 812	6 47 0 697	26 0 789	25 0 812	25 0 816	6 0 1,347	18 0 1,225	36 0 719
Data Error 20 156 53 1 1 0 2 77 50 7 1 0 Equipment Malfunction 3 686 135 82 49 121 144 126 67 161 62 25 Expired 0 0 1 1 0 2 0 5 0 2 155 0 Exposed 5 11 11 4 28 22 16 45 17 7 10 11 Framing of Car 0 0 0 0 1 0 0 0 1 0 0 0 0 0 Framing of Driver 0 0 0 1 2 0 0 1 0	Rejected by PD-Other Vehicle Match Failure Total Controllable Non-Issued Violations	0 27 0 242 Jan-17	3 27 0 446 Feb-17	5 27 0 457 Mar-17	0 37 0 426 Apr-17	9 76 0 812 May-17	6 47 0 697 Jun-17	26 0 789 Jul-17	25 0 812 Aug-17	25 0 816 Sep-17	6 0 1,347 Oct-17	18 0 1,225 Nov-17	36 0 719 Dec-17
Equipment Malfunction 3 686 135 82 49 121 144 126 67 161 62 25 Expired 0 0 1 1 0 2 0 5 0 2 155 0 Exposed 5 11 11 4 28 22 16 45 17 7 10 11 Framing of Car 0 0 0 0 1 0 0 0 1 0 0 0 0 0 Framing of Driver 0 0 0 1 2 0 0 1 0 0 2 0 Framing of Plate 0 0 1 7 1 1 0	Rejected by PD-Other Vehicle Match Failure Total Controllable Non-Issued Violations Clarity of Driver	0 27 0 242 Jan-17	3 27 0 446 Feb-17 73	5 27 0 457 Mar-17	0 37 0 426 Apr-17 35	9 76 0 812 May-17 49	6 47 0 697 Jun-17 74	26 0 789 Jul-17 66	25 0 812 Aug-17 83	25 0 816 Sep-17 80	6 0 1,347 Oct-17 82	18 0 1,225 Nov-17 63	36 0 719 Dec-17
Equipment Malfunction 3 686 135 82 49 121 144 126 67 161 62 25 Expired 0 0 1 1 0 2 0 5 0 2 155 0 Exposed 5 11 11 4 28 22 16 45 17 7 10 11 Framing of Car 0 0 0 0 1 0 0 0 1 0 0 0 0 0 Framing of Driver 0 0 0 1 2 0 0 1 0 0 2 0 Framing of Plate 0 0 1 7 1 1 0	Rejected by PD-Other Vehicle Match Failure Total Controllable Non-Issued Violations Clarity of Driver Clarity of Plate	0 27 0 242 Jan-17 33 0	3 27 0 446 Feb-17 73	5 27 0 457 Mar-17 87	0 37 0 426 Apr-17 35	9 76 0 812 May-17 49	6 47 0 697 Jun-17 74	26 0 789 Jul-17 66 1	25 0 812 Aug-17 83 0	25 0 816 Sep-17 80	6 0 1,347 Oct-17 82	18 0 1,225 Nov-17 63 0	36 0 719 Dec-17 81
Exposed 5 11 11 4 28 22 16 45 17 7 10 11 Framing of Car 0 0 0 0 1 0 0 1 0	Rejected by PD-Other Vehicle Match Failure Total Controllable Non-Issued Violations Clarity of Driver Clarity of Plate Dark Interior	0 27 0 242 Jan-17 33 0 43	3 27 0 446 Feb-17 73 1 87	5 27 0 457 Mar-17 87 1	0 37 0 426 Apr-17 35 2 98	9 76 0 812 May-17 49 4	6 47 0 697 Jun-17 74 0 48	26 0 789 Jul-17 66 1	25 0 812 Aug-17 83 0 77	25 0 816 Sep-17 80 0 158	6 0 1,347 Oct-17 82 0 156	18 0 1,225 Nov-17 63 0 163	36 0 719 Dec-17 81 1
Framing of Car 0 0 0 0 1 0 0 1 0 0 0 Framing of Driver 0 0 0 1 2 0 0 1 0 0 2 0 Framing of Plate 0 0 1 7 1 1 0 0 0 0 0 0 Picture Bad 35 8 7 5 117 107 170 148 29 14 28 109	Rejected by PD-Other Vehicle Match Failure Total Controllable Non-Issued Violations Clarity of Driver Clarity of Plate Dark Interior Data Error	0 27 0 242 Jan-17 33 0 43	3 27 0 446 Feb-17 73 1 87	5 27 0 457 Mar-17 87 1 111 53	0 37 0 426 Apr-17 35 2 98	9 76 0 812 May-17 49 4 97	6 47 0 697 Jun-17 74 0 48	26 0 789 Jul-17 66 1 67	25 0 812 Aug-17 83 0 77 77	25 0 816 Sep-17 80 0 158 50	6 0 1,347 Oct-17 82 0 156 7	18 0 1,225 Nov-17 63 0 163	36 0 719 Dec-17 81 1 100
Framing of Car 0 0 0 0 1 0 0 1 0 0 0 Framing of Driver 0 0 0 1 2 0 0 1 0 0 2 0 Framing of Plate 0 0 1 7 1 1 0 0 0 0 0 0 Picture Bad 35 8 7 5 117 107 170 148 29 14 28 109	Rejected by PD-Other Vehicle Match Failure Total Controllable Non-Issued Violations Clarity of Driver Clarity of Plate Dark Interior Data Error Equipment Malfunction	0 27 0 242 Jan-17 33 0 43 20 3	3 27 0 446 Feb-17 73 1 87 156	5 27 0 457 Mar-17 87 1 111 53 135	0 37 0 426 Apr-17 35 2 98 1	9 76 0 812 May-17 49 4 97 1	6 47 0 697 Jun-17 74 0 48 0	26 0 789 Jul-17 66 1 67 2 144	25 0 812 Aug-17 83 0 77 77 126	25 0 816 Sep-17 80 0 158 50	6 0 1,347 Oct-17 82 0 156 7	18 0 1,225 Nov-17 63 0 163 1	36 0 719 Dec-17 81 1 100 0
Framing of Plate 0 0 1 7 1 1 0 0 0 0 0 0 Picture Bad 35 8 7 5 117 107 170 148 29 14 28 109	Rejected by PD-Other Vehicle Match Failure Total Controllable Non-Issued Violations Clarity of Driver Clarity of Plate Dark Interior Data Error Equipment Malfunction Expired	0 27 0 242 Jan-17 33 0 43 20 3	3 27 0 446 Feb-17 73 1 87 156 686	5 27 0 457 Mar-17 87 1 111 53 135	0 37 0 426 Apr-17 35 2 98 1 82	9 76 0 812 May-17 49 4 97 1 49 0	6 47 0 697 Jun-17 74 0 48 0 121	26 0 789 Jul-17 66 1 67 2 144	25 0 812 Aug-17 83 0 77 77 126 5	25 0 816 Sep-17 80 0 158 50 67	6 0 1,347 Oct-17 82 0 156 7 161	18 0 1,225 Nov-17 63 0 163 1 62 155	36 0 719 Dec-17 81 1 100 0 25
Picture Bad 35 8 7 5 117 107 170 148 29 14 28 109	Rejected by PD-Other Vehicle Match Failure Total Controllable Non-Issued Violations Clarity of Driver Clarity of Plate Dark Interior Data Error Equipment Malfunction Expired Exposed	0 27 0 242 Jan-17 33 0 43 20 3 0 5	3 27 0 446 Feb-17 73 1 87 156 686 0	5 27 0 457 Mar-17 87 1 111 53 135 1	0 37 0 426 Apr-17 35 2 98 1 82 1	9 76 0 812 May-17 49 4 97 1 49 0	6 47 0 697 Jun-17 74 0 48 0 121 2	26 0 789 Jul-17 66 1 67 2 144 0	25 0 812 Aug-17 83 0 77 77 126 5	25 0 816 Sep-17 80 0 158 50 67 0	6 0 1,347 Oct-17 82 0 156 7 161 2	18 0 1,225 Nov-17 63 0 163 1 62 155	36 0 719 Dec-17 81 1 100 0 25 0
	Rejected by PD-Other Vehicle Match Failure Total Controllable Non-Issued Violations Clarity of Driver Clarity of Plate Dark Interior Data Error Equipment Malfunction Expired Exposed Framing of Car	0 27 0 242 Jan-17 33 0 43 20 3 0 5	3 27 0 446 Feb-17 73 1 87 156 686 0 11	5 27 0 457 Mar-17 87 1 111 53 135 1 11	0 37 0 426 Apr-17 35 2 98 1 82 1 4	9 76 0 812 May-17 49 4 97 1 49 0 28	6 47 0 697 Jun-17 74 0 48 0 121 2 22	26 0 789 Jul-17 66 1 67 2 144 0	25 0 812 Aug-17 83 0 77 77 126 5 45	25 0 816 Sep-17 80 0 158 50 67 0 17	6 0 1,347 Oct-17 82 0 156 7 161 2 7	18 0 1,225 Nov-17 63 0 163 1 62 155 10	36 0 719 Dec-17 81 1 100 0 25 0
	Rejected by PD-Other Vehicle Match Failure Total Controllable Non-Issued Violations Clarity of Driver Clarity of Plate Dark Interior Data Error Equipment Malfunction Expired Exposed Framing of Car Framing of Driver	0 27 0 242 Jan-17 33 0 43 20 3 0 5 0	3 27 0 446 Feb-17 73 1 87 156 686 0 11	5 27 0 457 Mar-17 87 1 111 53 135 1 11 0	0 37 0 426 Apr-17 35 2 98 1 82 1 4 0	9 76 0 812 May-17 49 4 97 1 49 0 28 1	6 47 0 697 Jun-17 74 0 48 0 121 2 22 0	26 0 789 Jul-17 66 1 67 2 144 0 16 0	25 0 812 Aug-17 83 0 77 77 126 5 45 0	25 0 816 Sep-17 80 0 158 50 67 0 17 1	6 0 1,347 Oct-17 82 0 156 7 161 2 7 0	18 0 1,225 Nov-17 63 0 163 1 62 155 10 0	36 0 719 Dec-17 81 1 100 0 25 0 111 0
	Rejected by PD-Other Vehicle Match Failure Total Controllable Non-Issued Violations Clarity of Driver Clarity of Plate Dark Interior Data Error Equipment Malfunction Expired Exposed Framing of Car Framing of Plate Framing of Plate	0 27 0 242 Jan-17 33 0 43 20 3 0 5 0	3 27 0 446 Feb-17 73 1 87 156 686 0 111 0	5 27 0 457 Mar-17 87 1 111 53 135 1 11 0	0 37 0 426 Apr-17 35 2 98 1 82 1 4 0	9 76 0 812 May-17 49 4 97 1 49 0 28 1 2	6 47 0 697 Jun-17 74 0 48 0 121 2 22 0 0	26 0 789 Jul-17 66 1 67 2 144 0 16 0	25 0 812 Aug-17 83 0 77 77 126 5 45 0	25 0 816 Sep-17 80 0 158 50 67 0 17 1 1	6 0 1,347 Oct-17 82 0 156 7 161 2 7 0	18 0 1,225 Nov-17 63 0 163 1 62 155 10 0 2	36 0 719 Dec-17 81 1 100 0 25 0 11 0 0



City of San Francisco Approach Summary Report All Film

Events	Jan-17	Feb-17	Mar-17	Apr-17	May-17	Jun-17	Jul-17	Aug-17	Sep-17	Oct-17	Nov-17	Dec-17
Non-Violations	563	1,440	1,143	946	757	833	685	664	626	1,075	1,326	934
Violations	365	638	622	407	950	851	1,030	1,176	948	1,379	1,348	1,042
Total Events	928	2,078	1,765	1,353	1,707	1,684	1,715	1,840	1,574	2,454	2,674	1,976
Violations	Jan-17	Feb-17	Mar-17	Apr-17	May-17	Jun-17	Jul-17	Aug-17	Sep-17	Oct-17	Nov-17	Dec-17
Uncontrollable Non-Issued	163	312	340	254	571	500	652	663	586	1,101	905	589
Controllable Non-Issued	135	318	264	147	288	250	303	447	326	267	417	344
Citations	67	8	18	6	91	88	66	62	33	12	24	115
Daily Average Vehicle Passes	3,670	4,286	4,382	4,062	4,574	3,335	4,083	223,343	266,629	292.129	0	0
Average Violation Speed	0	0	0	0	0	0	0	0	0	0	0	0
Average Issued Speed	0	0	0	0	0	0	0	0	0	0	0	0
Average Violation Red Seconds	0	0	0	0	0	0	0	0	0	0	0	0
Average Issued Red Seconds	0	0	0	0	0	0	0	0	0	0	0	0
Calendar Days	31	28	31	30	31	30	31	31	30	31	30	31
Daily Citation Yield	2	0	1	0	3	30	2	2	1	0	1	4
Citiation / Violation Issuance Rate	18%	1%	3%	1%	10%	10%	6%	5%	3%	1%	2%	11%
Controllable Issuance Rate	63%	50%	58%	64%	70%	26%	18%	12%	9%	4%	5%	25%
Non - Violations	Jan-17	Feb-17	Mar-17	Apr-17	May-17	Jun-17	Jul-17	Aug-17	Sep-17	Oct-17	Nov-17	Dec-17
Emergency Vehicle	33	73	57	46	91	70	52	73	66	130	76	71
Funeral/Parade	0	3	0	5	6	4	0	0	0	6	5	0
No Violation Occurred	509	1,356	1,064	889	648	677	600	586	554	624	1,242	858
Officer Present	0	0	0	0	040	0	0	0	0	0	0	0
Other (Non-Violation)	32	0	9	0	0	72	0	0	0	301	0	0
Rear Axle Activation	8	8	11	6	12	14	13	4	4	12	6	5
Right Turn - No Violation	0	0	2	0	0	0	0	0	0	0	0	0
Total	582	1,440	1,143	946	757	837	665	663	624	1,073	1,329	934
Uncontrollable Non-Issued Violations	Jan-17	Feb-17	Mar-17	Apr-17	May-17	Jun-17	Jul-17	Aug-17	Sep-17	Oct-17	Nov-17	Dec-17
Age Mismatch	3	9	2	3	0	0	1	2	0	21	0	0
Car Obstructed	23	43	51	32	77	65	38	47	43	46	45	43
DMV No Hit	21	29	11	3	34	40	50	37	16	4	32	108
Driver Obstructed	0	5	6	1	3	10	3	2	13	8	7	1
Framing of Car: Uncontrollable	7	17	27	88	176	101	82	91	83	88	71	21
Gender Match Failure	24	26	18	15	9	10	28	12	39	19	3	17
Glare on Plate	1	6	6	5	1	0	1	4	5	14	4	1
Glare on Windshield	24	102	112	52	49	60	54	94	76	59	54	53
Government Tag	2	0	0	0	2	2	2	0	0	0	0	1
Illegible Plate	23	45	61	5	14	30	126	121	94	93	76	58
Multiple Vehicles	0	1	1	0	3	0	2	4	1	29	6	5
No Plate	14	25	27	49	149	141	191	207	178	323	339	215
Other (Violation)	4	0	0	1	0	0	28	1	17	313	231	0
Out of State Plate	9	16	8	0	29	18	29	17	8	25	24	17
Plate Damaged	1	0	1	0	1	0	0	1	1	1	0	0
Plate Obstructed	0	3	5	0	7	6	6	5	4	4	5	5
Rejected by PD-Other	7	0	4	0	17	17	11	5	4	1	8	12
Vehicle Match Failure	0	0	0	0	0	0	0	0	0	0	0	0
Total	163	327	340	254	571	500	652	650	582	1,048	905	557
Controllable Non-Issued Violations Clarity of Driver	Jan-17	Feb-17	Mar-17	Apr-17	May-17	Jun-17	Jul-17	Aug-17	Sep-17	Oct-17	Nov-17	Dec-17
	33	65	84	31	47	74	63	82	78	81	63	78
Clarity of Plate Dark Interior	0 43	1 87	106	2 95	96	0 47	61	73	0 158	0 156	0 156	100
Data Error				1		0	2			7		
Equipment Malfunction	20	156 1	53 2	2	2	1	1	77 4	49 0	3	3	0
<u> </u>	0	0	0	1	0	1	0	5	0	1	3 155	0
Expired		10	11	4	28	22	16	45	14	6	10	11
Evnosed				4	. 40		10	40	14	Ü	10	1.1
Exposed Framing of Car	5					0	0	Ω	1	0		Λ
Framing of Car	0	0	0	0	1	0	0	0	1	0	0	0
Framing of Car Framing of Driver	0	0	0	0	1 2	0	0	1	0	0	0 2	0
Framing of Car Framing of Driver Framing of Plate	0 0 0	0 0 0	0 0 1	0 1 7	1 2 1	0	0	1 0	0	0	0 2 0	0
Framing of Car Framing of Driver	0	0	0	0	1 2	0	0	1	0	0	0 2	0



City of San Francisco Approach Summary Report All Digital

											/ \\ -	Jigitai
Events	Jan-17	Feb-17	Mar-17	Apr-17	May-17	Jun-17	Jul-17	Aug-17	Sep-17	Oct-17	Nov-17	Dec-17
Non-Violations	149	325	542	785	710	702	509	779	714	445	727	752
Violations	155	964	492	518	593	640	487	641	476	497	437	381
Total Events	304	1,289	1,034	1,303	1,303	1,342	996	1,420	1,190	942	1,164	1,133
Violations	Jan-17	Feb-17	Mar-17	Apr-17	May-17	Jun-17	Jul-17	Aug-17	Sep-17	Oct-17	Nov-17	Dec-17
Uncontrollable Non-Issued	79	119	117	172	241	197	137	162	234	299	320	162
Controllable Non-Issued	4	695	143	89	61	136	167	143	77	164	67	45
Citations	72	150	232	257	291	317	154	254	165	19	50	176
Daily Average Vehicle Passes	8,668	9,959	10,400	11,062	11,246	13,062	14,986	14,744	15,358	17,310	0	0
Average Violation Speed	0,000	0	0	0	0	0	0	0	0	0	0	0
Average Violation Speed Average Issued Speed	0	0	0	0	0	0	0	0	0	0	0	0
Average Violation Red Seconds	0	0	0	0	0	0	0	0	0	0	0	0
Average Violation Red Seconds Average Issued Red Seconds	0	0	0	0	0	0	0	0	0	0	0	0
9												
Calendar Days	31	28	31	30	30	30	31	31	30	31	30	31
Daily Citation Yield	2	5	7	9	10	11	5	8	6	1	2	6
Citiation / Violation Issuance Rate	46%	16%	47%	50%	49%	50%	32%	40%	35%	4%	11%	46%
Controllable Issuance Rate	97%	28%	71%	83%	90%	70%	48%	64%	68%	10%	43%	80%
Non - Violations	Jan-17	Feb-17	Mar-17	Apr-17	May-17	Jun-17	Jul-17	Aug-17	Sep-17	Oct-17	Nov-17	Dec-17
Emergency Vehicle	14	21	14	20	24	23	11	27	25	24	26	19
Funeral/Parade	0	0	0	0	0	0	0	0	5	0	0	0
No Violation Occurred	80	194	433	682	598	580	393	628	565	299	599	646
Officer Present	0	0	0	0	0	0	0	0	0	0	0	0
Other (Non-Violation)	55	108	94	81	87	98	104	122	118	120	101	84
Rear Axle Activation	0	2	1	2	1	1	1	2	1	2	1	3
Right Turn - No Violation	0	0	0	0	0	0	0	0	0	0	0	0
Total	149	325	542	785	710	702	509	779	714	445	727	752
Uncontrollable Non-Issued Violations	Jan-17	Feb-17	Mar-17	Apr-17	May-17	Jun-17	Jul-17	Aug-17	Sep-17	Oct-17	Nov-17	Dec-17
Age Mismatch	1	0	1	1	1	5	0	0	1	1	0	1
Car Obstructed	0	1	2	4	2	7	9	3	8	11	8	3
DMV No Hit	19	16	23	37	44	42	29	48	45	14	17	61
Driver Obstructed	0	0	0	0	0	2	4	1	0	0	1	1
Framing of Car: Uncontrollable	0	0	0	0	0	0	0	0	0	1	0	0
Gender Match Failure	15	21	20	27	35	35	25	24	47	13	8	26
Glare on Plate	4	2	1	1	2	4	0	1	1	2	0	0
Glare on Windshield	1	3	0	3	6	7	4	4	6	0	1	1
Government Tag	1	1	2	3	8	4	0	0	2	0	0	0
Illegible Plate	1	8	4	3	1	3	2	1	3	2	2	1
Multiple Vehicles	0	0	0	1	0	0	0	0	3	0	0	0
No Plate	9	21	18	36	51	30	24	32	22	25	23	25
Other (Violation)	2	3	3	3	8	1	6	9	51	210	234	1
Out of State Plate	6	16	20	16	22	27	19	17	24	13	16	17
Plate Damaged	0	0	0	0	0	0	0	0	0	1	0	0
Plate Obstructed	0	0	0	0	2	0	0	2	0	1	0	1
Rejected by PD-Other	20	27	23	37	59	30	15	20	21	5	10	24
Vehicle Match Failure	0	0	0	0	0	0	0	0	0	0	0	0
Total	79	119	117	172	241	197	137	162	234	299	320	162
Controllable Non-Issued Violations	Jan-17	Feb-17	Mar-17	Apr-17	May-17	Jun-17	Jul-17	Aug-17	Sep-17	Oct-17	Nov-17	Dec-17
Clarity of Driver	0	8	3	4	2	0	3	1	2	1	0	3
Clarity of Plate	0	0	0	0	0	0	0	0	0	0	0	0
Dark Interior	0	0	5	3	1	1	6	4	0	0	7	0
Data Error	0	0	0	0	0	0	0	0	1	0	0	0
Equipment Malfunction	3	685	133	80	47	120	143	122	67	158	59	25
Expired	0	0	1	0	0	1	0	0	0	1	0	0
Exposed		1	0	0	0	0	0	0	3	1	0	0
	0											
Framing of Car	0	0	0	0	0	0	0	0	0	0	0	0
Framing of Car Framing of Driver	0	0	0	0	0	0	0	0	0	0	0	0
Framing of Car Framing of Driver Framing of Plate	0 0 0	0 0 0	0	0	0	0	0	0	0	0	0	0
Framing of Car Framing of Driver	0	0	0	0	0	0	0	0	0	0	0	0



Loc 2004: WB Howard St. @ 5th St.

xerox 🔊
Events
Non-Violations
Violations
Total Events
Violations
Uncontrollable Non-Issued

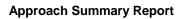
Events	Jan-17	Feb-17	Mar-17	Apr-17	May-17	Jun-17	Jul-17	Aug-17	Sep-17	Oct-17	Nov-17	Dec-17
Non-Violations	0	43	12	22	25	28	13	11	13	10	11	16
Violations	15	17	13	2	38	21	29	18	29	13	15	27
Total Events	15	60	25	24	63	49	42	29	42	23	26	43
Violations	Jan-17	Feb-17	Mar-17	Apr-17	May-17	Jun-17	Jul-17	Aug-17	Sep-17	Oct-17	Nov-17	Dec-17
Uncontrollable Non-Issued	5	10	5	2	22	16	28	16	23	11	10	19
Controllable Non-Issued	6	7	8	0	11	4	1	2	6	2	5	6
Citations	4	0	0	0	5	1	0	0	0	0	0	2
Daily Average Vehicle Passes	9.076	10,501	9,987	10,929	11,454	5,396	4 666	5,194	6,871	8494	0	0
Average Violation Speed	8,976 0	0	0	0	0	0,396	4,666 0	0	0,071	1	0	0
Average Issued Speed	0	0	0	0	0	0	0	0	0	0	0	0
Average Violation Red Seconds	0.0	0.0	0.0	0.0	0.0	0.0	0.0	0.0	0.0	0.0	0.0	0.0
Average Violation Red Seconds Average Issued Red Seconds	0.0	0.0	0.0	0.0	0.0	0.0	0.0	0.0	0.0	0.0	0.0	0.0
· ·												
Calendar Days	31	28	31	30	30	30	31	31	30	31	30	31
Daily Citation Yield	0	0	0	0	0	0	0	0	0	0	0	0
Citiation / Violation Issuance Rate	27%	0%	0%	0%	13%	5%	0%	0%	0%	0%	0%	7%
Controllable Issuance Rate	60%	0%	0%	0%	71%	20%	0%	0%	0%	0%	0%	25%
Non - Violations	Jan-17	Feb-17	Mar-17	Apr-17	May-17	Jun-17	Jul-17	Aug-17	Sep-17	Oct-17	Nov-17	Dec-17
Emergency Vehicle	2	1	1	2	6	4	3	2	1	2	1	1
Funeral/Parade	0	3	0	0	0	0	0	0	0	0	0	0
No Violation Occurred	17	39	0	20	19	24	10	9	12	8	10	15
Officer Present	0	0	0	0	0	0	0	0	0	0	0	0
Other (Non-Violation)	0	0	9	0	0		0	0	0	0	0	0
Rear Axle Activation	0	0	0	0	0	0	0	0	0	0	0	0
Right Turn - No Violation	0	0	2	0	0	0	0	0	0	0	0	0
Total	19	43	12	22	25	28	13	11	13	10	11	16
Uncontrollable Non-Issued Violations	Jan-17	Feb-17	Mar-17	Apr-17	May-17	Jun-17	Jul-17	Aug-17	Sep-17	Oct-17	Nov-17	Dec-17
Age Mismatch	0	1	0	0	0	0	0	0	0	0	0	0
Car Obstructed	0	2	2	0	1	1	1	0	0	1	1	0
DMV No Hit	1	4	0	0	0	1	0	2	0	0	0	0
Driver Obstructed	0	1	0	0	0	3	0	0	0	0	0	0
Framing of Car: Uncontrollable	0	0	0	0	2	0	2	2	2	0	1	1
Gender Match Failure	2	0	0	0	0	0	0	0	1	0	0	0
Glare on Plate	0	0	0	0	1	0	0	0	0	0	1	0
Glare on Windshield	2	1	0	2	3	4	4	2	5	0	0	5
Government Tag	0	0	0	0	0	0	0	0	0	0	0	0
Illegible Plate	0	1	1	0	1	0	12	4	6	1	0	3
Multiple Vehicles	0	0	0	0	0	0	0	0	0	0	0	0
No Plate	0	0	1	0	13	6	9	6	9	4	7	10
Other (Violation)	0	0	0	0	0	0	0	0	0	5	0	0
Out of State Plate	0	0	0	0	0	0	0	0	0	0	0	0
Plate Damaged	0	0	0	0	0	0	0	0	0	0	0	0
Plate Obstructed	0	0	0	0	0	0	0	0	0	0	0	0
Rejected by PD-Other	0	0	1	0	1	1	0	0	0	0	0	0
Vehicle Match Failure	0	0	0	0	0	0	0	0	0	0	0	0
Total	5	10	5	2	22	16	28	16	23	11	10	19
Controllable Non-Issued Violations	Jan-17	Feb-17	Mar-17	Apr-17	May-17	Jun-17	Jul-17	Aug-17	Sep-17	Oct-17	Nov-17	Dec-17
Clarity of Driver	3	3	5	0	1	1	0	0	2	2	0	3
Clarity of Plate	0	0	0	0	0	0	0	0	0	0	0	0
Dark Interior	0	2	1	0	4	0	1	1	2	0	2	1
Data Error	0	0	0	0	0	0	0	0	1	0	0	0
Equipment Malfunction	0	0	1	0	0	0	0	0	0	0	0	0
Expired	0	0	0	0	0	0	0	0	0	0	3	0
Exposed	0	2	0	0	0	1	0	1	0	0	0	0
	0	0	0	0	0	0	0	0	0	0	0	0
Framing of Car	-					0	0	0	0	0	0	0
Framing of Driver	0	0	0	0	0							
Framing of Driver Framing of Plate	0	0	0	0	0	0	0	0	0	0	0	0
Framing of Driver												



Approach Summary Report

Loc 2011: NB 19th Ave @ Sloat Blvd.

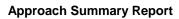
Events	Jan-17	Feb-17	Mar-17	Apr-17	May-17	Jun-17	Jul-17	Aug-17	Sep-17	Oct-17	Nov-17	Dec-17
Non-Violations	33	53	77	93	47	244	119	94	65	260	606	497
Violations	38	41	54	32	46	27	111	148	65	110	192	161
Total Events	71	94	131	125	93	271	230	242	130	370	798	658
Violations	Jan-17	Feb-17	Mar-17	Apr-17	May-17	Jun-17	Jul-17	Aug-17	Sep-17	Oct-17	Nov-17	Dec-17
Uncontrollable Non-Issued	12	23	23	13	26	19	46	69	40	74	99	54
Controllable Non-Issued	21	18	28	18	14	5	55	74	20	36	87	103
Citations	5	0	3	1	6	2	10	1	5	0	6	4
Daily Average Vehicle Passes	17,492	18,556	18,696	19,104	19,492	19,666	19,246	21,242	25,476	24,397	0	0
Average Violation Speed	0	0	0	0	0	0	0	0	0	0	0	0
Average Issued Speed	0	0	0	0	0	0	0	0	0	0	0	0
Average Violation Red Seconds	0.0	0.0	0.0	0.0	0.0	0.0	0.0	0.0	0.0	0.0	0.0	0.0
Average Issued Red Seconds	0.0	0.0	0.0	0.0	0.0	0.0	0.0	0.0	0.0	0.0	0.0	0.0
Calendar Days	31	28	31	30	31	30	31	31	30	31	30	31
Daily Citation Yield	0	0	0	0	0	0	0	0	0	0	0	0
Citiation / Violation Issuance Rate	13%	0%	6%	3%	13%	7%	9%	1%	8%	0%	3%	2%
Controllable Issuance Rate	45%	0%	48%	44%	70%	81%	15%	1%	20%	0%	6%	4%
Non - Violations	Jan-17	Feb-17	Mar-17	Apr-17	May-17	Jun-17	Jul-17	Aug-17	Sep-17	Oct-17	Nov-17	Dec-17
Emergency Vehicle	1	0	4	2	2	0	4	3	3	16	7	2
Funeral/Parade	0	0	0	0	0	0	0	0	0	0	0	0
No Violation Occurred	0	53	71	91	44	242	114	91	62	244	598	495
Officer Present	0	0	0	0	0	0	0	0	0	0	0	0
Other (Non-Violation)	32	0	0	0	0	0	0	0	0	0	0	0
Rear Axle Activation	0	0	2	0	1	2	1	0	0	0	1	0
Right Turn - No Violation	0	0	0	0	0	0	0	0	0	0	0	0
Total	33	53	77	93	47	244	119	94	65	260	606	497
Uncontrollable Non-Issued Violations	Jan-17	Feb-17	Mar-17	Apr-17	May-17	Jun-17	Jul-17	Aug-17	Sep-17	Oct-17	Nov-17	Dec-17
Age Mismatch	0	1	0	1	0	0	0	0	0	0	0	0
Car Obstructed	1	2	1	2	4	4	3	7	2	1	8	5
DMV No Hit	1	2	0	0	3	1	2	4	4	0	5	12
Driver Obstructed	0	0	0	1	0	0	0	0	0	0	0	0
Framing of Car: Uncontrollable	0	0	0	0	3	1	3	8	2	7	3	0
Gender Match Failure	1	0	0	1	0	0	0	3	2	1	0	1
Glare on Plate	0	0	2	0	0	0	0	0	0	0	0	0
Glare on Windshield	1	13	10	5	6	3	7	10	4	6	9	5
Government Tag	0	0	0	0	0	0	0	0	0	0	0	0
Illegible Plate	4	3	7	0	0	3	7	8	7	2	1	0
Multiple Vehicles	0	0	0	0	0	0	0	1	0	1	2	3
No Plate	0	1	2	2	7	6	18	20	18	0	29	0
Other (Violation)	0	0	0	0	0	0	<u>1</u> 5	0 4	0	32 1	35	0
Out of State Plate Plate Damaged	1	0	0	0	0	0	0	0	0	1	6	0
Plate Obstructed	0	0	0	0	2	1	0	2	0	0	1	0
Rejected by PD-Other	1	0	1	0	0	0	0	2	1	0	0	0
Vehicle Match Failure	0	0	0	0	0	0	0	0	0	0	0	0
Total	1 2	23	23	13	26	19	46	69	40	52	99	29
Controllable Non-Issued Violations	Jan-17	Feb-17	Mar-17	Apr-17	May-17	Jun-17	Jul-17	Aug-17	Sep-17	Oct-17	Nov-17	Dec-17
Clarity of Driver	6	2	4	6	3	2	16	23	6	8	16	27
Clarity of Plate	0	0	0	0	0	0	0	0	0	0	0	0
Dark Interior	6	11	19	9	1	1	10	22	12	24	44	49
Data Error	0	0	2	0	0	0	0	0	0	0	0	0
Equipment Malfunction	0	0	0	0	0	0	0	0	0	2	1	0
Expired	0	0	0	0	0	0	0	0	0	1	19	0
Exposed	1	1	3	1	3	0	5	3	0	1	0	0
Framing of Car	0	0	0	0	0	0	0	0	0	0	0	0
Framing of Driver	0	0	0	0	0	0	0	1	0	0	0	0
Framing of Plate	0	0	0	0	0	1	0	0	0	0	0	0
Picture Bad	8	4	_	2	7	4	24	25	•	_	_	27
Total	21	18	0 28	2 18	14	5	24 55	25 74	2 20	0 36	7 87	103



Loc 2012: SB 19th Ave @ Sloat Blvd.



Events	Jan-17	Feb-17	Mar-17	Apr-17	May-17	Jun-17	Jul-17	Aug-17	Sep-17	Oct-17	Nov-17	Dec-17
Non-Violations	0	137	322	314	268	219	191	209	152	251	204	64
Violations	0	0	80	48	197	133	100	125	79	184	150	43
Total Events	0	137	402	362	465	352	291	334	231	435	354	107
Violations	Jan-17	Feb-17	Mar-17	Apr-17	May-17	Jun-17	Jul-17	Aug-17	Sep-17	Oct-17	Nov-17	Dec-17
Uncontrollable Non-Issued	0	0	52	29	116	48	63	77	53	170	115	25
Controllable Non-Issued	0	0	23	14	44	49	26	38	21	11	35	8
Citations	0	0	5	5	37	28	11	9	2	3	0	10
Daily Average Vehicle Passes	0	19,808	23,576	22,192	25,494	26,430	26,023	31,878	29,475	37,897	0	0
Average Violation Speed	0	0	0	0	0	0	0	0	0	0	0	0
Average Violation Speed Average Issued Speed	0	0	0	0	0	0	0	0	0	0	0	0
Average Violation Red Seconds	0.0	0.0	0.0	0.0	0.0	0.0	0.0	0.0	0.0	0.0	0.0	0.0
Average Issued Red Seconds	0.0	0.0	0.0	0.0	0.0	0.0	0.0	0.0	0.0	0.0	0.0	0.0
Calendar Days	31	28	31	30	31	30	31	31	30	31	30	31
Daily Citation Yield	0	0	0	0	1	1	0	0	0	0	0	0
Citiation / Violation Issuance Rate	0%	0%	6%	10%	19%	21%	11%	7%	3%	2%	0%	23%
Controllable Issuance Rate	0%	0%	71%	71%	78%	36%	30%	19%	9%	21%	0%	56%
Non - Violations	Jan-17	Feb-17	Mar-17	Apr-17	May-17	Jun-17	Jul-17	Aug-17	Sep-17	Oct-17	Nov-17	Dec-17
Emergency Vehicle	0	0	9	3	10	2	2	6	4	6	3	2
Funeral/Parade	0	0	0	0	2	0	0	0	0	0	5	0
No Violation Occurred	0	137	311	311	253	215	189	203	147	0	196	62
Officer Present	0	0	0	0	0	0	0	0	0	0	0	0
Other (Non-Violation)	0	0	0	0	0	0	0	0	0	243	0	0
Rear Axle Activation	0	0	2	0	3	2	0	0	1	0	0	0
Right Turn - No Violation	0	0	0	0	0	0	0	0	0	0	0	0
Total	0	137	322	314	268	219	191	209	152	249	204	64
Uncontrollable Non-Issued Violations	Jan-17	Feb-17	Mar-17	Apr-17	May-17	Jun-17	Jul-17	Aug-17	Sep-17	Oct-17	Nov-17	Dec-17
Age Mismatch	0	1	0	0	0	0	0	0	0	0	0	0
Car Obstructed	0	4	11	11	20	7	4	7	4	20	4	2
DMV No Hit	0	0	4	1	9	8	9	9	1	1	0	6
Driver Obstructed	0	0	1	0	0	2	0	0	7	0	1	0
Framing of Car: Uncontrollable	0	0	5	8	45	6	3	10	0	29	18	6
Gender Match Failure	0	3	4	1	5	1	3	2	2	1	0	0
Glare on Plate	0	0	1	0	0	0	0	2	4	4	2	0
Glare on Windshield	0	2	9	2	3	3	0	1	0	2	0	0
Government Tag	0	0	0	0	1	1	0	0	0	0	0	0
Illegible Plate	0	2	12	1	0	4	16	25	15	15	12	1
Multiple Vehicles	0	1	0	0	0	0	2	0	0	3	1	0
No Plate	0	1	5	5	19	10	17	18	19	28	30	6
Other (Violation)	0	0	0	0	0	0	5	0	0	62	41	0
Out of State Plate	0	1	0	0	6	2	1	2	2	3	3	1
Plate Damaged	0	0	0	0	0	0	0	0	0	0	0	0
Plate Obstructed	0	0	0	0	0	0	0	0	0	2	3	0
Rejected by PD-Other	0	0	0	0	8	4	3	1	0	0	0	3
Vehicle Match Failure	0 0	0 15	0 52	0 29	0 116	0 48	0 63	77	0 54	0 170	0 115	0 25
Total Controllable Non Jacuary Violations												
Controllable Non-Issued Violations Clarity of Driver	Jan-17 0	Feb-17 6	Mar-17 11	Apr-17 4	May-17 5	Jun-17 8	Jul-17 3	Aug-17 9	Sep-17 3	Oct-17 2	Nov-17 2	Dec-17 0
Clarity of Plate	0	0	0	0	0	0	0	0	0	0	0	0
Dark Interior	0	3	10	8	11	1	3	3	18	6	0	0
Data Error	0	0	1	0	0	0	1	0	1	2	0	0
Equipment Malfunction	0	0	0	1	0	0	0	0	0	0	0	0
Expired Expired	0	0	0	0	0	0	0	0	0	0	32	0
Exposed	0	0	1	0	0	13	0	2	0	0	1	0
Framing of Car	0	0	0	0	0	0	0	0	0	0	0	0
Framing of Car Framing of Driver	0	0	0	0	1	0	0	0	0	0	0	0
Framing of Driver	0	0	0	0	1	0	0	0	TRUE	0	0	0
Picture Bad	0	0	0	1	26	27	19	21	1	1	0	8
Total	0	9	23	14	44	49	26	35	23	11	35	8
Total	J	3	23	. •	74	73	40	- 33	23	- ''	JJ	J



Loc 2021: NB 7th St. @ Mission St.

Events	Jan-17	Feb-17	Mar-17	Apr-17	May-17	Jun-17	Jul-17	Aug-17	Sep-17	Oct-17	Nov-17	Dec-17
Non-Violations	38	71	67	0	0	0	0	0	19	18	7	18
Violations	12	23	38	0	0	0	0	0	13	23	36	75
Total Events	50	94	105	0	0	0	0	0	32	41	43	93
Violations	Jan-17	Feb-17	Mar-17	Apr-17	May-17	Jun-17	Jul-17	Aug-17	Sep-17	Oct-17	Nov-17	Dec-17
Uncontrollable Non-Issued	10	18	18	0	0	0	0	0	8	16	13	33
Controllable Non-Issued	1	5	20	0	0	0	0	0	5	7	23	41
Citations	1	0	0	0	0	0	0	0	0	0	0	1
Daily Average Vehicle Passes	12,154	11,813	13,764	0	0	0	0	0	14,125	17,182	0	0
Average Violation Speed	0	0	0	0	0	0	0	0	0	0	0	0
Average Issued Speed	0	0	0	0	0	0	0	0	0	0	0	0
Average Violation Red Seconds	0.0	0.0	0.0	0.0	0.0	0.0	0.0	0.0	0.0	0.0	0.0	0.0
Average Issued Red Seconds	0.0	0.0	0.0	0.0	0.0	0.0	0.0	0.0	0.0	0.0	0.0	0.0
Calendar Days	31	28	31	30	31	30	31	31	30	31	30	31
Daily Citation Yield	0	0	0	0	0	0	0	0	0	0	0	0
Citiation / Violation Issuance Rate	8%	0%	0%	0%	0%	0%	0%	0%	0%	0%	0%	1%
Controllable Issuance Rate	92%	0%	0%	0%	0%	0%	0%	0%	0%	0%	0%	2%
Non - Violations	Jan-17	Feb-17	Mar-17	Apr-17	May-17	Jun-17	Jul-17	Aug-17	Sep-17	Oct-17	Nov-17	Dec-17
Emergency Vehicle	0	2	3	0	0	0	0	0	3	4	0	2
Funeral/Parade	0	0	0	0	0	0	0	0	0	0	0	0
No Violation Occurred Officer Present	37	69	62	0	0	0	0	0	16	13	7	16
	0	0	0	0	0	0	0	0	0	0	0	0
Other (Non-Violation)	0	0	0		0	0	-		0	0		
Rear Axle Activation Right Turn - No Violation	1	0	2	0	0	0	0	0	0	1	0	0
0	0	0	0	0	0	0	0	0	0	0	0	0
Total	38	71	67	0	0	0	0	0	19	18	7	18
Uncontrollable Non-Issued Violations	Jan-17 0	Feb-17	Mar-17 0	Apr-17	May-17 0	Jun-17 0	Jul-17	Aug-17 O	Sep-17 0	Oct-17	Nov-17 0	Dec-17 0
Age Mismatch Car Obstructed	0	2	2	0	0	0	0	0	0	0	0	1
DMV No Hit	0	1	0	0	0	0	0	0	0	0	0	5
Driver Obstructed	0	0	1	0	0	0	0	0	0	0	1	0
Framing of Car: Uncontrollable	0	0	0	0	0	0	0	0	0	0	0	0
Gender Match Failure	1	0	1	0	0	0	0	0	0	0	0	1
Glare on Plate	0	1	1	0	0	0	0	0	0	0	0	0
Glare on Windshield	2	7	9	0	0	0	0	0	4	9	7	9
Government Tag	0	0	0	0	0	0	0	0	0	0	0	0
Illegible Plate	6	4	1	0	0	0	0	0	2	3	0	4
Multiple Vehicles	0	0	0	0	0	0	0	0	0	0	0	0
No Plate	1	2	2	0	0	0	0	0	2	1	3	13
Other (Violation)	0	0	0	0	0	0	0	0	0	2	2	0
Out of State Plate	0	1	0	0	0	0	0	0	0	0	0	0
Plate Damaged	0	0	0	0	0	0	0	0	0	0	0	0
Plate Obstructed	0	0	1	0	0	0	0	0	0	0	0	0
Rejected by PD-Other	0	0	0	0	0	0	0	0	0	1	0	0
Vehicle Match Failure	0	0	0	0	0	0	0	0	0	0	0	0
Total	10	18	18	0	0	0	0	0	8	16	13	33
Controllable Non-Issued Violations	Jan-17	Feb-17	Mar-17	Apr-17	May-17	Jun-17	Jul-17	Aug-17	Sep-17	Oct-17	Nov-17	Dec-17
Clarity of Driver	1	2	8	0	0	0	0	0	1	1	7	10
Clarity of Plate	0	0	1	0	0	0	0	0	0	0	0	0
Dark Interior	0	3	7	0	0	0	0	0	1	5	13	21
Data Error	0	0	4	0	0	0	0	0	0	0	0	0
Equipment Malfunction	0	0	0	0	0	0	0	0	0	0	0	0
Expired	0	0	0	0	0	0	0	0	0	0	0	0
Exposed	0	0	0	0	0	0	0	0	1	0	0	4
Framing of Car	0	0	0	0	0	0	0	0	0	0	0	0
Framing of Cal	0	0	0	0	0	0	0	0	0	0	0	0
Framing of Briver Framing of Plate	0	0	0	0	0	0	0	0	0	0	0	0
Picture Bad	0	0	0	0	0	0	0	0	2	1	3	6
Total	1	5	20	0	0	0	0	0	5	7	23	41
						-			•			

xerox 🔊



Approach Summary Report

Loc 2024: WB Mission St. @ 7th St.

Non-Violations	Events	Jan-17	Feb-17	Mar-17	Apr-17	May-17	Jun-17	Jul-17	Aug-17	Sep-17	Oct-17	Nov-17	Dec-17
Total Eventes	Non-Violations		47	38			0	6			0	0	0
Volutions Jan 17	Violations	28	29	30	4	0	0	11	11	28	0	0	0
Uncontrollable Non-Issued 9	Total Events	85	76	68	29	0	0	17	18	43	0	0	0
Controllable Non-Issued 19	Violations	Jan-17	Feb-17	Mar-17	Apr-17	May-17	Jun-17	Jul-17	Aug-17	Sep-17	Oct-17	Nov-17	Dec-17
Citations	Uncontrollable Non-Issued		10	13	0		0	5	6	11	0	0	0
Daily Average Vehicle Passes 5,327 6,494 5,182 7,142 0 0 8,474 6,922 9,154 0 0 0 0 0 0 0 0 0	Controllable Non-Issued	19	19	15	4	0	0	6	2	17	0	0	0
Average Vicinition Speed 0	Citations	0	0	2	0	0	0	0	0	0	0	0	0
Average Vicinition Speed 0	Daily Average Vehicle Passes	5 227	6.404	E 102	7 1 / 2	Λ	Λ	0 171	6.022	0.154	0	0	0
Average Nasued Speed Average Nasued Red Seconds 0 0 0 0 0 0 0 0 0 0 0 0 0 0 0 0 0 0 0	· · · · · · · · · · · · · · · · · · ·			•	·	_			·				_
Average Violation Red Seconds										_	_		
Average Issued Red Seconds 0,0						_				_			-
Callendar Days	<u> </u>												
Daily Citation Yield	Ü		20	21	20	21		21		20			21
Citation / Violation issuance Rate													
Cantrollable Issuance Rate 32% 69% 50% 50% 09% 09% 09% 09% 09% 09% 09% 09% 09% 0										_	_		_
Non-Violations													
Emergancy Vehicle 5 5 5 8 1 1 0 0 0 1 1 1 5 0 0 0 0 0 0 0 0 0 0 0												_	
Funeral/Parade 0 0 0 0 0 0 0 0 0 0 0 0 0 0 0 0 0 0 0													
No Violation Occurred	<u> </u>												
Officer Present 0					-	_		-		_			_
Other (Non-Violation)											_		
Rear Akle Activation	Other (Non-Violation)		0		0		0	0		0	0	0	0
Total 57 47 38 25 0 0 6 7 15 0 0 Uncontrollable Non-Issued Violations Jan-17 Feb-17 Mar-17 Apr-17 May-17 Jun-17 Jul-17 Aug-17 Sep-17 Oct-17 Nov-17 Dec-17 Age Mismatch 0	· · · · · · · · · · · · · · · · · · ·	1	1	0	0	0	0	0	0	1	0	0	0
Uncontrollable Non-Issued Violations	Right Turn - No Violation	0	0	0	0	0	0	0	0	0	0	0	0
Age Mismatch 0 <t< td=""><td>Total</td><td>57</td><td>47</td><td>38</td><td>25</td><td>0</td><td>0</td><td>6</td><td>7</td><td>15</td><td>0</td><td>0</td><td>0</td></t<>	Total	57	47	38	25	0	0	6	7	15	0	0	0
Car Obstructed	Uncontrollable Non-Issued Violations	Jan-17	Feb-17	Mar-17	Apr-17	May-17	Jun-17	Jul-17	Aug-17	Sep-17	Oct-17	Nov-17	Dec-17
DMV No Hit	Age Mismatch	0	0	0	0	0	0	0	0	0	0	0	0
Driver Obstructed 0	Car Obstructed	1	1	2	0	0	0	0	0	1	0	0	0
Framing of Car: Uncontrollable	DMV No Hit	1	0	0	0	0	0	0	0	0	0	0	0
Gender Match Failure	Driver Obstructed	0	0	1	0	0	0	0	0	0	0	0	0
Glare on Plate 0 0 0 0 0 0 0 0 0 0 0 0 0 0 0 0 0 0 0					_				-	_	_		
Glare on Windshield 0 7 2 0 0 0 0 0 1 2 0 0 0 0 0 0 0 0 0 0 0 0			-		-	_							
Government Tag					_					_	_		
Illegible Plate					-	_	-	-					_
Multiple Vehicles 0					_				-	_	_		
No Plate			-		-	_	-	-				_	_
Other (Violation) 0					_					_	_		
Out of State Plate 0 1 0 0 0 0 1 0 0 0 0 Plate Damaged 0 <td< td=""><td></td><td></td><td>-</td><td></td><td>-</td><td>_</td><td></td><td></td><td></td><td></td><td></td><td></td><td>_</td></td<>			-		-	_							_
Plate Damaged 0	, ,				_					_	_		
Plate Obstructed 0 0 1 0 0 0 0 0 0 0					-	_				_			_
Rejected by PD-Other 0	<u> </u>									_	_		
Vehicle Match Failure 0													
Total 9 10 13 0 0 5 6 11 0 0 Controllable Non-Issued Violations Jan-17 Feb-17 Mar-17 Apr-17 May-17 Jul-17 Aug-17 Sep-17 Oct-17 Nov-17 Dec-17 Clarity of Driver 3 3 4 3 0 0 1 1 7 0 0 0 Clarity of Plate 0 <	, ,				_					_	_		
Controllable Non-Issued Violations Jan-17 Feb-17 Mar-17 Apr-17 May-17 Jun-17 Jun-17 Aug-17 Sep-17 Oct-17 Nov-17 Dec-17 Clarity of Driver 3 3 4 3 0 0 1 1 7 0 0 0 Clarity of Plate 0 <td< td=""><td></td><td></td><td></td><td></td><td></td><td></td><td></td><td></td><td></td><td></td><td></td><td>_</td><td>_</td></td<>												_	_
Clarity of Driver 3 3 4 3 0 0 1 1 7 0 0 0 Clarity of Plate 0 <					_								
Clarity of Plate 0						,							
Dark Interior 13 16 9 1 0 0 4 0 6 0 0 0 Data Error 0 0 1 0 <td></td> <td></td> <td></td> <td></td> <td></td> <td>0</td> <td></td> <td></td> <td>0</td> <td></td> <td></td> <td>0</td> <td>0</td>						0			0			0	0
Data Error 0 0 1 0			16										
Equipment Malfunction 0					0							+	
Exposed 0 0 0 0 0 0 1 4 0 0 0 Framing of Car 0													
Exposed 0 0 0 0 0 0 1 4 0 0 0 Framing of Car 0	Expired	0	0	0	0	0	0	0	0	0	0	0	0
Framing of Driver 0		0	0	0	0	0	0	0	1	4	0	0	0
Framing of Plate 0	Framing of Car	0	0	0	0	0	0	0	0	0	0	0	0
Picture Bad 3 0 1 0 0 1 0 <th< td=""><td></td><td>0</td><td>0</td><td>0</td><td>0</td><td>0</td><td>0</td><td>0</td><td>0</td><td>0</td><td>0</td><td>0</td><td>0</td></th<>		0	0	0	0	0	0	0	0	0	0	0	0
	Framing of Plate		0	0	0	0	0	0	0	0	0	0	0
Total 19 19 15 4 0 0 6 2 17 0 0 0	Picture Bad				0	0	0	1	0		0	0	0
	Total	19	19	15	4	0	0	6	2	17	0	0	0



Approach Summary Report

Loc 2031: NB 9th St. @ Howard St.

Events	Jan-17	Feb-17	Mar-17	Apr-17	May-17	Jun-17	Jul-17	Aug-17	Sep-17	Oct-17	Nov-17	Dec-17
Non-Violations	0	0	0	0	0	0	0	0	0	0	0	0
Violations	0	0	0	0	0	0	0	0	0	0	0	0
Total Events	0	0	0	0	0	0	0	0	0	0	0	0
Violations	Jan-17	Feb-17	Mar-17	Apr-17	May-17	Jun-17	Jul-17	Aug-17	Sep-17	Oct-17	Nov-17	Dec-17
Uncontrollable Non-Issued	0	0	0	0	0	0	0	0	0	0	0	0
Controllable Non-Issued	0	0	0	0	0	0	0	0	0	0	0	0
Citations	0	0	0	0	0	0	0	0	0	0	0	0
Daily Average Vehicle Passes	0	0	0	0	0	0	0	0	0	0	0	0
Average Violation Speed	0	0	0	0	0	0	0	0	0	0	0	0
Average Issued Speed	0	0	0	0	0	0	0	0	0	0	0	0
Average Violation Red Seconds	0.0	0.0	0.0	0.0	0.0	0.0	0.0	0.0	0.0	0.0	0.0	0.0
Average Issued Red Seconds	0.0	0.0	0.0	0.0	0.0	0.0	0.0	0.0	0.0	0.0	0.0	0.0
Ü												
Calendar Days	31	28	31	30	31	30	31	31	30	31	30	31
Daily Citation Yield	0	0	0	0	0	0	0	0	0	0	0	0
Citiation / Violation Issuance Rate	0%	0%	0%	0%	0%	0%	0%	0%	0%	0%	0%	0%
Controllable Issuance Rate	0%	0%	0%	0%	0%	0%	0%	0%	0%	0%	0%	0%
Non - Violations	Jan-17	Feb-17	Mar-17	Apr-17	May-17	Jun-17	Jul-17	Aug-17	Sep-17	Oct-17	Nov-17	Dec-17
Emergency Vehicle Funeral/Parade	0	0	0	0	0	0	0	0	0	0	0	0
No Violation Occurred	0	0	0	0	0	0	0	0	0	0	0	0
	0	0	0	0	0	0	0	0	0	_	0	0
Officer Present Other (Non-Violation)	0	0	0	0	0	0	0	0	0	0	0	0
Rear Axle Activation	0	0	0	0	0	0	0	0	0	0	0	0
Right Turn - No Violation	0	0	0	0	0	0	0	0	0	0	0	0
Total	0	0	0	0	0	0	0	0	0	0	0	0
Uncontrollable Non-Issued Violations	Jan-17	Feb-17	Mar-17	Apr-17	May-17	Jun-17	Jul-17	Aug-17	Sep-17	Oct-17	Nov-17	Dec-17
Age Mismatch	0	0	0	0	0	0	0	0	0	0	0	0
Car Obstructed	0	0	0	0	0	0	0	0	0	0	0	0
DMV No Hit	0	0	0	0	0	0	0	0	0	0	0	0
Driver Obstructed	0	0	0	0	0	0	0	0	0	0	0	0
Framing of Car: Uncontrollable	0	0	0	0	0	0	0	0	0	0	0	0
Gender Match Failure	0	0	0	0	0	0	0	0	0	0	0	0
Glare on Plate	0	0	0	0	0	0	0	0	0	0	0	0
Glare on Windshield	0	0	0	0	0	0	0	0	0	0	0	0
Government Tag	0	0	0	0	0	0	0	0	0	0	0	0
Illegible Plate	0	0	0	0	0	0	0	0	0	0	0	0
Multiple Vehicles	0	0	0	0	0	0	0	0	0	0	0	0
No Plate	0	0	0	0	0	0	0	0	0	0	0	0
Other (Violation)	0	0	0	0	0	0	0	0	0	0	0	0
Out of State Plate	0	0	0	0	0	0	0	0	0	0	0	0
Plate Damaged	0	0	0	0	0	0	0	0	0	0	0	0
Plate Obstructed	0	0	0	0	0	0	0	0	0	0	0	0
Rejected by PD-Other	0	0	0	0	0	0	0	0	0	0	0	0
Vehicle Match Failure	0	0	0	0	0	0	0	0	0	0	0	0
Total	0	0	0	0	0 May 47	0	0	0	0	0	0	0
Controllable Non-Issued Violations	Jan-17	Feb-17	Mar-17	Apr-17	May-17	Jun-17	Jul-17	Aug-17	Sep-17	Oct-17	Nov-17	Dec-17
Clarity of Driver	0	0	0	0	0	0	0	0	0	0	0	0
Clarity of Plate Dark Interior	0	0	0	0	0	0	0	0	0	0	0	0
Data Error	0	0	0	0	0	0	0	0	0	0	0	0
Equipment Malfunction	0	0	0	0	0	0	0	0	0	0	0	0
Expired	0	0	0	0	0	0	0	0	0	0	0	0
Exposed	0	0	0	0	0	0	0	0	0	0	0	0
Framing of Car	0	0	0	0	0	0	0	0	0	0	0	0
Framing of Car Framing of Driver	0	0	0	0	0	0	0	0	0	0	0	0
Framing of Plate	0	0	0	0	0	0	0	0	0	0	0	0
Picture Bad	0	0	0	0	0	0	0	0	0	0	0	0
Total	0	0	0	0	0	0	0	0	0	0	0	0
ı olai	U	U	U	U	U	U	U	U	U	U	U	U



Approach Summary Report

Loc 2051: NB 6th St. @ Bryant St.

Events	Jan-17	Feb-17	Mar-17	Apr-17	May-17	Jun-17	Jul-17	Aug-17	Sep-17	Oct-17	Nov-17	Dec-17
Non-Violations	12	87	126	96	57	13	17	16	35	27	34	42
Violations	14	53	55	79	102	93	43	64	139	128	144	238
Total Events	26	140	181	175	159	106	60	80	174	155	178	280
Violations	Jan-17	Feb-17	Mar-17	Apr-17	May-17	Jun-17	Jul-17	Aug-17	Sep-17	Oct-17	Nov-17	Dec-17
Uncontrollable Non-Issued	5	42	40	54	64	39	25	37	94	119	98	142
Controllable Non-Issued	1	10	13	25	24	36	13	18	37	8	40	40
Citations	8	1	2	0	14	18	5	9	8	1	6	56
Daily Average Vehicle Passes	9,583	8,992	10,987	12,347	11,109	3,858	8,790	9,676	10,101	8,998	0	0
Average Violation Speed	0	0,992	0	0	0	0	0,790	0	0	0,990	0	0
Average Issued Speed	0	0	0	0	0	0	0	0	0	0	0	0
Average Violation Red Seconds	0.0	0.0	0.0	0.0	0.0	0.0	0.0	0.0	0.0	0.0	0.0	0.0
Average Violation Red Seconds	0.0	0.0	0.0	0.0	0.0	0.0	0.0	0.0	0.0	0.0	0.0	0.0
Ü												
Calendar Days	31	28	31	30	31	30	31	31	30	31	30	31
Daily Citation Yield	0	0	0	0	0	1	0	0	0	0	0	2
Citiation / Violation Issuance Rate	57% 93%	2% 9%	4% 76%	0% 0%	14% 76%	19%	12% 28%	14%	6% 18%	1% 11%	4% 13%	24% 58%
Controllable Issuance Rate Non - Violations	93% Jan-17	9% Feb-17				33% Jun-17	28% Jul-17	33%	Sep-17	Oct-17	Nov-17	Dec-17
Emergency Vehicle	0	3	Mar-17 2	Apr-17	May-17 5	1 Juii-17	0 0	Aug-17	5ep-17	4	5	6
Funeral/Parade	0	0	0	0	0	0	0	0	0	0	0	0
No Violation Occurred	12	84	122	92	49	12	17	15	30	22	29	35
Officer Present	0	0	0	0	0	0	0	0	0	0	0	0
Other (Non-Violation)	0	0	0	0	0	0	0	0	0	0	0	0
Rear Axle Activation	0	0	2	1	3	0	0	0	0	1	0	1
Right Turn - No Violation	0	0	0	0	0	0	0	0	0	0	0	0
Total	12	87	126	96	57	13	17	16	35	27	34	42
Uncontrollable Non-Issued Violations	Jan-17	Feb-17	Mar-17	Apr-17	May-17	Jun-17	Jul-17	Aug-17	Sep-17	Oct-17	Nov-17	Dec-17
Age Mismatch	0	2	0	1	0	0	0	0	0	0	0	0
Car Obstructed	0	1	2	2	8	2	0	0	8	3	0	4
DMV No Hit	1	2	0	1	2	5	6	1	4	0	7	37
Driver Obstructed	0	2	0	0	1	2	1	1	1	1	2	0
Framing of Car: Uncontrollable	0	0	0	9	18	6	0	3	12	4	6	10
Gender Match Failure	0	6	3	6	1	2	1	0	8	4	2	7
Glare on Plate	0	1	0	1	0	0	0	0	0	1	0	0
Glare on Windshield	0	18	20	17	5	5	2	15	14	10	7	7
Government Tag	0	0	0	0	0	0	0	0	0	0	0	1
Illegible Plate Multiple Vehicles	0	8	7	0	4	3	2	1	7	2	5	5 0
No Plate	0	1	5	16	18	9	10	0 14	30	31	2 27	59
Other (Violation)	2	0	0	0	0	0	0	0	6	59	36	0
Out of State Plate	1	1	2	0	4	3	2	1	1	2	2	7
Plate Damaged	0	0	0	0	0	0	0	1	0	0	0	0
Plate Obstructed	0	0	0	0	0	0	1	0	2	1	0	2
Rejected by PD-Other	1	0	1	0	2	2	0	0	1	0	2	3
Vehicle Match Failure	0	0	0	0	0	0	0	0	0	0	0	0
Total	5	42	40	54	64	39	25	37	94	119	98	142
Controllable Non-Issued Violations	Jan-17	Feb-17	Mar-17	Apr-17	May-17	Jun-17	Jul-17	Aug-17	Sep-17	Oct-17	Nov-17	Dec-17
Clarity of Driver	0	2	8	3	4	14	3	6	4	4	2	8
Clarity of Plate	0	0	0	2	1	0	0	0	0	0	0	1
Dark Interior	0	6	5	19	7	9	0	1	27	2	3	4
Data Error	0	2	0	0	0	0	0	0	0	2	0	0
Equipment Malfunction	0	0	0	1	0	0	0	0	0	0	0	0
Expired	0	0	0	0	0	1	0	5	0	0	30	0
Exposed	0	0	0	0	4	0	0	0	0	0	1	1
Framing of Car	0	0	0	0	0	0	0	0	0	0	0	0
Framing of Driver	0	0	0	0	0	0	0	0	0	0	0	0
Framing of Plate	0	0	0	0	0	0	0	0	0	0	0	0
Picture Bad	1	0	0	0	8	12	10	6	6	0	4	26
Total	1	10	13	25	24	36	13	18	37	8	40	40



Approach Summary Report

Loc 2052: SB 6th St. @ Bryant St.

Events	Jan-17	Feb-17	Mar-17	Apr-17	May-17	Jun-17	Jul-17	Aug-17	Sep-17	Oct-17	Nov-17	Dec-17
Non-Violations	0	0	0	0	16	33	26	18	0	42	93	12
Violations	0	0	0	0	29	53	98	79	0	120	96	13
Total Events	0	0	0	0	45	86	124	97	0	162	189	25
Violations	Jan-17	Feb-17	Mar-17	Apr-17	May-17	Jun-17	Jul-17	Aug-17	Sep-17	Oct-17	Nov-17	Dec-17
Uncontrollable Non-Issued	0	0	0	0	17	38	74	70	0	98	87	12
Controllable Non-Issued	0	0	0	0	12	13	23	9	0	22	9	1
Citations	0	0	0	0	0	2	1	0	0	0	0	0
Daily Average Vehicle Passes	0	0	0	0	16,797	8,703	8,499	9,172	10,988	7,672	0	0
Average Violation Speed	0	0	0	0	0	0,703	0,499	0	0	0	0	0
Average Violation Speed Average Issued Speed	0	0	0	0	0	0	0	0	0	0	0	0
Average Violation Red Seconds	0.0	0.0	0.0	0.0	0.0	0.0	0.0	0.0	0.0	0.0	0.0	0.0
Average Violation Ned Seconds Average Issued Red Seconds	0.0	0.0	0.0	0.0	0.0	0.0	0.0	0.0	0.0	0.0	0.0	0.0
Calendar Days	31	28	31	30	31	30	31	31	30	31	30	31
Daily Citation Yield Citiation / Violation Issuance Rate	0	0	0	0 0%	0	0	0 1%	0 0%	0	0	0	0
	0%	0%	0%			4%			0%	0%	0%	0%
Controllable Issuance Rate	0%	0%	0%	0%	0%	13%	4%	0%	0%	0%	0%	0% Dec 47
Non - Violations Emergency Vehicle	Jan-17 0	Feb-17 0	Mar-17 0	Apr-17 0	May-17 1	Jun-17 5	Jul-17 2	Aug-17 2	Sep-17 0	Oct-17	Nov-17 5	Dec-17 3
Funeral/Parade	0	0	0	0	0	0	0	0	0	0	0	0
No Violation Occurred	0	0	0	0	14	27	20	15	0	38	87	9
Officer Present	0	0	0	0	0	0	0	0	0	0	0	0
Other (Non-Violation)	0	0	0	0	0	0	0	0	0	0	0	0
Rear Axle Activation	0	0	0	0	1	1	4	1	0	1	1	0
Right Turn - No Violation	0	0	0	0	0	0	0	0	0	0	0	0
Total	0	0	0	0	16	33	26	18	0	42	93	12
Uncontrollable Non-Issued Violations	Jan-17	Feb-17	Mar-17	Apr-17	May-17	Jun-17	Jul-17	Aug-17	Sep-17	Oct-17	Nov-17	Dec-17
Age Mismatch	0	0	0	0	0	0	0	0	0	0	0	0
Car Obstructed	0	0	0	0	2	4	2	2	0	1	4	0
DMV No Hit	0	0	0	0	1	2	0	0	0	0	2	1
Driver Obstructed	0	0	0	0	0	1	0	0	0	0	0	0
Framing of Car: Uncontrollable	0	0	0	0	6	6	6	3	0	3	1	0
Gender Match Failure	0	0	0	0	0	1	2	0	0	1	0	0
Glare on Plate	0	0	0	0	0	0	0	0	0	5	1	0
Glare on Windshield	0	0	0	0	0	3	1	2	0	2	2	0
Government Tag	0	0	0	0	0	0	0	0	0	0	0	0
Illegible Plate	0	0	0	0	1	7	28	35	0	28	23	8
Multiple Vehicles	0	0	0	0	1	0	0	0	0	0	0	0
No Plate	0	0	0	0	4	11	31	26	0	51	47	3
Other (Violation)	0	0	0	0	0	0	2	0	0	4	6	0
Out of State Plate	0	0	0	0	1	1	2	1	0	3	1	0
Plate Damaged	0	0	0	0	0	0	0	0	0	0	0	0
Plate Obstructed	0	0	0	0	1	1	0	1	0	0	0	0
Rejected by PD-Other	0	0	0	0	0	1	0	0	0	0	0	0
Vehicle Match Failure	0	0	0	0	0	0	0	0	0	0	0	0
Total	0	0	0	0	17	38	74	70	0	98	87	12
Controllable Non-Issued Violations	Jan-17	Feb-17	Mar-17	Apr-17	May-17	Jun-17	Jul-17	Aug-17	Sep-17	Oct-17	Nov-17	Dec-17
Clarity of Plate	0	0	0	0	2	9	8	2	0	7	1	1
Clarity of Plate Dark Interior	0	0	0	0	6	0 4	7	3	0	0 14	0 4	0
Data Error	0	0	0	0	0	0	0	0	0	0	0	0
Equipment Malfunction	0	0	0	0	0	0	0	0	0	0	0	0
Expired	0	0	0	0	0	0	0	0	0	0	2	0
Exposed	0	0	0	0	1	0	3	4	0	1	1	0
Framing of Car	0	0	0	0	0	0	0	0	0	0	0	0
Framing of Cal	0	0	0	0	0	0	0	0	0	0	0	0
Framing of Plate	0	0	0	0	0	0	0	0	0	0	0	0
Picture Bad	0	0	0	0	3	0	5	0	0	0	1	0
Total	0	0	0	0	12	13	23	9	0	22	9	1
=	-	•	_ •	_ •								



Approach Summary Report

Loc 2053: EB Bryant St. @ 6th St.

Events	Jan-17	Feb-17	Mar-17	Apr-17	May-17	Jun-17	Jul-17	Aug-17	Sep-17	Oct-17	Nov-17	Dec-17
Non-Violations	0	28	54	18	41	26	38	35	28	0	14	44
Violations	0	17	21	21	38	38	54	44	57	0	26	56
Total Events	0	45	75	39	79	64	92	79	85	0	40	100
Violations	Jan-17	Feb-17	Mar-17	Apr-17	May-17	Jun-17	Jul-17	Aug-17	Sep-17	Oct-17	Nov-17	Dec-17
Uncontrollable Non-Issued	0	10	15	8	24	23	36	25	41	0	16	28
Controllable Non-Issued	0	7	6	13	12	10	10	17	15	0	7	25
Citations	0	0	0	0	2	5	6	2	1	0	3	3
Daily Average Vehicle Passes	0	8,101	7,434	6,968	7,982	7,031	6,251	5,189	8,545	0	0	0
Average Violation Speed	0	0	0	0	0	0	0	0	0	0	0	0
Average Issued Speed	0	0	0	0	0	0	0	0	0	0	0	0
Average Violation Red Seconds	0.0	0.0	0.0	0.0	0.0	0.0	0.0	0.0	0.0	0.0	0.0	0.0
Average Issued Red Seconds	0.0	0.0	0.0	0.0	0.0	0.0	0.0	0.0	0.0	0.0	0.0	0.0
Calendar Days	31	28	31	30	31	30	31	31	30	31	30	31
Daily Citation Yield	0	0	0	0	0	0	0	0	0	0	0	0
Citiation / Violation Issuance Rate	0%	0%	0%	0%	5%	13%	11%	5%	2%	0%	12%	5%
Controllable Issuance Rate	0%	0%	0%	0%	14%	33%	38%	11%	6%	0%	30%	11%
Non - Violations	Jan-17	Feb-17	Mar-17	Apr-17	May-17	Jun-17	Jul-17	Aug-17	Sep-17	Oct-17	Nov-17	Dec-17
Emergency Vehicle	0	8	7	1	9	6	14	11	9	0	2	19
Funeral/Parade	0	0	0	0	4	0	0	0	0	0	0	0
No Violation Occurred	0	19	46	17	28	17	22	23	19	0	12	25
Officer Present	0	0	0	0	0	0	0	0	0	0	0	0
Other (Non-Violation)	0	0	0	0	0	0	0	0	0	0	0	0
Rear Axle Activation	0	1	1	0	0	3	2	1	0	0	0	0
Right Turn - No Violation	0	0	0	0	0	0	0	0	0	0	0	0
Total	0	28	54	18	41	26	38	35	28	0	14	44
Uncontrollable Non-Issued Violations	Jan-17	Feb-17	Mar-17	Apr-17	May-17	Jun-17	Jul-17	Aug-17	Sep-17	Oct-17	Nov-17	Dec-17
Age Mismatch	0	0	1	1	0	0	0	0	0	0	0	0
Car Obstructed	0	0	1	1	3	4	2	4	2	0	0	0
DMV No Hit	0	0	0	0	0	3	2	0	0	0	5	4
Driver Obstructed	0	0	1	0	0	0	0	0	1	0	0	0
Framing of Car: Uncontrollable	0	0	2	1	2	3	2	2	2	0	0	1
Gender Match Failure	0	0	0	0	0	0	0	0	7	0	0	0
Glare on Plate	0	0	1	0	0	0	0	0	1	0	0	0
Glare on Windshield	0	6	3	4	6	6	2	5	8	0	0	3
Government Tag	0	0	0	0	0	0	1	0	0	0	0	0
Illegible Plate	0	3	4	0	2	3	16	8	5	0	0	6
Multiple Vehicles	0	0	0	0	0	0	0	0	0	0	0	0
No Plate	0	0	0	1	7	3	7	6	10	0	8	12
Other (Violation)	0	0	0	0	0	0	3	0	2	0	0	0
Out of State Plate	0	1	0	0	3	0	0	0	2	0	3	1
Plate Damaged	0	0	1	0	1	0	0	0	0	0	0	0
Plate Obstructed	0	0	1	0	0	0	0	0	1	0	0	0
Rejected by PD-Other	0	0	0	0	0	1	1	0	0	0	0	1
Vehicle Match Failure	0	0	0	0	0	0	0	0	0	0	0	0
Total	0	10	15	8	24	23	36	25	41	0	16	28
Controllable Non-Issued Violations	Jan-17	Feb-17	Mar-17	Apr-17	May-17	Jun-17	Jul-17	Aug-17	Sep-17	Oct-17	Nov-17	Dec-17
Clarity of Driver	0	5	2	1	4	4	0	6	4	0	2	11
Clarity of Plate	0	0	0	0	0	0	0	0	0	0	0	0
Dark Interior	0	2	2	10	4	4	2	3	8	0	2	6
Data Error	0	0	0	0	0	0	0	0	1	0	0	0
Equipment Malfunction	0	0	0	0	0	0	0	0	0	0	0	0
Expired	0	0	0	0	0	0	0	0	0	0	2	0
Exposed	0	0	1	0	0	0	0	1	0	0	0	0
Framing of Car	0	0	0	0	0	0	0	0	0	0	0	0
Framing of Call	0	0	0	0	0	0	0	0	0	0	0	0
Framing of Plate	0	0	0	2	0	0	0	0	0	0	0	0
Picture Bad	0	0	1	0	4	2	8	7	2	0	1	8
Total	0	7	6	13	12	10	10	17	15	0	7	25
	•	•										



Approach Summary Report

Loc 2062: SB 1st St. @ Folsom St.

Events	Jan-17	Feb-17	Mar-17	Apr-17	May-17	Jun-17	Jul-17	Aug-17	Sep-17	Oct-17	Nov-17	Dec-17
Non-Violations	0	0	0	0	0	0	0	0	0	0	0	0
Violations	0	0	0	0	0	0	0	0	0	0	0	0
Total Events	0	0	0	0	0	0	0	0	0	0	0	0
Violations	Jan-17	Feb-17	Mar-17	Apr-17	May-17	Jun-17	Jul-17	Aug-17	Sep-17	Oct-17	Nov-17	Dec-17
Uncontrollable Non-Issued	0	0	0	0 Apr-17	0	0	0	0 Aug-17	0	0	0	0
Controllable Non-Issued	0	0	0	0	0	0	0	0	0	0	0	0
	0	0	0	0	0	0	0	0	0	0	0	0
Citations	U			U		U	U	U	U	U	U	U
Daily Average Vehicle Passes	17,266	0	0	0	0	0	0	0	0	0	0	0
Average Violation Speed	0	0	0	0	0	0	0	0	0	0	0	0
Average Issued Speed	0	0	0	0	0	0	0	0	0	0	0	0
Average Violation Red Seconds	0.0	0.0	0.0	0.0	0.0	0.0	0.0	0.0	0.0	0.0	0.0	0.0
Average Issued Red Seconds	0.0	0.0	0.0	0.0	0.0	0.0	0.0	0.0	0.0	0.0	0.0	0.0
Calendar Days	31	28	31	30	31	30	31	31	30	31	30	31
Daily Citation Yield	0	0	0	0	0	0	0	0	0	0	0	0
Citiation / Violation Issuance Rate	0%	0%	0%	0%	0%	0%	0%	0%	0%	0%	0%	0%
Controllable Issuance Rate	#DIV/0!	0%	0%	0%	0%	0%	0%	0%	0%	0%	0%	0%
Non - Violations	Jan-17	Feb-17	Mar-17	Apr-17	May-17	Jun-17	Jul-17	Aug-17	Sep-17	Oct-17	Nov-17	Dec-17
Emergency Vehicle	0	0	0	0	0	0	0	0	0	0	0	0
Funeral/Parade	0	0	0	0	0	0	0	0	0	0	0	0
No Violation Occurred	0	0	0	0	0	0	0	0	0	0	0	0
Officer Present	0	0	0	0	0	0	0	0	0	0	0	0
Other (Non-Violation)	0	0	0	0	0	0	0	0	0	0	0	0
Rear Axle Activation	0	0	0	0	0	0	0	0	0	0	0	0
Right Turn - No Violation	0	0	0	0	0	0	0	0	0	0	0	0
Total	0	0	0	0	0	0	0	0	0	0	0	0
Uncontrollable Non-Issued Violations	Jan-17	Feb-17	Mar-17	Apr-17	May-17	Jun-17	Jul-17	Aug-17	Sep-17	Oct-17	Nov-17	Dec-17
Age Mismatch	0	0	0	0	0	0	0	0	0	0	0	0
Car Obstructed	0	0	0	0	0	0	0	0	0	0	0	0
DMV No Hit	0	0	0	0	0	0	0	0	0	0	0	0
Driver Obstructed	0	0	0	0	0	0	0	0	0	0	0	0
Framing of Car: Uncontrollable	0	0	0	0	0	0	0	0	0	0	0	0
Gender Match Failure	0	0	0	0	0	0	0	0	0	0	0	0
Glare on Plate	0	0	0	0	0	0	0	0	0	0	0	0
Glare on Windshield	0	0	0	0	0	0	0	0	0	0	0	0
Government Tag	0	0	0	0	0	0	0	0	0	0	0	0
Illegible Plate	0	0	0	0	0	0	0	0	0	0	0	0
Multiple Vehicles	0	0	0	0	0	0	0	0	0	0	0	0
No Plate	0	0	0	0	0	0	0	0	0	0	0	0
Other (Violation)	0	0	0	0	0	0	0	0	0	0	0	0
Out of State Plate	0	0	0	0	0	0	0	0	0	0	0	0
Plate Damaged	0	0	0	0	0	0	0	0	0	0	0	0
Plate Obstructed	0	0	0	0	0	0	0	0	0	0	0	0
Rejected by PD-Other	0	0	0	0	0	0	0	0	0	0	0	0
Vehicle Match Failure	0	0	0	0	0	0	0	0	0	0	0	0
Total	0	0	0	0	0	0	0	0	0	0	0	0
Controllable Non-Issued Violations	Jan-17	Feb-17	Mar-17	Apr-17	May-17	Jun-17	Jul-17	Aug-17	Sep-17	Oct-17	Nov-17	Dec-17
Clarity of Driver	0	0	0	0	0	0	0	0	0	0	0	0
Clarity of Plate	0	0	0	0	0	0	0	0	0	0	0	0
Dark Interior	0	0	0	0	0	0	0	0	0	0	0	0
Data Error	0	0	0	0	0	0	0	0	0	0	0	0
Equipment Malfunction	0	0	0	0	0	0	0	0	0	0	0	0
Expired	0	0	0	0	0	0	0	0	0	0	0	0
Exposed	0	0	0	0	0	0	0	0	0	0	0	0
Framing of Car	0	0	0	0	0	0	0	0	0	0	0	0
Framing of Driver	0	0	0	0	0	0	0	0	0	0	0	0
Framing of Plate	0	0	0	0	0	0	0	0	0	0	0	0
Picture Bad	0	0	0	0	0	0	0	0	0	0	0	0
Total	0	0	0	0	0	0	0	0	0	0	0	0
		_	-							_	_	-

Approach Summary Report

Loc 2071: NB 3rd St. @ Harrison St.

Non-Violations	Events	Jan-17	Feb-17	Mar-17	Apr-17	May-17	Jun-17	Jul-17	Aug-17	Sep-17	Oct-17	Nov-17	Dec-17
Total Events									_				
Total Events	Violations	30	46	55	2	12	0	47	40	17	59	38	52
Vocations Voca	Total Events							54	54				
Uncontrollable Non-Issued	Violations												
Citations	Uncontrollable Non-Issued												
Doubly Average Vehicle Passes	Controllable Non-Issued	19	9	27	0	3	0	5	12	4	7	2	11
Average Violation Speed O O O O O O O O O	Citations	0	1	1	0	1	0	4	0	0	0	2	4
Average Violation Speed O O O O O O O O O	Doily Average Vehicle Besses	16 101	10 247	16 506	16.007	15 104	^	2 106	12 402	14 904	14 277	0	0
Average Voltation Red Seconds					-			-	,				
Average Violation Red Seconds 0.0													
Average Issued Red Seconds 0.0													
Calendar Days													
Daily Citation Yield O O O O O O O O O O O O O O O O O O O	Ü												
Clistation / Violation Issuance Rate	,												
Controllable Issuance Rate													
Non-Violations													
Emergency Vehicle 7 10 8 1 4 4 0 2 5 5 1 8 3 12 Emergency Vehicle 0 0 0 0 0 0 0 0 0 0 0 0 0 0 0 0 0 0 0													
Funeral/Parade									_				
No Vilotation Occurred													
Officer Present Officer (Non-Violation) Officer (Non-V													
Other (Non-Violation) Other (Nolation) Oth													
Right Turn - No Violation					0	0	0	0				0	0
Total	Rear Axle Activation	3	1	0	0	0	0	2	2	0	0	1	1
Description	Right Turn - No Violation	0	0	0	0	0	0	0	0	0	0	0	0
Age Mismatch 0 <t< td=""><td>Total</td><td>110</td><td>119</td><td>60</td><td>14</td><td>12</td><td>0</td><td>6</td><td>14</td><td>3</td><td>20</td><td>10</td><td>20</td></t<>	Total	110	119	60	14	12	0	6	14	3	20	10	20
Car Obstructed 6 13 4 2 2 2 0 0 1 5 0 7 6 5 5 0 0 7 0 6 5 5 0 0 0 0 0 0 0 0 0 5 5 0 0 0 0 0	Uncontrollable Non-Issued Violations	Jan-17	Feb-17	Mar-17	Apr-17	May-17	Jun-17	Jul-17	Aug-17	Sep-17	Oct-17	Nov-17	Dec-17
DMV No Hit	Age Mismatch	0	0	0	0	0	0	0	0	0	0	0	0
Driver Obstructed	Car Obstructed	6	13	4	2	2	0	1	5	0	7	6	5
Framing of Car: Uncontrollable						0							5
Gender Match Failure 0 0 0 1 0 0 0 0 0 0 0 1 0 0 0 1 0 0 0 1 0 0 0 1 0			0			0						0	0
Glare on Plate 0 2 0 0 0 0 0 0 0 0 0 1 0 0 1 0 1 1 0 1 1 Glare on Windshield 1 1 11 13 0 3 0 3 0 0 0 3 6 2 5 4 4 6 6 6 9 1 1 1 1 1 1 1 1 1 1 1 1 1 1 1 1	Framing of Car: Uncontrollable					-						1	0
Glare on Windshield 1 11 13 0 3 0 0 0 0 0 0 0 0 0 0 0 0 0 0													
Government Tag													
Illegible Plate													
Multiple Vehicles 0 0 0 0 0 0 0 0 0 0 0 0 1 No Plate 0 2 1 0 0 0 14 10 2 21 6 5 Other (Violation) 0 <td>ŭ</td> <td></td>	ŭ												
No Plate													
Other (Violation) 0 0 0 0 0 0 0 0 0 0 0 7 5 0 Out of State Plate 1 1 0 0 0 0 4 0 0 3 0 0 Plate Damaged 0<	·												
Out of State Plate 1 1 0 0 0 0 4 0 0 3 0 0 Plate Damaged 0 <td< td=""><td></td><td></td><td></td><td></td><td></td><td></td><td></td><td></td><td></td><td></td><td></td><td></td><td></td></td<>													
Plate Damaged 0 <	,												_
Plate Obstructed													
Rejected by PD-Other		_											
Vehicle Match Failure 0													
Total 11 36 27 2 8 0 37 28 13 52 34 36 Controllable Non-Issued Violations Jan-17 Feb-17 Mar-17 Apr-17 May-17 Jun-17 Jul-17 Aug-17 Sep-17 Oct-17 Nov-17 Dec-17 Clarity of Driver 6 3 2 0 2 0 0 5 0 5 0 5 Clarity of Plate 0 <td></td>													
Controllable Non-Issued Violations Jan-17 Feb-17 Mar-17 Apr-17 Jun-17 Jun-17 Jun-17 Sep-17 Oct-17 Nov-17 Dec-17 Clarity of Driver 6 3 2 0 2 0 0 5 0 5 0 5 Clarity of Plate 0 <td></td> <td>_</td> <td></td>		_											
Clarity of Driver 6 3 2 0 2 0 5 0 5 0 5 Clarity of Plate 0 <									_	_		_	
Clarity of Plate 0													
Dark Interior 2 5 3 0 1 0 1 0 1 2 2 1 Data Error 9 0 21 0	· · · · · · · · · · · · · · · · · · ·												
Data Error 9 0 21 0 0 0 0 2 0 0 0 Equipment Malfunction 0 1 0 <t< td=""><td>· · · · · · · · · · · · · · · · · · ·</td><td></td><td></td><td></td><td></td><td></td><td></td><td></td><td></td><td></td><td></td><td></td><td></td></t<>	· · · · · · · · · · · · · · · · · · ·												
Equipment Malfunction 0 1 0													
Exposed 0 0 1 0 0 0 2 2 0 0 0 0 Framing of Car 0													
Framing of Car 0												0	
Framing of Car 0	Exposed												
Framing of Driver 0 5 Picture Bad 2 0 0 0 0 0 2 5 1 0 0 5		0	0	0	0	0	0	0	0	0	0	0	0
Picture Bad 2 0 0 0 0 2 5 1 0 0 5		0			0	0	0	0	0			0	0
	Framing of Plate	0	0	0	0	0	0	0	0	0	0	0	0
Total 19 9 27 0 3 0 5 12 4 7 2 11	Picture Bad	2	0	0	0	0	0	2	5	1	0	0	5
	Total	19	9	27	0	3	0	5	12	4	7	2	11

xerox 🔊



Approach Summary Report

Loc 2074: WB Harrison St. @ 3rd St.

Events	Jan-17	Feb-17	Mar-17	Apr-17	May-17	Jun-17	Jul-17	Aug-17	Sep-17	Oct-17	Nov-17	Dec-17
Non-Violations	32	36	31	81	51	0	22	3	21	14	0	5
Violations	36	31	20	73	74	0	99	27	12	17	2	23
Total Events	68	67	51	154	125	0	121	30	33	31	2	28
Violations	Jan-17	Feb-17	Mar-17	Apr-17	May-17	Jun-17	Jul-17	Aug-17	Sep-17	Oct-17	Nov-17	Dec-17
Uncontrollable Non-Issued	16	16	10	39	38	0	54	14	7	16	2	15
Controllable Non-Issued	13	15	10	34	33	0	40	10	3	1	0	4
Citations	7	0	0	0	3	0	5	2	2	0	0	4
Daily Average Vehicle Passes	8,653	7,944	8,787	9,142	8,455	0	12,665	11,987	14,453	16,878	0	0
Average Violation Speed	0,000	0	0,767	0	0,433	0	0	0	0	0	0	0
Average Violation Speed Average Issued Speed	0	0	0	0	0	0	0	0	0	0	0	0
Average Violation Red Seconds	0.0	0.0	0.0	0.0	0.0	0.0	0.0	0.0	0.0	0.0	0.0	0.0
Average Issued Red Seconds	0.0	0.0	0.0	0.0	0.0	0.0	0.0	0.0	0.0	0.0	0.0	0.0
Calendar Days	31	28	31	30	31	30	31	31 0	30	31	30	31
Daily Citation Yield Citiation / Violation Issuance Rate	0	0 0%	0	0 0%	0 4%	0	0 5%	7%	0	0	0 0%	0
	19% 64%	0%	0%	0%	55%	0% 0%	11%	17%	17% 40%	0%	0%	17% 50%
Controllable Issuance Rate Non - Violations		Feb-17	0%	4pr-17			Jul-17	Aug-17		0% Oct-17		
Emergency Vehicle	Jan-17 4	3	Mar-17 2	1 Apr-17	May-17 0	Jun-17 0	Jul-17 2	0 Aug-17	Sep-17 1	0	Nov-17 0	Dec-17 0
Funeral/Parade	0	0	0	0	0	0	0	0	0	0	0	0
No Violation Occurred	27	30	28	80	51	0	19	3	20	14	0	5
Officer Present	0	0	0	0	0	0	0	0	0	0	0	0
Other (Non-Violation)	0	0	0	0	0	0	0	0	0	0	0	0
Rear Axle Activation	1	3	1	0	0	0	1	0	0	0	0	0
Right Turn - No Violation	0	0	0	0	0	0	0	0	0	0	0	0
Total	32	36	31	81	51	0	22	3	21	14	0	5
Uncontrollable Non-Issued Violations	Jan-17	Feb-17	Mar-17	Apr-17	May-17	Jun-17	Jul-17	Aug-17	Sep-17	Oct-17	Nov-17	Dec-17
Age Mismatch	2	0	0	0	0	0	1	0	0	0	0	0
Car Obstructed	1	0	3	4	7	0	2	0	0	0	0	1
DMV No Hit	2	0	1	1	3	0	6	1	1	0	0	5
Driver Obstructed	0	0	0	0	1	0	0	0	0	0	0	0
Framing of Car: Uncontrollable	0	0	0	10	5	0	0	0	0	0	0	0
Gender Match Failure	3	1	0	4	0	0	5	0	1	0	0	1
Glare on Plate	0	0	0	0	0	0	0	0	0	0	0	0
Glare on Windshield	3	3	2	11	5	0	11	8	0	0	0	0
Government Tag	0	0	0	0	0	0	0	0	0	0	0	0
Illegible Plate	4	4	3	0	0	0	7	0	1	2	0	2
Multiple Vehicles	0	0	1	0	0	0	0	0	0	0	0	0
No Plate	1	5	0	9	14	0	17	4	4	8	0	6
Other (Violation)	0	0	0	0	0	0	0	0	0	5	1	0
Out of State Plate	0	1	0	0	2	0	2	1	0	1	1	0
Plate Damaged	0	0	0	0	0	0	0	0	0	0	0	0
Plate Obstructed	0	2	0	0	1	0	1	0	0	0	0	0
Rejected by PD-Other	0	0	0	0	0	0	2	0	0	0	0	0
Vehicle Match Failure	0	0	0	0	0	0	0	0	0	0	0	0
Total	16	16	10	39	38	0	54	14	7	16	2	15
Controllable Non-Issued Violations	Jan-17	Feb-17	Mar-17	Apr-17	May-17	Jun-17	Jul-17	Aug-17	Sep-17	Oct-17	Nov-17	Dec-17
Clarity of Plate	1	1	5	6	3	0	10	2	0	1	0	1
Clarity of Plate Dark Interior	0 5	0	0 5	0 25	1 11	0	0 4	1	3	0	0	0
Data Error	5	14	0	0	0	0	0	0	0	0	0	0
Equipment Malfunction	0	0	0	0	0	0	0	0	0	0	0	0
Expired	0	0	0	0	0	0	0	0	0	0	0	0
Exposed	0	0	0	0	5	0	1	4	0	0	0	1
Framing of Car	0	0	0	0	0	0	0	0	0	0	0	0
Framing of Cal	0	0	0	0	0	0	0	0	0	0	0	0
Framing of Plate	0	0	0	3	0	0	0	0	0	0	0	0
Picture Bad	2	0	0	0	13	0	25	3	0	0	0	2
Total	13	15	10	34	33	0	40	10	3	1	0	4
				-							_ •	



Approach Summary Report

Loc 2081: NB South Van Ness Ave. @ 14th St.

Events	Jan-17	Feb-17	Mar-17	Apr-17	May-17	Jun-17	Jul-17	Aug-17	Sep-17	Oct-17	Nov-17	Dec-17
Non-Violations	58	78	48	0	0	0	0	0	0	0	0	22
Violations	26	34	21	0	0	0	0	0	0	0	0	36
Total Events	84	112	69	0	0	0	0	0	0	0	0	58
Violations	Jan-17	Feb-17	Mar-17	Apr-17	May-17	Jun-17	Jul-17	Aug-17	Sep-17	Oct-17	Nov-17	Dec-17
Uncontrollable Non-Issued	18	24	15	0	0	0	0	0	0	0	0	20
Controllable Non-Issued	6	6	6	0	0	0	0	0	0	0	0	4
Citations	2	4	0	0	0	0	0	0	0	0	0	12
Daily Average Vehicle Passes	3,275	3,676	4,119	0	0	0	0	0	0	0	0	0
Average Violation Speed	0	0	0	0	0	0	0	0	0	0	0	0
Average Violation Speed Average Issued Speed	0	0	0	0	0	0	0	0	0	0	0	0
Average Violation Red Seconds	0.0	0.0	0.0	0.0	0.0	0.0	0.0	0.0	0.0	0.0	0.0	0.0
Average Violation Red Seconds Average Issued Red Seconds	0.0	0.0	0.0	0.0	0.0	0.0	0.0	0.0	0.0	0.0	0.0	0.0
	0.0	0.0	0.0	0.0	0.0	0.0	0.0	0.0	0.0	0.0	0.0	0.0
Calendar Days	31	28	31	30	31	30	31	31	30	31	30	31
Daily Citation Yield	0	0	0	0	0	0	0	0	0	0	0	0
Citiation / Violation Issuance Rate	8%	12%	0%	0%	0%	0%	0%	0%	0%	0%	0%	33%
Controllable Issuance Rate	77%	82%	0%	0%	0%	0%	0%	0%	0%	0%	0%	75%
Non - Violations	Jan-17	Feb-17	Mar-17	Apr-17	May-17	Jun-17	Jul-17	Aug-17	Sep-17	Oct-17	Nov-17	Dec-17
Emergency Vehicle	0	3	3	0	0	0	0	0	0	0	0	1
Funeral/Parade	0	0	0	0	0	0	0	0	0	0	0	0
No Violation Occurred	58	75	45	0	0	0	0	0	0	0	0	21
Officer Present	0	0	0	0	0	0	0	0	0	0	0	0
Other (Non-Violation)	0	0	0	0	0	0	0	0	0	0	0	0
Rear Axle Activation	0	0	0	0	0	0	0	0	0	0	0	0
Right Turn - No Violation	0	0	0	0	0	0	0	0	0	0	0	0
Total	58	78	48	0	0	0	0	0	0	0	0	22
Uncontrollable Non-Issued Violations	Jan-17	Feb-17	Mar-17	Apr-17	May-17	Jun-17	Jul-17	Aug-17	Sep-17	Oct-17	Nov-17	Dec-17
Age Mismatch	1	1	1	0	0	0	0	0	0	0	0	0
Car Obstructed	2	0	2	0	0	0	0	0	0	0	0	0
DMV No Hit	3	7	0	0	0	0	0	0	0	0	0	6
Driver Obstructed	0	0	0	0	0	0	0	0	0	0	0	0
Framing of Car: Uncontrollable	2	3	1	0	0	0	0	0	0	0	0	0
Gender Match Failure	3	1	1	0	0	0	0	0	0	0	0	2
Glare on Plate	1	0	1	0	0	0	0	0	0	0	0	0
Glare on Windshield	1	5	4	0	0	0	0	0	0	0	0	1
Government Tag	0	0	0	0	0	0	0	0	0	0	0	0
Illegible Plate	0	2	3	0	0	0	0	0	0	0	0	5
Multiple Vehicles	0	0	0	0	0	0	0	0	0	0	0	0
No Plate	3	5	1	0	0	0	0	0	0	0	0	5
Other (Violation)	1	0	0	0	0	0	0	0	0	0	0	0
Out of State Plate	1	0	1	0	0	0	0	0	0	0	0	0
Plate Damaged	0	0	0	0	0	0	0	0	0	0	0	0
Plate Obstructed					-		-			0		
	0	0	0	0	0	0	0	0	0	U	0	0
Rejected by PD-Other	0	0	0	0	0	0	0	0	0	0	0	1
Rejected by PD-Other Vehicle Match Failure				-			_					
	0	0	0	0	0	0	0	0	0	0	0	1
Vehicle Match Failure	0 0 18	0 0 24	0 0 15	0 0 0	0 0 0	0 0 0	0 0 0	0 0 0	0 0 0	0 0 0	0 0 0	1 0 20
Vehicle Match Failure Total Controllable Non-Issued Violations	0 0 18 Jan-17	0 0 24 Feb-17	0 0 15 Mar-17	0	0	0	0	0	0 0 0 Sep-17	0	0	1 0
Vehicle Match Failure Total Controllable Non-Issued Violations Clarity of Driver	0 0 18	0 0 24	0 0 15	0 0 0 0 Apr-17	0 0 0 0 May-17	0 0 0 0 Jun-17	0 0 0 Jul-17	0 0 0 0 Aug-17	0 0 0	0 0 0 0 Oct-17	0 0 0 Nov-17	1 0 20 Dec-17
Vehicle Match Failure Total Controllable Non-Issued Violations Clarity of Driver Clarity of Plate	0 0 18 Jan-17 1	0 0 24 Feb-17	0 0 15 Mar-17 3	0 0 0 0 Apr-17 0	0 0 0 0 May-17 0	0 0 0 Jun-17 0	0 0 0 Jul-17 0	0 0 0 0 Aug-17	0 0 0 Sep-17	0 0 0 Oct-17	0 0 0 Nov-17	1 0 20 Dec-17
Vehicle Match Failure Total Controllable Non-Issued Violations Clarity of Driver Clarity of Plate Dark Interior	0 0 18 Jan-17	0 0 24 Feb-17 4	0 0 15 Mar-17 3 0	0 0 0 Apr-17	0 0 0 May-17	0 0 0 0 Jun-17	0 0 0 Jul-17	0 0 0 0 Aug-17 0	0 0 0 Sep-17 0	0 0 0 Oct-17 0	0 0 0 Nov-17 0	1 0 20 Dec-17 0
Vehicle Match Failure Total Controllable Non-Issued Violations Clarity of Driver Clarity of Plate Dark Interior Data Error	0 0 18 Jan-17 1 0 3	0 0 24 Feb-17 4 0 1	0 0 15 Mar-17 3 0 3	0 0 0 Apr-17 0 0 0	0 0 0 May-17 0 0	0 0 0 Jun-17 0 0	0 0 0 Jul-17 0 0	0 0 0 0 Aug-17 0 0	0 0 0 Sep-17 0 0	0 0 0 0ct-17 0 0	0 0 0 0 Nov-17 0 0	1 0 20 Dec-17 0 0
Vehicle Match Failure Total Controllable Non-Issued Violations Clarity of Driver Clarity of Plate Dark Interior Data Error Equipment Malfunction	0 0 18 Jan-17 1 0 3 0	0 0 24 Feb-17 4 0 1 0	0 0 15 Mar-17 3 0 3 0	0 0 0 Apr-17 0 0 0	0 0 0 May-17 0 0 0	0 0 0 Jun-17 0 0 0	0 0 0 Jul-17 0 0 0	0 0 0 Aug-17 0 0 0	0 0 0 Sep-17 0 0 0	0 0 0 Oct-17 0 0 0	0 0 0 Nov-17 0 0 0	1 0 20 Dec-17 0 0 2 0
Vehicle Match Failure Total Controllable Non-Issued Violations Clarity of Driver Clarity of Plate Dark Interior Data Error Equipment Malfunction Expired	0 0 18 Jan-17 1 0 3 0	0 0 24 Feb-17 4 0 1 0	0 0 15 Mar-17 3 0 3 0 0	0 0 0 Apr-17 0 0 0 0	0 0 0 May-17 0 0 0 0	0 0 0 Jun-17 0 0 0 0	0 0 0 Jul-17 0 0 0 0	0 0 0 Aug-17 0 0 0 0	0 0 0 Sep-17 0 0 0 0	0 0 0 0 0 0 0 0 0 0	0 0 0 Nov-17 0 0 0 0	1 0 20 Dec-17 0 0 2 0 0
Vehicle Match Failure Total Controllable Non-Issued Violations Clarity of Driver Clarity of Plate Dark Interior Data Error Equipment Malfunction Expired Exposed	0 0 18 Jan-17 1 0 3 0 0	0 0 24 Feb-17 4 0 1 0 0	0 0 15 Mar-17 3 0 3 0 0 0	0 0 0 Apr-17 0 0 0 0 0	0 0 0 May-17 0 0 0 0 0	0 0 0 Jun-17 0 0 0 0 0	0 0 0 Jul-17 0 0 0 0 0	0 0 0 Aug-17 0 0 0 0 0	0 0 0 Sep-17 0 0 0 0 0	0 0 0 0 0 0 0 0 0 0 0 0	0 0 0 Nov-17 0 0 0 0 0	1 0 20 Dec-17 0 0 2 0 0 0
Vehicle Match Failure Total Controllable Non-Issued Violations Clarity of Driver Clarity of Plate Dark Interior Data Error Equipment Malfunction Expired Exposed Framing of Car	0 0 18 Jan-17 1 0 3 0 0 0	0 0 24 Feb-17 4 0 1 0 0 0 0	0 0 15 Mar-17 3 0 3 0 0 0 0	0 0 0 Apr-17 0 0 0 0 0 0	0 0 0 May-17 0 0 0 0 0 0	0 0 0 Jun-17 0 0 0 0 0 0	0 0 0 Jul-17 0 0 0 0 0 0	0 0 0 Aug-17 0 0 0 0 0 0	0 0 0 Sep-17 0 0 0 0 0 0	0 0 0 0 0 0 0 0 0 0 0 0	0 0 0 Nov-17 0 0 0 0 0 0	1 0 20 Dec-17 0 0 2 0 0 0 0
Vehicle Match Failure Total Controllable Non-Issued Violations Clarity of Driver Clarity of Plate Dark Interior Data Error Equipment Malfunction Expired Exposed Framing of Car Framing of Driver	0 0 18 Jan-17 1 0 3 0 0 0 1	0 0 24 Feb-17 4 0 1 0 0 0 0	0 0 15 Mar-17 3 0 3 0 0 0 0	0 0 0 Apr-17 0 0 0 0 0 0 0	0 0 0 May-17 0 0 0 0 0 0 0	0 0 0 Jun-17 0 0 0 0 0 0 0	0 0 0 Jul-17 0 0 0 0 0 0 0	0 0 0 Aug-17 0 0 0 0 0 0 0	0 0 0 Sep-17 0 0 0 0 0 0 0	0 0 0 0 0 0 0 0 0 0 0 0 0	0 0 0 Nov-17 0 0 0 0 0 0	1 0 20 Dec-17 0 0 2 0 0 0 0 1
Vehicle Match Failure Total Controllable Non-Issued Violations Clarity of Driver Clarity of Plate Dark Interior Data Error Equipment Malfunction Expired Exposed Framing of Car Framing of Plate Total	0 0 18 Jan-17 1 0 3 0 0 0 0 1 1 0	0 0 24 Feb-17 4 0 1 0 0 0 0 0	0 0 15 Mar-17 3 0 3 0 0 0 0 0	0 0 0 Apr-17 0 0 0 0 0 0 0 0 0	0 0 0 May-17 0 0 0 0 0 0 0 0	0 0 0 Jun-17 0 0 0 0 0 0 0 0	0 0 0 Jul-17 0 0 0 0 0 0 0 0	0 0 0 Aug-17 0 0 0 0 0 0 0 0	0 0 0 Sep-17 0 0 0 0 0 0 0 0	0 0 0 0 0 0 0 0 0 0 0 0 0 0	0 0 0 Nov-17 0 0 0 0 0 0 0	1 0 20 Dec-17 0 0 2 0 0 0 0 1 0 0
Vehicle Match Failure Total Controllable Non-Issued Violations Clarity of Driver Clarity of Plate Dark Interior Data Error Equipment Malfunction Expired Exposed Framing of Car Framing of Driver	0 0 18 Jan-17 1 0 3 0 0 0 1	0 0 24 Feb-17 4 0 1 0 0 0 0	0 0 15 Mar-17 3 0 3 0 0 0 0	0 0 0 Apr-17 0 0 0 0 0 0 0	0 0 0 May-17 0 0 0 0 0 0 0	0 0 0 Jun-17 0 0 0 0 0 0 0	0 0 0 Jul-17 0 0 0 0 0 0 0	0 0 0 Aug-17 0 0 0 0 0 0 0	0 0 0 Sep-17 0 0 0 0 0 0 0	0 0 0 0 0 0 0 0 0 0 0 0 0	0 0 0 Nov-17 0 0 0 0 0 0	1 0 20 Dec-17 0 0 2 0 0 0 0 1



Approach Summary Report

Loc 2083: EB 14th St. @ South Van Ness Ave.

Events	Jan-17	Feb-17	Mar-17	Apr-17	May-17	Jun-17	Jul-17	Aug-17	Sep-17	Oct-17	Nov-17	Dec-17
Non-Violations	18	29	25	0	0	0	0	0	0	9	0	0
Violations	9	15	21	0	0	0	0	0	0	9	2	0
Total Events	27	44	46	0	0	0	0	0	0	18	2	0
Violations	Jan-17	Feb-17	Mar-17	Apr-17	May-17	Jun-17	Jul-17	Aug-17	Sep-17	Oct-17	Nov-17	Dec-17
Uncontrollable Non-Issued	3	10	15	0	0	0	0	0	0	9	2	0
Controllable Non-Issued	3	5	6	0	0	0	0	0	0	0	0	0
Citations	3	0	0	0	0	0	0	0	0	0	0	0
Daily Average Vehicle Passes	3,003	2,989	3,226	0	0	0	0	0	0	0	0	0
Average Violation Speed	0	0	0	0	0	0	0	0	0	0	0	0
Average Issued Speed	0	0	0	0	0	0	0	0	0	0	0	0
Average Violation Red Seconds	0.0	0.0	0.0	0.0	0.0	0.0	0.0	0.0	0.0	0.0	0.0	0.0
Average Issued Red Seconds	0.0	0.0	0.0	0.0	0.0	0.0	0.0	0.0	0.0	0.0	0.0	0.0
•												
Calendar Days	31	28	31	30	31	30	31	31	30	31	30	31
Daily Citation Yield	0	0	0	0	0	0	0	0	0	0	0	0
Citiation / Violation Issuance Rate	33%	0%	0%	0%	0%	0%	0%	0%	0%	0%	0%	0%
Controllable Issuance Rate	67%	0%	0%	0%	0%	0%	0%	0%	0%	0%	0%	0%
Non - Violations	Jan-17	Feb-17	Mar-17	Apr-17	May-17	Jun-17	Jul-17	Aug-17	Sep-17	Oct-17	Nov-17	Dec-17
Emergency Vehicle Funeral/Parade	2	6	3	0	0	0	0	0	0	0	0	0
	0	0	0	0	0	0	0	0	0	0	0	0
No Violation Occurred	16	23	22	0	0	0	0	0	0	0	0	0
Officer Present	0	0	0	0	0	0	0	0	0	0	0	0
Other (Non-Violation)	0	0	0	0	0	0	0	0	0	9	0	0
Rear Axle Activation	0	0	0	0	0	0	0	0	0	0	0	0
Right Turn - No Violation Total	18	2 9	2 5	0	0	0	0	0 0	0	9	0	0
Uncontrollable Non-Issued Violations	Jan-17	Feb-17	Mar-17	Apr-17	May-17	Jun-17	Jul-17	Aug-17	Sep-17	Oct-17	Nov-17	Dec-17
Age Mismatch	0	0	0	0	0	0	0	0 Aug-17	0	0	0	0
Car Obstructed	0	0	1	0	0	0	0	0	0	0	0	0
DMV No Hit	0	1	0	0	0	0	0	0	0	0	0	0
Driver Obstructed	0	0	0	0	0	0	0	0	0	0	0	0
Framing of Car: Uncontrollable	1	1	7	0	0	0	0	0	0	0	0	0
Gender Match Failure	0	0	0	0	0	0	0	0	0	0	0	0
Glare on Plate	0	1	0	0	0	0	0	0	0	0	0	0
Glare on Windshield	2	4	3	0	0	0	0	0	0	0	0	0
Government Tag	0	0	0	0	0	0	0	0	0	0	0	0
Illegible Plate	0	3	3	0	0	0	0	0	0	0	0	0
Multiple Vehicles	0	0	0	0	0	0	0	0	0	0	0	0
No Plate	0	0	0	0	0	0	0	0	0	0	0	0
Other (Violation)	0	0	0	0	0	0	0	0	0	0	2	0
Out of State Plate	0	0	1	0	0	0	0	0	0	0	0	0
Plate Damaged	0	0	0	0	0	0	0	0	0	0	0	0
Plate Obstructed	0	0	0	0	0	0	0	0	0	0	0	0
Rejected by PD-Other	0	0	0	0	0	0	0	0	0	0	0	0
Vehicle Match Failure	0	0	0	0	0	0	0	0	0	0	0	0
Total	3	10	15	0	0	0	0	0	0	0	2	0
Controllable Non-Issued Violations	Jan-17	Feb-17	Mar-17	Apr-17	May-17	Jun-17	Jul-17	Aug-17	Sep-17	Oct-17	Nov-17	Dec-17
Clarity of Driver	2	3	3	0	0	0	0	0	0	0	0	0
Clarity of Plate	0	0	0	0	0	0	0	0	0	0	0	0
Dark Interior	0	0	2	0	0	0	0	0	0	0	0	0
Data Error	0	0	0	0	0	0	0	0	0	0	0	0
Equipment Malfunction	0	0	0	0	0	0	0	0	0	0	0	0
Expired	0	0	0	0	0	0	0	0	0	0	0	0
Exposed	0	1	0	0	0	0	0	0	0	0	0	0
Framing of Car	0	0	0	0	0	0	0	0	0	0	0	0
Framing of Driver	0	0	0	0	0	0	0	0	0	0	0	0
Framing of Plate	0	0	0	0	0	0	0	0	0	0	0	0
Picture Bad	1	1	1	0	0	0	0	0	0	0	0	0
Total	3	5	6	0	0	0	0	0	0	0	0	0



Approach Summary Report

Loc 2091: NB Franklin St. @ Geary Blvd.

Events	Jan-17	Feb-17	Mar-17	Apr-17	May-17	Jun-17	Jul-17	Aug-17	Sep-17	Oct-17	Nov-17	Dec-17
Non-Violations	0	0	0	0	0	0	0	0	0	0	0	0
Violations	0	0	0	0	0	0	0	0	0	0	0	0
Total Events	0	0	0	0	0	0	0	0	0	0	0	0
Violations	Jan-17	Feb-17	Mar-17	Apr-17	May-17	Jun-17	Jul-17	Aug-17	Sep-17	Oct-17	Nov-17	Dec-17
Uncontrollable Non-Issued	0	0	0	0	0	0	0	0	0	0	0	0
Controllable Non-Issued	0	0	0	0	0	0	0	0	0	0	0	0
Citations	0	0	0	0	0	0	0	0	0	0	0	0
Daily Average Vehicle Passes	0	0	0	0	0	0	0	0	0	0	0	0
Average Violation Speed	0	0	0	0	0	0	0	0	0	0	0	0
Average Issued Speed	0	0	0	0	0	0	0	0	0	0	0	0
Average Violation Red Seconds	0.0	0.0	0.0	0.0	0.0	0.0	0.0	0.0	0.0	0.0	0.0	0.0
Average Issued Red Seconds	0.0	0.0	0.0	0.0	0.0	0.0	0.0	0.0	0.0	0.0	0.0	0.0
Ü												
Calendar Days	31	28	31	30	31	30	31	31	30	31	30	31
Daily Citation Yield	0	0	0	0	0	0	0	0	0	0	0	0
Citiation / Violation Issuance Rate	0%	0%	0%	0%	0%	0%	0%	0%	0%	0%	0%	0%
Controllable Issuance Rate	0%	0%	0%	0%	0%	0%	0%	0%	0%	0%	0%	0%
Non - Violations	Jan-17	Feb-17	Mar-17	Apr-17	May-17	Jun-17	Jul-17	Aug-17	Sep-17	Oct-17	Nov-17	Dec-17
Emergency Vehicle Funeral/Parade	0	0	0	0	0	0	0	0	0	0	0	0
No Violation Occurred	0	0	0	0	0	0	0	0	0	0	0	0
	0	0	0	0	0	0	0	0	0	_	0	0
Officer Present Other (Non-Violation)	0	0	0	0	0	0	0	0	0	0	0	0
Rear Axle Activation	0	0	0	0	0	0	0	0	0	0	0	0
Right Turn - No Violation	0	0	0	0	0	0	0	0	0	0	0	0
Total	0	0	0	0	0	0	0	0	0	0	0	0
Uncontrollable Non-Issued Violations	Jan-17	Feb-17	Mar-17	Apr-17	May-17	Jun-17	Jul-17	Aug-17	Sep-17	Oct-17	Nov-17	Dec-17
Age Mismatch	0	0	0	0	0	0	0	0	0	0	0	0
Car Obstructed	0	0	0	0	0	0	0	0	0	0	0	0
DMV No Hit	0	0	0	0	0	0	0	0	0	0	0	0
Driver Obstructed	0	0	0	0	0	0	0	0	0	0	0	0
Framing of Car: Uncontrollable	0	0	0	0	0	0	0	0	0	0	0	0
Gender Match Failure	0	0	0	0	0	0	0	0	0	0	0	0
Glare on Plate	0	0	0	0	0	0	0	0	0	0	0	0
Glare on Windshield	0	0	0	0	0	0	0	0	0	0	0	0
Government Tag	0	0	0	0	0	0	0	0	0	0	0	0
Illegible Plate	0	0	0	0	0	0	0	0	0	0	0	0
Multiple Vehicles	0	0	0	0	0	0	0	0	0	0	0	0
No Plate	0	0	0	0	0	0	0	0	0	0	0	0
Other (Violation)	0	0	0	0	0	0	0	0	0	0	0	0
Out of State Plate	0	0	0	0	0	0	0	0	0	0	0	0
Plate Damaged	0	0	0	0	0	0	0	0	0	0	0	0
Plate Obstructed	0	0	0	0	0	0	0	0	0	0	0	0
Rejected by PD-Other	0	0	0	0	0	0	0	0	0	0	0	0
Vehicle Match Failure	0	0	0	0	0	0	0	0	0	0	0	0
Total	0	0	0	0	0 May 47	0	0	0	0	0	0	0
Controllable Non-Issued Violations	Jan-17	Feb-17	Mar-17	Apr-17	May-17	Jun-17	Jul-17	Aug-17	Sep-17	Oct-17	Nov-17	Dec-17
Clarity of Driver	0	0	0	0	0	0	0	0	0	0	0	0
Clarity of Plate Dark Interior	0	0	0	0	0	0	0	0	0	0	0	0
Data Error	0	0	0	0	0	0	0	0	0	0	0	0
Equipment Malfunction	0	0	0	0	0	0	0	0	0	0	0	0
Expired	0	0	0	0	0	0	0	0	0	0	0	0
Exposed	0	0	0	0	0	0	0	0	0	0	0	0
Framing of Car	0	0	0	0	0	0	0	0	0	0	0	0
Framing of Car Framing of Driver	0	0	0	0	0	0	0	0	0	0	0	0
Framing of Plate	0	0	0	0	0	0	0	0	0	0	0	0
Picture Bad	0	0	0	0	0	0	0	0	0	0	0	0
Total	0	0	0	0	0	0	0	0	0	0	0	0
ı olai	U	U	U	U	U	U	U	U	U	U	U	U



Approach Summary Report

Loc 2094: WB Geary Blvd. @ Franklin St.

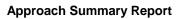
Events	Jan-17	Feb-17	Mar-17	Apr-17	May-17	Jun-17	Jul-17	Aug-17	Sep-17	Oct-17	Nov-17	Dec-17
Non-Violations	0	0	0	0	0	0	0	0	0	0	0	0
Violations	0	0	0	0	0	0	0	0	0	0	0	0
Total Events	0	0	0	0	0	0	0	0	0	0	0	0
Violations	Jan-17	Feb-17	Mar-17	Apr-17	May-17	Jun-17	Jul-17	Aug-17	Sep-17	Oct-17	Nov-17	Dec-17
Uncontrollable Non-Issued	0	0	0	0	0	0	0	0	0	0	0	0
Controllable Non-Issued	0	0	0	0	0	0	0	0	0	0	0	0
Citations	0	0	0	0	0	0	0	0	0	0	0	0
Daily Average Vehicle Passes	0	0	0	0	0	0	0	0	0	0	0	0
Average Violation Speed	0	0	0	0	0	0	0	0	0	0	0	0
Average Issued Speed	0	0	0	0	0	0	0	0	0	0	0	0
Average Violation Red Seconds	0.0	0.0	0.0	0.0	0.0	0.0	0.0	0.0	0.0	0.0	0.0	0.0
Average Issued Red Seconds	0.0	0.0	0.0	0.0	0.0	0.0	0.0	0.0	0.0	0.0	0.0	0.0
Ü												
Calendar Days	31	28	31	30	31	30	31	31	30	31	30	31
Daily Citation Yield	0	0	0	0	0	0	0	0	0	0	0	0
Citiation / Violation Issuance Rate	0%	0%	0%	0%	0%	0%	0%	0%	0%	0%	0%	0%
Controllable Issuance Rate	0%	0%	0%	0%	0%	0%	0%	0%	0%	0%	0%	0%
Non - Violations	Jan-17	Feb-17	Mar-17	Apr-17	May-17	Jun-17	Jul-17	Aug-17	Sep-17	Oct-17	Nov-17	Dec-17
Emergency Vehicle Funeral/Parade	0	0	0	0	0	0	0	0	0	0	0	0
No Violation Occurred	0	0	0	0	0	0	0	0	0	0	0	0
	0	0	0	0	0	0	0	0	0	_	0	0
Officer Present Other (Non-Violation)	0	0	0	0	0	0	0	0	0	0	0	0
Rear Axle Activation	0	0	0	0	0	0	0	0	0	0	0	0
Right Turn - No Violation	0	0	0	0	0	0	0	0	0	0	0	0
Total	0	0	0	0	0	0	0	0	0	0	0	0
Uncontrollable Non-Issued Violations	Jan-17	Feb-17	Mar-17	Apr-17	May-17	Jun-17	Jul-17	Aug-17	Sep-17	Oct-17	Nov-17	Dec-17
Age Mismatch	0	0	0	0	0	0	0	0	0	0	0	0
Car Obstructed	0	0	0	0	0	0	0	0	0	0	0	0
DMV No Hit	0	0	0	0	0	0	0	0	0	0	0	0
Driver Obstructed	0	0	0	0	0	0	0	0	0	0	0	0
Framing of Car: Uncontrollable	0	0	0	0	0	0	0	0	0	0	0	0
Gender Match Failure	0	0	0	0	0	0	0	0	0	0	0	0
Glare on Plate	0	0	0	0	0	0	0	0	0	0	0	0
Glare on Windshield	0	0	0	0	0	0	0	0	0	0	0	0
Government Tag	0	0	0	0	0	0	0	0	0	0	0	0
Illegible Plate	0	0	0	0	0	0	0	0	0	0	0	0
Multiple Vehicles	0	0	0	0	0	0	0	0	0	0	0	0
No Plate	0	0	0	0	0	0	0	0	0	0	0	0
Other (Violation)	0	0	0	0	0	0	0	0	0	0	0	0
Out of State Plate	0	0	0	0	0	0	0	0	0	0	0	0
Plate Damaged	0	0	0	0	0	0	0	0	0	0	0	0
Plate Obstructed	0	0	0	0	0	0	0	0	0	0	0	0
Rejected by PD-Other	0	0	0	0	0	0	0	0	0	0	0	0
Vehicle Match Failure	0	0	0	0	0	0	0	0	0	0	0	0
Total	0	0	0	0	0 May 47	0	0	0	0	0	0	0
Controllable Non-Issued Violations	Jan-17	Feb-17	Mar-17	Apr-17	May-17	Jun-17	Jul-17	Aug-17	Sep-17	Oct-17	Nov-17	Dec-17
Clarity of Driver	0	0	0	0	0	0	0	0	0	0	0	0
Clarity of Plate Dark Interior	0	0	0	0	0	0	0	0	0	0	0	0
Data Error	0	0	0	0	0	0	0	0	0	0	0	0
Equipment Malfunction	0	0	0	0	0	0	0	0	0	0	0	0
Expired	0	0	0	0	0	0	0	0	0	0	0	0
Exposed	0	0	0	0	0	0	0	0	0	0	0	0
Framing of Car	0	0	0	0	0	0	0	0	0	0	0	0
Framing of Car Framing of Driver	0	0	0	0	0	0	0	0	0	0	0	0
Framing of Plate	0	0	0	0	0	0	0	0	0	0	0	0
Picture Bad	0	0	0	0	0	0	0	0	0	0	0	0
Total	0	0	0	0	0	0	0	0	0	0	0	0
ı olai	U	U	U	U	U	U	U	U	U	U	U	U



Approach Summary Report

Loc 2104: WB Pine St. @ Polk St.

Events	Jan-17	Feb-17	Mar-17	Apr-17	May-17	Jun-17	Jul-17	Aug-17	Sep-17	Oct-17	Nov-17	Dec-17
Non-Violations	0	17	0	0	0	0	2	19	16	32	33	32
Violations	0	72	0	0	0	0	8	62	68	104	49	42
Total Events	0	89	0	0	0	0	10	81	84	136	82	74
Violations	Jan-17	Feb-17	Mar-17	Apr-17	May-17	Jun-17	Jul-17	Aug-17	Sep-17	Oct-17	Nov-17	Dec-17
Uncontrollable Non-Issued	0	0	0	0	0	0	3	29	25	49	8	23
Controllable Non-Issued	0	72	0	0	0	0	5	30	43	55	41	19
Citations	0	0	0	0	0	0	0	2	0	0	0	0
Daily Average Vehicle Passes	0	0	0	0	0	0	7,339	17,897	16,592	18,105	0	0
Average Violation Speed	0	0	0	0	0	0	0	0	0	0	0	0
Average Issued Speed	0	0	0	0	0	0	0	0	0	0	0	0
Average Violation Red Seconds	0.0	0.0	0.0	0.0	0.0	0.0	0.0	0.0	0.0	0.0	0.0	0.0
Average Issued Red Seconds	0.0	0.0	0.0	0.0	0.0	0.0	0.0	0.0	0.0	0.0	0.0	0.0
	24	20	24	20	24	20	24	24	20	24	20	24
Calendar Days Daily Citation Yield	31 0	28 0	31 0	30 0	31 0	30 0	31 0	31 0	30 0	31 0	30 0	31 0
Citiation / Violation Issuance Rate	0%	0%	0%	0%	0%	0%	0%	3%	0%	0%	0%	0%
Controllable Issuance Rate Non - Violations	0% Jan-17	0% Feb-17	0% Mar-17	0% Apr-17	0% May-17	0% Jun-17	0% Jul-17	6% Aug-17	0% Sep-17	0% Oct-17	0% Nov-17	0% Dec-17
Emergency Vehicle	0 Jan-17	4	0	0 Apr-17	0 Way-17	0 0	Jul-17 1	Aug-17 2	2	4	2	1 Dec-17
Funeral/Parade	0	0	0	0	0	0	0	0	0	0	0	0
No Violation Occurred	0	13	0	0	0	0	1	17	14	0	31	31
Officer Present	0	0	0	0	0	0	0	0	0	0	0	0
Other (Non-Violation)	0	0	0	0	0	0	0	0	0	28	0	0
Rear Axle Activation	0	0	0	0	0	0	0	0	0	0	0	0
Right Turn - No Violation	0	0	0	0	0	0	0	0	0	0	0	0
Total	0	17	0	0	0	0	2	19	16	32	33	32
Uncontrollable Non-Issued Violations	Jan-17	Feb-17	Mar-17	Apr-17	May-17	Jun-17	Jul-17	Aug-17	Sep-17	Oct-17	Nov-17	Dec-17
Age Mismatch	0	0	0	0	0	0	0	2	0	0	0	0
Car Obstructed	0	0	0	0	0	0	0	0	3	2	0	0
DMV No Hit	0	0	0	0	0	0	0	0	2	0	0	0
Driver Obstructed	0	0	0	0	0	0	0	0	0	1	0	1
Framing of Car: Uncontrollable	0	0	0	0	0	0	0	0	1	1	1	0
Gender Match Failure	0	0	0	0	0	0	0	1	0	0	0	0
Glare on Plate	0	0	0	0	0	0	0	0	0	0	0	0
Glare on Windshield	0	0	0	0	0	0	0	2	3	4	1	2
Government Tag	0	0	0	0	0	0	0	0	0	0	0	0
Illegible Plate	0	0	0	0	0	0	1	6	14	2	0	0
Multiple Vehicles	0	0	0	0	0	0	0	0	0	24	0	0
No Plate	0	0	_		_		_	9	2	_		40
Other (Violation)		U	0	0	0	0	2	,		0	5	19
` '	0	0	0	0	0	0	0	0	0	14	1	0
Out of State Plate	0	0	0	0	0	0	0	0	0	14	1 0	0
Out of State Plate Plate Damaged	0	0 0	0 0 0	0 0	0 0 0	0 0	0 0 0	0 1 0	0 0 0	14 1 0	1 0 0	0 1 0
Out of State Plate Plate Damaged Plate Obstructed	0 0 0	0 0 0 0	0 0 0 0	0 0 0 0	0 0 0 0	0 0 0 0	0 0 0 0	0 1 0 0	0 0 0	14 1 0 0	1 0 0 0	0 1 0 0
Out of State Plate Plate Damaged Plate Obstructed Rejected by PD-Other	0 0 0	0 0 0 0	0 0 0 0	0 0 0 0	0 0 0 0	0 0 0 0	0 0 0 0	0 1 0 0	0 0 0 0	14 1 0 0	1 0 0 0	0 1 0 0
Out of State Plate Plate Damaged Plate Obstructed Rejected by PD-Other Vehicle Match Failure	0 0 0 0	0 0 0 0 0	0 0 0 0 0	0 0 0 0 0	0 0 0 0 0	0 0 0 0 0	0 0 0 0 0	0 1 0 0 0	0 0 0 0 0	14 1 0 0 0	1 0 0 0 0	0 1 0 0 0
Out of State Plate Plate Damaged Plate Obstructed Rejected by PD-Other Vehicle Match Failure Total	0 0 0 0 0	0 0 0 0 0	0 0 0 0 0 0	0 0 0 0 0 0	0 0 0 0 0	0 0 0 0 0	0 0 0 0 0 0 0	0 1 0 0 0 0	0 0 0 0 0 0	14 1 0 0 0 0 0 49	1 0 0 0 0 0	0 1 0 0 0 0 0 23
Out of State Plate Plate Damaged Plate Obstructed Rejected by PD-Other Vehicle Match Failure Total Controllable Non-Issued Violations	0 0 0 0 0 0 0 0 Jan-17	0 0 0 0 0 0 0 0	0 0 0 0 0 0 0 0	0 0 0 0 0 0 0 0	0 0 0 0 0 0 0 0	0 0 0 0 0 0 0 0 0	0 0 0 0 0 0 0 3	0 1 0 0 0 0 0 21 Aug-17	0 0 0 0 0 0 25 Sep-17	14 1 0 0 0 0 0 49	1 0 0 0 0 0 0 8 Nov-17	0 1 0 0 0 0 0 23 Dec-17
Out of State Plate Plate Damaged Plate Obstructed Rejected by PD-Other Vehicle Match Failure Total Controllable Non-Issued Violations Clarity of Driver	0 0 0 0 0 0 0 0 Jan-17	0 0 0 0 0 0 0 0 0 0	0 0 0 0 0 0 0 0 0 Mar-17	0 0 0 0 0 0 0 0 0 0	0 0 0 0 0 0 0 0 0 0	0 0 0 0 0 0 0 0 0 0 Jun-17	0 0 0 0 0 0 0 3 Jul-17	0 1 0 0 0 0 0 21 Aug-17 6	0 0 0 0 0 0 25 Sep-17	14 1 0 0 0 0 0 49 Oct-17	1 0 0 0 0 0 0 8 Nov-17	0 1 0 0 0 0 0 23 Dec-17
Out of State Plate Plate Damaged Plate Obstructed Rejected by PD-Other Vehicle Match Failure Total Controllable Non-Issued Violations Clarity of Driver Clarity of Plate	0 0 0 0 0 0 0 0 Jan-17	0 0 0 0 0 0 0 0 0 0 0	0 0 0 0 0 0 0 0 0 Mar-17	0 0 0 0 0 0 0 0 0 0 0	0 0 0 0 0 0 0 0 0 May-17	0 0 0 0 0 0 0 0 0 0 Jun-17	0 0 0 0 0 0 3 Jul-17	0 1 0 0 0 0 0 21 Aug-17 6	0 0 0 0 0 0 25 Sep-17	14 1 0 0 0 0 0 49 Oct-17 17	1 0 0 0 0 0 0 8 Nov-17 5	0 1 0 0 0 0 0 23 Dec-17 5
Out of State Plate Plate Damaged Plate Obstructed Rejected by PD-Other Vehicle Match Failure Total Controllable Non-Issued Violations Clarity of Driver Clarity of Plate Dark Interior	0 0 0 0 0 0 0 0 0 0 0 0 0	0 0 0 0 0 0 0 0 0 0 0 0 0 0 0	0 0 0 0 0 0 0 0 0 0 0 0	0 0 0 0 0 0 0 0 0 0 0 0 0	0 0 0 0 0 0 0 0 0 0 0 0	0 0 0 0 0 0 0 0 0 0 0 0 0 0	0 0 0 0 0 0 3 Jul-17 3 0	0 1 0 0 0 0 21 Aug-17 6 0 5	0 0 0 0 0 0 25 Sep-17 12 0	14 1 0 0 0 0 49 Oct-17 17 0 35	1 0 0 0 0 0 0 8 Nov-17 5 0	0 1 0 0 0 0 0 23 Dec-17 5 0
Out of State Plate Plate Damaged Plate Obstructed Rejected by PD-Other Vehicle Match Failure Total Controllable Non-Issued Violations Clarity of Driver Clarity of Plate Dark Interior Data Error	0 0 0 0 0 0 0 Jan-17 0 0	0 0 0 0 0 0 0 0 0 0 0 0 0 10 0 0 10 0 1	0 0 0 0 0 0 0 0 0 0 0 0 0 0 0 0 0	0 0 0 0 0 0 0 0 0 Apr-17 0 0	0 0 0 0 0 0 0 0 0 0 0 0 0 0 0 0	0 0 0 0 0 0 0 0 0 0 0 0 0 0 0 0 0 0	0 0 0 0 0 0 3 Jul-17 3 0	0 1 0 0 0 0 21 Aug-17 6 0 5	0 0 0 0 0 0 25 Sep-17 12 0 23	14 1 0 0 0 0 49 Oct-17 17 0 35	1 0 0 0 0 0 8 Nov-17 5 0 26	0 1 0 0 0 0 23 Dec-17 5 0 8
Out of State Plate Plate Damaged Plate Obstructed Rejected by PD-Other Vehicle Match Failure Total Controllable Non-Issued Violations Clarity of Driver Clarity of Plate Dark Interior Data Error Equipment Malfunction	0 0 0 0 0 0 0 Jan-17 0 0 0	0 0 0 0 0 0 0 0 Feb-17 0 0 1 70	0 0 0 0 0 0 0 0 0 Mar-17 0 0 0	0 0 0 0 0 0 0 0 4pr-17 0 0 0	0 0 0 0 0 0 0 0 0 May-17 0 0 0	0 0 0 0 0 0 0 0 0 Jun-17 0 0 0	0 0 0 0 0 0 3 Jul-17 3 0 1	0 1 0 0 0 0 21 Aug-17 6 0 5	0 0 0 0 0 0 25 Sep-17 12 0 23 1	14 1 0 0 0 0 49 Oct-17 17 0 35 1	1 0 0 0 0 0 8 Nov-17 5 0 26 0	0 1 0 0 0 0 23 Dec-17 5 0 8 0
Out of State Plate Plate Damaged Plate Obstructed Rejected by PD-Other Vehicle Match Failure Total Controllable Non-Issued Violations Clarity of Driver Clarity of Plate Dark Interior Data Error Equipment Malfunction Expired	0 0 0 0 0 0 Jan-17 0 0 0	0 0 0 0 0 0 0 Feb-17 0 0 1 70	0 0 0 0 0 0 0 0 Mar-17 0 0 0	0 0 0 0 0 0 0 0 Apr-17 0 0 0	0 0 0 0 0 0 0 0 May-17 0 0 0	0 0 0 0 0 0 0 0 Jun-17 0 0 0	0 0 0 0 0 0 3 Jul-17 3 0 1 0	0 1 0 0 0 0 21 Aug-17 6 0 5 0	0 0 0 0 0 0 25 Sep-17 12 0 23 1	14 1 0 0 0 0 0 49 Oct-17 17 0 35 1	1 0 0 0 0 0 8 Nov-17 5 0 26 0	0 1 0 0 0 0 23 Dec-17 5 0 8 0
Out of State Plate Plate Damaged Plate Obstructed Rejected by PD-Other Vehicle Match Failure Total Controllable Non-Issued Violations Clarity of Driver Clarity of Plate Dark Interior Data Error Equipment Malfunction Expired Exposed	0 0 0 0 0 0 0 Jan-17 0 0 0 0	0 0 0 0 0 0 0 Feb-17 0 0 1 70 0	0 0 0 0 0 0 0 0 Mar-17 0 0 0 0	0 0 0 0 0 0 0 0 Apr-17 0 0 0 0	0 0 0 0 0 0 0 0 May-17 0 0 0 0	0 0 0 0 0 0 0 0 Jun-17 0 0 0 0	0 0 0 0 0 0 3 Jul-17 3 0 1 0 0	0 1 0 0 0 0 21 Aug-17 6 0 5 0	0 0 0 0 0 0 25 Sep-17 12 0 23 1 0	14 1 0 0 0 0 49 Oct-17 17 0 35 1 0 0	1 0 0 0 0 0 8 Nov-17 5 0 26 0 0	0 1 0 0 0 0 23 Dec-17 5 0 8 0 0
Out of State Plate Plate Damaged Plate Obstructed Rejected by PD-Other Vehicle Match Failure Total Controllable Non-Issued Violations Clarity of Driver Clarity of Plate Dark Interior Data Error Equipment Malfunction Expired Exposed Framing of Car	0 0 0 0 0 0 0 Jan-17 0 0 0 0 0	0 0 0 0 0 0 0 0 Feb-17 0 0 1 70 0	0 0 0 0 0 0 0 Mar-17 0 0 0 0	0 0 0 0 0 0 0 0 Apr-17 0 0 0 0	0 0 0 0 0 0 0 0 May-17 0 0 0 0 0	0 0 0 0 0 0 0 0 Jun-17 0 0 0 0	0 0 0 0 0 0 3 Jul-17 3 0 1 0 0	0 1 0 0 0 0 21 Aug-17 6 0 5 0 0	0 0 0 0 0 0 25 Sep-17 12 0 23 1 0 0	14 1 0 0 0 0 49 Oct-17 17 0 355 1 0 0 0	1 0 0 0 0 0 8 Nov-17 5 0 26 0 0	0 1 0 0 0 0 23 Dec-17 5 0 8 0 0
Out of State Plate Plate Damaged Plate Obstructed Rejected by PD-Other Vehicle Match Failure Total Controllable Non-Issued Violations Clarity of Driver Clarity of Plate Dark Interior Data Error Equipment Malfunction Expired Exposed Framing of Car Framing of Driver	0 0 0 0 0 0 0 Jan-17 0 0 0 0 0 0	0 0 0 0 0 0 0 Feb-17 0 0 1 70 0 0	0 0 0 0 0 0 0 0 Mar-17 0 0 0 0 0	0 0 0 0 0 0 0 0 Apr-17 0 0 0 0 0	0 0 0 0 0 0 0 0 0 0 0 0 0 0 0 0 0 0 0	0 0 0 0 0 0 0 0 Jun-17 0 0 0 0 0	0 0 0 0 0 0 3 Jul-17 3 0 1 0 0 0	0 1 0 0 0 0 21 Aug-17 6 0 5 0 0 0	0 0 0 0 0 0 25 Sep-17 12 0 23 1 0 0 3	14 1 0 0 0 0 49 Oct-17 17 0 35 1 0 0 0 0	1 0 0 0 0 0 8 Nov-17 5 0 26 0 0 0	0 1 0 0 0 0 23 Dec-17 5 0 8 0 0 0
Out of State Plate Plate Damaged Plate Obstructed Rejected by PD-Other Vehicle Match Failure Total Controllable Non-Issued Violations Clarity of Driver Clarity of Plate Dark Interior Data Error Equipment Malfunction Expired Exposed Framing of Car Framing of Plate	0 0 0 0 0 0 Jan-17 0 0 0 0 0 0	0 0 0 0 0 0 0 Feb-17 0 0 1 70 0 0 1 0	0 0 0 0 0 0 0 Mar-17 0 0 0 0 0 0	0 0 0 0 0 0 0 0 0 0 0 0 0 0 0 0 0 0 0	0 0 0 0 0 0 0 0 0 0 0 0 0 0 0 0 0 0 0	0 0 0 0 0 0 0 0 Jun-17 0 0 0 0 0 0	0 0 0 0 0 0 3 Jul-17 3 0 1 1 0 0 0	0 1 0 0 0 0 21 Aug-17 6 0 5 0 0 0 3	0 0 0 0 0 0 25 Sep-17 12 0 23 1 0 0 3 0	14 1 0 0 0 0 49 Oct-17 17 0 35 1 0 0 0	1 0 0 0 0 0 8 Nov-17 5 0 26 0 0 0 7	0 1 0 0 0 0 23 Dec-17 5 0 8 0 0 0 0 2
Out of State Plate Plate Damaged Plate Obstructed Rejected by PD-Other Vehicle Match Failure Total Controllable Non-Issued Violations Clarity of Driver Clarity of Plate Dark Interior Data Error Equipment Malfunction Expired Exposed Framing of Car Framing of Driver	0 0 0 0 0 0 0 Jan-17 0 0 0 0 0 0	0 0 0 0 0 0 0 Feb-17 0 0 1 70 0 0	0 0 0 0 0 0 0 0 Mar-17 0 0 0 0 0	0 0 0 0 0 0 0 0 Apr-17 0 0 0 0 0	0 0 0 0 0 0 0 0 0 0 0 0 0 0 0 0 0 0 0	0 0 0 0 0 0 0 0 Jun-17 0 0 0 0 0	0 0 0 0 0 0 3 Jul-17 3 0 1 0 0 0	0 1 0 0 0 0 21 Aug-17 6 0 5 0 0 0	0 0 0 0 0 0 25 Sep-17 12 0 23 1 0 0 3	14 1 0 0 0 0 49 Oct-17 17 0 35 1 0 0 0 0	1 0 0 0 0 0 8 Nov-17 5 0 26 0 0 0	0 1 0 0 0 0 23 Dec-17 5 0 8 0 0 0



Loc 2111: NB Mission St. @ 15th St.



Events	Jan-17	Feb-17	Mar-17	Apr-17	May-17	Jun-17	Jul-17	Aug-17	Sep-17	Oct-17	Nov-17	Dec-17
Non-Violations	0	0	0	0	0	0	10	21	18	6	4	4
Violations	0	0	0	0	0	0	11	3	27	17	14	8
Total Events	0	0	0	0	0	0	21	24	45	23	18	12
Violations	Jan-17	Feb-17	Mar-17	Apr-17	May-17	Jun-17	Jul-17	Aug-17	Sep-17	Oct-17	Nov-17	Dec-17
Uncontrollable Non-Issued	0	0	0	0	0	0	4	21	7	11	3	3
Controllable Non-Issued	0	0	0	0	0	0	5	3	20	6	11	5
Citations	0	0	0	0	0	0	2	0	0	0	0	0
Daily Average Vehicle Passes	0	0	0	0	0	0	1,058	2,897	3,142	27,109	0	0
Average Violation Speed	0	0	0	0	0	0	0	0	0	0	0	0
Average Issued Speed	0	0	0	0	0	0	0	0	0	0	0	0
Average Violation Red Seconds	0.0	0.0	0.0	0.0	0.0	0.0	0.0	0.0	0.0	0.0	0.0	0.0
Average Issued Red Seconds	0.0	0.0	0.0	0.0	0.0	0.0	0.0	0.0	0.0	0.0	0.0	0.0
Calendar Days	31	28	31	30	31	30	31	31	30	31	30	31
Daily Citation Yield	0	0	0	0	0	0	0	0	0	0	0	0
Citiation / Violation Issuance Rate	0%	0%	0%	0%	0%	0%	18%	0%	0%	0%	0%	0%
Controllable Issuance Rate	0%	0%	0%	0%	0%	0%	29%	0%	0%	0%	0%	0%
Non - Violations	Jan-17	Feb-17	Mar-17	Apr-17	May-17	Jun-17	Jul-17	Aug-17	Sep-17	Oct-17	Nov-17	Dec-17
Emergency Vehicle	0	0	0	0	0	0	0	1	3	4	1	0
Funeral/Parade	0	0	0	0	0	0	0	0	0	0	0	0
No Violation Occurred	0	0	0	0	0	0	10	20	14	2	3	4
Officer Present	0	0	0	0	0	0	0	0	0	0	0	0
Other (Non-Violation)	0	0	0	0	0	0	0	0	0	0	0	0
Rear Axle Activation	0	0	0	0	0	0	0	0	1	0	0	0
Right Turn - No Violation	0	0	0	0	0	0	0	0	0	0	0	0
Total	0	0	0	0	0	0	10	21	18	6	4	4
Uncontrollable Non-Issued Violations	Jan-17	Feb-17	Mar-17	Apr-17	May-17	Jun-17	Jul-17	Aug-17	Sep-17	Oct-17	Nov-17	Dec-17
Age Mismatch Car Obstructed	0	0	0	0	0	0	0 1	0	0	0	0	0
DMV No Hit	0	0	0	0	0	0	1	0	0	0	0	0
Driver Obstructed	0	0	0	0	0	0	0	0	0	0	0	0
Framing of Car: Uncontrollable	0	0	0	0	0	0	0	0	0	0	0	0
Gender Match Failure	0	0	0	0	0	0	0	0	0	0	0	0
Glare on Plate	0	0	0	0	0	0	0	0	0	0	0	0
Glare on Windshield	0	0	0	0	0	0	1	0	4	4	2	1
Government Tag	0	0	0	0	0	0	0	0	0	0	0	0
Illegible Plate		U	U	U								
Multiple Vehicles	0	0	0	0	0	0	0	0	1	0	0	0
	0				0	0	0	0	0	0		0
No Plate	_	0	0	0							0	
Other (Violation)	0 0	0 0 0 0	0 0 0 0	0 0 0 0	0 0	0 0 0	0 1 0	0 0 0	0 2 0	0 6 0	0 0 1 0	0 1 0
Other (Violation) Out of State Plate	0 0 0 0	0 0 0 0	0 0 0 0	0 0 0 0	0 0 0 0	0 0 0 0	0 1 0 0	0 0 0 0	0 2 0 0	0 6 0	0 0 1 0	0 1 0
Other (Violation) Out of State Plate Plate Damaged	0 0 0 0	0 0 0 0 0	0 0 0 0 0	0 0 0 0 0	0 0 0 0	0 0 0 0	0 1 0 0	0 0 0 0	0 2 0 0	0 6 0 1	0 0 1 0 0	0 1 0 1 0
Other (Violation) Out of State Plate Plate Damaged Plate Obstructed	0 0 0 0 0	0 0 0 0 0 0	0 0 0 0 0 0	0 0 0 0 0 0	0 0 0 0 0	0 0 0 0 0	0 1 0 0 0	0 0 0 0 0	0 2 0 0 0	0 6 0 1 0	0 0 1 0 0 0	0 1 0 1 0 0
Other (Violation) Out of State Plate Plate Damaged Plate Obstructed Rejected by PD-Other	0 0 0 0 0 0	0 0 0 0 0 0 0	0 0 0 0 0 0 0	0 0 0 0 0 0 0	0 0 0 0 0 0	0 0 0 0 0 0	0 1 0 0 0 0	0 0 0 0 0 0	0 2 0 0 0 0	0 6 0 1 0 0	0 0 1 0 0 0 0	0 1 0 1 0 0 0
Other (Violation) Out of State Plate Plate Damaged Plate Obstructed Rejected by PD-Other Vehicle Match Failure	0 0 0 0 0 0 0	0 0 0 0 0 0 0	0 0 0 0 0 0 0 0	0 0 0 0 0 0 0	0 0 0 0 0 0	0 0 0 0 0 0 0	0 1 0 0 0 0 0	0 0 0 0 0 0	0 2 0 0 0 0 0	0 6 0 1 0 0	0 0 1 0 0 0 0	0 1 0 1 0 0 0 0
Other (Violation) Out of State Plate Plate Damaged Plate Obstructed Rejected by PD-Other Vehicle Match Failure Total	0 0 0 0 0 0 0	0 0 0 0 0 0 0 0	0 0 0 0 0 0 0 0	0 0 0 0 0 0 0 0	0 0 0 0 0 0	0 0 0 0 0 0 0	0 1 0 0 0 0 0 0	0 0 0 0 0 0 0	0 2 0 0 0 0 0 0	0 6 0 1 0 0 0	0 0 1 0 0 0 0 0 0	0 1 0 1 0 0 0 0 0
Other (Violation) Out of State Plate Plate Damaged Plate Obstructed Rejected by PD-Other Vehicle Match Failure Total Controllable Non-Issued Violations	0 0 0 0 0 0 0 0 0 0 0 0	0 0 0 0 0 0 0 0 0 0 0 0 0	0 0 0 0 0 0 0 0 0 0 0 0 0	0 0 0 0 0 0 0 0 0 0 0 0	0 0 0 0 0 0 0 0 0 0	0 0 0 0 0 0 0 0 0 0 0	0 1 0 0 0 0 0 0 0 0 4	0 0 0 0 0 0 0 0 0 0 0	0 2 0 0 0 0 0 0 0 7	0 6 0 1 0 0 0 0 0 11	0 0 1 0 0 0 0 0 0 0 0 0 0	0 1 0 1 0 0 0 0
Other (Violation) Out of State Plate Plate Damaged Plate Obstructed Rejected by PD-Other Vehicle Match Failure Total Controllable Non-Issued Violations Clarity of Driver	0 0 0 0 0 0 0 0 0 0 0 0 0 0 0	0 0 0 0 0 0 0 0 0 0 0 0 0 0	0 0 0 0 0 0 0 0 0 0 0 0 0 0 0 0 0 0 0	0 0 0 0 0 0 0 0 0 0 0 0 0 0 0	0 0 0 0 0 0 0 0 0 0 0 0 0	0 0 0 0 0 0 0 0 0 0 0 0 0	0 1 0 0 0 0 0 0 0 0 0 4 Jul-17	0 0 0 0 0 0 0 0 0 0 0 0 0	0 2 0 0 0 0 0 0 0 0 7 Sep-17	0 6 0 1 0 0 0 0 0 11 Oct-17	0 0 1 0 0 0 0 0 0 0 0 3 Nov-17	0 1 0 1 0 0 0 0 0 0 3 Dec-17
Other (Violation) Out of State Plate Plate Damaged Plate Obstructed Rejected by PD-Other Vehicle Match Failure Total Controllable Non-Issued Violations Clarity of Driver Clarity of Plate	0 0 0 0 0 0 0 0 0 0 0 0 0 0 0 0	0 0 0 0 0 0 0 0 0 0 0 0 0 0 0	0 0 0 0 0 0 0 0 0 0 0 0 0 0 0 0 0 0	0 0 0 0 0 0 0 0 0 0 0 0 0 0 0 0 0	0 0 0 0 0 0 0 0 0 0 0 0 0 0	0 0 0 0 0 0 0 0 0 0 0 0 0 0 0	0 1 0 0 0 0 0 0 0 0 4 Jul-17	0 0 0 0 0 0 0 0 0 0 0 0 0 0 0	0 2 0 0 0 0 0 0 0 7 Sep-17 2	0 6 0 1 0 0 0 0 0 11 Oct-17	0 0 1 0 0 0 0 0 0 0 0 3 Nov-17	0 1 0 1 0 0 0 0 0 0 3 Dec-17
Other (Violation) Out of State Plate Plate Damaged Plate Obstructed Rejected by PD-Other Vehicle Match Failure Total Controllable Non-Issued Violations Clarity of Driver Clarity of Plate Dark Interior	0 0 0 0 0 0 0 0 0 0 0 0 0 0 0 0	0 0 0 0 0 0 0 0 0 0 0 0 0 0	0 0 0 0 0 0 0 0 0 0 0 0 0 0 0 0	0 0 0 0 0 0 0 0 0 0 0 0 0 0 0	0 0 0 0 0 0 0 0 0 0 0 0 0 0	0 0 0 0 0 0 0 0 0 0 0 0 0 0 0 0	0 1 0 0 0 0 0 0 0 0 4 Jul-17 0 0	0 0 0 0 0 0 0 0 0 0 0 0 0 0 0 0	0 2 0 0 0 0 0 0 0 7 Sep-17 2 0	0 6 0 1 0 0 0 0 0 11 Oct-17	0 0 1 0 0 0 0 0 0 0 0 3 Nov-17 0	0 1 0 1 0 0 0 0 0 0 3 Dec-17
Other (Violation) Out of State Plate Plate Damaged Plate Obstructed Rejected by PD-Other Vehicle Match Failure Total Controllable Non-Issued Violations Clarity of Driver Clarity of Plate	0 0 0 0 0 0 0 0 0 0 0 0 0 0 0 0	0 0 0 0 0 0 0 0 0 0 0 0 0 0 0	0 0 0 0 0 0 0 0 0 0 0 0 0 0 0 0 0 0	0 0 0 0 0 0 0 0 0 0 0 0 0 0 0 0 0	0 0 0 0 0 0 0 0 0 0 0 0 0 0	0 0 0 0 0 0 0 0 0 0 0 0 0 0 0	0 1 0 0 0 0 0 0 0 0 4 Jul-17	0 0 0 0 0 0 0 0 0 0 0 0 0 0 0	0 2 0 0 0 0 0 0 0 7 Sep-17 2	0 6 0 1 0 0 0 0 0 11 Oct-17	0 0 1 0 0 0 0 0 0 0 0 3 Nov-17	0 1 0 1 0 0 0 0 0 0 3 Dec-17
Other (Violation) Out of State Plate Plate Damaged Plate Obstructed Rejected by PD-Other Vehicle Match Failure Total Controllable Non-Issued Violations Clarity of Driver Clarity of Plate Dark Interior Data Error	0 0 0 0 0 0 0 0 0 0 0 0 0 0 0 0 0 0 0	0 0 0 0 0 0 0 0 0 0 0 0 0 0 0 0 0 0 0	0 0 0 0 0 0 0 0 0 0 0 0 0 0 0 0 0 0 0	0 0 0 0 0 0 0 0 0 0 0 0 0 0 0 0 0 0 0	0 0 0 0 0 0 0 0 0 0 0 0 0 0 0 0 0	0 0 0 0 0 0 0 0 0 0 0 0 0 0 0 0 0 0 0	0 1 0 0 0 0 0 0 0 0 4 Jul-17 0 0 3	0 0 0 0 0 0 0 0 0 0 0 0 0 0 0 0 0 0	0 2 0 0 0 0 0 0 7 Sep-17 2 0	0 6 0 1 0 0 0 0 0 11 Oct-17 1 0 5	0 0 1 0 0 0 0 0 0 0 0 0 0 0 0 0 0 0 0 0	0 1 0 1 0 0 0 0 0 3 Dec-17 1 0
Other (Violation) Out of State Plate Plate Damaged Plate Obstructed Rejected by PD-Other Vehicle Match Failure Total Controllable Non-Issued Violations Clarity of Driver Clarity of Plate Dark Interior Data Error Equipment Malfunction	0 0 0 0 0 0 0 0 0 0 0 0 0 0 0 0 0 0 0	0 0 0 0 0 0 0 0 0 0 0 0 0 0 0 0 0 0 0	0 0 0 0 0 0 0 0 0 0 0 0 0 0 0 0 0 0 0	0 0 0 0 0 0 0 0 0 0 0 0 0 0 0 0 0 0 0	0 0 0 0 0 0 0 0 0 0 0 0 0 0 0 0 0 0 0	0 0 0 0 0 0 0 0 0 0 0 0 0 0 0 0 0 0 0	0 1 0 0 0 0 0 0 0 0 4 Jul-17 0 0 3 0	0 0 0 0 0 0 0 0 0 0 0 0 0 0 0 0 0 0 0	0 2 0 0 0 0 0 0 7 Sep-17 2 0 15	0 6 0 1 0 0 0 0 0 11 Oct-17 1 0 5	0 0 1 0 0 0 0 0 0 0 0 0 0 0 0 0 0 0 0 0	0 1 0 1 0 0 0 0 0 0 3 Dec-17 1 0 4
Other (Violation) Out of State Plate Plate Damaged Plate Obstructed Rejected by PD-Other Vehicle Match Failure Total Controllable Non-Issued Violations Clarity of Driver Clarity of Plate Dark Interior Data Error Equipment Malfunction Expired	0 0 0 0 0 0 0 0 0 0 0 0 0 0 0 0 0 0 0	0 0 0 0 0 0 0 0 0 0 0 0 0 0 0 0 0 0 0	0 0 0 0 0 0 0 0 0 0 0 0 0 0 0 0 0 0 0	0 0 0 0 0 0 0 0 0 0 0 0 0 0 0 0 0 0 0	0 0 0 0 0 0 0 0 0 0 0 0 0 0 0 0 0 0 0	0 0 0 0 0 0 0 0 0 0 0 0 0 0 0 0 0 0 0	0 1 0 0 0 0 0 0 0 0 4 Jul-17 0 0 3 0	0 0 0 0 0 0 0 0 0 0 0 0 0 0 0 0 0 0 0	0 2 0 0 0 0 0 0 7 Sep-17 2 0 15 0	0 6 0 1 0 0 0 0 0 11 Oct-17 1 0 5 0	0 0 1 0 0 0 0 0 0 0 0 3 Nov-17 0 0 0	0 1 0 1 0 0 0 0 0 3 Dec-17 1 0 4 0
Other (Violation) Out of State Plate Plate Damaged Plate Obstructed Rejected by PD-Other Vehicle Match Failure Total Controllable Non-Issued Violations Clarity of Driver Clarity of Plate Dark Interior Data Error Equipment Malfunction Expired Exposed	0 0 0 0 0 0 0 0 0 Jan-17 0 0 0 0	0 0 0 0 0 0 0 0 0 0 0 0 0 0 0 0 0 0 0	0 0 0 0 0 0 0 0 0 0 0 0 0 0 0 0 0 0 0	0 0 0 0 0 0 0 0 0 0 0 0 0 0 0 0 0 0 0	0 0 0 0 0 0 0 0 0 0 0 0 0 0 0 0 0 0 0	0 0 0 0 0 0 0 0 0 0 Jun-17 0 0 0	0 1 0 0 0 0 0 0 0 4 Jul-17 0 0 3 0 0	0 0 0 0 0 0 0 0 0 0 0 0 0 0 0 0 0 0 0	0 2 0 0 0 0 0 7 Sep-17 2 0 15 0	0 6 0 1 0 0 0 0 0 11 Oct-17 1 0 5 0	0 0 0 1 0 0 0 0 0 0 0 0 0 0 0 0 0 0 0 0	0 1 0 1 0 0 0 0 0 3 Dec-17 1 0 4 0 0
Other (Violation) Out of State Plate Plate Damaged Plate Obstructed Rejected by PD-Other Vehicle Match Failure Total Controllable Non-Issued Violations Clarity of Driver Clarity of Plate Dark Interior Data Error Equipment Malfunction Expired Exposed Framing of Car	0 0 0 0 0 0 0 0 0 Jan-17 0 0 0 0	0 0 0 0 0 0 0 0 0 0 0 0 0 0 0 0 0 0 0	0 0 0 0 0 0 0 0 0 0 0 0 0 0 0 0 0 0 0	0 0 0 0 0 0 0 0 0 0 0 0 0 0 0 0 0 0 0	0 0 0 0 0 0 0 0 0 0 0 0 0 0 0 0 0 0 0	0 0 0 0 0 0 0 0 0 Jun-17 0 0 0 0	0 1 0 0 0 0 0 0 4 Jul-17 0 0 3 0 0	0 0 0 0 0 0 0 0 0 0 Aug-17 0 0 0 0	0 2 0 0 0 0 0 7 Sep-17 2 0 15 0 0	0 6 0 1 0 0 0 0 11 Oct-17 1 0 5 0 0	0 0 0 1 0 0 0 0 0 0 0 0 0 0 0 0 0 0 0 0	0 1 0 1 0 0 0 0 0 3 Dec-17 1 0 4 0 0
Other (Violation) Out of State Plate Plate Damaged Plate Obstructed Rejected by PD-Other Vehicle Match Failure Total Controllable Non-Issued Violations Clarity of Driver Clarity of Plate Dark Interior Data Error Equipment Malfunction Expired Exposed Framing of Car Framing of Driver	0 0 0 0 0 0 0 0 0 0 Jan-17 0 0 0 0 0	0 0 0 0 0 0 0 0 0 0 0 0 0 0 0 0 0 0 0	0 0 0 0 0 0 0 0 0 0 0 0 0 0 0 0 0 0 0	0 0 0 0 0 0 0 0 0 0 0 0 0 0 0 0 0 0 0	0 0 0 0 0 0 0 0 0 0 0 0 0 0 0 0 0 0 0	0 0 0 0 0 0 0 0 0 Jun-17 0 0 0 0 0	0 1 0 0 0 0 0 0 0 4 Jul-17 0 0 0 0 0 0 0 0 0 0 0 0 0 0 0 0 0 0 0	0 0 0 0 0 0 0 0 0 0 0 0 0 0 0 0 0 0 0	0 2 0 0 0 0 0 0 7 Sep-17 2 0 15 0 0	0 6 0 1 0 0 0 0 11 Oct-17 1 0 5 0 0	0 0 0 1 0 0 0 0 0 0 0 0 0 0 0 0 0 0 0 0	0 1 0 1 0 0 0 0 0 3 Dec-17 1 0 4 0 0 0



Approach Summary Report

Loc 2112: SB Mission St. @ 15th St.

Events	Jan-17	Feb-17	Mar-17	Apr-17	May-17	Jun-17	Jul-17	Aug-17	Sep-17	Oct-17	Nov-17	Dec-17
Non-Violations	0	0	0	0	0	0	0	0	0	0	0	0
Violations	0	0	0	0	0	0	0	0	2	0	0	0
Total Events	0	0	0	0	0	0	0	0	2	0	0	0
Violations	Jan-17	Feb-17	Mar-17	Apr-17	May-17	Jun-17	Jul-17	Aug-17	Sep-17	Oct-17	Nov-17	Dec-17
Uncontrollable Non-Issued	0	0	0	0	0	0	0	0	1	0	0	0
Controllable Non-Issued	0	0	0	0	0	0	0	0	1	0	0	0
Citations	0	0	0	0	0	0	0	0	0	0	0	0
Daily Average Vehicle Passes	0	0	0	0	0	0	0	0	0	0	0	0
Average Violation Speed	0	0	0	0	0	0	0	0	0	0	0	0
Average Issued Speed	0	0	0	0	0	0	0	0	0	0	0	0
Average Violation Red Seconds	0.0	0.0	0.0	0.0	0.0	0.0	0.0	0.0	0.0	0.0	0.0	0.0
Average Issued Red Seconds	0.0	0.0	0.0	0.0	0.0	0.0	0.0	0.0	0.0	0.0	0.0	0.0
Ü												
Calendar Days	31	28	31	30	31	30	31	31	30	31	30	31
Daily Citation Yield	0	0	0	0	0	0	0	0	0	0	0	0
Citiation / Violation Issuance Rate	0%	0%	0%	0%	0%	0%	0%	0%	0%	0%	0%	0%
Controllable Issuance Rate	0%	0%	0%	0%	0%	0%	0%	0%	0%	0%	0%	0%
Non - Violations	Jan-17	Feb-17	Mar-17	Apr-17	May-17	Jun-17	Jul-17	Aug-17	Sep-17	Oct-17	Nov-17	Dec-17
Emergency Vehicle	0	0	0	0	0	0	0	0	0	0	0	0
Funeral/Parade	0	0	0	0	0	0	0	0	0	0	0	0
No Violation Occurred	0	0	0	0	0	0	0	0	0	0	0	0
Officer Present Other (Non-Violation)	0	0	0	0	0	0	0	0	0	0	0	0
,	0	0	0	0	0	0	0	0	0	0	0	0
Rear Axle Activation Right Turn - No Violation	0	0	0	0	0	0	0	0	0	0	0	0
Total	0	0	0	0	0	0	0	0	0	0	0	0
Uncontrollable Non-Issued Violations	Jan-17	Feb-17	Mar-17	Apr-17	May-17	Jun-17	Jul-17	Aug-17	Sep-17	Oct-17	Nov-17	Dec-17
Age Mismatch	0	0	0	0	0	0	0	0	0 0	0	0	0
Car Obstructed	0	0	0	0	0	0	0	0	0	0	0	0
DMV No Hit	0	0	0	0	0	0	0	0	0	0	0	0
Driver Obstructed	0	0	0	0	0	0	0	0	1	0	0	0
Framing of Car: Uncontrollable	0	0	0	0	0	0	0	0	0	0	0	0
Gender Match Failure	0	0	0	0	0	0	0	0	0	0	0	0
Glare on Plate	0	0	0	0	0	0	0	0	0	0	0	0
Glare on Windshield	0	0	0	0	0	0	0	0	0	0	0	0
Government Tag	0	0	0	0	0	0	0	0	0	0	0	0
Illegible Plate	0	0	0	0	0	0	0	0	0	0	0	0
Multiple Vehicles	0	0	0	0	0	0	0	0	0	0	0	0
No Plate	0	0	0	0	0	0	0	0	0	0	0	0
Other (Violation)	0	0	0	0	0	0	0	0	0	0	0	0
Out of State Plate	0	0	0	0	0	0	0	0	0	0	0	0
Plate Damaged	0	0	0	0	0	0	0	0	0	0	0	0
Plate Obstructed	0	0	0	0	0	0	0	0	0	0	0	0
Rejected by PD-Other	0	0	0	0	0	0	0	0	0	0	0	0
Vehicle Match Failure	0	0	0	0	0	0	0	0	0	0	0	0
Total	0	0	0	0	0	0	0	0	1	0	0	0
Controllable Non-Issued Violations	Jan-17	Feb-17	Mar-17	Apr-17	May-17	Jun-17	Jul-17	Aug-17	Sep-17	Oct-17	Nov-17	Dec-17
Clarity of Driver	0	0	0	0	0	0	0	0	0	0	0	0
Clarity of Plate	0	0	0	0	0	0	0	0	0	0	0	0
Dark Interior	0	0	0	0	0	0	0	0	0	0	0	0
Data Error	0	0	0	0	0	0	0	0	1	0	0	0
Equipment Malfunction	0	0	0	0	0	0	0	0	0	0	0	0
Expired	0	0	0	0	0	0	0	0	0	0	0	0
Exposed	0	0	0	0	0	0	0	0	0	0	0	0
Framing of Car	0	0	0	0	0	0	0	0	0	0	0	0
Framing of Driver	0	0	0	0	0	0	0	0	0	0	0	0
Framing of Plate	0	0	0	0	0	0	0	0	0	0	0	0
Picture Bad	0	0	0	0	0	0	0	0	0	0	0	0
Total	0	0	0	0	0	0	0	0	1	0	0	0

xerox 🔊

City of San Francisco

Approach Summary Report

Loc 2122: SB Polk St. @ Hayes St.

Events	Jan-17	Feb-17	Mar-17	Apr-17	May-17	Jun-17	Jul-17	Aug-17	Sep-17	Oct-17	Nov-17	Dec-17
Non-Violations	0	0	0	0 0	0	0	0	23	0	47	18	11
Violations	0	0	0	0	0	0	0	75	2	49	82	16
Total Events	0	0	0	0	0	0	0	98	2	96	100	27
Violations	Jan-17	Feb-17	Mar-17	Apr-17	May-17	Jun-17	Jul-17	90 Aug-17		Oct-17	Nov-17	Dec-17
Uncontrollable Non-Issued	0 0	0	0	Apr-17	0	0 0	0 0	11	Sep-17 1	43	76	13
Controllable Non-Issued	0	0	0	0	0	0	0	64	1	6	6	3
Citations	0	0	0	0	0	0	0	0	0	0	0	0
Citations	U	U	U	U	U	U	U	U	U	U	U	U
Daily Average Vehicle Passes	0	0	0	0	0	0	0	9,894	11,501	10,986	0	0
Average Violation Speed	0	0	0	0	0	0	0	0	0	0	0	0
Average Issued Speed	0	0	0	0	0	0	0	0	0	0	0	0
Average Violation Red Seconds	0.0	0.0	0.0	0.0	0.0	0.0	0.0	0.0	0.0	0.0	0.0	0.0
Average Issued Red Seconds	0.0	0.0	0.0	0.0	0.0	0.0	0.0	0.0	0.0	0.0	0.0	0.0
Calendar Days	31	28	31	30	31	30	31	31	30	31	30	31
Daily Citation Yield	0	0	0	0	0	0	0	0	0	0	0	0
Citiation / Violation Issuance Rate	0%	0%	0%	0%	0%	0%	0%	0%	0%	0%	0%	0%
Controllable Issuance Rate	0%	0%	0%	0%	0%	0%	0%	0%	0%	0%	0%	0%
Non - Violations	Jan-17	Feb-17	Mar-17	Apr-17	May-17	Jun-17	Jul-17	Aug-17	Sep-17	Oct-17	Nov-17	Dec-17
Emergency Vehicle	0	0	0	0	0	0	0	13	0	9	5	3
Funeral/Parade	0	0	0	0	0	0	0	0	0	0	0	0
No Violation Occurred	0	0	0	0	0	0	0	10	0	38	12	8
Officer Present	0	0	0	0	0	0	0	0	0	0	0	0
Other (Non-Violation)	0	0	0	0	0	0	0	0	0	0	0	0
Rear Axle Activation	0	0	0	0	0	0	0	0	0	0	1	0
Right Turn - No Violation	0	0	0	0	0	0	0	0	0	0	0	0
Total	0	0	0	0	0	0	0	23	0	47	18	11
Uncontrollable Non-Issued Violations	Jan-17	Feb-17	Mar-17	Apr-17	May-17	Jun-17	Jul-17	Aug-17	Sep-17	Oct-17	Nov-17	Dec-17
Age Mismatch	0	0	0	0	0	0	0	0	0	0	0	0
Car Obstructed	0	0	0	0	0	0	0	0	0	0	0	0
DMV No Hit	0	0	0	0	0	0	0	5	0	0	0	0
Driver Obstructed	0	0	0	0	0	0	0	1	1	1	0	0
Framing of Car: Uncontrollable	0	0	0	0	0	0	0	0	0	0	0	0
Gender Match Failure	0	0	0	0	0	0	0	0	0	0	0	0
Glare on Plate	0	0	0	0	0	0	0	0	0	1	0	0
Glare on Windshield	0	0	0	0	0	0	0	2	0	3	11	6
Government Tag	0	0	0	0	0	0	0	0	0	0	0	0
Illegible Plate	0	0	0	0	0	0	0	2	0	5	2	0
Multiple Vehicles	0	0	0	0	0	0	0	0	0	0	1	0
No Plate	0	0	0	0	0	0	0	1	0	33	44	7
Other (Violation)	0	0	0	0	0	0	0	0	0	0	17	0
Out of State Plate	0	0	0	0	0	0	0	0	0	0	1	0
Plate Damaged	0	0	0	0	0	0	0	0	0	0	0	0
Plate Obstructed	0	0	0	0	0	0	0	0	0	0	0	0
Rejected by PD-Other	0	0	0	0	0	0	0	0	0	0	0	0
Vehicle Match Failure	0	0	0	0	0	0	0	0	0	0	0	0
Total	0	0	0	0	0	0	0	11	1	43	76	13
Controllable Non-Issued Violations	Jan-17	Feb-17	Mar-17	Apr-17	May-17	Jun-17	Jul-17	Aug-17	Sep-17	Oct-17	Nov-17	Dec-17
Clarity of Driver	0	0	0	0	0	0	0	0	0	4	2	1
Clarity of Plate	0	0	0	0	0	0	0	0	0	0	0	0
Dark Interior	0	0	0	0	0	0	0	0	0	1	2	1
Data Error	0	0	0	0	0	0	0	62	1	1	0	0
Equipment Malfunction	0	0	0	0	0	0	0	2	0	0	0	0
Expired	0	0	0	0	0	0	0	0	0	0	2	0
Exposed	0	0	0	0	0	0	0	0	0	0	0	0
Framing of Car	0	0	0	0	0	0	0	0	0	0	0	0
Framing of Driver	0	0	0	0	0	0	0	0	0	0	0	0
Framing of Plate	0	0	0	0	0	0	0	0	0	0	0	0
Picture Bad	0	0	0	0	0	0	0	0	0	0	0	1
Total	0	0	0	0	0	0	0	64	1	6	6	3
■					_	_				_		-



Approach Summary Report

Loc 2124: WB Hayes St. @ Polk St.

Events	Jan-17	Feb-17	Mar-17	Apr-17	May-17	Jun-17	Jul-17	Aug-17	Sep-17	Oct-17	Nov-17	Dec-17
Non-Violations	0	0	0	0	0	0	0	0	0	0	0	0
Violations	0	0	0	0	0	0	0	0	0	0	0	0
Total Events	0	0	0	0	0	0	0	0	0	0	0	0
Violations	Jan-17	Feb-17	Mar-17	Apr-17	May-17	Jun-17	Jul-17	Aug-17	Sep-17	Oct-17	Nov-17	Dec-17
Uncontrollable Non-Issued	0	0	0	0	0	0	0	0	0	0	0	0
Controllable Non-Issued	0	0	0	0	0	0	0	0	0	0	0	0
Citations	0	0	0	0	0	0	0	0	0	0	0	0
Daily Average Vehicle Passes	0	0	0	0	0	0	0	0	0	0	0	0
Average Violation Speed	0	0	0	0	0	0	0	0	0	0	0	0
Average Issued Speed	0	0	0	0	0	0	0	0	0	0	0	0
Average Violation Red Seconds	0.0	0.0	0.0	0.0	0.0	0.0	0.0	0.0	0.0	0.0	0.0	0.0
Average Issued Red Seconds	0.0	0.0	0.0	0.0	0.0	0.0	0.0	0.0	0.0	0.0	0.0	0.0
Ü												
Calendar Days	31	28	31	30	31	30	31	31	30	31	30	31
Daily Citation Yield	0	0	0	0	0	0	0	0	0	0	0	0
Citiation / Violation Issuance Rate	0%	0%	0%	0%	0%	0%	0%	0%	0%	0%	0%	0%
Controllable Issuance Rate	0%	0%	0%	0%	0%	0%	0%	0%	0%	0%	0%	0%
Non - Violations	Jan-17	Feb-17	Mar-17	Apr-17	May-17	Jun-17	Jul-17	Aug-17	Sep-17	Oct-17	Nov-17	Dec-17
Emergency Vehicle Funeral/Parade	0	0	0	0	0	0	0	0	0	0	0	0
No Violation Occurred	0	0	0	0	0	0	0	0	0	0	0	0
	0	0	0	0	0	0	0	0	0	_	0	0
Officer Present Other (Non-Violation)	0	0	0	0	0	0	0	0	0	0	0	0
Rear Axle Activation	0	0	0	0	0	0	0	0	0	0	0	0
Right Turn - No Violation	0	0	0	0	0	0	0	0	0	0	0	0
Total	0	0	0	0	0	0	0	0	0	0	0	0
Uncontrollable Non-Issued Violations	Jan-17	Feb-17	Mar-17	Apr-17	May-17	Jun-17	Jul-17	Aug-17	Sep-17	Oct-17	Nov-17	Dec-17
Age Mismatch	0	0	0	0	0	0	0	0	0	0	0	0
Car Obstructed	0	0	0	0	0	0	0	0	0	0	0	0
DMV No Hit	0	0	0	0	0	0	0	0	0	0	0	0
Driver Obstructed	0	0	0	0	0	0	0	0	0	0	0	0
Framing of Car: Uncontrollable	0	0	0	0	0	0	0	0	0	0	0	0
Gender Match Failure	0	0	0	0	0	0	0	0	0	0	0	0
Glare on Plate	0	0	0	0	0	0	0	0	0	0	0	0
Glare on Windshield	0	0	0	0	0	0	0	0	0	0	0	0
Government Tag	0	0	0	0	0	0	0	0	0	0	0	0
Illegible Plate	0	0	0	0	0	0	0	0	0	0	0	0
Multiple Vehicles	0	0	0	0	0	0	0	0	0	0	0	0
No Plate	0	0	0	0	0	0	0	0	0	0	0	0
Other (Violation)	0	0	0	0	0	0	0	0	0	0	0	0
Out of State Plate	0	0	0	0	0	0	0	0	0	0	0	0
Plate Damaged	0	0	0	0	0	0	0	0	0	0	0	0
Plate Obstructed	0	0	0	0	0	0	0	0	0	0	0	0
Rejected by PD-Other	0	0	0	0	0	0	0	0	0	0	0	0
Vehicle Match Failure	0	0	0	0	0	0	0	0	0	0	0	0
Total	0	0	0	0	0 May 47	0	0	0	0	0	0	0
Controllable Non-Issued Violations	Jan-17	Feb-17	Mar-17	Apr-17	May-17	Jun-17	Jul-17	Aug-17	Sep-17	Oct-17	Nov-17	Dec-17
Clarity of Driver	0	0	0	0	0	0	0	0	0	0	0	0
Clarity of Plate Dark Interior	0	0	0	0	0	0	0	0	0	0	0	0
Data Error	0	0	0	0	0	0	0	0	0	0	0	0
Equipment Malfunction	0	0	0	0	0	0	0	0	0	0	0	0
Expired	0	0	0	0	0	0	0	0	0	0	0	0
Exposed	0	0	0	0	0	0	0	0	0	0	0	0
Framing of Car	0	0	0	0	0	0	0	0	0	0	0	0
Framing of Car Framing of Driver	0	0	0	0	0	0	0	0	0	0	0	0
Framing of Plate	0	0	0	0	0	0	0	0	0	0	0	0
Picture Bad	0	0	0	0	0	0	0	0	0	0	0	0
Total	0	0	0	0	0	0	0	0	0	0	0	0
ı olai	U	U	U	U	U	U	U	U	U	U	U	U



Approach Summary Report

Loc 2131: NB 5th St. @ Mission St.

Events	Jan-17	Feb-17	Mar-17	Apr-17	May-17	Jun-17	Jul-17	Aug-17	Sep-17	Oct-17	Nov-17	Dec-17
Non-Violations	0	0	0	35	48	51	3	8	22	31	29	17
Violations	0	0	0	8	16	24	3	10	14	6	7	7
Total Events	0	0	0	43	64	75	6	18	36	37	36	24
Violations	Jan-17	Feb-17	Mar-17	Apr-17	May-17	Jun-17	Jul-17	Aug-17	Sep-17	Oct-17	Nov-17	Dec-17
Uncontrollable Non-Issued	0	0	0	6	8	14	2	5	7	5	6	5
Controllable Non-Issued	0	0	0	2	7	6	0	5	6	1	1	2
Citations	0	0	0	0	1	4	1	0	1	0	0	0
Daily Average Vehicle Passes	0	0	0	8,173	8,942	5,516	1,184	6,784	5,947	7,787	0	0
Average Violation Speed	0	0	0	0,173	0,942	0	0	0,764	0	0	0	0
Average Violation Speed Average Issued Speed	0	0	0	0	0	0	0	0	0	0	0	0
Average Violation Red Seconds	0.0	0.0	0.0	0.0	0.0	0.0	0.0	0.0	0.0	0.0	0.0	0.0
Average Violation Red Seconds	0.0	0.0	0.0	0.0	0.0	0.0	0.0	0.0	0.0	0.0	0.0	0.0
						•				•		
Calendar Days	31	28	31	30	31	30	31	31	30	31	30	31
Daily Citation Yield Citiation / Violation Issuance Rate	0	0	0	0	0 6%	0	33%	0	0	0	0	0
	0%	0%	0%			17%		0%	7%	0%	0%	0%
Controllable Issuance Rate	0%	0%	0%	0%	56%	40%	100%	0%	14%	0%	0%	0%
Non - Violations Emergency Vehicle	Jan-17	Feb-17	Mar-17	Apr-17	May-17	Jun-17	Jul-17	Aug-17	Sep-17	Oct-17	Nov-17	Dec-17
Funeral/Parade	0	0	0	20 0	36 0	30	0	7	14 0	21 0	16 0	8
No Violation Occurred	0	0	0	14	12	0	1	1	8	10	13	9
Officer Present	0	0	0	0	0	0	0	0	0	0	0	0
Other (Non-Violation)	0	0	0	0	0	19	0	0	0	0	0	0
Rear Axle Activation	0	0	0	1	0	2	0	0	0	0	0	0
Right Turn - No Violation	0	0	0	0	0	0	0	0	0	0	0	0
Total	0	0	0	35	48	51	3	8	22	31	29	17
Uncontrollable Non-Issued Violations	Jan-17	Feb-17	Mar-17	Apr-17	May-17	Jun-17	Jul-17	Aug-17	Sep-17	Oct-17	Nov-17	Dec-17
Age Mismatch	0	0	0	0	0	0	0	0	0	0	0	0
Car Obstructed	0	0	0	1	2	5	1	0	0	2	0	0
DMV No Hit	0	0	0	0	1	1	0	1	0	0	0	1
Driver Obstructed	0	0	0	0	0	0	0	0	0	0	0	0
Framing of Car: Uncontrollable	0	0	0	2	1	0	0	1	0	0	0	0
Gender Match Failure	0	0	0	0	0	1	0	0	0	0	0	0
Glare on Plate	0	0	0	0	0	0	0	0	0	0	0	0
Glare on Windshield	0	0	0	2	1	2	1	0	3	0	1	1
Government Tag	0	0	0	0	0	1	0	0	0	0	0	0
Illegible Plate	0	0	0	0	0	0	0	0	0	1	0	0
Multiple Vehicles	0	0	0	0	0	0	0	0	0	0	0	0
No Plate	0	0	0	1	1	2	0	1	2	1	4	3
Other (Violation)	0	0	0	0	0	0	0	1	1	1	1	0
Out of State Plate	0	0	0	0	2	1	0	0	0	0	0	0
Plate Damaged	0	0	0	0	0	0	0	0	1	0	0	0
Plate Obstructed	0	0	0	0	0	0	0	0	0	0	0	0
Rejected by PD-Other	0	0	0	0	0	1	0	0	0	0	0	0
Vehicle Match Failure	0	0	0	0	0	0	0	0	0	0	0	0
Total	0	0	0	6	8	14	2	4	7	5	6	5
Controllable Non-Issued Violations	Jan-17	Feb-17	Mar-17	Apr-17	May-17	Jun-17	Jul-17	Aug-17	Sep-17	Oct-17	Nov-17	Dec-17
Clarity of Driver	0	0	0	0	3	2	0	1	4	1	0	0
Clarity of Plate	0	0	0	0	0	0	0	0	0	0	0	0
Dark Interior	0	0	0	2	1	0	0	1	1	0	1	0
Data Error	0	0	0	0	0	0	0	0	0	0	0	0
Equipment Malfunction	0	0	0	0	0	0	0	0	0	0	0	0
Expered	0	0	0	0	1	1	0	1	0	0	0	0
Exposed Framing of Car	0	0	0	0	0	0	0	0	0	0	0	0
Framing of Car Framing of Driver	0	0	0	0	0	0	0	0	0	0	0	0
Framing of Driver Framing of Plate	0	0	0	0	0	0	0	0	0	0	0	0
Picture Bad	0	0	0	0	1	2	0	2	1	0	0	2
Total	0	0	0	2	7	6	0	5	6	1	1	2
10141		J	U				U	J	U	<u> </u>		



Approach Summary Report

Loc 2132: SB 5th St. @ Mission St.

Events	Jan-17	Feb-17	Mar-17	Apr-17	May-17	Jun-17	Jul-17	Aug-17	Sep-17	Oct-17	Nov-17	Dec-17
Non-Violations	67	37	52	36	49	33	34	31	43	42	49	52
Violations	63	126	66	21	125	170	166	184	128	240	207	166
Total Events	130	163	118	57	174	203	200	215	171	282	256	218
Violations	Jan-17	Feb-17	Mar-17	Apr-17	May-17	Jun-17	Jul-17	Aug-17	Sep-17	Oct-17	Nov-17	Dec-17
Uncontrollable Non-Issued	25	35	42	13	66	103	98	100	83	180	121	93
Controllable Non-Issued	29	91	24	8	49	60	56	58	37	57	84	60
Citations	9	0	0	0	10	7	12	19	8	3	2	13
				_								
Daily Average Vehicle Passes	12,691	12,108	11,876	11,458	13,094	7,502	7,626	9,872	12,101	11,593	0	0
Average Violation Speed	0	0	0	0	0	0	0	0	0	0	0	0
Average Issued Speed Average Violation Red Seconds	0	0.0		0.0	0.0	0	0.0	0.0	0.0		0.0	0.0
Average Violation Red Seconds Average Issued Red Seconds	0.0	0.0	0.0	0.0	0.0	0.0	0.0	0.0	0.0	0.0	0.0	0.0
•												
Calendar Days	31	28	31	30	31	30	31	31	30	31	30	31
Daily Citation Yield	0	0	0	0	0	0	0	1	0	0	0	0
Citiation / Violation Issuance Rate	14%	0%	0%	0%	8%	4%	7%	10%	6%	1%	1%	8%
Controllable Issuance Rate	54%	0%	0%	0%	61%	10%	18%	25%	18%	5%	2%	18%
Non - Violations	Jan-17	Feb-17	Mar-17	Apr-17	May-17	Jun-17	Jul-17	Aug-17	Sep-17	Oct-17	Nov-17	Dec-17
Emergency Vehicle	1	5	0	0	3	5	2	8	6	5	5	7
Funeral/Parade	0	0	0	0	0	0	0	0	0	0	0	0
No Violation Occurred Officer Present	64 0	31 0	51	35 0	46 0	0	32 0	23 0	37	34 0	42 0	42 0
	0	0	0	0	0	27	0	0	0	0	0	0
Other (Non-Violation) Rear Axle Activation	2	1	1	1	0	1	0	0	0	3	2	3
Right Turn - No Violation	0	0	0	0	0	0	0	0	0	0	0	0
Total	67	37	52	36	49	33	34	31	43	42	49	52
Uncontrollable Non-Issued Violations	Jan-17	Feb-17	Mar-17	Apr-17	May-17	Jun-17	Jul-17	Aug-17	Sep-17	Oct-17	Nov-17	Dec-17
Age Mismatch	0	0	0	0	0	0	0	0	0	21	0	0
Car Obstructed	10	13	13	3	14	22	15	14	13	0	15	22
DMV No Hit	1	4	0	0	5	8	16	5	1	0	4	13
Driver Obstructed	0	0	0	0	0	1	0	0	0	0	1	0
Framing of Car: Uncontrollable	0	1	1	6	13	12	1	5	5	7	4	0
Gender Match Failure	1	4	4	0	0	3	10	5	8	6	1	4
Glare on Plate	0	0	0	2	0	0	0	1	0	1	0	0
Glare on Windshield	6	7	16	1	5	22	12	29	13	12	6	8
Government Tag	0	0	0	0	0	0	0	0	0	0	0	0
Illegible Plate	2	3	4	0	1	2	4	1	7	4	8	4
Multiple Vehicles	0	0	0	0	1	0	0	2	1	0	0	1
No Plate	1	1	4	1	22	25	20	34	30	51	29	34
Other (Violation)	0	0	0	0	0	0	13	0	2	72	52	0
Out of State Plate	3	2	0	0	3	4	2	3	0	5	0	3
Plate Damaged	0	0	0	0	0	0	0	0	0	0	0	0
Plate Obstructed	0	0	0	0	2	2	1	1	1	1	1	1
Rejected by PD-Other	1	0	0	0	0	2	4	0	2	0	0	3
Vehicle Match Failure	0	0	0	0	0	0	0	0	0	0	0	0
Total	25	35	42	13	66	103	98	100	83	180	121	93
Controllable Non-Issued Violations	Jan-17	Feb-17	Mar-17	Apr-17	May-17	Jun-17	Jul-17	Aug-17	Sep-17	Oct-17	Nov-17	Dec-17
Clarity of Driver	8	12	13	1	6	19	5	6	15	14	19	0
Clarity of Plate	0	1	0	0	0	0	1	0	0	0	0	0
Dark Interior	13	8	11	7	22	5	14	9	18	40	26	0
Data Error	1	69	0	0	0	0	1	0	0	1	0	0
Equipment Malfunction Expired	0	0	0	0	0	0	0	0	0	0	1 32	0
Expored Exposed	0	1	0	0	1	3	0	6	0	0	0	0
Framing of Car	0	0	0	0	0	0	0	0	0	0	0	0
Framing of Car Framing of Driver	0	0	0	0	0	0	0	0	0	0	0	0
Framing of Driver Framing of Plate	0	0	0	0	0	0	0	0	0	0	0	0
Picture Bad	7	0	0	0	20	33	35	35	1	2	6	0
Total	29	91	24	8	49	60	56	57	34	57	84	0
10141	4 3	∂ 1	44	U	マフ	UU	JU	JI	J4	JI	U#	v



Approach Summary Report

Loc 2134: WB Mission St. @ 5th St.

Events	Jan-17	Feb-17	Mar-17	Apr-17	May-17	Jun-17	Jul-17	Aug-17	Sep-17	Oct-17	Nov-17	Dec-17
Non-Violations	49	48	22	26	34	19	27	21	17	38	42	30
Violations	16	22	21	32	88	72	51	61	77	91	79	47
Total Events	65	70	43	58	122	91	78	82	94	129	121	77
Violations	Jan-17	Feb-17	Mar-17	Apr-17	May-17	Jun-17	Jul-17	Aug-17	Sep-17	Oct-17	Nov-17	Dec-17
Uncontrollable Non-Issued	10	13	18	26	68	55	35	40	29	77	62	35
Controllable Non-Issued	5	9	3	6	19	14	15	21	47	14	12	6
Citations	1	0	0	0	1	3	1	0	1	0	2	6
Daily Average Vehicle Passes	4,308	7,897	9,462	8,133	7,546	5,726	5,440	6,123	8,475	9,271	0	0
Average Violation Speed	0	0	0	0,133	0	0	0	0,123	0,473	0	0	0
Average Violation Speed Average Issued Speed	0	0	0	0	0	0	0	0	0	0	0	0
Average Violation Red Seconds	0.0	0.0	0.0	0.0	0.0	0.0	0.0	0.0	0.0	0.0	0.0	0.0
Average Issued Red Seconds	0.0	0.0	0.0	0.0	0.0	0.0	0.0	0.0	0.0	0.0	0.0	0.0
						•						
Calendar Days	31	28	31	30	31	30	31	31 0	30	31	30	31
Daily Citation Yield	0	0 0%	0	0	0 1%	0	0 2%	0%	0	0	3%	0
Citiation / Violation Issuance Rate	6% 69%	0%	0% 0%	0%	78%	4% 18%	2% 6%	0%	1% 2%	0% 0%	14%	13% 50%
Controllable Issuance Rate Non - Violations		Feb-17	Mar-17	Apr-17	May-17	Jun-17	Jul-17	Aug-17	Sep-17	Oct-17		
Emergency Vehicle	Jan-17 5	11		3	8	8 8	3ul-17 8	Aug-17 2	2	5	Nov-17 5	Dec-17 2
Funeral/Parade	0	0	0	0	0	3	0	0	0	0	0	0
No Violation Occurred	44	37	21	20	23	8	0	19	14	29	37	28
Officer Present	0	0	0	0	0	0	0	0	0	0	0	0
Other (Non-Violation)	0	0	0	0	0	0	0	0	0	0	0	0
Rear Axle Activation	0	0	0	3	3	0	0	0	1	4	0	0
Right Turn - No Violation	0	0	0	0	0	0	0	0	0	0	0	0
Total	49	48	22	26	34	19	8	21	17	38	42	30
Uncontrollable Non-Issued Violations	Jan-17	Feb-17	Mar-17	Apr-17	May-17	Jun-17	Jul-17	Aug-17	Sep-17	Oct-17	Nov-17	Dec-17
Age Mismatch	0	0	0	0	0	0	0	0	0	0	0	0
Car Obstructed	1	2	3	1	5	5	3	6	3	4	0	2
DMV No Hit	1	1	0	0	3	4	2	2	2	1	3	10
Driver Obstructed	0	0	0	0	1	0	0	0	0	3	0	0
Framing of Car: Uncontrollable	1	2	6	10	17	7	4	3	2	6	4	1
Gender Match Failure	0	3	0	1	2	1	1	0	0	1	0	0
Glare on Plate	0	1	0	2	0	0	1	0	0	1	0	0
Glare on Windshield	1	2	8	5	8	8	4	10	4	3	1	1
Government Tag	1	0	0	0	0	0	0	0	0	0	0	0
Illegible Plate	3	0	0	1	1	2	3	1	3	2	1	1
Multiple Vehicles	0	0	0	0	0	0	0	0	0	0	0	0
No Plate	1	1	1	6	28	27	13	18	13	34	44	18
Other (Violation)	1	0	0	0	0	0	0	0	0	0	8	0
Out of State Plate	0	1	0	0	1	1	2	0	2	0	1	0
Plate Damaged	0	0	0	0	0	0	0	0	0	0	0	0
Plate Obstructed	0	0	0	0	0	0	2	0	0	0	0	1
Rejected by PD-Other	0	0	0	0	0	0	0	0	0	0	0	0
Vehicle Match Failure	1 0	13	18	26	68	55	3 5	40	2 9	55	62	3 5
Total Controllable Non-Issued Violations	Jan-17	Feb-17	Mar-17	Apr-17	May-17	Jun-17	Jul-17	Aug-17	Sep-17	Oct-17	Nov-17	Dec-17
Clarity of Driver	0	6		2	5	4				5		4
Clarity of Driver Clarity of Plate	0	0	0	0	0	0	0	8	5	0	0	0
Dark Interior	0	3	1	2	3	2	1	3	1	4	2	1
Data Error	5	0	1	0	0	0	0	0	41	0	0	0
Equipment Malfunction	0	0	0	0	1	0	0	0	0	1	0	0
Expired	0	0	0	1	0	0	0	0	0	0	5	0
Exposed	0	0	0	1	1	2	0	4	0	0	0	0
Framing of Car	0	0	0	0	0	0	0	0	0	0	0	0
Framing of Oal Framing of Driver	0	0	0	0	0	0	0	0	0	0	1	0
Framing of Plate	0	0	1	0	0	0	0	0	0	0	0	0
Picture Bad	0	0	0	0	9	6	10	6	0	4	0	1
Total	5	9	3	6	19	14	15	21	47	14	12	6
	_											-



Approach Summary Report

Loc 2142: SB 8th St. @ Harrison St.

Viciations	Events	Jan-17	Feb-17	Mar-17	Apr-17	May-17	Jun-17	Jul-17	Aug-17	Sep-17	Oct-17	Nov-17	Dec-17
Total Events	Non-Violations	4	0	0	0	2	0	0	0	0	0	0	0
Mostrons	Violations	1	0	0	0	3	0	0	0	0	0	0	0
Uncontrollable Non-Issued	Total Events	5	0	0	0	5	0	0	0	0	0	0	0
Centrollable Non-Insued 0 0 0 0 0 0 0 0 0 0 0 0 0 0 0 0 0 0 0	Violations	Jan-17	Feb-17	Mar-17	Apr-17	May-17	Jun-17	Jul-17	Aug-17	Sep-17	Oct-17	Nov-17	Dec-17
Citations 0	Uncontrollable Non-Issued	1	0	0	0	3	0	0	0	0	0	0	0
Daily Average Vehicle Passes 0	Controllable Non-Issued	0	0	0	0	0	0	0	0	0	0	0	0
Average Isvael Comment of Speed	Citations	0	0	0	0	0	0	0	0	0	0	0	0
Average (instanct Red Seconds	Daily Average Vehicle Passes	0	0	0	0	0	0	0	0	0	0	0	0
Average Volation Red Seconds 0.0	Average Violation Speed	0	0	0	0	0	0	0	0	0	0	0	0
Average Issued Red Seconds	Average Issued Speed	0	0	0	0	0	0	0	0	0	0	0	0
Calendar Days	Average Violation Red Seconds	0.0	0.0	0.0	0.0	0.0	0.0	0.0	0.0	0.0	0.0	0.0	0.0
Daily Citation Vield ON ON ON ON ON ON ON ON ON O	Average Issued Red Seconds	0.0	0.0	0.0	0.0	0.0	0.0	0.0	0.0	0.0	0.0	0.0	0.0
Daily Citation Vield ON ON ON ON ON ON ON ON ON O	Calendar Days	31	28	31	30	31	30	31	31	30	31	30	31
Citation / Violation Issuance Rate 0% 0% 0% 0% 0% 0% 0% 0	Daily Citation Yield	0	0	0	0	0	0	0	0	0	0	0	0
Non-Violations		0%	0%	0%	0%	0%	0%	0%	0%	0%	0%	0%	0%
Emergency Vehicle O O O O O O O O O O O O O	Controllable Issuance Rate	0%	0%	0%	0%	0%	0%	0%	0%	0%	0%	0%	0%
Funeral/Parade 0 0 0 0 0 0 0 0 0 0 0 0 0 0 0 0 0 0 0	Non - Violations	Jan-17	Feb-17	Mar-17	Apr-17	May-17	Jun-17	Jul-17	Aug-17	Sep-17	Oct-17	Nov-17	Dec-17
No Violation Occurred 4 0 0 0 0 2 0 0 0 0 0 0 0 0 0 0 0 0 0 0	Emergency Vehicle	0	0	0	0	0	0	0	0	0	0	0	0
Officer Present Officer (Non-Violation) Officer (Non-V	Funeral/Parade	0	0	0	0	0	0	0	0	0	0	0	0
Other (Mon-Violation)	No Violation Occurred	4	0	0	0	2	0	0	0	0	0	0	0
Rear Auth Activation 0	Officer Present	0	0	0	0	0	0	0	0	0	0	0	0
Right Turn - No Violation	Other (Non-Violation)	0	0	0	0	0	0	0	0	0	0	0	0
Total	Rear Axle Activation	0	0	0	0	0	0	0	0	0	0	0	0
Uncontrollable Non-Issued Violations Jan-17 Feb-17 Mar-17 Apr-17 May-17 Jul-17 Jul-17 Jul-17 Sep-17 Oct-17 Nov-17 Dec-17	Right Turn - No Violation	0			_		0		0	-	0	0	
Age Mismatch 0 <t< td=""><td>Total</td><td>4</td><td>0</td><td>0</td><td>_</td><td></td><td>0</td><td>_</td><td>_</td><td>-</td><td>0</td><td>0</td><td>0</td></t<>	Total	4	0	0	_		0	_	_	-	0	0	0
Car Obstructed	Uncontrollable Non-Issued Violations	Jan-17	Feb-17	Mar-17	Apr-17	May-17	Jun-17	Jul-17	Aug-17	Sep-17	Oct-17	Nov-17	Dec-17
DMV No Hit	Age Mismatch				_					-	_		
Driver Obstructed													
Framing of Car: Uncontrollable	DMV No Hit				_				_	-	_		
Gender Match Failure 0 0 0 0 0 0 0 0 0 0 0 0 0 0 0 0 0 0 0			_		-	_		-		-			_
Glare on Plate 0 0 0 0 0 0 0 0 0 0 0 0 0 0 0 0 0 0 0	<u> </u>									-			
Glare on Windshield 0 0 0 0 0 0 0 0 0 0 0 0 0 0 0 0 0 0 0			_		-	_	-	-	_	-			_
Government Tag					-				_		_		
Illegible Plate			_		-	_	-	-	_	-		_	_
Multiple Vehicles					_				_	-	_		
No Plate			_		-	_	-		-				_
Other (Violation) 0	•				_					-	_		
Out of State Plate 0								-		-		_	_
Plate Damaged 0 0 0 0 0 0 0 0 0 0 0 0 0 0 0 0 0 0 0	,				_					-	_		
Plate Obstructed						_		-	_	-			_
Rejected by PD-Other 0 0 0 0 0 0 0 0 0 0 0 0 0 0 0 0 0 0 0		_		-	-				-	-	-		-
Vehicle Match Failure 0													
Total	Vehicle Match Failure			-							_		
Controllable Non-Issued Violations Jan-17 Feb-17 Mar-17 Apr-17 May-17 Jun-17 Jun-17 Aug-17 Sep-17 Oct-17 Nov-17 Dec-17 Clarity of Driver 0													
Clarity of Driver 0													
Clarity of Plate 0	Clarity of Driver								ŭ				
Data Error 0	Clarity of Plate	0	0	0	0	0	0	0	0	0	0	0	0
Data Error 0	Dark Interior												
Equipment Malfunction 0	Data Error		0		0	0	0	0		0		0	0
Exposed 0 </td <td>Equipment Malfunction</td> <td>0</td> <td>0</td> <td></td> <td>0</td> <td>0</td> <td>0</td> <td>0</td> <td>0</td> <td>0</td> <td>0</td> <td>0</td> <td>0</td>	Equipment Malfunction	0	0		0	0	0	0	0	0	0	0	0
Exposed 0 </td <td>Expired</td> <td>0</td>	Expired	0	0	0	0	0	0	0	0	0	0	0	0
Framing of Driver 0	Exposed		0		0	0		0			0	0	0
Framing of Driver 0					l	_	_	_	0	0	0	_	0
Picture Bad 0 <th< td=""><td>Framing of Car</td><td></td><td>0</td><td>0</td><td>0</td><td>0</td><td>0</td><td>0</td><td>U</td><td> 0</td><td>U</td><td>0</td><td>0</td></th<>	Framing of Car		0	0	0	0	0	0	U	0	U	0	0
Picture Bad 0 <th< td=""><td>Framing of Car Framing of Driver</td><td>0</td><td></td><td></td><td></td><td></td><td></td><td></td><td></td><td></td><td></td><td></td><td></td></th<>	Framing of Car Framing of Driver	0											
Total 0 0 0 0 0 0 0 0 0 0 0 0 0 0		0	0	0	0	0	0	0	0	0	0	0	0
	Framing of Driver	0 0 0	0	0	0	0	0	0	0	0	0	0	0

xerox 🔊

Approach Summary Report

Loc 2144: WB Harrison St. @ 8th St.

Non-Violations	Events	Jan-17	Feb-17	Mar-17	Apr-17	May-17	Jun-17	Jul-17	Aug-17	Sep-17	Oct-17	Nov-17	Dec-17
Volations													
Total Evenés					-		-			5			
Velotitrics					-					-			
Uncorrectable Non-Issued						_							
Clastions													
Clastions	Controllable Non-Issued	0	0	0	0	0	0	2	1	0	4	6	2
Average Volation Speed													
Average Volation Speed	Daile Assault Valida Danas		_	^	_	^	_	0.40	4.000	0.404	4.507	^	0
Average Susued Speed 0	, ,		_		-		_		,	,	,		
Average Volation Red Seconds													
Average Issued Red Seconds													
Calendar Days	3												
Daily Citation Yield 0 0 0 0 0 0 0 0 0 0 0 0 0 0 0 0 0 0 0	•												
Citation / Violation Issuance Rate													
Controllable Issuance Rate					-								
Non-Violations													
Emergency Vehicle													
Funeral/Parade 0 0 0 0 0 0 0 0 0 0 0 0 0 0 0 0 0 0 0													
No Violation Occurred		_			-								
Officer Present O O O O O O O O O O O O O O O O O O O													
Other (Non-Violation)			_										
Rear Akle Activation													
Right Turn - No Violation	,				-		-				-		
Total					-					-			
Decentrolable Non-Issued Violations	3				-								
Age Mismatch 0 <t< th=""><th></th><th></th><th></th><th></th><th></th><th></th><th></th><th></th><th></th><th>_</th><th></th><th></th><th></th></t<>										_			
Carl Obstructed									J				
Driver Obstructed		0	0	0	0	0	0	1	1	0	0	1	0
Framing of Car: Uncontrollable	DMV No Hit	0	0	0	0	0	0	0	0	0	0	1	2
Gender Match Failure	Driver Obstructed	0	0	0	0	0	0	0	0	0	0	0	0
Glare on Plate 0 0 0 0 0 0 0 0 0 0 0 0 0 0 0 0 0 0 0	Framing of Car: Uncontrollable	0	0	0	0	0	0	7	4	0	0	0	2
Glare on Windshield	Gender Match Failure	0	0	0	0	0	0	0	0	0	0	0	0
Government Tag	Glare on Plate	0	0				0	0	1	0			0
Illegible Plate	Glare on Windshield	0	0		-		0	0	1	0			
Multiple Vehicles	ŭ				-		-			-	-		
No Plate													
Other (Violation) 0	•												
Out of State Plate 0					-		-			-			
Plate Damaged 0 <	, ,		_							_			
Plate Obstructed										-			
Rejected by PD-Other O O O O O O O O O O O O O O O O O O					-		-				-		
Vehicle Match Failure 0										-			
Total 0 0 0 0 0 9 12 0 7 7 13 Controllable Non-Issued Violations Jan-17 Feb-17 Mar-17 Apr-17 May-17 Jun-17 Jul-17 Aug-17 Sep-17 Oct-17 Nov-17 Dec-17 Clarity of Driver 0													
Controllable Non-Issued Violations Jan-17 Feb-17 Mar-17 Apr-17 May-17 Jun-17 Jun-17 Jun-17 Sep-17 Oct-17 Nov-17 Dec-17 Clarity of Driver 0		_					-			-			
Clarity of Driver 0		-			-	_	_						
Clarity of Plate 0													
Dark Interior 0 <													
Data Error 0													
Equipment Malfunction 0													
Expired 0 </td <td></td>													
Exposed 0 0 0 0 0 0 1 0 1 0 1 Framing of Car 0													
Framing of Car 0	•												
Framing of Driver 0		0	0		0	0	0	0	0	0		0	0
Framing of Plate 0													
Picture Bad 0 0 0 0 0 0 0 0 0 0 0 1	Framing of Plate	0	0	0	0	0	0	0	0	0	0	0	0
Total 0 0 0 0 0 2 1 0 4 6 2		0	0	0	0	0	0	0	0	0	0	0	1
	Total	0	0	0	0	0	0	2	1	0	4	6	2

Approach Summary Report

Loc 2152: SB 5th St. @ Harrison St.

Non-Violations	Events	Jan-17	Feb-17	Mar-17	Apr-17	May-17	Jun-17	Jul-17	Aug-17	Sep-17	Oct-17	Nov-17	Dec-17
Total Events									_				
Total Events	Violations	23	46	50	28	50	56	25	62	56	68	68	11
Volume	Total Events												16
Uncontrollable Non-Issued	Violations												
Clastions	Uncontrollable Non-Issued												
Clastions	Controllable Non-Issued	5	11	32	12	13	16	2	22	7	6	14	1
Average Volation Speed O O O O O O O O O													0
Average Volation Speed O O O O O O O O O	Deile Asserta Valiala Danasa	0.400	0.044	7.000	0.754	0.044	7.040	7.005	E 4.40	0.707	7.4.40	0	0
Average Issued Speed 0						,	-						
Average Violation Red Seconds													
Average Issued Red Seconds 0.0													
Callendar Days													
Daily Citation Yield O O O O O O O O O O O O O O O O O O O	Ü												
Citation / Violation Issuance Rate 489% 29% 49% 09% 149% 119% 169% 159% 29% 69% 09%	,												
Controllable Issuance Rate													
Non-Violations													
Emergency Vehicle 0													
Funeral/Parade 0 0 0 0 0 0 0 0 0 0 0 0 0 0 0 0 0 0 0									_				
No Molation Occurred		_											
Officer Present O O O O O O O O O O O O O O O O O O O													
Other (Non-Violation)													_
Rear Akle Activation													
Right Tum - No Violation 0	,	_	_			-							
Description		0			0	0		0	0		0	0	0
Description	Total	18	48	26	55	24	20	2	16	25	56	42	5
Age Mismatch 0 3 0 <t< td=""><td>Uncontrollable Non-Issued Violations</td><td>Jan-17</td><td>Feb-17</td><td>Mar-17</td><td></td><td>May-17</td><td>Jun-17</td><td>Jul-17</td><td>Aug-17</td><td>Sep-17</td><td>Oct-17</td><td>Nov-17</td><td>Dec-17</td></t<>	Uncontrollable Non-Issued Violations	Jan-17	Feb-17	Mar-17		May-17	Jun-17	Jul-17	Aug-17	Sep-17	Oct-17	Nov-17	Dec-17
DMV No Hit		0	3	0	0	0	0	0	0		0	0	0
Driver Obstructed	Car Obstructed	0	3	1	2	2	5	1	0	4	2	6	1
Framing of Car: Uncontrollable 0 1 1 0 4 9 6 2 0 9 0 3 0 0 0 0 0 0 0 0 0 0 0 0 0 0 0 0	DMV No Hit	1	5	3	0	5	4	0	4	1	1	3	1
Gender Match Failure	Driver Obstructed	0	2	0	0	0	0	0	0	0	0	0	0
Glare on Plate 0 0 0 0 0 0 0 0 0 0 0 0 0 0 0 0 0 0 0	Framing of Car: Uncontrollable	0	1	0	4	9	6	2	0	9	0	3	0
Glare on Windshield	Gender Match Failure											_	_
Government Tag													
Illegible Plate		_											
Multiple Vehicles 0 0 0 0 0 0 0 1 0 0 0 0 No Plate 1 4 1 5 7 12 6 13 14 24 20 6 Other (Violation) 0 0 0 0 0 0 0 6 19 9 0 Out of State Plate 0 3 3 0 2 2 0 2 1 2 3 0 Plate Damaged 0	ŭ					-							
No Plate						-							
Other (Violation) 0 0 0 0 0 0 0 6 19 9 0 Out of State Plate 0 3 3 0 2 2 0 2 1 2 3 0 Plate Damaged 0	·												
Out of State Plate 0 3 3 0 2 2 0 2 1 2 3 0 Plate Damaged 0 <td< td=""><td></td><td></td><td></td><td></td><td></td><td>-</td><td></td><td></td><td></td><td></td><td></td><td></td><td></td></td<>						-							
Plate Damaged 0 <	,		-										_
Plate Obstructed													
Rejected by PD-Other		_											
Vehicle Match Failure 0													
Total 7 34 16 16 30 34 17 26 48 58 54 10 Controllable Non-Issued Violations Jan-17 Feb-17 Mar-17 Apr-17 May-17 Jun-17 Jul-17 Aug-17 Sep-17 Oct-17 Nov-17 Dec-17 Clarity of Driver 1 6 7 3 1 3 0 1 3 2 3 1 Clarity of Plate 0 0 0 0 1 0 </td <td></td>													
Controllable Non-Issued Violations Jan-17 Feb-17 Mar-17 Apr-17 Jun-17 Jun-17 Jun-17 Sep-17 Oct-17 Nov-17 Dec-17 Clarity of Driver 1 6 7 3 1 3 0 1 3 2 3 1 Clarity of Plate 0 0 0 0 1 0 0 0 0 0 Dark Interior 0 5 4 7 6 6 0 0 2 2 2 0 Data Error 0 0 2 1 0<		_											
Clarity of Driver 1 6 7 3 1 3 0 1 3 2 3 1 Clarity of Plate 0 <									_				
Clarity of Plate 0 0 0 0 1 0													
Dark Interior 0 5 4 7 6 6 0 0 2 2 2 2 0 Data Error 0 0 0 1 0 0 15 0 0 0 0 Equipment Malfunction 0 <td>· · · · · · · · · · · · · · · · · · ·</td> <td></td>	· · · · · · · · · · · · · · · · · · ·												
Data Error 0 0 21 0 1 0 0 15 0 0 0 0 Equipment Malfunction 0 <	· · · · · · · · · · · · · · · · · · ·												
Equipment Malfunction 0													
Exposed 1 0 0 0 2 0 0 1 0 1 0 0 Framing of Car 0													
Framing of Car 0	• •												
Framing of Car 0	Exposed												
Framing of Driver 0		0	0		0	0	0	0	0	0	0	0	0
Picture Bad 3 0 0 0 2 7 2 4 2 1 2 0		0			0	0	0	0	0			0	0
	Framing of Plate	0	0	0	2	0	0	0	0	0	0	0	0
	Picture Bad	3	0	0	0	2	7	2	4	2	1	2	0
	Total	5	11	32	12	13	16	2	21		6	14	1

xerox 🔊



Approach Summary Report

Loc 2154: WB Harrison St. @ 5th St.

Non-Violations	Events	Jan-17	Feb-17	Mar-17	Apr-17	May-17	Jun-17	Jul-17	Aug-17	Sep-17	Oct-17	Nov-17	Dec-17
Total Events 30 24 16 33 40 38 33 13 10 23 33 7 Total Events Worldators Worl													
Total Events 30 24 16 33 40 38 33 13 10 23 33 7 Total Events Worldators Worl	Violations				9								1
Volustres													
Uncontrollable Non-Issuand				Mar-17		May-17				Sep-17			Dec-17
Clastions									Ŭ				
Clastions	Controllable Non-Issued				2								
Average Violation Speed 0 0 0 0 0 0 0 0 0						1		1			0	1	0
Average Violation Speed 0 0 0 0 0 0 0 0 0	Daily Average Vehicle Passes	6 570	6 277	5 001	6 972	7 1 / 10	2.070	2 200	1 021	5 110	6.070	0	0
Average Pisauer Speed Average Visitatin Red Seconds O.O. O.O. O.O. O.O. O.O. O.O. O.O. O.O	· · · · · · · · · · · · · · · · · · ·			•	·		-	·	·	-			
Average Volation Red Seconds 0.0 0	· · · · · · · · · · · · · · · · · · ·									-			
Average Issued Red Seconds 0.0													_
Calendar Days	<u> </u>												
Daily Citation Yield O O O O O O O O O O O O O O O O O O O	ÿ	21	28	31	30	21	30	31	31	30	31	30	21
Cisation / Violation Issuance Rate													
Controllable Issuance Rate	-												_
Non-Volations													
Emergency Vehicle 6 6 6 2 4 4 4 2 5 5 1 0 0 2 5 1 1 PineralParade 0 0 0 0 0 0 0 1 1 0 0 0 6 0 0 0 No Violation Occurred 115 13 111 220 117 188 8 2 5 5 0 110 5 5 Officer Present 0 0 0 0 0 0 0 0 0 0 0 0 0 0 0 0 0 0 0													
FunerlaPrarade 0 0 0 0 0 1 0 0 0 0 0 0 0 0 0 0 0 0 0													
No Wildellion Occurred 15 13 11 20 17 18 8 2 2 5 0 0 10 5 Officiar Present 0 0 0 0 0 0 0 0 0 0 0 0 0 0 0 0 0 0 0	,												
Officer (Non-Violation) 0					-			-		-			
Other (Non-Violation)													
Rear Avide Activation					_					-			
Total	,	0	0	0	0	0	0	0	0	0	0	0	0
Discontrollable Non-Issued Violations Jan-17 Feb-17 Mar-17 Apr-17 May-17 Jul-17 Jul-17 Aug-17 Sep-17 Oct-17 Nov-17 Dec-17	Right Turn - No Violation	0	0	0	0	0	0	0	0	0	0	0	0
Age Mismatch 0 <t< td=""><td>Total</td><td>21</td><td>19</td><td>13</td><td>24</td><td>21</td><td>21</td><td>13</td><td>3</td><td>5</td><td>8</td><td>15</td><td>6</td></t<>	Total	21	19	13	24	21	21	13	3	5	8	15	6
Car Obstructed 0 0 0 0 1 1 1 0 0 0 0 1 1 0 0 0 0 0 0	Uncontrollable Non-Issued Violations	Jan-17	Feb-17	Mar-17	Apr-17	May-17	Jun-17	Jul-17	Aug-17	Sep-17	Oct-17	Nov-17	Dec-17
Car Obstructed 0 0 0 0 1 1 1 0 0 0 0 1 1 0 0 0 0 0 0	Age Mismatch	0	0	0	0	0	0	0	0	0	0	0	0
Driver Obstructed	Car Obstructed	0	0	0	1	1	0	0	0	0	1	0	0
Framing of Car. Uncontrollable 0 0 0 0 4 7 2 2 2 2 1 1 0 2 0 0 6 6 6 9 1 1 1 0 0 0 0 0 0 0 0 0 0 0 0 0 0 0 0	DMV No Hit	0	0	0	0	1	1	0	0	0	0	2	0
Gender Match Failure 33 0 0 0 1 1 1 0 0 0 0 0 0 0 0 0 0 0 0	Driver Obstructed	0	0	0		0	0	_	0	0	0	0	0
Glare on Plate 0 0 0 0 0 0 0 0 0 0 0 0 0 0 0 0 0 0 0													
Glare on Windshield			-					-					
Government Tag									-	-			
Illegible Plate				_			-			-			
Multiple Vehicles 0					_					-		_	
No Plate						-							
Other (Violation) 0 0 0 0 0 0 3 0 0 5 3 0 Out of State Plate 0					_							_	
Out of State Plate 0 0 0 1 0 0 0 0 0 0 Plate Damaged 0 <td< td=""><td></td><td></td><td>-</td><td>_</td><td>-</td><td></td><td></td><td></td><td></td><td></td><td></td><td></td><td></td></td<>			-	_	-								
Plate Damaged 0	, , , , , , , , , , , , , , , , , , , ,				_								
Plate Obstructed 0 0 0 0 0 0 0 0 0										-			
Rejected by PD-Other 0	<u> </u>		-									_	
Vehicle Match Failure 0													
Total 6 3 0 7 14 11 15 5 5 14 17 0 Controllable Non-Issued Violations Jan-17 Feb-17 Mar-17 Apr-17 May-17 Jul-17 Aug-17 Sep-17 Oct-17 Nov-17 Dec-17 Clarity of Driver 0 0 1 1 0 1 0 0 0 0 0 Clarity of Plate 0					_					-			
Controllable Non-Issued Violations Jan-17 Feb-17 Mar-17 Apr-17 May-17 Jun-17 Jun-17 Aug-17 Sep-17 Oct-17 Nov-17 Dec-17 Clarity of Driver 0 0 1 1 0 1 0													
Clarity of Driver 0 0 1 1 0 1 0													
Clarity of Plate 0					·								
Dark Interior 0 0 0 1 0 <	Clarity of Plate	0	0	0	0	0	0	0	0	0	0	0	0
Data Error 0 1 0			0										
Equipment Malfunction 0 0 1 0		0	1	0	0		0	0	0	0	0	0	0
Exposed 2 1 1 0 3 0 0 2 0 0 0 1 Framing of Car 0			0		0		0	0		0	0	0	0
Exposed 2 1 1 0 3 0 0 2 0 0 0 1 Framing of Car 0	Expired	0	0	0	0	0	0	0	0	0	0	1	0
Framing of Driver 0			1	1	0	3	0	0	2	0	0	0	1
Framing of Plate 0	Framing of Car	0	0	0	0	0	0	0	0	0	0	0	0
Picture Bad 0 0 0 1 1 1 1 0 0 0 0		0	0	0	0	0	0	0	0	0	0	0	0
	Framing of Plate		0	0	0	0	0	0	0	0	0	0	0
Total 2 2 3 2 4 2 1 3 0 1 1 1	Picture Bad	0	0	0		1	1		1	0	0	0	0
	Total	2	2	3	2	4	2	1	3	0	1	1	1



Approach Summary Report

Loc 2161: NB Van Ness Ave. @ Bush St.

Events	Jan-17	Feb-17	Mar-17	Apr-17	May-17	Jun-17	Jul-17	Aug-17	Sep-17	Oct-17	Nov-17	Dec-17
Non-Violations	0	0	0	0	0	0	0	0	0	0	0	0
Violations	0	0	0	0	0	0	0	0	0	0	0	0
Total Events	0	0	0	0	0	0	0	0	0	0	0	0
Violations	Jan-17	Feb-17	Mar-17	Apr-17	May-17	Jun-17	Jul-17	Aug-17	Sep-17	Oct-17	Nov-17	Dec-17
Uncontrollable Non-Issued	0	0	0	0	0	0	0	0	0	0	0	0
Controllable Non-Issued	0	0	0	0	0	0	0	0	0	0	0	0
Citations	0	0	0	0	0	0	0	0	0	0	0	0
Daily Average Vehicle Passes	0	0	0	0	0	0	0	0	0	0	0	0
Average Violation Speed	0	0	0	0	0	0	0	0	0	0	0	0
Average Issued Speed	0	0	0	0	0	0	0	0	0	0	0	0
Average Violation Red Seconds	0.0	0.0	0.0	0.0	0.0	0.0	0.0	0.0	0.0	0.0	0.0	0.0
Average Issued Red Seconds	0.0	0.0	0.0	0.0	0.0	0.0	0.0	0.0	0.0	0.0	0.0	0.0
Ü												
Calendar Days	31	28	31	30	31	30	31	31	30	31	30	31
Daily Citation Yield	0	0	0	0	0	0	0	0	0	0	0	0
Citiation / Violation Issuance Rate	0%	0%	0%	0%	0%	0%	0%	0%	0%	0%	0%	0%
Controllable Issuance Rate	0%	0%	0%	0%	0%	0%	0%	0%	0%	0%	0%	0%
Non - Violations	Jan-17	Feb-17	Mar-17	Apr-17	May-17	Jun-17	Jul-17	Aug-17	Sep-17	Oct-17	Nov-17	Dec-17
Emergency Vehicle Funeral/Parade	0	0	0	0	0	0	0	0	0	0	0	0
No Violation Occurred	0	0	0	0	0	0	0	0	0	0	0	0
Officer Present	0	0	0	0	0	0	0	0	0	0	0	0
Other (Non-Violation)	0	0	0	0	0	0	0	0	0	0	0	0
Rear Axle Activation	0	0	0	0	0	0	0	0	0	0	0	0
Right Turn - No Violation	0	0	0	0	0	0	0	0	0	0	0	0
Total	0	0	0	0	0	0	0	0	0	0	0	0
Uncontrollable Non-Issued Violations	Jan-17	Feb-17	Mar-17	Apr-17	May-17	Jun-17	Jul-17	Aug-17	Sep-17	Oct-17	Nov-17	Dec-17
Age Mismatch	0	0	0	0	0	0	0	0	0	0	0	0
Car Obstructed	0	0	0	0	0	0	0	0	0	0	0	0
DMV No Hit	0	0	0	0	0	0	0	0	0	0	0	0
Driver Obstructed	0	0	0	0	0	0	0	0	0	0	0	0
Framing of Car: Uncontrollable	0	0	0	0	0	0	0	0	0	0	0	0
Gender Match Failure	0	0	0	0	0	0	0	0	0	0	0	0
Glare on Plate	0	0	0	0	0	0	0	0	0	0	0	0
Glare on Windshield	0	0	0	0	0	0	0	0	0	0	0	0
Government Tag	0	0	0	0	0	0	0	0	0	0	0	0
Illegible Plate	0	0	0	0	0	0	0	0	0	0	0	0
Multiple Vehicles	0	0	0	0	0	0	0	0	0	0	0	0
No Plate	0	0	0	0	0	0	0	0	0	0	0	0
Other (Violation)	0	0	0	0	0	0	0	0	0	0	0	0
Out of State Plate	0	0	0	0	0	0	0	0	0	0	0	0
Plate Damaged	0	0	0	0	0	0	0	0	0	0	0	0
Plate Obstructed	0	0	0	0	0	0	0	0	0	0	0	0
Rejected by PD-Other	0	0	0	0	0	0	0	0	0	0	0	0
Vehicle Match Failure	0	0	0	0	0	0	0	0	0	0	0	0
Total	0	0	0	0	0	0	0	0	0	0	0	0
Controllable Non-Issued Violations	Jan-17	Feb-17	Mar-17	Apr-17	May-17	Jun-17	Jul-17	Aug-17	Sep-17	Oct-17	Nov-17	Dec-17
Clarity of Driver	0	0	0	0	0	0	0	0	0	0	0	0
Clarity of Plate	0	0	0	0	0	0	0	0	0	0	0	0
Dark Interior	0	0	0	0	0	0	0	0	0	0	0	0
Data Error	0	0	0	0	0	0	0	0	0	0	0	0
Equipment Malfunction	0	0	0	0	0	0	0	0	0	0	0	0
Expired	0	0	0	0	0	0	0	0	0	0	0	0
Exposed	0	0	0	0	0	0	0	0	0	0	0	0
Framing of Car	0	0	0	0	0	0	0	0	0	0	0	0
Framing of Driver	0	0	0	0	0	0	0	0	0	0	0	0
Framing of Plate Picture Bad	0	0	0	0	0	0	0	0	0	0	0	0
	0	0	0	0	0	0	0	0	0	0	0	0
Total	U	U	U	U	U	U	U	U	U	U	U	U



Approach Summary Report

Loc 2184: WB Howard St. @ 4th St.

Events	Jan-17	Feb-17	Mar-17	Apr-17	May-17	Jun-17	Jul-17	Aug-17	Sep-17	Oct-17	Nov-17	Dec-17
Non-Violations	0	0	0	0	0	0	0	0	0	1	3	0
Violations	0	0	0	0	0	0	0	0	0	1	6	0
Total Events	0	0	0	0	0	0	0	0	0	2	9	0
Violations	Jan-17	Feb-17	Mar-17	Apr-17	May-17	Jun-17	Jul-17	Aug-17	Sep-17	Oct-17	Nov-17	Dec-17
Uncontrollable Non-Issued	0	0	0	0	0	0	0	0	0	1	5	0
Controllable Non-Issued	0	0	0	0	0	0	0	0	0	1	1	0
Citations	0	0	0	0	0	0	0	0	0	0	0	0
Daily Average Vehicle Passes	0	0	0	0	0	0	0	0	0	978	0	0
Average Violation Speed	0	0	0	0	0	0	0	0	0	0	0	0
Average Violation Speed Average Issued Speed	0	0	0	0	0	0	0	0	0	0	0	0
Average Violation Red Seconds	0.0	0.0	0.0	0.0	0.0	0.0	0.0	0.0	0.0	0.0	0.0	0.0
Average Issued Red Seconds	0.0	0.0	0.0	0.0	0.0	0.0	0.0	0.0	0.0	0.0	0.0	0.0
Calendar Days	31	28	31	30	31	30	31	31	30	31	30	31
Daily Citation Yield	0	0	0	0	0	0	0	0	0	0	0	0
Citiation / Violation Issuance Rate	0%	0%	0%	0%	0%	0%	0%	0%	0%	0%	0%	0%
Controllable Issuance Rate	0%	0%	0%	0%	0%	0%	0%	0%	0%	0%	0%	0%
Non - Violations	Jan-17	Feb-17	Mar-17	Apr-17	May-17	Jun-17	Jul-17	Aug-17	Sep-17	Oct-17	Nov-17	Dec-17
Emergency Vehicle	0	0	0	0 0	0	0	0	0	0	0	1	0
Funeral/Parade	0	0	0	0	0	0	0	0	0	0	0	0
No Violation Occurred	0	0	0	0	0	0	0	0	0	1	2	0
Officer Present	0	0	0	0	0	0	0	0	0	0	0	0
Other (Non-Violation)	0	0	0	0	0	0	0	0	0	0	0	0
Rear Axle Activation	0	0	0	0	0	0	0	0	0	0	0	0
Right Turn - No Violation	0	0	0	0	0	0	0	0	0	0	0	0
Total	0	0	0	0	0	0	0	0	0	1	3	0
Uncontrollable Non-Issued Violations	Jan-17	Feb-17	Mar-17	Apr-17	May-17	Jun-17	Jul-17	Aug-17	Sep-17	Oct-17	Nov-17	Dec-17
Age Mismatch	0	0	0	0	0	0	0	0	0	0	0	0
Car Obstructed	0	0	0	0	0	0	0	0	0	0	0	0
DMV No Hit	0	0	0	0	0	0	0	0	0	0	0	0
Driver Obstructed	0	0	0	0	0	0	0	0	0	0	0	0
Framing of Car: Uncontrollable	0	0	0	0	0	0	0	0	0	0	0	0
Gender Match Failure	0	0	0	0	0	0	0	0	0	0	0	0
Glare on Plate	0	0	0	0	0	0	0	0	0	0	0	0
Glare on Windshield	0	0	0	0	0	0	0	0	0	0	0	0
Government Tag	0	0	0	0	0	0	0	0	0	0	0	0
Illegible Plate	0	0	0	0	0	0	0	0	0	0	0	0
Multiple Vehicles	0	0	0	0	0	0	0	0	0	0	0	0
No Plate	0	0	0	0	0	0	0	0	0	1	5	0
Other (Violation)	0	0	0	0	0	0	0	0	0	0	0	0
Out of State Plate Plate Damaged	0	0	0	0	0	0	0	0	0	0	0	0
Plate Damaged Plate Obstructed	0	0	0	0	0	0	0	0	0	0	0	0
Rejected by PD-Other	0	0	0	0	0	0	0	0	0	0	0	0
Vehicle Match Failure	0	0	0	0	0	0	0	0	0	0	0	0
Total			J					0	0	1	5	0
Controllable Non-Issued Violations			0	0	0		0					
Clarity of Driver	0	0	0 Mar-17	0 Apr-17	0 May-17	0 Jun-17	0 Jul-17					Dec-17
	0 Jan-17	0 Feb-17	Mar-17	Apr-17	May-17	Jun-17	Jul-17 0	Aug-17	Sep-17 0	Oct-17	Nov-17 0	Dec-17 0
	0	0			May-17		Jul-17		Sep-17		Nov-17	
Clarity of Plate Dark Interior	0 Jan-17 0	0 Feb-17 0	Mar-17 0	Apr-17	May-17 0	Jun-17 0	Jul-17 O	Aug-17 0	Sep-17 0	Oct-17	Nov-17 0	0
Clarity of Plate	0 Jan-17 0 0	0 Feb-17 0 0	Mar-17 0 0	Apr-17 0 0	May-17 0 0	Jun-17 0 0	Jul-17 0 0	Aug-17 0 0	Sep-17 0 0	Oct-17 0 0	Nov-17 0 0	0
Clarity of Plate Dark Interior	0 Jan-17 0 0	0 Feb-17 0 0	Mar-17 0 0 0	Apr-17 0 0 0	May-17 0 0 0	Jun-17 0 0 0	Jul-17 0 0 0	Aug-17 0 0 0	Sep-17 0 0 0	Oct-17 0 0 0	Nov-17 0 0 0	0 0 0
Clarity of Plate Dark Interior Data Error	0 Jan-17 0 0 0	0 Feb-17 0 0 0	0 0 0 0	Apr-17 0 0 0 0 0	0 0 0 0	Jun-17 0 0 0 0	Jul-17 0 0 0 0	Aug-17 0 0 0 0	Sep-17 0 0 0 0	0 0 0 0	0 0 0 0	0 0 0
Clarity of Plate Dark Interior Data Error Equipment Malfunction	0 Jan-17 0 0 0 0	0 Feb-17 0 0 0 0	Mar-17 0 0 0 0 0 0	Apr-17 0 0 0 0 0 0 0	May-17 0 0 0 0 0	Jun-17 0 0 0 0 0	Jul-17 0 0 0 0 0	Aug-17 0 0 0 0 0	Sep-17 0 0 0 0 0	Oct-17 0 0 0 0 0	Nov-17 0 0 0 0 0	0 0 0 0
Clarity of Plate Dark Interior Data Error Equipment Malfunction Expired	0 Jan-17 0 0 0 0 0 0	0 Feb-17 0 0 0 0 0	Mar-17 0 0 0 0 0 0 0 0	Apr-17 0 0 0 0 0 0 0 0 0	May-17 0 0 0 0 0 0	Jun-17 0 0 0 0 0 0	Jul-17 0 0 0 0 0 0	Aug-17 0 0 0 0 0 0	Sep-17 0 0 0 0 0 0	Oct-17 0 0 0 0 0 0 0 0	Nov-17 0 0 0 0 0 0	0 0 0 0 0
Clarity of Plate Dark Interior Data Error Equipment Malfunction Expired Exposed Framing of Car Framing of Driver	0 Jan-17 0 0 0 0 0 0	0 Feb-17 0 0 0 0 0 0	Mar-17 0 0 0 0 0 0 0 0 0 0 0	Apr-17 0 0 0 0 0 0 0 0 0 0 0 0 0 0 0 0	May-17 0 0 0 0 0 0 0 0 0 0	Jun-17 0 0 0 0 0 0 0 0 0 0	Jul-17 0 0 0 0 0 0 0 0 0 0	Aug-17 0 0 0 0 0 0 0 0 0 0	Sep-17 0 0 0 0 0 0 0 0 0 0	Oct-17 0 0 0 0 0 0 0 0 0 0 0	Nov-17 0 0 0 0 0 0 1 0	0 0 0 0 0 0
Clarity of Plate Dark Interior Data Error Equipment Malfunction Expired Exposed Framing of Car Framing of Plate	0 Jan-17 0 0 0 0 0 0 0 0 0	0 Feb-17 0 0 0 0 0 0 0 0 0 0	Mar-17 0 0 0 0 0 0 0 0 0 0 0 0 0 0 0 0 0 0	Apr-17 0 0 0 0 0 0 0 0 0 0 0 0 0 0 0 0 0 0	May-17 0 0 0 0 0 0 0 0 0 0 0 0 0 0 0 0 0 0	Jun-17 0 0 0 0 0 0 0 0 0 0 0 0 0 0 0 0 0	Jul-17 0 0 0 0 0 0 0 0 0 0 0 0 0 0 0 0 0	Aug-17 0 0 0 0 0 0 0 0 0 0 0 0 0 0 0 0 0	Sep-17 0 0 0 0 0 0 0 0 0 0 0 0 0 0 0 0 0 0	Oct-17 0 0 0 0 0 0 0 0 0 0 0 0 0 0 0 0 0	Nov-17 0 0 0 0 0 0 1 0 0 0 0 0 0 0 0 0 0 0 0	0 0 0 0 0 0 0 0 0
Clarity of Plate Dark Interior Data Error Equipment Malfunction Expired Exposed Framing of Car Framing of Driver	0 Jan-17 0 0 0 0 0 0 0 0	0 Feb-17 0 0 0 0 0 0 0 0 0	Mar-17 0 0 0 0 0 0 0 0 0 0 0 0 0 0 0 0	Apr-17 0 0 0 0 0 0 0 0 0 0 0 0 0 0 0 0	May-17 0 0 0 0 0 0 0 0 0 0 0 0 0 0 0	Jun-17 0 0 0 0 0 0 0 0 0 0 0 0 0 0 0	Jul-17 0 0 0 0 0 0 0 0 0 0 0 0 0 0 0	Aug-17 0 0 0 0 0 0 0 0 0 0 0 0 0 0 0	Sep-17 0 0 0 0 0 0 0 0 0 0 0 0 0 0 0 0	Oct-17 0 0 0 0 0 0 0 0 0 0 0 0 0 0 0	Nov-17 0 0 0 0 0 0 1 0 0 0 0 0 0 0 0 0 0 0 0	0 0 0 0 0 0 0 0



Approach Summary Report

Loc 2211: NB Park Presidio Blvd. @ Fulton St.

Events	Jan-17	Feb-17	Mar-17	Apr-17	May-17	Jun-17	Jul-17	Aug-17	Sep-17	Oct-17	Nov-17	Dec-17
Non-Violations	0	0	0	0	0	0	0	0	0	0	0	0
Violations	0	0	0	0	0	0	0	0	0	0	0	0
Total Events	0	0	0	0	0	0	0	0	0	0	0	0
Violations	Jan-17	Feb-17	Mar-17	Apr-17	May-17	Jun-17	Jul-17	Aug-17	Sep-17	Oct-17	Nov-17	Dec-17
Uncontrollable Non-Issued	0	0	0	0	0	0	0	0	0	0	0	0
Controllable Non-Issued	0	0	0	0	0	0	0	0	0	0	0	0
Citations	0	0	0	0	0	0	0	0	0	0	0	0
Daily Average Vehicle Passes	0	0	0	0	0	0	0	0	0	0	0	0
Average Violation Speed	0	0	0	0	0	0	0	0	0	0	0	0
Average Issued Speed	0	0	0	0	0	0	0	0	0	0	0	0
Average Violation Red Seconds	0.0	0.0	0.0	0.0	0.0	0.0	0.0	0.0	0.0	0.0	0.0	0.0
Average Issued Red Seconds	0.0	0.0	0.0	0.0	0.0	0.0	0.0	0.0	0.0	0.0	0.0	0.0
Ü												
Calendar Days	31	28	31	30	31	30	31	31	30	31	30	31
Daily Citation Yield	0	0	0	0	0	0	0	0	0	0	0	0
Citiation / Violation Issuance Rate	0%	0%	0%	0%	0%	0%	0%	0%	0%	0%	0%	0%
Controllable Issuance Rate	0%	0%	0%	0%	0%	0%	0%	0%	0%	0%	0%	0%
Non - Violations	Jan-17	Feb-17	Mar-17	Apr-17	May-17	Jun-17	Jul-17	Aug-17	Sep-17	Oct-17	Nov-17	Dec-17
Emergency Vehicle Funeral/Parade	0	0	0	0	0	0	0	0	0	0	0	0
No Violation Occurred	0	0	0	0	0	0	0	0	0	0	0	0
	0	0	0	0	0	0	0	0	0		0	0
Officer Present Other (Non-Violation)	0	0	0	0	0	0	0	0	0	0	0	0
Rear Axle Activation	0	0	0	0	0	0	0	0	0	0	0	0
Right Turn - No Violation	0	0	0	0	0	0	0	0	0	0	0	0
Total	0	0	0	0	0	0	0	0	0	0	0	0
Uncontrollable Non-Issued Violations	Jan-17	Feb-17	Mar-17	Apr-17	May-17	Jun-17	Jul-17	Aug-17	Sep-17	Oct-17	Nov-17	Dec-17
Age Mismatch	0	0	0	0	0	0	0	0	0	0	0	0
Car Obstructed	0	0	0	0	0	0	0	0	0	0	0	0
DMV No Hit	0	0	0	0	0	0	0	0	0	0	0	0
Driver Obstructed	0	0	0	0	0	0	0	0	0	0	0	0
Framing of Car: Uncontrollable	0	0	0	0	0	0	0	0	0	0	0	0
Gender Match Failure	0	0	0	0	0	0	0	0	0	0	0	0
Glare on Plate	0	0	0	0	0	0	0	0	0	0	0	0
Glare on Windshield	0	0	0	0	0	0	0	0	0	0	0	0
Government Tag	0	0	0	0	0	0	0	0	0	0	0	0
Illegible Plate	0	0	0	0	0	0	0	0	0	0	0	0
Multiple Vehicles	0	0	0	0	0	0	0	0	0	0	0	0
No Plate	0	0	0	0	0	0	0	0	0	0	0	0
Other (Violation)	0	0	0	0	0	0	0	0	0	0	0	0
Out of State Plate	0	0	0	0	0	0	0	0	0	0	0	0
Plate Damaged	0	0	0	0	0	0	0	0	0	0	0	0
Plate Obstructed	0	0	0	0	0	0	0	0	0	0	0	0
Rejected by PD-Other	0	0	0	0	0	0	0	0	0	0	0	0
Vehicle Match Failure	0	0	0	0	0	0	0	0	0	0	0	0
Total	0	0 5-1-47	0	0	0 May 47	0	0	0	0	0	0	0
Controllable Non-Issued Violations	Jan-17	Feb-17	Mar-17	Apr-17	May-17	Jun-17	Jul-17	Aug-17	Sep-17	Oct-17	Nov-17	Dec-17
Clarity of Driver	0	0	0	0	0	0	0	0	0	0	0	0
Clarity of Plate Dark Interior	0	0	0	0	0	0	0	0	0	0	0	0
Data Error	0	0	0	0	0	0	0	0	0	0	0	0
Equipment Malfunction	0	0	0	0	0	0	0	0	0	0	0	0
Expired	0	0	0	0	0	0	0	0	0	0	0	0
Exposed	0	0	0	0	0	0	0	0	0	0	0	0
Framing of Car	0	0	0	0	0	0	0	0	0	0	0	0
Framing of Car Framing of Driver	0	0	0	0	0	0	0	0	0	0	0	0
Framing of Plate	0	0	0	0	0	0	0	0	0	0	0	0
Picture Bad	0	0	0	0	0	0	0	0	0	0	0	0
Total	0	0	0	0	0	0	0	0	0	0	0	0
ı olai	U	U	U	U	U	U	U	U	U	U	U	U



Approach Summary Report

Loc 2212: SB Park Presidio Blvd. @ Fulton St.

Events	Jan-17	Feb-17	Mar-17	Apr-17	May-17	Jun-17	Jul-17	Aug-17	Sep-17	Oct-17	Nov-17	Dec-17
Non-Violations	0	0	0	0	0	0	0	0	0	0	0	0
Violations	0	0	0	0	0	0	0	0	0	0	0	0
Total Events	0	0	0	0	0	0	0	0	0	0	0	0
Violations	Jan-17	Feb-17	Mar-17	Apr-17	May-17	Jun-17	Jul-17	Aug-17	Sep-17	Oct-17	Nov-17	Dec-17
Uncontrollable Non-Issued	0	0	0	0	0	0	0	0	0	0	0	0
Controllable Non-Issued	0	0	0	0	0	0	0	0	0	0	0	0
Citations	0	0	0	0	0	0	0	0	0	0	0	0
Daily Average Vehicle Passes	0	0	0	0	0	0	0	0	0	0		0
	0	0	0	0	0	0	0	0	0	0	0	0
Average Violation Speed Average Issued Speed	0	0	0	0	0	0	0	0	0	0	0	0
Average Violation Red Seconds	0.0	0.0	0.0	0.0	0.0	0.0	0.0	0.0	0.0	0.0	0.0	0.0
Average Issued Red Seconds	0.0	0.0	0.0	0.0	0.0	0.0	0.0	0.0	0.0	0.0	0.0	0.0
•												
Calendar Days	31	28	31	30	31	30	31	31	30	31	30	31
Daily Citation Yield	0	0	0	0	0	0	0	0	0	0	0	0
Citiation / Violation Issuance Rate	0%	0%	0%	0%	0%	0%	0%	0%	0%	0%	0%	0%
Controllable Issuance Rate	0%	0%	0%	0%	0%	0%	0%	0%	0%	0%	0%	0%
Non - Violations	Jan-17	Feb-17	Mar-17	Apr-17	May-17	Jun-17	Jul-17	Aug-17	Sep-17	Oct-17	Nov-17	Dec-17
Emergency Vehicle	0	0	0	0	0	0	0	0	0	0	0	0
Funeral/Parade	0	0	0	0	0	0	0	0	0	0	0	0
No Violation Occurred	0	0	0	0	0	0	0	0	0	0	0	0
Officer Present	0	0	0	0	0	0	0	0	0	0	0	0
Other (Non-Violation)	0	0	0	0	0	0	0	0	0	0	0	0
Rear Axle Activation	0	0	0	0	0	0	0	0	0	0	0	0
Right Turn - No Violation	0 0	0 0	0	0 0	0	0 0	0	0	0	0	0	0
Total	_		0 Mar 17	_		_	0	0			_	_
Uncontrollable Non-Issued Violations	Jan-17	Feb-17 0	Mar-17	Apr-17	May-17	Jun-17	Jul-17	Aug-17	Sep-17	Oct-17	Nov-17	Dec-17
Age Mismatch Car Obstructed	0	0	0	0	0	0	0	0	0	0	0	0
DMV No Hit	0	0	0	0	0	0	0	0	0	0	0	0
Driver Obstructed	0	0	0	0	0	0	0	0	0	0	0	0
Framing of Car: Uncontrollable	0	0	0	0	0	0	0	0	0	0	0	0
Gender Match Failure	0	0	0	0	0	0	0	0	0	0	0	0
Glare on Plate	0	0	0	0	0	0	0	0	0	0	0	0
Glare on Windshield	0	0	0	0	0	0	0	0	0	0	0	0
Government Tag	0	0	0	0	0	0	0	0	0	0	0	0
Illegible Plate	0	0	0	0	0	0	0	0	0	0	0	0
Multiple Vehicles	0	0	0	0	0	0	0	0	0	0	0	0
No Plate	0	0	0	0	0	0	0	0	0	0	0	0
Other (Violation)	0	0	0	0	0	0	0	0	0	0	0	0
Out of State Plate	0	0	0	0	0	0	0	0	0	0	0	0
Plate Damaged	0	0	0	0	0	0	0	0	0	0	0	0
Plate Obstructed	0	0	0	0	0	0	0	0	0	0	0	0
Rejected by PD-Other	0	0	0	0	0	0	0	0	0	0	0	0
Vehicle Match Failure	0	0	0	0	0	0	0	0	0	0	0	0
Total	0	0	0	0	0	0	0	0	0	0	0	0
Controllable Non-Issued Violations	Jan-17	Feb-17	Mar-17	Apr-17	May-17	Jun-17	Jul-17	Aug-17	Sep-17	Oct-17	Nov-17	Dec-17
Clarity of Driver	0	0	0	0	0	0	0	0	0	0	0	0
Clarity of Plate	0	0	0	0	0	0	0	0	0	0	0	0
Dark Interior	0	0	0	0	0	0	0	0	0	0	0	0
Data Error	0	0	0	0	0	0	0	0	0	0	0	0
Equipment Malfunction	0	0	0	0	0	0	0	0	0	0	0	0
Expired	0	0	0	0	0	0	0	0	0	0	0	0
Exposed	0	0	0	0	0	0	0	0	0	0	0	0
Framing of Car	0	0	0	0	0	0	0	0	0	0	0	0
Framing of Driver	0	0	0	0	0	0	0	0	0	0	0	0
Framing of Plate	0	0	0	0	0	0	0	0	0	0	0	0
Picture Bad	0	0	0	0	0	0	0	0	0	0	0	0
Total	0	0	0	0	0	0	0	0	0	0	0	0



Approach Summary Report

Loc 2221: NB Park Presidio Blvd. @ Geary Blvd.

Events	Jan-17	Feb-17	Mar-17	Apr-17	May-17	Jun-17	Jul-17	Aug-17	Sep-17	Oct-17	Nov-17	Dec-17
Non-Violations	0	0	0	0	0	0	0	0	0	0	0	0
Violations	0	0	0	0	0	0	0	0	0	0	0	0
Total Events	0	0	0	0	0	0	0	0	0	0	0	0
Violations	Jan-17	Feb-17	Mar-17	Apr-17	May-17	Jun-17	Jul-17	Aug-17	Sep-17	Oct-17	Nov-17	Dec-17
Uncontrollable Non-Issued	0	0	0	0	0	0	0	0	0	0	0	0
Controllable Non-Issued	0	0	0	0	0	0	0	0	0	0	0	0
Citations	0	0	0	0	0	0	0	0	0	0	0	0
Daily Average Vehicle Passes	0	0	0	0	0	0	0	0	0	0		0
	0	0	0	0	0	0	0	0	0	0	0	0
Average Violation Speed Average Issued Speed	0	0	0	0	0	0	0	0	0	0	0	0
Average Violation Red Seconds	0.0	0.0	0.0	0.0	0.0	0.0	0.0	0.0	0.0	0.0	0.0	0.0
Average Issued Red Seconds	0.0	0.0	0.0	0.0	0.0	0.0	0.0	0.0	0.0	0.0	0.0	0.0
•												
Calendar Days	31	28	31	30	31	30	31	31	30	31	30	31
Daily Citation Yield	0	0	0	0	0	0	0	0	0	0	0	0
Citiation / Violation Issuance Rate	0%	0%	0%	0%	0%	0%	0%	0%	0%	0%	0%	0%
Controllable Issuance Rate	0%	0%	0%	0%	0%	0%	0%	0%	0%	0%	0%	0%
Non - Violations	Jan-17	Feb-17	Mar-17	Apr-17	May-17	Jun-17	Jul-17	Aug-17	Sep-17	Oct-17	Nov-17	Dec-17
Emergency Vehicle	0	0	0	0	0	0	0	0	0	0	0	0
Funeral/Parade	0	0	0	0	0	0	0	0	0	0	0	0
No Violation Occurred	0	0	0	0	0	0	0	0	0	0	0	0
Officer Present	0	0	0	0	0	0	0	0	0	0	0	0
Other (Non-Violation)	0	0	0	0	0	0	0	0	0	0	0	0
Rear Axle Activation	0	0	0	0	0	0	0	0	0	0	0	0
Right Turn - No Violation	0 0	0 0	0	0 0	0	0 0	0	0	0	0	0	0
Total	_		0 Mar 17	_		_	0	0			_	_
Uncontrollable Non-Issued Violations	Jan-17	Feb-17 0	Mar-17	Apr-17	May-17	Jun-17	Jul-17	Aug-17	Sep-17	Oct-17	Nov-17	Dec-17
Age Mismatch Car Obstructed	0	0	0	0	0	0	0	0	0	0	0	0
DMV No Hit	0	0	0	0	0	0	0	0	0	0	0	0
Driver Obstructed	0	0	0	0	0	0	0	0	0	0	0	0
Framing of Car: Uncontrollable	0	0	0	0	0	0	0	0	0	0	0	0
Gender Match Failure	0	0	0	0	0	0	0	0	0	0	0	0
Glare on Plate	0	0	0	0	0	0	0	0	0	0	0	0
Glare on Windshield	0	0	0	0	0	0	0	0	0	0	0	0
Government Tag	0	0	0	0	0	0	0	0	0	0	0	0
Illegible Plate	0	0	0	0	0	0	0	0	0	0	0	0
Multiple Vehicles	0	0	0	0	0	0	0	0	0	0	0	0
No Plate	0	0	0	0	0	0	0	0	0	0	0	0
Other (Violation)	0	0	0	0	0	0	0	0	0	0	0	0
Out of State Plate	0	0	0	0	0	0	0	0	0	0	0	0
Plate Damaged	0	0	0	0	0	0	0	0	0	0	0	0
Plate Obstructed	0	0	0	0	0	0	0	0	0	0	0	0
Rejected by PD-Other	0	0	0	0	0	0	0	0	0	0	0	0
Vehicle Match Failure	0	0	0	0	0	0	0	0	0	0	0	0
Total	0	0	0	0	0	0	0	0	0	0	0	0
Controllable Non-Issued Violations	Jan-17	Feb-17	Mar-17	Apr-17	May-17	Jun-17	Jul-17	Aug-17	Sep-17	Oct-17	Nov-17	Dec-17
Clarity of Driver	0	0	0	0	0	0	0	0	0	0	0	0
Clarity of Plate	0	0	0	0	0	0	0	0	0	0	0	0
Dark Interior	0	0	0	0	0	0	0	0	0	0	0	0
Data Error	0	0	0	0	0	0	0	0	0	0	0	0
Equipment Malfunction	0	0	0	0	0	0	0	0	0	0	0	0
Expired	0	0	0	0	0	0	0	0	0	0	0	0
Exposed	0	0	0	0	0	0	0	0	0	0	0	0
Framing of Car	0	0	0	0	0	0	0	0	0	0	0	0
Framing of Driver	0	0	0	0	0	0	0	0	0	0	0	0
Framing of Plate	0	0	0	0	0	0	0	0	0	0	0	0
Picture Bad	0	0	0	0	0	0	0	0	0	0	0	0
Total	0	0	0	0	0	0	0	0	0	0	0	0



Approach Summary Report

Loc 2222: SB Park Presidio Blvd. @ Geary Blvd.

Events	Jan-17	Feb-17	Mar-17	Apr-17	May-17	Jun-17	Jul-17	Aug-17	Sep-17	Oct-17	Nov-17	Dec-17
Non-Violations	0	0	0	0	0	0	0	0	0	0	0	0
Violations	0	0	0	0	0	0	0	0	0	0	0	0
Total Events	0	0	0	0	0	0	0	0	0	0	0	0
Violations	Jan-17	Feb-17	Mar-17	Apr-17	May-17	Jun-17	Jul-17	Aug-17	Sep-17	Oct-17	Nov-17	Dec-17
Uncontrollable Non-Issued	0	0	0	0	0	0	0	0	0	0	0	0
Controllable Non-Issued	0	0	0	0	0	0	0	0	0	0	0	0
Citations	0	0	0	0	0	0	0	0	0	0	0	0
Daily Average Vehicle Passes	0	0	0	0	0	0	0	0	0	0		0
	0	0	0	0	0	0	0	0	0	0	0	0
Average Violation Speed Average Issued Speed	0	0	0	0	0	0	0	0	0	0	0	0
Average Violation Red Seconds	0.0	0.0	0.0	0.0	0.0	0.0	0.0	0.0	0.0	0.0	0.0	0.0
Average Issued Red Seconds	0.0	0.0	0.0	0.0	0.0	0.0	0.0	0.0	0.0	0.0	0.0	0.0
•												
Calendar Days	31	28	31	30	31	30	31	31	30	31	30	31
Daily Citation Yield	0	0	0	0	0	0	0	0	0	0	0	0
Citiation / Violation Issuance Rate	0%	0%	0%	0%	0%	0%	0%	0%	0%	0%	0%	0%
Controllable Issuance Rate	0%	0%	0%	0%	0%	0%	0%	0%	0%	0%	0%	0%
Non - Violations	Jan-17	Feb-17	Mar-17	Apr-17	May-17	Jun-17	Jul-17	Aug-17	Sep-17	Oct-17	Nov-17	Dec-17
Emergency Vehicle	0	0	0	0	0	0	0	0	0	0	0	0
Funeral/Parade	0	0	0	0	0	0	0	0	0	0	0	0
No Violation Occurred	0	0	0	0	0	0	0	0	0	0	0	0
Officer Present	0	0	0	0	0	0	0	0	0	0	0	0
Other (Non-Violation)	0	0	0	0	0	0	0	0	0	0	0	0
Rear Axle Activation	0	0	0	0	0	0	0	0	0	0	0	0
Right Turn - No Violation	0 0	0 0	0	0 0	0	0 0	0	0	0	0	0	0
Total	_		0 Mar 17	_		_	0	0			_	_
Uncontrollable Non-Issued Violations	Jan-17	Feb-17 0	Mar-17	Apr-17	May-17	Jun-17	Jul-17	Aug-17	Sep-17	Oct-17	Nov-17	Dec-17
Age Mismatch Car Obstructed	0	0	0	0	0	0	0	0	0	0	0	0
DMV No Hit	0	0	0	0	0	0	0	0	0	0	0	0
Driver Obstructed	0	0	0	0	0	0	0	0	0	0	0	0
Framing of Car: Uncontrollable	0	0	0	0	0	0	0	0	0	0	0	0
Gender Match Failure	0	0	0	0	0	0	0	0	0	0	0	0
Glare on Plate	0	0	0	0	0	0	0	0	0	0	0	0
Glare on Windshield	0	0	0	0	0	0	0	0	0	0	0	0
Government Tag	0	0	0	0	0	0	0	0	0	0	0	0
Illegible Plate	0	0	0	0	0	0	0	0	0	0	0	0
Multiple Vehicles	0	0	0	0	0	0	0	0	0	0	0	0
No Plate	0	0	0	0	0	0	0	0	0	0	0	0
Other (Violation)	0	0	0	0	0	0	0	0	0	0	0	0
Out of State Plate	0	0	0	0	0	0	0	0	0	0	0	0
Plate Damaged	0	0	0	0	0	0	0	0	0	0	0	0
Plate Obstructed	0	0	0	0	0	0	0	0	0	0	0	0
Rejected by PD-Other	0	0	0	0	0	0	0	0	0	0	0	0
Vehicle Match Failure	0	0	0	0	0	0	0	0	0	0	0	0
Total	0	0	0	0	0	0	0	0	0	0	0	0
Controllable Non-Issued Violations	Jan-17	Feb-17	Mar-17	Apr-17	May-17	Jun-17	Jul-17	Aug-17	Sep-17	Oct-17	Nov-17	Dec-17
Clarity of Driver	0	0	0	0	0	0	0	0	0	0	0	0
Clarity of Plate	0	0	0	0	0	0	0	0	0	0	0	0
Dark Interior	0	0	0	0	0	0	0	0	0	0	0	0
Data Error	0	0	0	0	0	0	0	0	0	0	0	0
Equipment Malfunction	0	0	0	0	0	0	0	0	0	0	0	0
Expired	0	0	0	0	0	0	0	0	0	0	0	0
Exposed	0	0	0	0	0	0	0	0	0	0	0	0
Framing of Car	0	0	0	0	0	0	0	0	0	0	0	0
Framing of Driver	0	0	0	0	0	0	0	0	0	0	0	0
Framing of Plate	0	0	0	0	0	0	0	0	0	0	0	0
Picture Bad	0	0	0	0	0	0	0	0	0	0	0	0
Total	0	0	0	0	0	0	0	0	0	0	0	0



Approach Summary Report

Loc 2233: EB Geary Blvd. @ Park Presidio Blvd.

Events	Jan-17	Feb-17	Mar-17	Apr-17	May-17	Jun-17	Jul-17	Aug-17	Sep-17	Oct-17	Nov-17	Dec-17
Non-Violations	0	0	0	0	0	0	0	0	0	0	0	0
Violations	0	0	0	0	0	0	0	0	0	0	0	0
Total Events	0	0	0	0	0	0	0	0	0	0	0	0
Violations	Jan-17	Feb-17	Mar-17	Apr-17	May-17	Jun-17	Jul-17	Aug-17	Sep-17	Oct-17	Nov-17	Dec-17
Uncontrollable Non-Issued	0	0	0	0	0	0	0	0	0	0	0	0
Controllable Non-Issued	0	0	0	0	0	0	0	0	0	0	0	0
Citations	0	0	0	0	0	0	0	0	0	0	0	0
Daily Average Vehicle Passes	0	0	0	0	0	0	0	0	0	0		0
	0	0	0	0	0	0	0	0	0	0	0	0
Average Violation Speed Average Issued Speed	0	0	0	0	0	0	0	0	0	0	0	0
Average Violation Red Seconds	0.0	0.0	0.0	0.0	0.0	0.0	0.0	0.0	0.0	0.0	0.0	0.0
Average Issued Red Seconds	0.0	0.0	0.0	0.0	0.0	0.0	0.0	0.0	0.0	0.0	0.0	0.0
•												
Calendar Days	31	28	31	30	31	30	31	31	30	31	30	31
Daily Citation Yield	0	0	0	0	0	0	0	0	0	0	0	0
Citiation / Violation Issuance Rate	0%	0%	0%	0%	0%	0%	0%	0%	0%	0%	0%	0%
Controllable Issuance Rate	0%	0%	0%	0%	0%	0%	0%	0%	0%	0%	0%	0%
Non - Violations	Jan-17	Feb-17	Mar-17	Apr-17	May-17	Jun-17	Jul-17	Aug-17	Sep-17	Oct-17	Nov-17	Dec-17
Emergency Vehicle	0	0	0	0	0	0	0	0	0	0	0	0
Funeral/Parade	0	0	0	0	0	0	0	0	0	0	0	0
No Violation Occurred	0	0	0	0	0	0	0	0	0	0	0	0
Officer Present	0	0	0	0	0	0	0	0	0	0	0	0
Other (Non-Violation)	0	0	0	0	0	0	0	0	0	0	0	0
Rear Axle Activation	0	0	0	0	0	0	0	0	0	0	0	0
Right Turn - No Violation	0 0	0 0	0	0 0	0	0 0	0	0	0	0	0	0
Total	_		0 Mar 17	_		_	0	0			_	_
Uncontrollable Non-Issued Violations	Jan-17	Feb-17 0	Mar-17	Apr-17	May-17	Jun-17	Jul-17	Aug-17	Sep-17	Oct-17	Nov-17	Dec-17
Age Mismatch Car Obstructed	0	0	0	0	0	0	0	0	0	0	0	0
DMV No Hit	0	0	0	0	0	0	0	0	0	0	0	0
Driver Obstructed	0	0	0	0	0	0	0	0	0	0	0	0
Framing of Car: Uncontrollable	0	0	0	0	0	0	0	0	0	0	0	0
Gender Match Failure	0	0	0	0	0	0	0	0	0	0	0	0
Glare on Plate	0	0	0	0	0	0	0	0	0	0	0	0
Glare on Windshield	0	0	0	0	0	0	0	0	0	0	0	0
Government Tag	0	0	0	0	0	0	0	0	0	0	0	0
Illegible Plate	0	0	0	0	0	0	0	0	0	0	0	0
Multiple Vehicles	0	0	0	0	0	0	0	0	0	0	0	0
No Plate	0	0	0	0	0	0	0	0	0	0	0	0
Other (Violation)	0	0	0	0	0	0	0	0	0	0	0	0
Out of State Plate	0	0	0	0	0	0	0	0	0	0	0	0
Plate Damaged	0	0	0	0	0	0	0	0	0	0	0	0
Plate Obstructed	0	0	0	0	0	0	0	0	0	0	0	0
Rejected by PD-Other	0	0	0	0	0	0	0	0	0	0	0	0
Vehicle Match Failure	0	0	0	0	0	0	0	0	0	0	0	0
Total	0	0	0	0	0	0	0	0	0	0	0	0
Controllable Non-Issued Violations	Jan-17	Feb-17	Mar-17	Apr-17	May-17	Jun-17	Jul-17	Aug-17	Sep-17	Oct-17	Nov-17	Dec-17
Clarity of Driver	0	0	0	0	0	0	0	0	0	0	0	0
Clarity of Plate	0	0	0	0	0	0	0	0	0	0	0	0
Dark Interior	0	0	0	0	0	0	0	0	0	0	0	0
Data Error	0	0	0	0	0	0	0	0	0	0	0	0
Equipment Malfunction	0	0	0	0	0	0	0	0	0	0	0	0
Expired	0	0	0	0	0	0	0	0	0	0	0	0
Exposed	0	0	0	0	0	0	0	0	0	0	0	0
Framing of Car	0	0	0	0	0	0	0	0	0	0	0	0
Framing of Driver	0	0	0	0	0	0	0	0	0	0	0	0
Framing of Plate	0	0	0	0	0	0	0	0	0	0	0	0
Picture Bad	0	0	0	0	0	0	0	0	0	0	0	0
Total	0	0	0	0	0	0	0	0	0	0	0	0



Approach Summary Report

Loc 2234: WB Geary Blvd. @ Park Presidio Blvd.


Events	Jan-17	Feb-17	Mar-17	Apr-17	May-17	Jun-17	Jul-17	Aug-17	Sep-17	Oct-17	Nov-17	Dec-17
Non-Violations	0	0	0	0	0	0	0	0	0	0	0	0
Violations	0	0	0	0	0	0	0	0	0	0	0	0
Total Events	0	0	0	0	0	0	0	0	0	0	0	0
Violations	Jan-17	Feb-17	Mar-17	Apr-17	May-17	Jun-17	Jul-17	Aug-17	Sep-17	Oct-17	Nov-17	Dec-17
Uncontrollable Non-Issued	0	0	0	0	0	0	0	0	0	0	0	0
Controllable Non-Issued	0	0	0	0	0	0	0	0	0	0	0	0
Citations	0	0	0	0	0	0	0	0	0	0	0	0
Daily Average Vehicle Passes	0	0	0	0	0	0	0	0	0	0	0	0
Average Violation Speed	0	0	0	0	0	0	0	0	0	0	0	0
Average Issued Speed	0	0	0	0	0	0	0	0	0	0	0	0
Average Violation Red Seconds	0.0	0.0	0.0	0.0	0.0	0.0	0.0	0.0	0.0	0.0	0.0	0.0
Average Issued Red Seconds	0.0	0.0	0.0	0.0	0.0	0.0	0.0	0.0	0.0	0.0	0.0	0.0
Ü												
Calendar Days	31	28	31	30	31	30	31	31	30	31	30	31
Daily Citation Yield	0	0	0	0	0	0	0	0	0	0	0	0
Citiation / Violation Issuance Rate	0%	0%	0%	0%	0%	0%	0%	0%	0%	0%	0%	0%
Controllable Issuance Rate	0%	0%	0%	0%	0%	0%	0%	0%	0%	0%	0%	0%
Non - Violations	Jan-17	Feb-17	Mar-17	Apr-17	May-17	Jun-17	Jul-17	Aug-17	Sep-17	Oct-17	Nov-17	Dec-17
Emergency Vehicle Funeral/Parade	0	0	0	0	0	0	0	0	0	0	0	0
No Violation Occurred	0	0	0	0	0	0	0	0	0	0	0	0
	0	0	0	0	0	0	0	0	0		0	0
Officer Present Other (Non-Violation)	0	0	0	0	0	0	0	0	0	0	0	0
Rear Axle Activation	0	0	0	0	0	0	0	0	0	0	0	0
Right Turn - No Violation	0	0	0	0	0	0	0	0	0	0	0	0
Total	0	0	0	0	0	0	0	0	0	0	0	0
Uncontrollable Non-Issued Violations	Jan-17	Feb-17	Mar-17	Apr-17	May-17	Jun-17	Jul-17	Aug-17	Sep-17	Oct-17	Nov-17	Dec-17
Age Mismatch	0	0	0	0	0	0	0	0	0	0	0	0
Car Obstructed	0	0	0	0	0	0	0	0	0	0	0	0
DMV No Hit	0	0	0	0	0	0	0	0	0	0	0	0
Driver Obstructed	0	0	0	0	0	0	0	0	0	0	0	0
Framing of Car: Uncontrollable	0	0	0	0	0	0	0	0	0	0	0	0
Gender Match Failure	0	0	0	0	0	0	0	0	0	0	0	0
Glare on Plate	0	0	0	0	0	0	0	0	0	0	0	0
Glare on Windshield	0	0	0	0	0	0	0	0	0	0	0	0
Government Tag	0	0	0	0	0	0	0	0	0	0	0	0
Illegible Plate	0	0	0	0	0	0	0	0	0	0	0	0
Multiple Vehicles	0	0	0	0	0	0	0	0	0	0	0	0
No Plate	0	0	0	0	0	0	0	0	0	0	0	0
Other (Violation)	0	0	0	0	0	0	0	0	0	0	0	0
Out of State Plate	0	0	0	0	0	0	0	0	0	0	0	0
Plate Damaged	0	0	0	0	0	0	0	0	0	0	0	0
Plate Obstructed	0	0	0	0	0	0	0	0	0	0	0	0
Rejected by PD-Other	0	0	0	0	0	0	0	0	0	0	0	0
Vehicle Match Failure	0	0	0	0	0	0	0	0	0	0	0	0
Total	0	0	0	0	0 May 47	0	0	0	0	0	0	0
Controllable Non-Issued Violations	Jan-17	Feb-17	Mar-17	Apr-17	May-17	Jun-17	Jul-17	Aug-17	Sep-17	Oct-17	Nov-17	Dec-17
Clarity of Driver	0	0	0	0	0	0	0	0	0	0	0	0
Clarity of Plate Dark Interior	0	0	0	0	0	0	0	0	0	0	0	0
Data Error	0	0	0	0	0	0	0	0	0	0	0	0
Equipment Malfunction	0	0	0	0	0	0	0	0	0	0	0	0
Expired	0	0	0	0	0	0	0	0	0	0	0	0
Exposed	0	0	0	0	0	0	0	0	0	0	0	0
Framing of Car	0	0	0	0	0	0	0	0	0	0	0	0
Framing of Car Framing of Driver	0	0	0	0	0	0	0	0	0	0	0	0
Framing of Plate	0	0	0	0	0	0	0	0	0	0	0	0
Picture Bad	0	0	0	0	0	0	0	0	0	0	0	0
Total	0	0	0	0	0	0	0	0	0	0	0	0
ı olai	U	U	U	U	U	U	U	U	U	U	U	U



Approach Summary Report

Loc 2241: NB Park Presidio Blvd. @ Lake St.

Events	Jan-17	Feb-17	Mar-17	Apr-17	May-17	Jun-17	Jul-17	Aug-17	Sep-17	Oct-17	Nov-17	Dec-17
Non-Violations	36	412	14	20	5	27	56	10	23	47	28	0
Violations	45	24	24	1	17	29	54	61	72	65	55	0
Total Events	81	436	38	21	22	56	110	71	95	112	83	0
Violations	Jan-17	Feb-17	Mar-17	Apr-17	May-17	Jun-17	Jul-17	Aug-17	Sep-17	Oct-17	Nov-17	Dec-17
Uncontrollable Non-Issued	25	16	12	0	6	20	37	41	52	59	38	0
Controllable Non-Issued	5	7	12	1	9	6	14	10	16	6	15	0
Citations	15	1	0	0	2	3	2	7	4	0	2	0
Daily Average Vehicle Passes	18,540	25,496	22,683	21,228	26,676	18,383	19,257	25,401	28,974	31,105	0	0
Average Violation Speed	0	0	0	0	0	0	0	0	0	0	0	0
Average Issued Speed	0	0	0	0	0	0	0	0	0	0	0	0
Average Violation Red Seconds	0.0	0.0	0.0	0.0	0.0	0.0	0.0	0.0	0.0	0.0	0.0	0.0
Average Issued Red Seconds	0.0	0.0	0.0	0.0	0.0	0.0	0.0	0.0	0.0	0.0	0.0	0.0
Calendar Days	31	28	31	30	31	30	31	31	30	31	30	31
Daily Citation Yield	0	0	0	0	0	0	0	0	0	0	0	0
Citiation / Violation Issuance Rate	33%	4%	0%	0%	12%	10%	4%	11%	6%	0%	4%	0%
Controllable Issuance Rate	89%	71%	0%	0%	47%	33%	13%	41%	20%	0%	12%	0%
Non - Violations	Jan-17	Feb-17	Mar-17	Apr-17	May-17	Jun-17	Jul-17	Aug-17	Sep-17	Oct-17	Nov-17	Dec-17
Emergency Vehicle	0	2	2	0	0	1 1	0	1 Aug-17	3eμ-17	26	3	0
Funeral/Parade	0	0	0	5	0	0	0	0	0	0	0	0
No Violation Occurred	36	409	12	15	5	0	54	8	20	0	25	0
Officer Present	0	0	0	0	0	0	0	0	0	0	0	0
Other (Non-Violation)	0	0	0	0	0	26	0	0	0	21	0	0
Rear Axle Activation	0	1	0	0	0	0	2	0	0	0	0	0
Right Turn - No Violation	0	0	0	0	0	0	0	0	0	0	0	0
Total	36	412	14	20	5	27	56	9	21	47	28	0
Uncontrollable Non-Issued Violations	Jan-17	Feb-17	Mar-17	Apr-17	May-17	Jun-17	Jul-17	Aug-17	Sep-17	Oct-17	Nov-17	Dec-17
Age Mismatch	0	0	0	0	0	0	0	0	0	0	0	0
Car Obstructed	0	0	1	0	2	2	1	1	1	1	0	0
DMV No Hit	8	1	1	0	0	0	6	3	0	1	0	0
Driver Obstructed	0	0	1	0	0	0	2	0	1	1	1	0
Framing of Car: Uncontrollable	2	1	3	0	2	3	7	15	25	15	7	0
Gender Match Failure	4	4	0	0	0	0	2	0	4	3	0	0
Glare on Plate	0	0	0	0	0	0	0	0	0	0	0	0
Glare on Windshield	4	6	5	0	0	1	4	3	6	0	2	0
Government Tag	1	0	0	0	0	0	0	0	0	0	0	0
Illegible Plate	1	1	0	0	0	0	3	10	7	4	0	0
Multiple Vehicles	0	0	0	0	0	0	0	0	0	0	0	0
No Plate	1	1	0	0	1	13	8	7	8	13	14	0
Other (Violation)	0	0	0	0	0	0	1	0	0	18	10	0
Out of State Plate	1	1	0	0	0	1	2	1	0	3	3	0
Plate Damaged	0	0	0	0	0	0	0	0	0	0	0	0
Plate Obstructed	0	1	1	0	0	0	1	0	0	0	0	0
Rejected by PD-Other Vehicle Match Failure	3 0	0	0	0	0	0	0	0	0	0	0	0
Total	2 5	16	1 2	0	6	20	37	41	52	59	3 8	0
Controllable Non-Issued Violations	25 Jan-17	Feb-17	Mar-17	Apr-17	May-17	J un-17	Jul-17	41 Aug-17	Sep-17	Oct-17	Nov-17	Dec-17
Clarity of Driver	1	2	1	1	3	3	3	2	7	3	0	0
Clarity of Plate	0	0	0	0	0	0	0	0	0	0	0	0
Dark Interior	1	3	6	0	2	0	3	1	4	2	3	0
Data Error	0	0	2	0	0	0	0	0	0	0	0	0
Equipment Malfunction	0	0	0	0	0	0	0	0	0	0	1	0
Expired	0	0	0	0	0	0	0	0	0	0	11	0
Exposed	0	2	1	0	2	0	1	2	2	0	0	0
Framing of Car	0	0	0	0	0	0	0	0	1	0	0	0
Framing of Driver	0	0	0	0	0	0	0	0	0	0	0	0
Framing of Plate	0	0	0	0	0	0	0	0	0	0	0	0
Picture Bad	3	0	2	0	2	3	7	5	2	1	0	0
Total	5	7	12	1	9	6	14	10	16	6	15	0



Loc 2242: SB Park Presidio Blvd. @ Lake St.

Events	Jan-17	Feb-17	Mar-17	Apr-17	May-17	Jun-17	Jul-17	Aug-17	Sep-17	Oct-17	Nov-17	Dec-17
Non-Violations	10	131	156	87	57	103	84	88	99	108	80	26
Violations	0	37	50	47	96	114	89	79	53	48	49	5
Total Events	10	168	206	134	153	217	173	167	152	156	129	31
Violations	Jan-17	Feb-17	Mar-17	Apr-17	May-17	Jun-17	Jul-17	Aug-17	Sep-17	Oct-17	Nov-17	Dec-17
Uncontrollable Non-Issued	0	12	19	39	61	80	64	31	33	32	32	3
Controllable Non-Issued	0	25	28	8	34	29	24	48	20	16	17	2
Citations	0	0	3	0	1	5	1	0	0	0	0	0
Daily Average Vehicle Passes	0	0	0	0	0	17,518	17,026	19,744	21,504	24,592	0	0
Average Violation Speed	0	0	0	0	0	0	0	0	0	0	0	0
Average Issued Speed	0	0	0	0	0	0	0	0	0	0	0	0
Average Violation Red Seconds	0.0	0.0	0.0	0.0	0.0	0.0	0.0	0.0	0.0	0.0	0.0	0.0
Average Issued Red Seconds	0.0	0.0	0.0	0.0	0.0	0.0	0.0	0.0	0.0	0.0	0.0	0.0
Calendar Days	31	28	31	30	31	30	31	31	30	31	30	31
Daily Citation Yield	0	0	0	0	0	0	0	0	0	0	0	0
Citiation / Violation Issuance Rate	0%	0%	6%	0%	1%	4%	1%	0%	0%	0%	0%	0%
Controllable Issuance Rate	0%	0%	44%	0%	65%	15%	4%	0%	0%	0%	0%	0%
Non - Violations	Jan-17	Feb-17	Mar-17	Apr-17	May-17	Jun-17	Jul-17	Aug-17	Sep-17	Oct-17	Nov-17	Dec-17
Emergency Vehicle	0	1	2	0	0	2	1	0	2	0	0	0
Funeral/Parade	0	0	0	0	0	0	0	0	0	0	0	0
No Violation Occurred	10	130	154	87	57	99	82	88	97	107	80	26
Officer Present	0	0	0	0	0	0	0	0	0	0	0	0
Other (Non-Violation)	0	0	0	0	0	0	0	0	0	0	0	0
Rear Axle Activation	0	0	0	0	0	2	1	0	0	1	0	0
Right Turn - No Violation	0	0	0	0	0	0	0	0	0	0	0	0
Total	10	131	156	87	57	103	84	88	99	108	80	26
Uncontrollable Non-Issued Violations	Jan-17	Feb-17	Mar-17	Apr-17	May-17	Jun-17	Jul-17	Aug-17	Sep-17	Oct-17	Nov-17	Dec-17
Age Mismatch	0	0	0	0	0	0	0	0	0	0	0	0
Car Obstructed	0	0	2	2	3	4	0	0	2	1	0	0
DMV No Hit	0	0	1	0	1	2	0	0	0	0	0	0
Driver Obstructed	0	0	1	0	0	1	0	0	1	1	1	0
Framing of Car: Uncontrollable	0	6	2	34	45	49	43	33	22	16	20	0
Gender Match Failure	0	0	2	0	0	0	2	0	0	1	0	0
Glare on Plate	0	0	0	0	0	0	0	0	0	0	0	0
Glare on Windshield	0	4	7	0	3	2	3	0	0	0	0	0
Government Tag	0	0	0	0	0	0	0	0	0	0	0	0
Illegible Plate	0	0	2	0	0	0	1	0	1	0		1
Multiple Vehicles	0			_	_	_		_	_	^	-	0
No Plate	^		0	0	0	0	0	0	0	0	0	0
Oth () (: - - t :)	0	1	1	3	6	14	8	14	7	8	0	2
Other (Violation)	0	1 0	1 0	3	6	14	8	14	7	8 5	0 9 1	2
Out of State Plate	0	1 0 1	1 0 1	3 0 0	6 0 3	14 0 3	8 0 6	14 0 1	7 0 0	8 5 0	0 9 1 0	2 0 0
Out of State Plate Plate Damaged	0 0	1 0 1 0	1 0 1 0	3 0 0	6 0 3 0	14 0 3 0	8 0 6 0	14 0 1 0	7 0 0 0	8 5 0	0 9 1 0	2 0 0 0
Out of State Plate Plate Damaged Plate Obstructed	0 0 0 0	1 0 1 0	1 0 1 0	3 0 0 0	6 0 3 0	14 0 3 0	8 0 6 0	14 0 1 0	7 0 0 0 0	8 5 0 0	0 9 1 0 0	2 0 0 0
Out of State Plate Plate Damaged Plate Obstructed Rejected by PD-Other	0 0 0 0	1 0 1 0 0	1 0 1 0 0	3 0 0 0 0	6 0 3 0 0	14 0 3 0 1 4	8 0 6 0 0	14 0 1 0 0 0	7 0 0 0 0 0	8 5 0 0 0	0 9 1 0 0 0	2 0 0 0 0
Out of State Plate Plate Damaged Plate Obstructed Rejected by PD-Other Vehicle Match Failure	0 0 0 0	1 0 1 0 0 0	1 0 1 0 0 0	3 0 0 0 0 0	6 0 3 0 0 0	14 0 3 0 1 4 0	8 0 6 0 0 1	14 0 1 0 0 0	7 0 0 0 0 0	8 5 0 0 0 0	0 9 1 0 0 0	2 0 0 0 0 0
Out of State Plate Plate Damaged Plate Obstructed Rejected by PD-Other Vehicle Match Failure Total	0 0 0 0 0 0	1 0 1 0 0 0 0 0	1 0 1 0 0 0 0	3 0 0 0 0 0 0 0 0 39	6 0 3 0 0 0 0	14 0 3 0 1 4 0 80	8 0 6 0 0 1 0 64	14 0 1 0 0 0 0 0 48	7 0 0 0 0 0 0 0	8 5 0 0 0 0 0 0 32	0 9 1 0 0 0 1 0 32	2 0 0 0 0 0 0
Out of State Plate Plate Damaged Plate Obstructed Rejected by PD-Other Vehicle Match Failure Total Controllable Non-Issued Violations	0 0 0 0	1 0 1 0 0 0 0 0 0 12	1 0 1 0 0 0	3 0 0 0 0 0 0 0 0 0 39 Apr-17	6 0 3 0 0 0 0 0 61 May-17	14 0 3 0 1 4 0 80 Jun-17	8 0 6 0 0 1 0 64 Jul-17	14 0 1 0 0 0 0 0 0 48 Aug-17	7 0 0 0 0 0 0 0 0 33 Sep-17	8 5 0 0 0 0 0 0 0 32 Oct-17	0 9 1 0 0 0 1 0 32 Nov-17	2 0 0 0 0 0
Out of State Plate Plate Damaged Plate Obstructed Rejected by PD-Other Vehicle Match Failure Total	0 0 0 0 0 0 0 0 0	1 0 1 0 0 0 0 0	1 0 1 0 0 0 0 0 0 19	3 0 0 0 0 0 0 0 0 39	6 0 3 0 0 0 0	14 0 3 0 1 4 0 80	8 0 6 0 0 1 0 64	14 0 1 0 0 0 0 0 48	7 0 0 0 0 0 0 0	8 5 0 0 0 0 0 0 32	0 9 1 0 0 0 1 0 32	0 0 0 0 0 0 0 0 0 3
Out of State Plate Plate Damaged Plate Obstructed Rejected by PD-Other Vehicle Match Failure Total Controllable Non-Issued Violations Clarity of Driver	0 0 0 0 0 0 0 0 0 0	1 0 1 0 0 0 0 0 12 Feb-17	1 0 1 0 0 0 0 0 0 19 Mar-17	3 0 0 0 0 0 0 0 0 39 Apr-17	6 0 3 0 0 0 0 0 61 May-17	14 0 3 0 1 4 0 80 Jun-17	8 0 6 0 0 1 0 64 Jul-17 6	14 0 1 0 0 0 0 0 0 48 Aug-17	7 0 0 0 0 0 0 0 33 Sep-17	8 5 0 0 0 0 0 0 0 32 Oct-17	0 9 1 0 0 0 1 0 32 Nov-17	0 0 0 0 0 0 0 0 0 0 0 0
Out of State Plate Plate Damaged Plate Obstructed Rejected by PD-Other Vehicle Match Failure Total Controllable Non-Issued Violations Clarity of Driver Clarity of Plate	0 0 0 0 0 0 0 0 0 0 0 0	1 0 1 0 0 0 0 0 12 Feb-17 5	1 0 1 0 0 0 0 0 19 Mar-17 7	3 0 0 0 0 0 0 0 39 Apr-17 0	6 0 3 0 0 0 0 61 May-17 5	14 0 3 0 1 4 0 80 Jun-17 4	8 0 6 0 0 1 0 64 Jul-17 6	14 0 1 0 0 0 0 0 48 Aug-17 4	7 0 0 0 0 0 0 0 0 33 Sep-17	8 5 0 0 0 0 0 0 0 32 Oct-17 3 0 0	0 9 1 0 0 0 1 0 32 Nov-17	2 0 0 0 0 0 0 0 0 3 Dec-17
Out of State Plate Plate Damaged Plate Obstructed Rejected by PD-Other Vehicle Match Failure Total Controllable Non-Issued Violations Clarity of Driver Clarity of Plate Dark Interior	0 0 0 0 0 0 0 0 0 0 Jan-17 0	1 0 1 0 0 0 0 0 12 Feb-17 5 0	1 0 1 0 0 0 0 0 19 Mar-17 7 0	3 0 0 0 0 0 0 0 39 Apr-17 0	6 0 3 0 0 0 0 61 May-17 5 1	14 0 3 0 1 4 0 80 Jun-17 4 0	8 0 6 0 0 1 0 64 Jul-17 6 0 7	14 0 1 0 0 0 0 0 48 Aug-17 4 0	7 0 0 0 0 0 0 0 33 Sep-17 3 0	8 5 0 0 0 0 0 0 0 32 Oct-17 3 0 0 11	0 9 1 0 0 0 1 0 32 Nov-17 0 0	2 0 0 0 0 0 0 0 3 Dec-17 0
Out of State Plate Plate Damaged Plate Obstructed Rejected by PD-Other Vehicle Match Failure Total Controllable Non-Issued Violations Clarity of Driver Clarity of Plate Dark Interior Data Error	0 0 0 0 0 0 0 0 0 Jan-17 0 0	1 0 1 0 0 0 0 0 12 Feb-17 5 0	1 0 1 0 0 0 0 0 19 Mar-17 7 0 18	3 0 0 0 0 0 0 0 39 Apr-17 0 0 4	6 0 3 0 0 0 0 61 May-17 5 1 17	14 0 3 0 1 4 0 80 Jun-17 4 0 15	8 0 6 0 0 1 0 64 Jul-17 6 0 7	14 0 1 0 0 0 0 48 Aug-17 4 0 20	7 0 0 0 0 0 0 0 33 Sep-17 3 0	8 5 0 0 0 0 0 0 32 Oct-17 3 0 11 0	0 9 1 0 0 0 1 0 32 Nov-17 0 0 15	2 0 0 0 0 0 0 0 3 Dec-17 0 0 2
Out of State Plate Plate Damaged Plate Obstructed Rejected by PD-Other Vehicle Match Failure Total Controllable Non-Issued Violations Clarity of Driver Clarity of Plate Dark Interior Data Error Equipment Malfunction Expired Exposed	0 0 0 0 0 0 0 0 Jan-17 0 0 0	1 0 1 0 0 0 0 0 12 Feb-17 5 0 18	1 0 1 0 0 0 0 0 19 Mar-17 7 0 18 0	3 0 0 0 0 0 0 0 39 Apr-17 0 0 4 1	6 0 3 0 0 0 0 61 May-17 5 1 17 0	14 0 3 0 1 4 0 80 Jun-17 4 0 15 0	8 0 6 0 0 1 0 64 Jul-17 6 0 7	14 0 1 0 0 0 0 48 Aug-17 4 0 20 0	7 0 0 0 0 0 0 33 Sep-17 3 0 16	8 5 0 0 0 0 0 0 32 Oct-17 3 0 11 0 0 0	0 9 1 0 0 0 1 0 32 Nov-17 0 0 0 15 1	2 0 0 0 0 0 0 3 Dec-17 0 0 2
Out of State Plate Plate Damaged Plate Obstructed Rejected by PD-Other Vehicle Match Failure Total Controllable Non-Issued Violations Clarity of Driver Clarity of Plate Dark Interior Data Error Equipment Malfunction Expired Exposed Framing of Car	0 0 0 0 0 0 0 0 Jan-17 0 0 0	1 0 1 0 0 0 0 0 12 Feb-17 5 0 18 0	1 0 0 1 0 0 0 0 19 Mar-17 7 0 18 0 0 0 0 0	3 0 0 0 0 0 0 39 Apr-17 0 4 1	6 0 3 0 0 0 0 61 May-17 5 1 17 0	14 0 3 0 1 4 0 80 Jun-17 4 0 15 0	8 0 6 0 0 1 0 64 Jul-17 6 0 7 0	14 0 1 0 0 0 0 0 48 Aug-17 4 0 0 0 0 0 0 0 0 0 0 0 0 0	7 0 0 0 0 0 0 33 Sep-17 3 0 16 0	8 5 0 0 0 0 32 Oct-17 3 0 111 0	0 9 1 0 0 0 1 0 32 Nov-17 0 0 15 1	2 0 0 0 0 0 0 3 Dec-17 0 0 2 0
Out of State Plate Plate Damaged Plate Obstructed Rejected by PD-Other Vehicle Match Failure Total Controllable Non-Issued Violations Clarity of Driver Clarity of Plate Dark Interior Data Error Equipment Malfunction Expired Exposed Framing of Car Framing of Driver	0 0 0 0 0 0 0 0 Jan-17 0 0 0 0 0	1 0 0 1 0 0 0 0 1 1 8 0 0 0 0 1 1 0 0 0 0	1 0 0 1 0 0 0 0 0 19 0 18 0 0 0 0 0 0 0 0 0 0 0 0 0 0 0 0 0	3 0 0 0 0 0 0 39 Apr-17 0 0 4 1 0 0 2	6 0 3 0 0 0 0 61 May-17 5 1 17 0 0 0 5	14 0 3 0 1 4 0 80 Jun-17 4 0 15 0 0 0 2	8 0 6 0 1 0 64 Jul-17 6 0 7 0 0 0 4	14 0 1 0 0 0 0 0 48 Aug-17 4 0 20 0 0 0 0	7 0 0 0 0 0 0 33 Sep-17 3 0 16 0 0 0	8 5 0 0 0 0 32 Oct-17 3 0 11 0 0 0	0 9 1 0 0 0 1 0 32 Nov-17 0 0 15 1 0 0	2 0 0 0 0 0 0 0 3 Dec-17 0 0 2 0 0 0
Out of State Plate Plate Damaged Plate Obstructed Rejected by PD-Other Vehicle Match Failure Total Controllable Non-Issued Violations Clarity of Driver Clarity of Plate Dark Interior Data Error Equipment Malfunction Expired Exposed Framing of Car Framing of Plate Framing of Plate	0 0 0 0 0 0 0 0 Jan-17 0 0 0 0 0 0 0 0 0 0 0 0 0 0 0 0 0 0 0	1 0 0 1 0 0 0 0 1 1 0 0 0 0 0 0 0 0 0 0	1 0 0 1 0 0 0 0 0 19 0 0 0 0 0 0 0 0 0 0	3 0 0 0 0 0 0 39 Apr-17 0 0 4 1 0 0 2 0	6 0 3 0 0 0 0 61 May-17 5 1 17 0 0 0 5 1	14 0 3 0 1 4 0 80 Jun-17 4 0 15 0 0 0 2 0	8 0 6 0 0 1 0 64 Jul-17 6 0 7 0 0 0 4 0	14 0 1 0 0 0 0 0 48 Aug-17 4 0 20 0 0 0 0 0 5 0 0 0 0 0 0 0 0 0 0 0 0 0	7 0 0 0 0 0 0 33 Sep-17 3 0 16 0 0 0	8 5 0 0 0 0 0 32 Oct-17 3 0 11 0 0 0 2 0	0 9 1 0 0 0 1 0 32 Nov-17 0 0 15 1 0 0 0 15 1 0	2 0 0 0 0 0 0 0 3 Dec-17 0 0 0 0 0 0 0 0 0 0 0 0 0 0 0 0 0 0 0
Out of State Plate Plate Damaged Plate Obstructed Rejected by PD-Other Vehicle Match Failure Total Controllable Non-Issued Violations Clarity of Driver Clarity of Plate Dark Interior Data Error Equipment Malfunction Expired Exposed Framing of Car Framing of Driver	0 0 0 0 0 0 0 0 Jan-17 0 0 0 0 0	1 0 0 1 0 0 0 0 1 1 8 0 0 0 0 1 1 0 0 0 0	1 0 0 1 0 0 0 0 0 19 0 18 0 0 0 0 0 0 0 0 0 0 0 0 0 0 0 0 0	3 0 0 0 0 0 0 39 Apr-17 0 0 4 1 0 0 2	6 0 3 0 0 0 0 61 May-17 5 1 17 0 0 0 5	14 0 3 0 1 4 0 80 Jun-17 4 0 15 0 0 0 2	8 0 6 0 1 0 64 Jul-17 6 0 7 0 0 0 4	14 0 1 0 0 0 0 0 48 Aug-17 4 0 20 0 0 0 0	7 0 0 0 0 0 0 33 Sep-17 3 0 16 0 0 0	8 5 0 0 0 0 32 Oct-17 3 0 11 0 0 0	0 9 1 0 0 0 1 0 32 Nov-17 0 0 15 1 0 0	2 0 0 0 0 0 0 0 3 Dec-17 0 0 2 0 0 0

xerox 🔊



Approach Summary Report

Loc 2253: EB Marina Blvd. @ Lyon St.

Events	Jan-17	Feb-17	Mar-17	Apr-17	May-17	Jun-17	Jul-17	Aug-17	Sep-17	Oct-17	Nov-17	Dec-17
Non-Violations	0	0	0	0	0	0	0	0	0	0	0	0
Violations	0	0	0	0	0	0	0	0	0	0	0	0
Total Events	0	0	0	0	0	0	0	0	0	0	0	0
Violations	Jan-17	Feb-17	Mar-17	Apr-17	May-17	Jun-17	Jul-17	Aug-17	Sep-17	Oct-17	Nov-17	Dec-17
Uncontrollable Non-Issued	0	0	0	0	0	0	0	0	0	0	0	0
Controllable Non-Issued	0	0	0	0	0	0	0	0	0	0	0	0
Citations	0	0	0	0	0	0	0	0	0	0	0	0
Daily Average Vehicle Passes	0	0	0	0	0	0	0	0	0	0	0	0
Average Violation Speed	0	0	0	0	0	0	0	0	0	0	0	0
Average Violation Speed Average Issued Speed	0	0	0	0	0	0	0	0	0	0	0	0
Average Violation Red Seconds	0.0	0.0	0.0	0.0	0.0	0.0	0.0	0.0	0.0	0.0	0.0	0.0
Average Issued Red Seconds	0.0	0.0	0.0	0.0	0.0	0.0	0.0	0.0	0.0	0.0	0.0	0.0
Calendar Days	31	28	31	30	31	30	31	31	30	31	30	31
Daily Citation Yield	0	0	0	0	0	0	0	0	0	0	0	0
Citiation / Violation Issuance Rate	0%	0%	0%	0%	0%	0%	0%	0%	0%	0%	0%	0%
Controllable Issuance Rate	0%	0%	0%	0%	0%	0%	0%	0%	0%	0%	0%	0%
Non - Violations	Jan-17	Feb-17	Mar-17	Apr-17	May-17	Jun-17	Jul-17	Aug-17	Sep-17	Oct-17	Nov-17	Dec-17
Emergency Vehicle	0	0	0	0 0	0	0	0	0	0	0	0	0
Funeral/Parade	0	0	0	0	0	0	0	0	0	0	0	0
No Violation Occurred	0	0	0	0	0	0	0	0	0	0	0	0
Officer Present	0	0	0	0	0	0	0	0	0	0	0	0
Other (Non-Violation)	0	0	0	0	0	0	0	0	0	0	0	0
Rear Axle Activation	0	0	0	0	0	0	0	0	0	0	0	0
Right Turn - No Violation	0	0	0	0	0	0	0	0	0	0	0	0
Total	0	0	0	0	0	0	0	0	0	0	0	0
Uncontrollable Non-Issued Violations	Jan-17	Feb-17	Mar-17	Apr-17	May-17	Jun-17	Jul-17	Aug-17	Sep-17	Oct-17	Nov-17	Dec-17
Age Mismatch	0	0	0	0	0	0	0	0	0	0	0	0
Car Obstructed	0	0	0	0	0	0	0	0	0	0	0	0
DMV No Hit	0	0	0	0	0	0	0	0	0	0	0	0
Driver Obstructed	0	0	0	0	0	0	0	0	0	0	0	0
Framing of Car: Uncontrollable	0	0	0	0	0	0	0	0	0	0	0	0
Gender Match Failure	0	0	0	0	0	0	0	0	0	0	0	0
Glare on Plate	0	0	0	0	0	0	0	0	0	0	0	0
Glare on Windshield	0	0	0	0	0	0	0	0	0	0	0	0
Government Tag	0	0	0	0	0	0	0	0	0	0	0	0
Illegible Plate	0	0	0	0	0	0	0	0	0	0	0	0
Multiple Vehicles	0	0	0	0	0	0	0	0	0	0	0	0
No Plate	0	0	0	0	0	0	0	0	0	0	0	0
Other (Violation)	0	0	0	0	0	0	0	0	0	0	0	0
Out of State Plate Plate Damaged	0	0	0	0	0	0	0	0	0	0	0	0
Plate Damaged Plate Obstructed	0	0	0	0	0	0	0	0	0	0	0	0
Rejected by PD-Other	0	0	0	0	0	0	0	0	0	0	0	0
Vehicle Match Failure				U				0	0	0	0	0
Total				Ω	Ω	()	0					U
Controllable Non-Issued Violations	0	0	0	0	0	0	0					n
	0	0	0 0	0	0	0	0	0	0	0	0	0 Dec-17
Clarity of Driver	0	0	0									
Clarity of Plate	0 0 Jan-17	0 0 Feb-17	0 0 Mar-17	0 Apr-17	0 May-17	0 Jun-17	0 Jul-17	0 Aug-17	0 Sep-17	O Oct-17	0 Nov-17	Dec-17
	0 0 Jan-17	0 0 Feb-17	0 0 Mar-17	0 Apr-17 0	0 May-17	0 Jun-17 0	0 Jul-17 0	0 Aug-17 0	0 Sep-17	O Oct-17	0 Nov-17	Dec-17 0
Clarity of Plate	0 0 Jan-17 0	0 0 Feb-17 0	0 0 Mar-17 0	O Apr-17 O O	0 May-17 0 0	0 Jun-17 0 0	0 Jul-17 0 0	0 Aug-17 0 0	0 Sep-17 0	0 Oct-17 0	0 Nov-17 0 0	Dec-17 0 0
Clarity of Plate Dark Interior	0 0 Jan-17 0 0	0 0 Feb-17 0 0	0 0 Mar-17 0 0	0 Apr-17 0 0	0 May-17 0 0	0 Jun-17 0 0	0 Jul-17 0 0	0 Aug-17 0 0	0 Sep-17 0 0	0 Oct-17 0 0	0 Nov-17 0 0	0 0 0
Clarity of Plate Dark Interior Data Error	0 0 Jan-17 0 0 0 0	0 0 Feb-17 0 0 0	0 0 Mar-17 0 0 0	0 Apr-17 0 0 0	0 May-17 0 0 0	0 Jun-17 0 0 0	0 Jul-17 0 0 0	0 Aug-17 0 0 0	0 Sep-17 0 0 0	0 Oct-17 0 0 0	0 Nov-17 0 0 0	0 0 0 0
Clarity of Plate Dark Interior Data Error Equipment Malfunction	0 0 Jan-17 0 0 0	0 0 Feb-17 0 0 0 0	0 0 Mar-17 0 0 0 0	0 Apr-17 0 0 0 0	0 May-17 0 0 0 0	0 Jun-17 0 0 0 0	0 Jul-17 0 0 0 0	0 Aug-17 0 0 0 0	0 Sep-17 0 0 0 0	0 Oct-17 0 0 0 0	0 Nov-17 0 0 0 0	Dec-17 0 0 0 0 0 0
Clarity of Plate Dark Interior Data Error Equipment Malfunction Expired	0 0 Jan-17 0 0 0 0	0 0 Feb-17 0 0 0 0	0 0 Mar-17 0 0 0 0	0 Apr-17 0 0 0 0 0	0 May-17 0 0 0 0 0	0 Jun-17 0 0 0 0 0	0 Jul-17 0 0 0 0 0	0 Aug-17 0 0 0 0 0 0	0 Sep-17 0 0 0 0 0 0	0 Oct-17 0 0 0 0 0	0 Nov-17 0 0 0 0 0 0	Dec-17 0 0 0 0 0 0 0 0
Clarity of Plate Dark Interior Data Error Equipment Malfunction Expired Exposed Framing of Car Framing of Driver	0 0 Jan-17 0 0 0 0 0 0	0 0 Feb-17 0 0 0 0 0	0 0 Mar-17 0 0 0 0 0 0	0 Apr-17 0 0 0 0 0 0 0 0	0 May-17 0 0 0 0 0 0	0 Jun-17 0 0 0 0 0 0	0 Jul-17 0 0 0 0 0	0 Aug-17 0 0 0 0 0 0	0 Sep-17 0 0 0 0 0 0	0 Oct-17 0 0 0 0 0 0	0 Nov-17 0 0 0 0 0 0	Dec-17 0 0 0 0 0 0 0 0 0 0 0
Clarity of Plate Dark Interior Data Error Equipment Malfunction Expired Exposed Framing of Car Framing of Plate	0 0 Jan-17 0 0 0 0 0 0 0 0 0	0 0 Feb-17 0 0 0 0 0 0 0 0	0 0 Mar-17 0 0 0 0 0 0 0 0 0 0	0 Apr-17 0 0 0 0 0 0 0 0 0	0 May-17 0 0 0 0 0 0 0 0 0	0 Jun-17 0 0 0 0 0 0 0 0 0	0 Jul-17 0 0 0 0 0 0 0 0 0	0 Aug-17 0 0 0 0 0 0 0 0 0	0 Sep-17 0 0 0 0 0 0 0 0 0 0	0 Oct-17 0 0 0 0 0 0 0 0 0 0	0 Nov-17 0 0 0 0 0 0 0 0 0 0	Dec-17 0 0 0 0 0 0 0 0 0 0 0 0 0 0 0 0 0 0 0
Clarity of Plate Dark Interior Data Error Equipment Malfunction Expired Exposed Framing of Car Framing of Driver	0 0 Jan-17 0 0 0 0 0 0 0 0	0 0 Feb-17 0 0 0 0 0 0 0 0	0 0 Mar-17 0 0 0 0 0 0 0 0	0 Apr-17 0 0 0 0 0 0 0 0	0 May-17 0 0 0 0 0 0 0 0	0 Jun-17 0 0 0 0 0 0 0 0	0 Jul-17 0 0 0 0 0 0 0 0	0 Aug-17 0 0 0 0 0 0 0 0	0 Sep-17 0 0 0 0 0 0 0 0 0	0 Oct-17 0 0 0 0 0 0 0 0 0	0 Nov-17 0 0 0 0 0 0 0 0 0	Dec-17 0 0 0 0 0 0 0 0 0 0 0 0 0 0 0 0 0



Approach Summary Report

Loc 2263: EB Richardson Ave. @ Francisco St.

Events	Jan-17	Feb-17	Mar-17	Apr-17	May-17	Jun-17	Jul-17	Aug-17	Sep-17	Oct-17	Nov-17	Dec-17
Non-Violations	0	0	0	0	0	0	0	0	0	0	0	0
Violations	0	0	0	0	0	0	0	0	0	0	0	0
Total Events	0	0	0	0	0	0	0	0	0	0	0	0
Violations	Jan-17	Feb-17	Mar-17	Apr-17	May-17	Jun-17	Jul-17	Aug-17	Sep-17	Oct-17	Nov-17	Dec-17
Uncontrollable Non-Issued	0	0	0	0	0	0	0	0	0	0	0	0
Controllable Non-Issued	0	0	0	0	0	0	0	0	0	0	0	0
Citations	0	0	0	0	0	0	0	0	0	0	0	0
Daily Average Vehicle Passes	0	0	0	0	0	0	0	0	0	0	0	0
Average Violation Speed	0	0	0	0	0	0	0	0	0	0	0	0
Average Violation Speed Average Issued Speed	0	0	0	0	0	0	0	0	0	0	0	0
Average Violation Red Seconds	0.0	0.0	0.0	0.0	0.0	0.0	0.0	0.0	0.0	0.0	0.0	0.0
Average Issued Red Seconds	0.0	0.0	0.0	0.0	0.0	0.0	0.0	0.0	0.0	0.0	0.0	0.0
Calendar Days	31	28	31	30	31	30	31	31	30	31	30	31
Daily Citation Yield	0	0	0	0	0	0	0	0	0	0	0	0
Citiation / Violation Issuance Rate	0%	0%	0%	0%	0%	0%	0%	0%	0%	0%	0%	0%
Controllable Issuance Rate	0%	0%	0%	0%	0%	0%	0%	0%	0%	0%	0%	0%
Non - Violations	Jan-17	Feb-17	Mar-17	Apr-17	May-17	Jun-17	Jul-17	Aug-17	Sep-17	Oct-17	Nov-17	Dec-17
Emergency Vehicle	0	0	0	0 0	0	0	0	0	0	0	0	0
Funeral/Parade	0	0	0	0	0	0	0	0	0	0	0	0
No Violation Occurred	0	0	0	0	0	0	0	0	0	0	0	0
Officer Present	0	0	0	0	0	0	0	0	0	0	0	0
Other (Non-Violation)	0	0	0	0	0	0	0	0	0	0	0	0
Rear Axle Activation	0	0	0	0	0	0	0	0	0	0	0	0
Right Turn - No Violation	0	0	0	0	0	0	0	0	0	0	0	0
Total	0	0	0	0	0	0	0	0	0	0	0	0
Uncontrollable Non-Issued Violations	Jan-17	Feb-17	Mar-17	Apr-17	May-17	Jun-17	Jul-17	Aug-17	Sep-17	Oct-17	Nov-17	Dec-17
Age Mismatch	0	0	0	0	0	0	0	0	0	0	0	0
Car Obstructed	0	0	0	0	0	0	0	0	0	0	0	0
DMV No Hit	0	0	0	0	0	0	0	0	0	0	0	0
Driver Obstructed	0	0	0	0	0	0	0	0	0	0	0	0
Framing of Car: Uncontrollable	0	0	0	0	0	0	0	0	0	0	0	0
Gender Match Failure	0	0	0	0	0	0	0	0	0	0	0	0
Glare on Plate	0	0	0	0	0	0	0	0	0	0	0	0
Glare on Windshield	0	0	0	0	0	0	0	0	0	0	0	0
Government Tag	0	0	0	0	0	0	0	0	0	0	0	0
Illegible Plate	0	0	0	0	0	0	0	0	0	0	0	0
Multiple Vehicles	0	0	0	0	0	0	0	0	0	0	0	0
No Plate	0	0	0	0	0	0	0	0	0	0	0	0
Other (Violation)	0	0	0	0	0	0	0	0	0	0	0	0
Out of State Plate Plate Damaged	0	0	0	0	0	0	0	0	0	0	0	0
Plate Damaged Plate Obstructed	0	0	0	0	0	0	0	0	0	0	0	0
Rejected by PD-Other	0	0	0	0	0	0	0	0	0	0	0	0
Vehicle Match Failure				U				0	0	0	0	0
Total				Ω	Ω	()	0					U
Controllable Non-Issued Violations	0	0	0	0	0	0	0					n
	0	0	0 0	0	0	0	0	0	0	0	0	0 Dec-17
Clarity of Driver	0	0	0									
Clarity of Plate	0 0 Jan-17	0 0 Feb-17	0 0 Mar-17	0 Apr-17	0 May-17	0 Jun-17	0 Jul-17	0 Aug-17	0 Sep-17	O Oct-17	0 Nov-17	Dec-17
	0 0 Jan-17	0 0 Feb-17	0 0 Mar-17	0 Apr-17 0	0 May-17	0 Jun-17 0	0 Jul-17 0	0 Aug-17 0	0 Sep-17	O Oct-17	0 Nov-17	Dec-17 0
Clarity of Plate	0 0 Jan-17 0	0 0 Feb-17 0	0 0 Mar-17 0	O Apr-17 O O	0 May-17 0 0	0 Jun-17 0 0	0 Jul-17 0 0	0 Aug-17 0 0	0 Sep-17 0	0 Oct-17 0	0 Nov-17 0 0	Dec-17 0 0
Clarity of Plate Dark Interior	0 0 Jan-17 0 0	0 0 Feb-17 0 0	0 0 Mar-17 0 0	0 Apr-17 0 0	0 May-17 0 0	0 Jun-17 0 0	0 Jul-17 0 0	0 Aug-17 0 0	0 Sep-17 0 0	0 Oct-17 0 0	0 Nov-17 0 0	0 0 0
Clarity of Plate Dark Interior Data Error	0 0 Jan-17 0 0 0 0	0 0 Feb-17 0 0 0	0 0 Mar-17 0 0 0	0 Apr-17 0 0 0	0 May-17 0 0 0	0 Jun-17 0 0 0	0 Jul-17 0 0 0	0 Aug-17 0 0 0	0 Sep-17 0 0 0	0 Oct-17 0 0 0	0 Nov-17 0 0 0	0 0 0 0
Clarity of Plate Dark Interior Data Error Equipment Malfunction	0 0 Jan-17 0 0 0	0 0 Feb-17 0 0 0 0	0 0 Mar-17 0 0 0 0	0 Apr-17 0 0 0 0	0 May-17 0 0 0 0	0 Jun-17 0 0 0 0	0 Jul-17 0 0 0 0	0 Aug-17 0 0 0 0	0 Sep-17 0 0 0 0	0 Oct-17 0 0 0 0	0 Nov-17 0 0 0 0	Dec-17 0 0 0 0 0 0
Clarity of Plate Dark Interior Data Error Equipment Malfunction Expired	0 0 Jan-17 0 0 0 0	0 0 Feb-17 0 0 0 0	0 0 Mar-17 0 0 0 0	0 Apr-17 0 0 0 0 0	0 May-17 0 0 0 0 0	0 Jun-17 0 0 0 0 0	0 Jul-17 0 0 0 0 0	0 Aug-17 0 0 0 0 0 0	0 Sep-17 0 0 0 0 0 0	0 Oct-17 0 0 0 0 0	0 Nov-17 0 0 0 0 0 0	Dec-17 0 0 0 0 0 0 0 0
Clarity of Plate Dark Interior Data Error Equipment Malfunction Expired Exposed Framing of Car Framing of Driver	0 0 Jan-17 0 0 0 0 0	0 0 Feb-17 0 0 0 0 0	0 0 Mar-17 0 0 0 0 0 0	0 Apr-17 0 0 0 0 0 0 0 0	0 May-17 0 0 0 0 0 0	0 Jun-17 0 0 0 0 0 0	0 Jul-17 0 0 0 0 0	0 Aug-17 0 0 0 0 0 0	0 Sep-17 0 0 0 0 0 0	0 Oct-17 0 0 0 0 0 0	0 Nov-17 0 0 0 0 0 0	Dec-17 0 0 0 0 0 0 0 0 0 0 0
Clarity of Plate Dark Interior Data Error Equipment Malfunction Expired Exposed Framing of Car Framing of Plate	0 0 Jan-17 0 0 0 0 0 0 0 0 0	0 0 Feb-17 0 0 0 0 0 0 0 0	0 0 Mar-17 0 0 0 0 0 0 0 0 0 0	0 Apr-17 0 0 0 0 0 0 0 0 0	0 May-17 0 0 0 0 0 0 0 0 0	0 Jun-17 0 0 0 0 0 0 0 0 0	0 Jul-17 0 0 0 0 0 0 0 0 0	0 Aug-17 0 0 0 0 0 0 0 0 0	0 Sep-17 0 0 0 0 0 0 0 0 0 0	0 Oct-17 0 0 0 0 0 0 0 0 0 0	0 Nov-17 0 0 0 0 0 0 0 0 0 0	Dec-17 0 0 0 0 0 0 0 0 0 0 0 0 0 0 0 0 0 0 0
Clarity of Plate Dark Interior Data Error Equipment Malfunction Expired Exposed Framing of Car Framing of Driver	0 0 Jan-17 0 0 0 0 0 0 0 0	0 0 Feb-17 0 0 0 0 0 0 0 0	0 0 Mar-17 0 0 0 0 0 0 0 0	0 Apr-17 0 0 0 0 0 0 0 0	0 May-17 0 0 0 0 0 0 0 0	0 Jun-17 0 0 0 0 0 0 0 0	0 Jul-17 0 0 0 0 0 0 0 0	0 Aug-17 0 0 0 0 0 0 0 0	0 Sep-17 0 0 0 0 0 0 0 0 0	0 Oct-17 0 0 0 0 0 0 0 0 0	0 Nov-17 0 0 0 0 0 0 0 0 0	Dec-17 0 0 0 0 0 0 0 0 0 0 0 0 0 0 0 0 0



Approach Summary Report

Loc 2264: WB Richardson Ave. @ Francisco St.

Events	Jan-17	Feb-17	Mar-17	Apr-17	May-17	Jun-17	Jul-17	Aug-17	Sep-17	Oct-17	Nov-17	Dec-17
Non-Violations	0	0	0	0	0	0	0	0	0	0	0	0
Violations	0	0	0	0	0	0	0	0	0	0	0	0
Total Events	0	0	0	0	0	0	0	0	0	0	0	0
Violations	Jan-17	Feb-17	Mar-17	Apr-17	May-17	Jun-17	Jul-17	Aug-17	Sep-17	Oct-17	Nov-17	Dec-17
Uncontrollable Non-Issued	0	0	0	0	0	0	0	0	0	0	0	0
Controllable Non-Issued	0	0	0	0	0	0	0	0	0	0	0	0
Citations	0	0	0	0	0	0	0	0	0	0	0	0
Daily Average Vehicle Passes	0	0	0	0	0	0	0	0	0	0	0	0
Average Violation Speed	0	0	0	0	0	0	0	0	0	0	0	0
Average Issued Speed	0	0	0	0	0	0	0	0	0	0	0	0
Average Violation Red Seconds	0.0	0.0	0.0	0.0	0.0	0.0	0.0	0.0	0.0	0.0	0.0	0.0
Average Issued Red Seconds	0.0	0.0	0.0	0.0	0.0	0.0	0.0	0.0	0.0	0.0	0.0	0.0
Ü												
Calendar Days	31	28	31	30	31	30	31	31	30	31	30	31
Daily Citation Yield	0	0	0	0	0	0	0	0	0	0	0	0
Citiation / Violation Issuance Rate	0%	0%	0%	0%	0%	0%	0%	0%	0%	0%	0%	0%
Controllable Issuance Rate	0%	0%	0%	0%	0%	0%	0%	0%	0%	0%	0%	0%
Non - Violations	Jan-17	Feb-17	Mar-17	Apr-17	May-17	Jun-17	Jul-17	Aug-17	Sep-17	Oct-17	Nov-17	Dec-17
Emergency Vehicle Funeral/Parade	0	0	0	0	0	0	0	0	0	0	0	0
No Violation Occurred	0	0	0	0	0	0	0	0	0	0	0	0
	0	0	0	0	0	0	0	0	0		0	0
Officer Present Other (Non-Violation)	0	0	0	0	0	0	0	0	0	0	0	0
Rear Axle Activation	0	0	0	0	0	0	0	0	0	0	0	0
Right Turn - No Violation	0	0	0	0	0	0	0	0	0	0	0	0
Total	0	0	0	0	0	0	0	0	0	0	0	0
Uncontrollable Non-Issued Violations	Jan-17	Feb-17	Mar-17	Apr-17	May-17	Jun-17	Jul-17	Aug-17	Sep-17	Oct-17	Nov-17	Dec-17
Age Mismatch	0	0	0	0	0	0	0	0	0	0	0	0
Car Obstructed	0	0	0	0	0	0	0	0	0	0	0	0
DMV No Hit	0	0	0	0	0	0	0	0	0	0	0	0
Driver Obstructed	0	0	0	0	0	0	0	0	0	0	0	0
Framing of Car: Uncontrollable	0	0	0	0	0	0	0	0	0	0	0	0
Gender Match Failure	0	0	0	0	0	0	0	0	0	0	0	0
Glare on Plate	0	0	0	0	0	0	0	0	0	0	0	0
Glare on Windshield	0	0	0	0	0	0	0	0	0	0	0	0
Government Tag	0	0	0	0	0	0	0	0	0	0	0	0
Illegible Plate	0	0	0	0	0	0	0	0	0	0	0	0
Multiple Vehicles	0	0	0	0	0	0	0	0	0	0	0	0
No Plate	0	0	0	0	0	0	0	0	0	0	0	0
Other (Violation)	0	0	0	0	0	0	0	0	0	0	0	0
Out of State Plate	0	0	0	0	0	0	0	0	0	0	0	0
Plate Damaged	0	0	0	0	0	0	0	0	0	0	0	0
Plate Obstructed	0	0	0	0	0	0	0	0	0	0	0	0
Rejected by PD-Other	0	0	0	0	0	0	0	0	0	0	0	0
Vehicle Match Failure	0	0	0	0	0	0	0	0	0	0	0	0
Total	0	0	0	0	0 May 47	0	0	0	0	0	0	0
Controllable Non-Issued Violations	Jan-17	Feb-17	Mar-17	Apr-17	May-17	Jun-17	Jul-17	Aug-17	Sep-17	Oct-17	Nov-17	Dec-17
Clarity of Driver	0	0	0	0	0	0	0	0	0	0	0	0
Clarity of Plate Dark Interior	0	0	0	0	0	0	0	0	0	0	0	0
Data Error	0	0	0	0	0	0	0	0	0	0	0	0
Equipment Malfunction	0	0	0	0	0	0	0	0	0	0	0	0
Expired	0	0	0	0	0	0	0	0	0	0	0	0
Exposed	0	0	0	0	0	0	0	0	0	0	0	0
Framing of Car	0	0	0	0	0	0	0	0	0	0	0	0
Framing of Car Framing of Driver	0	0	0	0	0	0	0	0	0	0	0	0
Framing of Plate	0	0	0	0	0	0	0	0	0	0	0	0
Picture Bad	0	0	0	0	0	0	0	0	0	0	0	0
Total	0	0	0	0	0	0	0	0	0	0	0	0
ı olai	U	U	U	U	U	U	U	U	U	U	U	U



Approach Summary Report

Loc 3001: NB Octavia Blvd. @ Oak St.

Non-Visitations	Events	Jan-17	Feb-17	Mar-17	Apr-17	May-17	Jun-17	Jul-17	Aug-17	Sep-17	Oct-17	Nov-17	Dec-17
Vicilations													
Total Events													
Visibilities													
Uncontrollable Non-Issued													
Controllable Non-Seused 1 23 26 33 38 42 25 48 54 42 55 26 Chatatons 0 77 104 87 90 83 33 45 53 81 19 18 49 Daily Average Welrick Peases 2 1,004 23,405 22,876 22,547 25,482 27,672 24,175 28,876 31,546 29,872 0 0 0 0 0 0 0 0 0 0 0 0 0 0 0 0 0 0 0						_							
Citations													
Daily Average Vehicle Passes													
Average Notation Speed													
Average Violation Red Seconds 0 0 0 0 0 0 0 0 0 0 0 0 0 0 0 0 0 0 0	, ,		-		,							_	
Average Violation Red Seconds 0.0 0.												-	
Average Issued Red Seconds								_				_	
Calendar Days													
Daily Citation Violation Suarce Rate	Average Issued Red Seconds	0.0	0.0	0.0	0.0	0.0	0.0	0.0	0.0	0.0	0.0	0.0	0.0
Custain / Violation Issuance Rate	Calendar Days	31	28	31	28	28	30	31	31	30	31	30	31
Controllable Issuance Rate	Daily Citation Yield	0	3	3	3	3	3	1	2	3	1	1	2
Non-Violations	Citiation / Violation Issuance Rate	0%	56%	59%	51%	48%	42%	33%	35%	37%	10%	11%	42%
Emergency Yehicle 0 5 2 4 6 6 6 1 3 5 5 8 8 4 InneralParade 0 0 0 0 0 0 0 0 0 0 0 0 0 0 No Violation Occurred 1 91 104 123 116 111 61 100 112 116 183 127 Officer Present 0 0 0 0 0 0 0 0 0 0 0 0 0 0 0 0 0 No Violation Occurred 1 31 36 31 33 34 38 26 31 33 33 31 30 Rear Ake Activation 0 2 1 0 1 0 0 0 0 0 0 0 0 0 0 0 0 0 0 0	Controllable Issuance Rate	0%	83%	85%	81%	80%	66%	60%	52%	60%	31%	34%	65%
Funeral/Parade	Non - Violations	Jan-17	Feb-17	Mar-17	Apr-17	May-17	Jun-17	Jul-17	Aug-17	Sep-17	Oct-17	Nov-17	Dec-17
No Violation Occurred 1 91 104 123 116 111 61 100 112 116 183 127 Officer Present 0 0 0 0 0 0 0 0 0 0 0 0 0 0 0 0 0 0 0	Emergency Vehicle	0	5	2	4	6	6	1	3	5	8	8	4
Officer Present 0	Funeral/Parade	0	0	0	0	0	0	0	0	0	0	0	0
Other (Non-Violation) 1 31 36 31 33 34 38 26 31 33 31 30 Rear Akle Activation 0 2 1 0 1 0 <	No Violation Occurred	1	91	104	123	116	111	61	100	112	116	183	127
Rear Avide Activation	Officer Present	0	0	0	0	0	0	0	0	0	0	0	0
Right Tum - No Violation 0	Other (Non-Violation)	1	31	36	31	33	34	38	26	31	33	31	30
Total	Rear Axle Activation	0	2	1	0	1	0	0	0	0	1	0	2
Decontrollable Non-issued Violations	Right Turn - No Violation				-	-	-					_	
Age Mismatch 0 0 0 1 4 0 0 1 0 0 Car Obstructed 0 0 1 2 1 2 1 1 5 7 4 2 DMV No Hit 0 9 8 13 9 19 8 13 24 12 5 17 Driver Obstructed 0	Total	2	129	143	158	156	151	100	129	_		222	163
Car Obstructed		Jan-17		Mar-17		May-17	Jun-17		Aug-17		Oct-17		Dec-17
DMV No Hit													
Driver Obstructed													
Framing of Car. Uncontrollable													
Gender Match Failure					-						_	_	
Glare on Plate		_											
Glare on Windshield										-			
Government Tag													
Illegible Plate												_	
Multiple Vehicles 0	ŭ						-	_		_			
No Plate													
Other (Violation) 0 3 2 0 2 0 1 0 13 77 77 0 Out of State Plate 0 8 12 2 5 14 10 5 9 4 4 7 Plate Damaged 0	·				-		-				_	_	
Out of State Plate 0 8 12 2 5 14 10 5 9 4 4 7 Plate Damaged 0													
Plate Damaged 0 <	,	-											
Plate Obstructed													
Rejected by PD-Other		_						_		_			
Vehicle Match Failure 0								_					
Total 0 38 46 51 61 77 43 37 84 125 104 43 Controllable Non-Issued Violations Jan-17 Feb-17 Mar-17 Apr-17 May-17 Jun-17 Jul-17 Aug-17 Sep-17 Oct-17 Nov-17 Dec-17 Clarity of Driver 0 1 0 1 0 <													
Controllable Non-Issued Violations Jan-17 Feb-17 Mar-17 Apr-17 May-17 Jul-17 Jul-17 Sep-17 Oct-17 Nov-17 Dec-17 Clarity of Driver 0 1 0 1 0 0 1 0		_			-							_	
Clarity of Driver 0 1 0 1 0 0 1 0		_		_									
Clarity of Plate 0									, i				
Dark Interior 0 0 0 1 0 1 1 0 0 0 0 0 Data Error 0	,												
Data Error 0	•												
Equipment Malfunction 1 21 25 31 36 36 19 47 48 39 35 22 Expired 0													
Expired 0 </td <td></td>													
Exposed 0 </td <td></td>													
Framing of Car 0		_											
Framing of Driver 0		_											
Framing of Plate 0	5												
Picture Bad 0 1 1 0 2 3 1 1 1 2 0 3													
		_										_	



Approach Summary Report

Loc 3003: EB Oak St. @ Octavia Blvd.

Events	Jan-17	Feb-17	Mar-17	Apr-17	May-17	Jun-17	Jul-17	Aug-17	Sep-17	Oct-17	Nov-17	Dec-17
Non-Violations	14	0	12	0	0	0	35	121	218	21	36	0
Violations	0	0	2	0	0	0	110	98	42	115	34	0
Total Events	14	0	14	0	0	0	145	219	260	136	70	0
Violations	Jan-17	Feb-17	Mar-17	Apr-17	May-17	Jun-17	Jul-17	Aug-17	Sep-17	Oct-17	Nov-17	Dec-17
Uncontrollable Non-Issued	0	0	1	0	0	0	2	16	17	1	16	0
Controllable Non-Issued	0	0	1	0	0	0	108	58	15	115	18	0
Citations	0	0	0	0	0	0	0	13	10	0	0	0
Daily Average Vehicle Passes	0	0	0	0	0	0	12 070	14.055	12.672	16 204	0	0
Average Violation Speed	0	0	0	0	0	0	13,878	14,955 0	12,672 0	16,304 0	0	0
Average Violation Speed Average Issued Speed	0	0	0	0	0	0	0	0	0	0	0	0
Average Violation Red Seconds	0.0	0.0	0.0	0.0	0.0	0.0	0.0	0.0	0.0	0.0	0.0	0.0
Average Issued Red Seconds	0.0	0.0	0.0	0.0	0.0	0.0	0.0	0.0	0.0	0.0	0.0	0.0
Ü				30	31							
Calendar Days Daily Citation Yield	31 0	28 0	31 0	0	0	30 0	31 0	31 0	30 0	31 0	30 0	31 0
Citiation / Violation Issuance Rate	0%	0%	0%	0%	0%	0%	0%	13%	24%	0%	0%	0%
Controllable Issuance Rate	0%	0%	0%	0%	0%	0%	0%	18%	40%	0%	0%	0%
Non - Violations	Jan-17	Feb-17	Mar-17	Apr-17	May-17	Jun-17	Jul-17	Aug-17	Sep-17	Oct-17	Nov-17	Dec-17
Emergency Vehicle	0	0	1 1 1 1 1 1 1 1 1 1 1 1 1 1 1 1 1 1 1	0 Apr-17	0	0 0	5 Jul-17	8 8	8	0	2	0
Funeral/Parade	0	0	0	0	0	0	0	0	0	0	0	0
No Violation Occurred	0	0	6	0	0	0	8	80	192	1	25	0
Officer Present	0	0	0	0	0	0	0	0	0	0	0	0
Other (Non-Violation)	14	0	5	0	0	0	21	32	17	20	8	0
Rear Axle Activation	0	0	0	0	0	0	1	1	1	0	1	0
Right Turn - No Violation	0	0	0	0	0	0	0	0	0	0	0	0
Total	14	0	12	0	0	0	35	121	218	21	36	0
Uncontrollable Non-Issued Violations	Jan-17	Feb-17	Mar-17	Apr-17	May-17	Jun-17	Jul-17	Aug-17	Sep-17	Oct-17	Nov-17	Dec-17
Age Mismatch	0	0	0	0	0	0	0	0	0	0	0	0
Car Obstructed	0	0	0	0	0	0	0	0	1	0	1	0
DMV No Hit	0	0	1	0	0	0	1	5	2	0	0	0
Driver Obstructed	0	0	0	0	0	0	0	0	0	0	1	0
Framing of Car: Uncontrollable	0	0	0	0	0	0	0	0	0	1	0	0
Gender Match Failure	0	0	0	0	0	0	0	2	1	0	0	0
Glare on Plate	0	0	0	0	0	0	0	1	0	0	0	0
Glare on Windshield	0	0	0	0	0	0	0	2	2	0	0	0
Government Tag	0	0	0	0	0	0	0	0	0	0	0	0
Illegible Plate	0	0	0	0	0	0	0	1	1	0	0	0
Multiple Vehicles	0	0	0	0	0	0	0	0	3	0	0	0
No Plate	0	0	0	0	0	0	1	3	1	0	1	0
Other (Violation)	0	0	0	0	0	0	0	0	5	0	13	0
Out of State Plate	0	0	0	0	0	0	0	0	0	0	0	0
Plate Damaged	0	0	0	0	0	0	0	0	0	0	0	0
Plate Obstructed	0	0	0	0	0	0	0	1	0	0	0	0
Rejected by PD-Other	0	0	0	0	0	0	0	1	1	0	0	0
Vehicle Match Failure	0 0	0 0	0 1	0 0	0 0	0 0	0	0	0 17	0 1	0 16	0 0
Total Controllable Non-Issued Violations		Feb-17	1 Mar-17	Apr-17	May-17	J un-17	2 Jul-17	16	Sep-17	Oct-17	16 Nov-17	Dec-17
Clarity of Driver	Jan-17 0	0	0	Αρι-1 <i>1</i>	0	0 0	0 0	Aug-17 0	Зер-1 <i>1</i> 1	0	0	0
Clarity of Plate	0	0	0	0	0	0	0	0	0	0	0	0
Dark Interior	0	0	0	0	0	0	0	1	0	0	1	0
Data Error	0	0	0	0	0	0	0	0	0	0	0	0
Equipment Malfunction	0	0	1	0	0	0	108	55	11	113	17	0
Expired	0	0	0	0	0	0	0	0	0	1	0	0
Exposed	0	0	0	0	0	0	0	0	0	0	0	0
Framing of Car	0	0	0	0	0	0	0	0	0	0	0	0
Framing of Driver	0	0	0	0	0	0	0	0	0	0	0	0
Framing of Plate	0	0	0	0	0	0	0	0	0	0	0	0
Picture Bad	0	0	0	0	0	0	0	1	3	0	0	0
Total	0	0	1	0	0	0	108	57	15	114	18	0
		·		· -	-	·			· -			

City of San Fran



Loc 3011: NB Larkin St. @ I



Events	Jan-17	Feb-17	Mar-17	Apr-17	May-17	Jun-17	Jul-17	Aug-17	Sep-17	Oct-17	Nov-17
Non-Violations	0	0	5	0	0	0	0	0	0	0	0
Violations	0	0	0	0	0	0	0	0	0	0	0
Total Events	0	0	5	0	0	0	0	0	0	0	0
Violations	Jan-17	Feb-17	Mar-17	Apr-17	May-17	Jun-17	Jul-17	Aug-17	Sep-17	Oct-17	Nov-17
Uncontrollable Non-Issued	0	0	0	0	0	0	0	0	0	0	0
Controllable Non-Issued	0	0	0	0	0	0	0	0	0	0	0
Citations	0	0	0	0	0	0	0	0	0	0	0
Daily Average Vehicle Passes	0	0	0	0	0	0	0	0	0	0	0
Average Violation Speed	0	0	0	0	0	0	0	0	0	0	0
Average Violation Speed Average Issued Speed	0	0	0	0	0	0	0	0	0	0	0
Average Violation Red Seconds	0.0	0.0	0.0	0.0	0.0	0.0	0.0	0.0	0.0	0.0	0.0
Average Issued Red Seconds	0.0	0.0	0.0	0.0	0.0	0.0	0.0	0.0	0.0	0.0	0.0
Calendar Days	31	28	31	30	31	30	31	31	30	31	30
Daily Citation Yield	0	0	0	0	0	0	0	0	0	0	0
Citiation / Violation Issuance Rate	0%	0%	0%	0%	0%	0%	0%	0%	0%	0%	0%
Controllable Issuance Rate	0%	0%	0%	0%	0%	0%	0%	0%	0%	0%	0%
Non - Violations	Jan-17	Feb-17	Mar-17	Apr-17	May-17	Jun-17	Jul-17	Aug-17	Sep-17	Oct-17	Nov-17
Emergency Vehicle	0	0	0	0	0	0	0	0	0	0	0
Funeral/Parade	0	0	0	0	0	0	0	0	0	0	0
No Violation Occurred	0	0	0	0	0	0	0	0	0	0	0
Officer Present	0	0	0	0	0	0	0	0	0	0	0
Other (Non-Violation)	0	0	5	0	0	0	0	0	0	0	0
Rear Axle Activation	0	0	0	0	0	0	0	0	0	0	0
Right Turn - No Violation	0	0	0	0	0	0	0	0	0	0	0
Total	0	0	5	0	0	0	0	0	0	0	0
Uncontrollable Non-Issued Violations	Jan-17	Feb-17	Mar-17	Apr-17	May-17	Jun-17	Jul-17	Aug-17	Sep-17	Oct-17	Nov-17
Age Mismatch	0	0	0	0	0	0	0	0	0	0	0
Car Obstructed DMV No Hit	0	0	0	0	0	0	0	0	0	0	0
	0	0	0	0	0	0	0	0	0	0	0
Driver Obstructed Framing of Car: Uncontrollable	0	0	0	0	0	0	0	0	0	0	0
Gender Match Failure	0	0	0	0	0	0	0	0	0	0	0
Glare on Plate	0	0	0	0	0	0	0	0	0	0	0
Glare on Windshield	0	0	0	0	0	0	0	0	0	0	0
Government Tag	0	0	0	0	0	0	0	0	0	0	0
Illegible Plate	0	0	0	0	0	0	0	0	0	0	0
Multiple Vehicles	0	0	0	0	0	0	0	0	0	0	0
No Plate	0	0	0	0	0	0	0	0	0	0	0
Other (Violation)	0	0	0	0	0	0	0	0	0	0	0
Out of State Plate	0	0	0	0	0	0	0	0	0	0	0
Plate Damaged	0	0	0	0	0	0	0	0	0	0	0
Plate Obstructed	0	0	0	0	0	0	0	0	0	0	0
Rejected by PD-Other	0	0	0	0	0	0	0	0	0	0	0
Vehicle Match Failure	0	0	0	0	0	0	0	0	0	0	0
Total	0	0	0	0	0	0	0	0	0	0	0
Controllable Non-Issued Violations	Jan-17	Feb-17	Mar-17	Apr-17	May-17	Jun-17	Jul-17	Aug-17	Sep-17	Oct-17	Nov-17
Clarity of Driver	0	0	0	0	0	0	0	0	0	0	0
Clarity of Plate	0	0	0	0	0	0	0	0	0	0	0
Dark Interior	0	0	0	0	0	0	0	0	0	0	0
Data Error	0	0	0	0	0	0	0	0	0	0	0
Equipment Malfunction	0	0	0	0	0	0	0	0	0	0	0
Expired	0	0	0	0	0	0	0	0	0	0	0
Exposed	0	0	0	0	0	0	0	0	0	0	0
Framing of Car	0	0	0	0	0	0	0	0	0	0	0
Framing of Driver	0	0	0	0	0	0	0	0	0	0	0
Framing of Plate	0	0	0	0	0	0	0	0	0	0	0
Picture Bad	0	0	0	0	0	0	0	0	0	0	0
Total	0	0	0	0	0	0	0	0	0	0	0

cisco

Report

Kepe	•
Ellis S	ŝt
Dec-1	7
0	
0	
0	
Dec-1	7
0	
0	
0	
0	
0	
0	
0.0	
0.0	_
31	
0	
0%	
0%	
Dec-1	7
0	
0	
0	
0	
0	
0	
0	
0 Dec-1	7
	1
0	
0	
0	
0	
0	
0	
0	
0	
0	
0	
0	
0	
0	
0	
0	
0	
0	
0	

0
0
0
0
0
0
0
0
0
0
0
0

Dec-17



Approach Summary Report

Loc 3034: WB Howard St. @ 9th St.

Events	Jan-17	Feb-17	Mar-17	Apr-17	May-17	Jun-17	Jul-17	Aug-17	Sep-17	Oct-17	Nov-17	Dec-17
Non-Violations	49	105	285	543	439	437	296	420	239	157	384	517
Violations	13	686	161	191	194	279	132	198	56	66	91	125
Total Events	62	791	446	734	633	716	428	618	295	223	475	642
Violations	Jan-17	Feb-17	Mar-17	Apr-17	May-17	Jun-17	Jul-17	Aug-17	Sep-17	Oct-17	Nov-17	Dec-17
Uncontrollable Non-Issued	9	15	17	49	83	57	38	48	34	65	66	47
Controllable Non-Issued	2	670	106	51	18	85	26	29	6	1	14	17
Citations	2	1	38	91	93	141	63	84	16	0	11	61
Daily Average Vehicle Passes	11,952	13,442	15,701	16,976	15,842	19,876	18,472	15,104	17,666	21,501	0	0
Average Violation Speed	0	0	0	0	0	0	0	0	0	0	0	0
Average Issued Speed	0	0	0	0	0	0	0	0	0	0	0	0
Average Violation Red Seconds	0.0	0.0	0.0	0.0	0.0	0.0	0.0	0.0	0.0	0.0	0.0	0.0
Average Issued Red Seconds	0.0	0.0	0.0	0.0	0.0	0.0	0.0	0.0	0.0	0.0	0.0	0.0
Calendar Days	31	28	31	30	31	30	31	31	30	31	30	31
Daily Citation Yield	0	0	1	3	3	5	2	3	1	0	0	2
Citiation / Violation Issuance Rate	15%	0%	24%	48%	48%	51%	48%	42%	29%	0%	12%	49%
Controllable Issuance Rate	85%	2%	34%	73%	91%	62%	71%	74%	73%	0%	44%	78%
Non - Violations	Jan-17	Feb-17	Mar-17	Apr-17	May-17	Jun-17	Jul-17	Aug-17	Sep-17	Oct-17	Nov-17	Dec-17
Emergency Vehicle	2	10	2	6	6	7	2	1	2	0	2	3
Funeral/Parade	0	0	0	0	0	0	0	0	0	0	0	0
No Violation Occurred	39	49	271	516	410	398	280	386	197	125	352	487
Officer Present	0	0	0	0	0	0	0	0	0	0	0	0
Other (Non-Violation)	8	46	12	19	23	31	14	32	40	31	30	27
Rear Axle Activation	0	0	0	2	0	1	0	1	0	1	0	0
Right Turn - No Violation	0	0	0	0	0	0	0	0	0	0	0	0
Total	49	105	285	543	439	437	296	420	239	157	384	517
Uncontrollable Non-Issued Violations	Jan-17	Feb-17	Mar-17	Apr-17	May-17	Jun-17	Jul-17	Aug-17	Sep-17	Oct-17	Nov-17	Dec-17
Age Mismatch	0	0	0	0	0	1	0	0	0	0	0	0
Car Obstructed	0	0	1	2	1	4	2	1	1	2	3	0
DMV No Hit	1	0	5	14	16	13	7	12	2	0	5	18
Driver Obstructed	0	0	0	0	0	1	1	1	0	0	0	0
Framing of Car: Uncontrollable	0	0	0	0	0	0	0	0	0	0	0	0
Gender Match Failure	1	1	4	4	11	7	5	5	9	0	2	9
Glare on Plate	3	0	0	1	2	0	0	0	0	1	0	0
Glare on Windshield	0	3	0	1	2	6	2	0	0	0	0	1
Government Tag	0	0	0	1	4	1	0	0	1	0	0	0
Illegible Plate	1	8	1	2	0	0	0	0	1	0	0	0
Multiple Vehicles	0	0	0	1	0	0	0	0	0	0	0	0
No Plate	1	2	3	13	17	10	12	11	3	5	5	9
Other (Violation) Out of State Plate	0	0	1	2	6 9	6	3 1	1 12	12 2	51 6	49 1	3
Plate Damaged	0	0	0	0	0	0	0	0	0	0	0	0
Plate Obstructed	0	0	0	0	1	0	0	0	0	0	0	1
Rejected by PD-Other	1	0	1	6	14	7	5	5	3	0	1	5
Vehicle Match Failure	0	0	0	0	0	0	0	0	0	0	0	0
Total	9	15	17	49	83	57	38	48	34	65	66	47
Controllable Non-Issued Violations	Jan-17	Feb-17	Mar-17	Apr-17	May-17	Jun-17	Jul-17	Aug-17	Sep-17	Oct-17	Nov-17	Dec-17
Clarity of Driver	0	7	3	2	2	0	0	0	0	0	0	3
Clarity of Plate	0	0	0	0	0	0	0	0	0	0	0	0
Dark Interior	0	0	5	2	1	0	4	3	0	0	6	0
Data Error	0	0	0	0	0	0	0	0	0	0	0	0
Equipment Malfunction	2	662	97	45	8	79	14	17	6	1	7	2
Equipment Manunction					_		0	0	0	0	0	0
Expired	0	0	1	0	0	1	U		U	U	U	
Expired Exposed		0	0	0	0	0	0	0	0	0	0	0
Expired	0											0
Expired Exposed Framing of Car Framing of Driver	0	1	0	0	0	0	0	0	0	0	0	
Expired Exposed Framing of Car Framing of Driver Framing of Plate	0 0 0 0	1 0 0 0	0 0 0 0	0	0	0 0 0						
Expired Exposed Framing of Car Framing of Driver	0 0 0 0	1 0 0	0 0 0	0 0 0	0 0 0	0						



Approach Summary Report

Loc 3044: WB Fell St. @ Masonic Ave.

Events	Jan-17	Feb-17	Mar-17	Apr-17	May-17	Jun-17	Jul-17	Aug-17	Sep-17	Oct-17	Nov-17	Dec-17
Non-Violations	84	91	97	84	115	114	78	109	109	109	85	72
Violations	141	140	153	156	210	161	129	195	159	130	155	139
Total Events	225	231	250	240	325	275	207	304	268	239	240	211
Violations	Jan-17	Feb-17	Mar-17	Apr-17	May-17	Jun-17	Jul-17	Aug-17	Sep-17	Oct-17	Nov-17	Dec-17
Uncontrollable Non-Issued	70	66	53	72	97	63	54	61	99	108	134	72
Controllable Non-Issued	1	2	10	5	5	9	8	8	2	6	0	2
Citations	70	72	90	79	108	93	53	104	58	0	21	66
Daily Average Vehicle Passes	10,384	12,856	13,422	15,787	14,906	17,761	18,405	16,787	14,907	18,875	0	0
Average Violation Speed	0	0	0	0	0	0	0	0	0	0	0	0
Average Violation Speed Average Issued Speed	0	0	0	0	0	0	0	0	0	0	0	0
Average Violation Red Seconds	0.0	0.0	0.0	0.0	0.0	0.0	0.0	0.0	0.0	0.0	0.0	0.0
Average Issued Red Seconds	0.0	0.0	0.0	0.0	0.0	0.0	0.0	0.0	0.0	0.0	0.0	0.0
Calendar Days	31	28	31	30	31	30	31	31	30	31	30	31
Daily Citation Yield	2	3	3	3	3	30	2	3	2	0	1	2
Citiation / Violation Issuance Rate	50%	51%	59%	51%	51%	58%	41%	53%	36%	0%	14%	47%
Controllable Issuance Rate	99%	99%	93%	97%	98%	91%	87%	93%	97%	0%	100%	97%
Non - Violations	Jan-17	Feb-17	Mar-17	97 / ₀ Apr-17	May-17	Jun-17	Jul-17	93 / ₀ Aug-17	Sep-17	Oct-17	Nov-17	Dec-17
Emergency Vehicle	12	6	9	10	12	10	3	15	10	16	14	12
Funeral/Parade	0	0	0	0	0	0	0	0	5	0	0	0
No Violation Occurred	40	54	52	43	72	71	44	62	64	57	39	32
Officer Present	0	0	0	0	0	0	0	0	0	0	0	0
Other (Non-Violation)	32	31	36	31	31	33	31	32	30	36	32	27
Rear Axle Activation	0	0	0	0	0	0	0	0	0	0	0	1
Right Turn - No Violation	0	0	0	0	0	0	0	0	0	0	0	0
Total	84	91	97	84	115	114	78	109	109	109	85	72
Uncontrollable Non-Issued Violations	Jan-17	Feb-17	Mar-17	Apr-17	May-17	Jun-17	Jul-17	Aug-17	Sep-17	Oct-17	Nov-17	Dec-17
Age Mismatch	1	0	1	1	0	0	0	0	1	0	0	1
Car Obstructed	0	1	0	0	0	1	6	1	1	2	0	1
DMV No Hit	18	7	9	10	19	10	13	18	17	2	7	26
Driver Obstructed	0	0	0	0	0	0	1	0	0	0	0	1
Framing of Car: Uncontrollable	0	0	0	0	0	0	0	0	0	0	0	0
Gender Match Failure	14	15	8	11	11	8	8	10	21	5	5	10
Glare on Plate	1	1	1	0	0	4	0	0	1	0	0	0
Glare on Windshield	1	0	0	2	4	0	1	1	2	0	1	0
Government Tag	1	1	2	2	2	3	0	0	1	0	0	0
Illegible Plate	0	0	3	1	0	2	0	0	1	2	1	1
Multiple Vehicles	0	0	0	0	0	0	0	0	0	0	0	0
No Plate	8	11	6	11	16	13	7	11	11	6	9	10
Other (Violation)	2	0	0	1	0	0	2	8	21	82	95	0
Out of State Plate	5	7	7	12	8	7	8	0	13	3	11	7
Plate Damaged	0	0	0	0	0	0	0	0	0	1	0	0
Plate Obstructed Rejected by PD-Other	0 19	0 23	0 16	0 21	0 37	0 15	0 8	1 11	9	0 5	0 5	0 15
Vehicle Match Failure	0	0	0	0	0	0	0	0	0	0	0	0
Total	70	66	53	72	97	63	54	61	99	108	134	72
Controllable Non-Issued Violations	Jan-17	Feb-17	Mar-17	Apr-17	97 May-17	Jun-17	Jul-17	Aug-17	Sep-17	Oct-17	Nov-17	Dec-17
Clarity of Driver	0	0	0	1	0	0	2	1	0	0	0	0
Clarity of Plate	0	0	0	0	0	0	0	0	0	0	0	0
Dark Interior	0	0	0	0	0	0	1	0	0	0	0	0
Data Error	0	0	0	0	0	0	0	0	0	0	0	0
Equipment Malfunction	0	2	10	4	3	5	2	3	2	5	0	1
Expired	0	0	0	0	0	0	0	0	0	0	0	0
Exposed	0	0	0	0	0	0	0	0	0	1	0	0
Framing of Car	0	0	0	0	0	0	0	0	0	0	0	0
Framing of Driver	0	0	0	0	0	0	0	0	0	0	0	0
Framing of Plate	0	0	0	0	0	0	0	0	0	0	0	0
Picture Bad	1	0	0	0	2	0	3	1	0	0	0	0
Total	1	2	10	5	5	5	8	5	2	6	0	1
			_			·				-		



Approach Summary Report

Loc 3053: EB Market St @ Octavia Blvd

Events	Jan-17	Feb-17	Mar-17	Apr-17	May-17	Jun-17	Jul-17	Aug-17	Sep-17	Oct-17	Nov-17	Dec-17
Non-Violations	0	0	0	0	0	0	0	0	1	1	0	0
Violations	0	0	0	0	0	0	0	0	0	0	0	0
Total Events	0	0	0	0	0	0	0	0	1	1	0	0
Violations	Jan-17	Feb-17	Mar-17	Apr-17	May-17	Jun-17	Jul-17	Aug-17	Sep-17	Oct-17	Nov-17	Dec-17
Uncontrollable Non-Issued	0	0	0	0	0	0	0	0	0	0	0	0
Controllable Non-Issued	0	0	0	0	0	0	0	0	0	0	0	0
Citations	0	0	0	0	0	0	0	0	0	0	0	0
Daily Average Vehicle Passes	N/A	N/A	N/A	N/A	N/A	N/A	N/A	N/A	N/A	N/A	N/A	N/A
Average Violation Speed	N/A	N/A	N/A	N/A	N/A	N/A	N/A	N/A	N/A	N/A	N/A	N/A
Average Issued Speed	N/A	N/A	N/A	N/A	N/A	N/A	N/A	N/A	N/A	N/A	N/A	N/A
Average Violation Red Seconds	N/A N/A	N/A	N/A N/A	N/A N/A	N/A N/A	N/A	N/A	N/A	N/A N/A	N/A N/A	N/A	N/A N/A
Average Issued Red Seconds	N/A	N/A	N/A	N/A	N/A	N/A	N/A	N/A	N/A	N/A	N/A	N/A
•												
Calendar Days	31	28	31	30	31	30	31	31	30	31	30	31
Daily Citation Yield	0	0	0	0	0	0	0	0	0	0	0	0
Citiation / Violation Issuance Rate	0%	0%	0%	0%	0%	0%	0%	0%	0%	0%	0%	0%
Controllable Issuance Rate	0%	0%	0%	0%	0%	0%	0%	0%	0%	0%	0%	0%
Non - Violations	Jan-17	Feb-17	Mar-17	Apr-17	May-17	Jun-17	Jul-17	Aug-17	Sep-17	Oct-17	Nov-17	Dec-17
Emergency Vehicle	0	0	0	0	0	0	0	0	0	0	0	0
Funeral/Parade	0	0	0	0	0	0	0	0	0	0	0	0
No Violation Occurred	0	0	0	0	0	0	0	0	0	0	0	0
Officer Present	0	0	0	0	0	0	0	0	0	0	0	0
Other (Non-Violation)	0	0	0	0	0	0	0	0	1	1	0	0
Rear Axle Activation Right Turn - No Violation	0	0	0	0	0	0	0	0	0	0	0	0
Total	0 0	0	0 0	0 0	0	0	0 0	0 0	1	1	0 0	0
Uncontrollable Non-Issued Violations	Jan-17	Feb-17	Mar-17	Apr-17	May-17	Jun-17	Jul-17	Aug-17	Sep-17	Oct-17	Nov-17	Dec-17
Age Mismatch	0	0	0	0	0	0	0	0 Aug-17	0 0	0	0	0
Car Obstructed	0	0	0	0	0	0	0	0	0	0	0	0
DMV No Hit	0	0	0	0	0	0	0	0	0	0	0	0
Driver Obstructed	0	0	0	0	0	0	0	0	0	0	0	0
Framing of Car: Uncontrollable	0	0	0	0	0	0	0	0	0	0	0	0
Gender Match Failure	0	0	0	0	0	0	0	0	0	0	0	0
Glare on Plate	0	0	0	0	0	0	0	0	0	0	0	0
Glare on Windshield	0	0	0	0	0	0	0	0	0	0	0	0
Government Tag	0	0	0	0	0	0	0	0	0	0	0	0
Illegible Plate	0	0	0	0	0	0	0	0	0	0	0	0
Multiple Vehicles	0	0	0	0	0	0	0	0	0	0	0	0
No Plate	0	0	0	0	0	0	0	0	0	0	0	0
Other (Violation)	0	0	0	0	0	0	0	0	0	0	0	0
Out of State Plate	0	0	0	0	0	0	0	0	0	0	0	0
Plate Damaged	0	0	0	0	0	0	0	0	0	0	0	0
Plate Obstructed	0	0	0	0	0	0	0	0	0	0	0	0
Rejected by PD-Other	0	0	0	0	0	0	0	0	0	0	0	0
Vehicle Match Failure	0	0	0	0	0	0	0	0	0	0	0	0
Total	0	0	0	0	0	0	0	0	0	0	0	0
Controllable Non-Issued Violations	Jan-17	Feb-17	Mar-17	Apr-17	May-17	Jun-17	Jul-17	Aug-17	Sep-17	Oct-17	Nov-17	Dec-17
Clarity of Driver	0	0	0	0	0	0	0	0	0	0	0	0
Clarity of Plate	0	0	0	0	0	0	0	0	0	0	0	0
Dark Interior	0	0	0	0	0	0	0	0	0	0	0	0
Data Error	0	0	0	0	0	0	0	0	0	0	0	0
Equipment Malfunction	0	0	0	0	0	0	0	0	0	0	0	0
Expired	0	0	0	0	0	0	0	0	0	0	0	0
Exposed	0	0	0	0	0	0	0	0	0	0	0	0
Framing of Car	0	0	0	0	0	0	0	0	0	0	0	0
Framing of Driver					0	0	0	0	0	0	0	0
	0	0	0	0				!				
Framing of Plate	0	0	0	0	0	0	0	0	0	0	0	0
Framing of Plate Picture Bad Total	ł							!				