

## San Francisco Monthly Report

**SFMTA** 

**Municipal Transportation Agency** 

**April 2018** 



Confidential





#### **Table of Contents**

Report Title	Page
Program Summary - Violations	3
Program Summary - Citations.	4
Approach Summary Report, All Locations	5
Approach Summary Report - Film Locations	
Approach Summary Report - Digital Locations	
Approach Summary Report, Loc. 2004: WB Howard St & Fifth St.	
Approach Summary Report, Loc. 2011: NB 19th Ave & Sloat Blvd.	
Approach Summary Report, Loc. 2012: SB 19th Ave & Sloat Blvd. Ave	
Approach Summary Report, Loc. 2021: NB 7th St. & Mission St.	
Approach Summary Report, Loc. 2024: WB Mission St. & 7th St.	
Approach Summary Report, Loc. 2031: NB 9th St & Howard St.	
Approach Summary Report, Loc. 2051: NB 6th St. & Bryant St.	
Approach Summary Report, Loc. 2052: SB 6th St. & Bryant St.	
Approach Summary Report, Loc. 2053: EB Bryant St. & 6th St.	
Approach Summary Report, Loc. 2062: SB 1st St. & Folsom St.	
Approach Summary Report, Loc. 2071: NB 3rd St & Harrison St.	
Approach Summary Report, Loc. 2074: WB Harrison St. & 3rd St.	
Approach Summary Report, Loc. 2081 NB South Van Ness Ave & 14th St.	
Approach Summary Report, Loc. 2081: RB South Van Ness Ave	
Approach Summary Report, Loc. 2091: NB Franklin St & Geary St	
Approach Summary Report, Loc. 2094: WB Geary St & Franklin St	
Approach Summary Report, Loc. 2104: WB Pine St & Polk St	
Approach Summary Report, Loc. 2111: NB Mission St & 15th St	
Approach Summary Report, Loc. 2112: SB Mission St. & Hayes St.	
Approach Summary Report, Loc. 2122: SB Polk St. & Hayes St.	
Approach Summary Report, Loc. 2124: WB Hayes St. & Polk St.	
Approach Summary Report, Loc. 2131: NB 5th St. & Mission St.	
Approach Summary Report, Loc. 2132: SB 5th St. & Mission St.	
Approach Summary Report, Loc. 2134: WB 5th St. & Mission St	
Approach Summary Report, Loc. 2142: SB 8th St & Harrison St	
Approach Summary Report, Loc. 2144: WB Harrison St. & 8th St.	
Approach Summary Report, Loc. 2152: SB 5th St. & Harrison St	
Approach Summary Report, Loc. 2154: WB Harrison St. & 8th St	
Approach Summary Report, Loc. 2161: NB Van Ness St & Bush St	
Approach Summary Report, Loc. 2184: WB Howard St & 4th St	
Approach Summary Report, Loc. 2211: NB Park Presidio Ave. (Rt.1) & Fulton St.	38
Approach Summary Report, Loc. 2212: SB Park Presidio Ave. (Rt.1) & Fulton St	39
Approach Summary Report, Loc. 2221: NB Park Presidio Ave. (Rt. 1) & Geary Blvd	40
Approach Summary Report, Loc. 2222: SB Park Presidio Ave. (Rt. 1) & Geary Blvd	41
Approach Summary Report, Loc. 2233: EB Geary Blvd. & Park Presidio Ave. (Rt. 1)	42
Approach Summary Report, Loc. 2234: WB Geary Blvd. & Park Presidio Ave (Rt. 1)	43
Approach Summary Report, Loc. 2241:NB Park Presidio Ave. (Rt. 1) & Lake St	44
Approach Summary Report, Loc. 2242: SB Park Presidio Ave (Rt. 1) & Lake St.	45
Approach Summary Report, Loc. 2253: EB Marina Blvd. & Lyon St	46
Approach Summary Report, Loc. 2263: EB Richardson Ave. (Rt. 101) & Francsico St	
Approach Summary Report, Loc. 2264: WB Richardson Ave. (Rt. 101) & Francsico St.	
Approach Summary Report, Loc. 3001: NB Octavia St & Oak St.	
Approach Summary Report, Loc. 3003: EB Oak St. & Octavia St	
Approach Summary Report, Loc. 3011: NB Larkin St. & Ellis St.	51
Approach Summary Report, Loc. 3034 WB Howard St. & 9th St.	
Approach Summary Report, Loc. 3044 WB Fell St.& Masonic Ave	
Approach Summary Report, Loc. 3053 EB Market St & Octavia Blvd	



# City of San Francisco Photo Enforcement Services April 2018

Prog	gram Summary
Code	Intersection
2004	Howard @ 5th
2011	19th @ Sloat
2012	19th @ Sloat
2021	7th @ Mission
2024	Mission @ 7th
2031	9th @ Howard
2051	6th @ Bryant
2052	6th @ Bryant
2053	Bryant @ 6th
2062	1st @ Folsom
2071	3rd @ Harrison
2074	Harrison @ 3rd
2081	So. Van Ness @ 14th
2083	14th @ So. Van Ness
2091	Franklin @ Geary
2094	Geary @ Franklin
2104	Pine @ Polk
2111	Mission @ 15th
2112	Mission @ 15th
2122	Polk @ Hayes
2124	Hayes @ Polk
2131	5th @ Mission
2132	5th @ Mission
2134	Mission @ 5th
2142	8th @ Harrison
2144	Harrison @ 8th
2152	5th @ Harrison
2154	Harrison @ 5th
2161	Van Ness @ Bush
2184	Howard @ 4th
2211	Park Presidio @ Fulton
2212	Park Presidio @ Fulton
2221	Park Presidio @ Geary
2222	Park Presidio @ Geary
2233	Geary @ Park Presidio
2234	Geary @ Park Presidio
2241	Park Presidio @ Lake
2242	Park Presidio @ Lake
2253	Marina @ Lyon
2263	Richardson @ Francisco
2264	Richardson @ Francisco
3001	Octavia @ Oak
3003	Oak @ Octavia
3011	Larkin @ Ellis
3034	Howard @ 9th
3044	Fell @ Masonic
3053	Octavia @ Market

										Apri	1 2018
					2018 Vi	olations					
Jan	Feb	Mar	Apr	May	Jun	Jul	Aug	Sep	Oct	Nov	Dec
23	22	34	18	0	0	0	0	0	0	0	0
130	133	118	136	0	0	0	0	0	0	0	0
66	68	141	172	0	0	0	0	0	0	0	0
6	36	43	61	0	0	0	0	0	0	0	0
0	0	0	0	0	0	0	0	0	0	0	0
0	0	0	0	0	0	0	0	0	0	0	0
152	62	125	51	0	0	0	0	0	0	0	0
39	35	33	35	0	0	0	0	0	0	0	0
72	77	59	54	0	0	0	0	0	0	0	0
0	0	0	0	0	0	0	0	0	0	0	0
75	67	104	69	0	0	0	0	0	0	0	0
22	27	48	4	0	0	0	0	0	0	0	0
30	25	4	0	0	0	0	0	0	0	0	0
0	0	0	0	0	0	0	0	0	0	0	0
0	0	0	0	0	0	0	0	0	0	0	0
0	0	0	0	0	0	0	0	0	0	0	0
76	110	125	82	0	0	0	0	0	0	0	0
13	10	1	11	0	0	0	0	0	0	0	0
0	0	0	0	0	0	0	0	0	0	0	0
72	60	0	0	0	0	0	0	0	0	0	0
0	0	0	0	0	0	0	0	0	0	0	0
8	7	0	0	0	0	0	0	0	0	0	0
176	170	277	252	0	0	0	0	0	0	0	0
42	41	96	39	0	0	0	0	0	0	0	0
0	0	0	0	0	0	0	0	0	0	0	0
42	37	28	30	0	0	0	0	0	0	0	0
0	0	0	0	0	0	0	0	0	0	0	0
0	0	0	0	0	0	0	0	0	0	0	0
0	0		0	0	0	0	0	0	0		0
0	0	0	0	0	0	0	0	0	0	0	0
0	0	0	0	0	0	0	0	0	0	0	0
0	0	0	0	0	0	0	0	0	0	0	0
0	0	0	0	0	0	0	0	0	0	0	0
0	0	0	0	0	0	0	0	0	0	0	0
0	0	0	0	0	0	0	0	0	0	0	0
0	0	0	0	0	0	0	0	0	0	0	0
0	0	0	0	0	0	0	0	0	0	0	0
0	0	0	0	0	0	0	0	0	0	0	0
0	0	0	0	0	0	0	0	0	0	0	0
0	0	0	0	0	0	0	0	0	0	0	0
141	135	122	145	0	0	0	0	0	0	0	0
0	0	0	0	0	0	0	0	0	0	0	0
0	0	0	0	0	0	0	0	0	0	0	0
117	183	170	186	0	0	0	0	0	0	0	0
99	111	122	166	0	0	0	0	0	0	0	0
0	0	0	0	0	0	0	0	0	0	0	0
1,401	1,416	1,650	1,511	0	0	0	0	0	0	0	0



#### City of San Francisco Photo Enforcement Services April 2018

Prog	gram Summary
Code	Intersection
2004	Howard @ 5th
2011	19th @ Sloat
2012	19th @ Sloat
2021	7th @ Mission
2024	Mission @ 7th
2031	9th @ Howard
2051	6th @ Bryant
2052	6th @ Bryant
2053	Bryant @ 6th
2062	1st @ Folsom
2071	3rd @ Harrison
2074	Harrison @ 3rd
2081	So. Van Ness @ 14th
2083	14th @ So. Van Ness
2091	Franklin @ Geary
2094	Geary @ Franklin
2104	Pine @ Polk
2111	Mission @ 15th
2112	Mission @ 15th
2122	Polk @ Hayes
2124	January 2012
2131	5th @ Mission
2132	5th @ Mission
2134	Mission @ 5th
2142	8th @ Harrison
2144 2152	Harrison @ 8th 5th @ Harrison
2154 2161	Harrison @ 5th Van Ness @ Bush
2184	Howard @ 4th
2104	Park Presidio @ Fulton
2211	Park Presidio @ Fulton
2221	Park Presidio @ Geary
2222	Park Presidio @ Geary
2233	Geary @ Park Presidio
2234	Geary @ Park Presidio
2241	Park Presidio @ Lake
2242	Park Presidio @ Lake
2253	Marina @ Lyon
2263	Richardson @ Francisco
2264	Richardson @ Francisco
3001	Octavia @ Oak
3003	Oak @ Octavia
3011	Larkin @ Ellis
3034	Howard @ 9th
3044	Fell @ Masonic
3053	Market @ Octavia

Total:

										, .p.,	0.0
					2018 C	itations					
Jan	Feb	Mar	Apr	May	Jun	Jul	Aug	Sep	Oct	Nov	Dec
1	0	0	0	0	0	0	0	0	0	0	0
1	8	5	1	0	0	0	0	0	0	0	0
6	11	8	3	0	0	0	0	0	0	0	0
0	1	1	1	0	0	0	0	0	0	0	0
0	0	0	0	0	0	0	0	0	0	0	0
0	0	0	0	0	0	0	0	0	0	0	0
34	9	18	3	0	0	0	0	0	0	0	0
0	0	0	0	0	0	0	0	0	0	0	0
6	6	2	3	0	0	0	0	0	0	0	0
0	0	0	0	0	0	0	0	0	0	0	0
4	7	10	1	0	0	0	0	0	0	0	0
4	2	9	0	0	0	0	0	0	0	0	0
5	2	0	0	0	0	0	0	0	0	0	0
0	0	0	0	0	0	0	0	0	0	0	0
0	0	0	0	0	0	0	0	0	0	0	0
1	3	1	0	0	0	0	0	0	0	0	0
0	0	0	1	0	0	0	0	0	0	0	0
0	0	0	0	0	0	0	0	0	0	0	0
0	3	0	0	0	0	0	0	0	0	0	0
0	0	0	0	0	0	0	0	0	0	0	0
1	0	0	0	0	0	0	0	0	0	0	0
7	13	14	13	0	0	0	0	0	0	0	0
0	0	1	0	0	0	0	0	0	0	0	0
0	0	0	0	0	0	0	0	0	0	0	0
5	1	1	1	0	0	0	0	0	0	0	0
0	0	0	0	0	0	0	0	0	0	0	0
0	0	0	0	0	0	0	0	0	0	0	0
0	0	0	0	0	0	0	0	0	0	0	0
0	0	0	0	0	0	0	0	0	0	0	0
0	0	0	0	0	0	0	0	0	0	0	0
0	0	0	0	0	0	0	0	0	0	0	0
0	0	0	0	0	0	0	0	0	0	0	0
0	0	0	0	0	0	0	0	0	0	0	0
0	0	0	0	0	0	0	0	0	0	0	0
0	0	0	0	0	0	0	0	0	0	0	0
0	0	0	0	0	0	0	0	0	0	0	0
0	0	0	0	0	0	0	0	0	0	0	0
0	0	0	0	0	0	0	0	0	0	0	0
0	0	0	0	0	0	0	0	0	0	0	0
57	54	46	31	0	0	0	0	0	0	0	0
0	0	0	0	0	0	0	0	0	0	0	0
0	0	0	0	0	0	0	0	0	0	0	0
47	63	59	24	0	0	0	0	0	0	0	0
41	59	59	66	0	0	0	0	0	0	0	0
0	0	0	0	0	0	0	0	0	0	0	0
220	242	234	148	0	0	0	0	0	0	0	0



#### City of San Francisco Approach Summary Report All Locations

Events	Jan-18	Feb-18	Mar-18	Apr-18	May-18	Jun-18	Jul-18	Aug-18	Sep-18	Oct-18	Nov-18	Dec-18
Non-Violations	1,451	1,382	1,318	1,189	0	0	0	0	0	0	0	0
Violations	1,401	1,416	1,650	1,511	0	0	0	0	0	0	0	0
Total Events	2,852	2,785	2,968	2,700	0	0	0	0	0	0	0	0
Violations	Jan-18	Feb-18	Mar-18	Apr-18	May-18	Jun-18	Jul-18	Aug-18	Sep-18	Oct-18	Nov-18	Dec-18
Uncontrollable Non-Issued	840	718	980	1,002	0	0	0	0	0	0	0	0
Controllable Non-Issued	354	375	444	319	0	0	0	0	0	0	0	0
Citations	220	242	234	148	0	0	0	0	0	0	0	0
Daily Average Vehicle Passes	375	0	0	0	0	0	0	0	0	0	0	0
Average Violation Speed	0	0	0	0	0	0	0	0	0	0	0	0
Average Issued Speed	0	0	0	0	0	0	0	0	0	0	0	0
Average Violation Red Seconds	0	0	0	0	0	0	0	0	0	0	0	0
Average Issued Red Seconds	0	0	0	0	0	0	0	0	0	0	0	0
Calendar Days	31	28	31	30	31	30	31	31	30	31	30	31
Daily Citation Yield	7	9	8	5	0	0	0	0	0	0	0	0
Citiation / Violation Issuance Rate	16%	17%	14%	10%	0%	0%	0%	0%	0%	0%	0%	0%
Controllable Issuance Rate	75%	39%	35%	32%	0%	0%	0%	0%	0%	0%	0%	0%
Non - Violations	Jan-18	Feb-18	Mar-18	Apr-18	May-18	Jun-18	Jul-18	Aug-18	Sep-18	Oct-18	Nov-18	Dec-18
Emergency Vehicle	77	83	66	47	0	0	0	0	0	0	0	0
Funeral/Parade	0	0	3	0	0	0	0	0	0	0	0	0
No Violation Occurred	1,287	1,200	1,098	1,040	0	0	0	0	0	0	0	0
Officer Present	0	0	0	0	0	0	0	0	0	0	0	0
Other (Non-Violation)	76	87	96	91	0	0	0	0	0	0	0	0
Rear Axle Activation	11	9	9	11	0	0	0	0	0	0	0	0
Right Turn - No Violation	0	0	0	0	0	0	0	0	0	0	0	0
Total	1,451	1,379	1,272	1,189	0	0	0	0	0	0	0	0
Uncontrollable Non-Issued Violations	Jan-18	Feb-18	Mar-18	Apr-18	May-18	Jun-18	Jul-18	Aug-18	Sep-18	Oct-18	Nov-18	Dec-18
Age Mismatch	2	1	1 50	1	0	0	0	0	0	0	0	0
Car Obstructed	54	47	53	61	0	0	0	0	0	0	0	0
DMV No Hit Driver Obstructed	159 6	153 3	159 18	112 6	0	0	0	0	0	0	0	0
Framing of Car: Uncontrollable	41	42	54	36	0	0	0	0	0	0	0	0
Gender Match Failure	43	27	42	36	0	0	0	0	0	0	0	0
Glare on Plate	11	10	9	14	0	0	0	0	0	0	0	0
Glare on Windshield	72	71	186	158	0	0	0	0	0	0	0	0
Government Tag	5	2	4	2	0	0	0	0	0	0	0	0
Illegible Plate	64	66	65	55	0	0	0	0	0	0	0	0
Multiple Vehicles	2	2	13	11	0	0	0	0	0	0	0	0
No Plate	315	257	289	232	0	0	0	0	0	0	0	0
Other (Violation)	3	1	3	240	0	0	0	0	0	0	0	0
Out of State Plate	26	30	30	26	0	0	0	0	0	0	0	0
Plate Damaged	1	0	2	1	0	0	0	0	0	0	0	0
Plate Obstructed	2	6	14	2	0	0	0	0	0	0	0	0
Rejected by PD-Other	34	26	28	23	0	0	0	0	0	0	0	0
Vehicle Match Failure					^	0	0	0	0	0	0	0
Total	0	6	7	22	0							
	840	750	977	1,038	0	0	0	0	0	0	0	0
Controllable Non-Issued Violations	840 Jan-18	750 Feb-18	977 Mar-18	1,038 Apr-18	0 May-18	0 Jun-18	0 Jul-18	Aug-18	Sep-18	Oct-18	Nov-18	Dec-18
Controllable Non-Issued Violations Clarity of Driver	840 Jan-18 63	750 Feb-18 80	977 Mar-18 128	1,038 Apr-18 71	0 May-18 0	0 Jun-18 0	0 Jul-18 0	Aug-18 0	Sep-18 0	Oct-18 0	Nov-18 0	Dec-18 0
Controllable Non-Issued Violations Clarity of Driver Clarity of Plate	840 Jan-18 63 3	750 Feb-18 80 4	977 Mar-18 128 0	1,038 Apr-18 71 2	0 May-18 0 0	0 Jun-18 0 0	0 Jul-18 0 0	Aug-18 0 0	Sep-18 0 0	Oct-18 0 0	Nov-18 0 0	Dec-18 0 0
Controllable Non-Issued Violations Clarity of Driver Clarity of Plate Dark Interior	840 Jan-18 63 3 88	750 Feb-18 80 4 89	977 Mar-18 128 0 121	1,038 Apr-18 71 2 101	0 May-18 0 0	0 Jun-18 0 0	0 Jul-18 0 0	Aug-18 0 0 0	Sep-18 0 0 0	Oct-18 0 0 0	Nov-18 0 0 0	Dec-18 0 0 0
Controllable Non-Issued Violations Clarity of Driver Clarity of Plate Dark Interior Data Error	840 Jan-18 63 3 88 11	750 Feb-18 80 4 89	977 Mar-18 128 0 121 19	1,038 Apr-18 71 2 101 5	0 May-18 0 0 0	0 Jun-18 0 0 0	0 Jul-18 0 0 0	Aug-18 0 0 0 0	Sep-18 0 0 0 0	Oct-18  0  0  0  0	0 0 0 0	Dec-18 0 0 0 0 0
Controllable Non-Issued Violations Clarity of Driver Clarity of Plate Dark Interior Data Error Equipment Malfunction	840 Jan-18 63 3 88 11 40	750 Feb-18 80 4 89 10 73	977 Mar-18 128 0 121 19 63	1,038 Apr-18 71 2 101 5 59	0 May-18 0 0 0 0	0 Jun-18 0 0 0 0	0 Jul-18 0 0 0 0	Aug-18 0 0 0 0 0	Sep-18  0  0  0  0  0  0  0	Oct-18  0  0  0  0  0  0  0	Nov-18 0 0 0 0 0	Dec-18 0 0 0 0 0 0 0
Controllable Non-Issued Violations Clarity of Driver Clarity of Plate Dark Interior Data Error Equipment Malfunction Expired	840 Jan-18 63 3 88 11 40 0	750 Feb-18 80 4 89 10 73 0	977 Mar-18 128 0 121 19 63	1,038 Apr-18 71 2 101 5 59 8	0 May-18 0 0 0 0 0	0 Jun-18 0 0 0 0 0	0 Jul-18 0 0 0 0 0	Aug-18 0 0 0 0 0 0	Sep-18  0  0  0  0  0  0  0  0  0	Oct-18  0  0  0  0  0  0  0  0  0	Nov-18  0  0  0  0  0  0  0  0	Dec-18 0 0 0 0 0 0 0 0 0
Controllable Non-Issued Violations Clarity of Driver Clarity of Plate Dark Interior Data Error Equipment Malfunction Expired Exposed	840 Jan-18 63 3 88 11 40 0 15	750 Feb-18 80 4 89 10 73 0	977 Mar-18 128 0 121 19 63 0 12	1,038 Apr-18 71 2 101 5 59 8 11	0 May-18 0 0 0 0 0 0	0 Jun-18 0 0 0 0 0 0	0 Jul-18 0 0 0 0 0 0	Aug-18 0 0 0 0 0 0 0 0 0 0 0	Sep-18  0  0  0  0  0  0  0  0  0  0  0	Oct-18  0  0  0  0  0  0  0  0  0  0  0	Nov-18  0  0  0  0  0  0  0  0  0  0  0	Dec-18 0 0 0 0 0 0 0 0 0 0 0
Controllable Non-Issued Violations Clarity of Driver Clarity of Plate Dark Interior Data Error Equipment Malfunction Expired Exposed Framing of Car	840  Jan-18  63  3  88  11  40  0  15  0	750 Feb-18 80 4 89 10 73 0 15	977 Mar-18 128 0 121 19 63 0 12 1	1,038 Apr-18 71 2 101 5 59 8 11 0	0 May-18 0 0 0 0 0 0 0 0	0 Jun-18 0 0 0 0 0 0 0	0 Jul-18 0 0 0 0 0 0 0	Aug-18 0 0 0 0 0 0 0 0 0 0 0 0 0	Sep-18  0  0  0  0  0  0  0  0  0  0  0  0  0	Oct-18  0  0  0  0  0  0  0  0  0  0  0  0  0	Nov-18  0  0  0  0  0  0  0  0  0  0  0  0  0	Dec-18 0 0 0 0 0 0 0 0 0 0 0 0 0 0 0
Controllable Non-Issued Violations Clarity of Driver Clarity of Plate Dark Interior Data Error Equipment Malfunction Expired Exposed Framing of Car Framing of Driver	840 Jan-18 63 3 88 11 40 0 15 0	750 Feb-18 80 4 89 10 73 0 15 0	977 Mar-18 128 0 121 19 63 0 12 1 0	1,038 Apr-18 71 2 101 5 59 8 11 0	0 May-18 0 0 0 0 0 0 0 0 0	0 Jun-18 0 0 0 0 0 0 0 0	0 Jul-18 0 0 0 0 0 0 0 0	Aug-18 0 0 0 0 0 0 0 0 0 0 0 0 0 0 0	Sep-18  0  0  0  0  0  0  0  0  0  0  0  0  0	Oct-18  0  0  0  0  0  0  0  0  0  0  0  0  0	Nov-18  0  0  0  0  0  0  0  0  0  0  0  0  0	Dec-18 0 0 0 0 0 0 0 0 0 0 0 0 0 0 0 0 0 0 0
Controllable Non-Issued Violations Clarity of Driver Clarity of Plate Dark Interior Data Error Equipment Malfunction Expired Exposed Framing of Car Framing of Driver Framing of Plate	840 Jan-18 63 3 88 11 40 0 15 0 0	750 Feb-18 80 4 89 10 73 0 15 0 0	977 Mar-18 128 0 121 19 63 0 12 1 0 0	1,038 Apr-18 71 2 101 5 59 8 11 0 0	0 May-18 0 0 0 0 0 0 0 0 0 0	0 Jun-18 0 0 0 0 0 0 0 0 0	0 Jul-18 0 0 0 0 0 0 0 0 0	Aug-18 0 0 0 0 0 0 0 0 0 0 0 0 0 0 0 0 0 0 0	Sep-18 0 0 0 0 0 0 0 0 0 0 0 0 0 0 0 0 0 0 0	Oct-18 0 0 0 0 0 0 0 0 0 0 0 0 0 0 0 0 0 0 0	Nov-18 0 0 0 0 0 0 0 0 0 0 0 0 0 0 0 0 0	Dec-18 0 0 0 0 0 0 0 0 0 0 0 0 0 0 0 0 0 0 0
Controllable Non-Issued Violations Clarity of Driver Clarity of Plate Dark Interior Data Error Equipment Malfunction Expired Exposed Framing of Car Framing of Driver	840 Jan-18 63 3 88 11 40 0 15 0	750 Feb-18 80 4 89 10 73 0 15 0	977 Mar-18 128 0 121 19 63 0 12 1 0	1,038 Apr-18 71 2 101 5 59 8 11 0	0 May-18 0 0 0 0 0 0 0 0 0	0 Jun-18 0 0 0 0 0 0 0 0	0 Jul-18 0 0 0 0 0 0 0 0	Aug-18 0 0 0 0 0 0 0 0 0 0 0 0 0 0 0	Sep-18  0  0  0  0  0  0  0  0  0  0  0  0  0	Oct-18  0  0  0  0  0  0  0  0  0  0  0  0  0	Nov-18  0  0  0  0  0  0  0  0  0  0  0  0  0	Dec-18 0 0 0 0 0 0 0 0 0 0 0 0 0 0 0 0 0 0 0



#### City of San Francisco Approach Summary Report All Film

F. code	I 40	F-1- 40	M 40	A 40	M 40	L 40	1.1.40	A 40	0 40	0-140	N 40	D - 10
Events	Jan-18	Feb-18	Mar-18	Apr-18	May-18	Jun-18	Jul-18	Aug-18	Sep-18	Oct-18	Nov-18	Dec-18
Non-Violations	774	725	622	564	0	0	0	0	0	0	0	0
Violations	1,044	987	1,236	1,014	0	0	0	0	0	0	0	0
Total Events	1,818	1,699	1,858	1,578	0	0	0	0	0	0	0	0
Violations	Jan-18	Feb-18	Mar-18	Apr-18	May-18	Jun-18	Jul-18	Aug-18	Sep-18	Oct-18	Nov-18	Dec-18
Uncontrollable Non-Issued	686	554	819	714	0	0	0	0	0	0	0	0
Controllable Non-Issued	293	285	349	228	0	0	0	0	0	0	0	0
Citations	75	66	70	27	0	0	0	0	0	0	0	0
Daily Average Vehicle Passes	421	0	0	0	0	0	0	0	0	0	0	0
Average Violation Speed	0	0	0	0	0	0	0	0	0	0	0	0
Average Issued Speed	0	0	0	0	0	0	0	0	0	0	0	0
Average Violation Red Seconds	0	0	0	0	0	0	0	0	0	0	0	0
Average Issued Red Seconds	0	0	0	0	0	0	0	0	0	0	0	0
Calendar Days	31	28	31	30	31	30	31	31	30	31	30	31
Daily Citation Yield	2	2	2	1	0	0	0	0	0	0	0	0
Citiation / Violation Issuance Rate	7%	7%	6%	3%	0%	0%	0%	0%	0%	0%	0%	0%
Controllable Issuance Rate	20%	19%	17%	11%	0%	0%	0%	0%	0%	0%	0%	0%
Non - Violations	Jan-18	Feb-18	Mar-18	Apr-18	May-18	Jun-18	Jul-18	Aug-18	Sep-18	Oct-18	Nov-18	Dec-18
Emergency Vehicle	67	57	51	28	0	0	0	0 Aug-10	0	0	0	0
Funeral/Parade	0	0	0	0	0	0	0	0	0	0	0	0
No Violation Occurred	699	657	516	529	0	0	0	0	0	0	0	0
Officer Present	0	0	0	0	0	0	0	0	0	0	0	0
Other (Non-Violation)	0	1	0	0	0	0	0	0	0	0	0	0
Rear Axle Activation	8	7	9	7	0	0	0	0	0	0	0	0
Right Turn - No Violation	0	0	0	0	0	0	0	0	0	0	0	0
Total	774	722	576	564	0	0	0	0	0	0	0	0
Uncontrollable Non-Issued Violations	Jan-18	Feb-18	Mar-18	Apr-18	May-18	Jun-18	Jul-18	Aug-18	Sep-18	Oct-18	Nov-18	Dec-18
Age Mismatch	0	0	0	1	0	0	0	0	0	0	0	0
Car Obstructed	50	43	50	56	0	0	0	0	0	0	0	0
DMV No Hit	90	74	86	50	0	0	0	0	0	0	0	0
Driver Obstructed	5	2	17	6	0	0	0	0	0	0	0	0
Framing of Car: Uncontrollable	41	42	54	36	0	0	0	0	0	0	0	0
Gender Match Failure	16	9	28	11	0	0	0	0	0	0	0	0
Glare on Plate	11	9	9	13	0	0	0	0	0	0	0	0
Glare on Windshield	72	71	181	153	0	0	0	0	0	0	0	0
Government Tag	2	0	4	1	0	0	0	0	0	0	0	0
Illegible Plate	64	66	65	54	0	0	0	0	0	0	0	0
Multiple Vehicles	2	2	12	10	0	0	0	0	0	0	0	0
No Plate	293	229	262	197	0	0	0	0	0	0	0	0
Other (Violation)	2	0	1	113	0	0	0	0	0	0	0	0
Out of State Plate	21	16	15	13	0	0	0	0	0	0	0	0
Plate Damaged	1	0	1	1	0	0	0	0	0	0	0	0
Plate Obstructed	2	6	9	0	0	0	0	0	0	0	0	0
Rejected by PD-Other	14	11	15	13	0	0	0	0	0	0	0	0
Vehicle Match Failure	0	6	7	22	0	0	0	0	0	0	0	0
Total					0	0	0	0	0	0	0	0
i Viui	686	586	816	750	U	•	•					
Controllable Non-Issued Violations	<b>686</b> Jan-18	<b>586</b> Feb-18	<b>816</b> Mar-18	750 Apr-18	May-18	Jun-18	Jul-18	Aug-18	Sep-18	Oct-18	Nov-18	Dec-18
					_			_	Sep-18 0	Oct-18	Nov-18 0	Dec-18 0
Controllable Non-Issued Violations	Jan-18	Feb-18	Mar-18	Apr-18	May-18	Jun-18	Jul-18	Aug-18				
Controllable Non-Issued Violations Clarity of Driver	Jan-18 57	Feb-18 78	Mar-18 123	Apr-18 62	May-18 0	Jun-18 0	Jul-18 O	Aug-18 0	0	0	0	0
Controllable Non-Issued Violations Clarity of Driver Clarity of Plate	Jan-18 57 3	Feb-18 78 4	Mar-18 123 0	Apr-18 62 1	May-18 0 0	Jun-18 0 0	Jul-18 0 0	Aug-18 0 0	0	0	0	0
Controllable Non-Issued Violations Clarity of Driver Clarity of Plate Dark Interior	Jan-18 57 3 87	Feb-18 78 4 87	Mar-18 123 0 118	Apr-18 62 1 98	May-18 0 0 0	Jun-18 0 0 0	Jul-18 0 0 0	Aug-18 0 0 0	0 0 0	0 0 0	0 0 0	0 0 0
Controllable Non-Issued Violations Clarity of Driver Clarity of Plate Dark Interior Data Error	Jan-18 57 3 87 11	Feb-18 78 4 87 10	Mar-18 123 0 118 19	Apr-18 62 1 98 5	May-18 0 0 0 0	Jun-18 0 0 0 0	Jul-18 0 0 0 0 0	Aug-18 0 0 0 0	0 0 0 0	0 0 0	0 0 0	0 0 0
Controllable Non-Issued Violations  Clarity of Driver  Clarity of Plate  Dark Interior  Data Error  Equipment Malfunction	Jan-18 57 3 87 11	Feb-18 78 4 87 10 2	Mar-18 123 0 118 19 0	Apr-18 62 1 98 5	May-18 0 0 0 0 0 0	Jun-18  0  0  0  0  0  0  0	Jul-18  0  0  0  0  0  0  0	Aug-18 0 0 0 0 0	0 0 0 0	0 0 0 0	0 0 0 0	0 0 0 0
Controllable Non-Issued Violations Clarity of Driver Clarity of Plate Dark Interior Data Error Equipment Malfunction Expired	Jan-18 57 3 87 11 0	Feb-18  78  4  87  10  2  0	Mar-18 123 0 118 19 0	Apr-18 62 1 98 5 0	May-18 0 0 0 0 0 0 0 0	Jun-18 0 0 0 0 0 0 0 0	Jul-18 0 0 0 0 0 0 0 0	Aug-18 0 0 0 0 0 0 0 0 0	0 0 0 0 0	0 0 0 0 0	0 0 0 0 0	0 0 0 0 0
Controllable Non-Issued Violations  Clarity of Driver  Clarity of Plate  Dark Interior  Data Error  Equipment Malfunction  Expired  Exposed	Jan-18 57 3 87 11 0 15	Feb-18  78  4  87  10  2  0  15	Mar-18 123 0 118 19 0 123	Apr-18 62 1 98 5 0 1 11	May-18 0 0 0 0 0 0 0 0 0 0 0	Jun-18 0 0 0 0 0 0 0 0 0 0 0	Jul-18 0 0 0 0 0 0 0 0 0 0	Aug-18 0 0 0 0 0 0 0 0 0 0 0	0 0 0 0 0 0	0 0 0 0 0 0	0 0 0 0 0 0	0 0 0 0 0 0
Controllable Non-Issued Violations  Clarity of Driver  Clarity of Plate  Dark Interior  Data Error  Equipment Malfunction  Expired  Exposed  Framing of Car	Jan-18 57 3 87 11 0 15 0	Feb-18  78  4  87  10  2  0  15  0	Mar-18 123 0 118 19 0 12 11 11 11 11 11 11 11 11 11 11 11 11	Apr-18 62 1 98 5 0 1 11 0	May-18  0  0  0  0  0  0  0  0  0  0  0  0  0	Jun-18 0 0 0 0 0 0 0 0 0 0 0 0 0	Jul-18 0 0 0 0 0 0 0 0 0 0 0 0 0	Aug-18  0  0  0  0  0  0  0  0  0  0  0  0  0	0 0 0 0 0 0	0 0 0 0 0 0 0	0 0 0 0 0 0 0	0 0 0 0 0 0 0
Controllable Non-Issued Violations  Clarity of Driver  Clarity of Plate  Dark Interior  Data Error  Equipment Malfunction  Expired  Exposed  Framing of Car  Framing of Driver	Jan-18 57 3 87 11 0 0 15 0	Feb-18 78 4 87 10 2 0 15 0	Mar-18 123 0 118 19 0 0 12 10 10 10 10 10 10 10 10 10 10 10 10 10	Apr-18 62 1 98 5 0 1 11 0 0	May-18  0  0  0  0  0  0  0  0  0  0  0  0  0	Jun-18  0  0  0  0  0  0  0  0  0  0  0  0  0	Jul-18 0 0 0 0 0 0 0 0 0 0 0 0 0 0 0	Aug-18  0  0  0  0  0  0  0  0  0  0  0  0  0	0 0 0 0 0 0 0 0	0 0 0 0 0 0 0	0 0 0 0 0 0 0	0 0 0 0 0 0 0



#### City of San Francisco Approach Summary Report All Digital

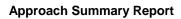
Events	Jan-18	Feb-18	Mar-18	Apr-18	May-18	Jun-18	Jul-18	Aug-18	Sep-18	Oct-18	Nov-18	Dec-18
Non-Violations	677	657	696	625	0	0	0	0	0	0	0	0
Violations	357	429	414	497	0	0	0	0	0	0	0	0
Total Events	1,034	1,086	1,110	1,122	0	0	0	0	0	0	0	0
Violations	Jan-18	Feb-18	Mar-18	Apr-18	May-18	Jun-18	Jul-18	Aug-18	Sep-18	Oct-18	Nov-18	Dec-18
Uncontrollable Non-Issued	154	164	161	288	0	0	0	0	0	0	0	0
Controllable Non-Issued	61	90	95	91	0	0	0	0	0	0	0	0
Citations	145	176	164	121	0	0	0	0	0	0	0	0
Daily Average Vehicle Passes	0	0	0	0	0	0	0	0	0	0	0	0
Average Violation Speed	0	0	0	0	0	0	0	0	0	0	0	0
Average Issued Speed	0	0	0	0	0	0	0	0	0	0	0	0
Average Violation Red Seconds	0	0	0	0	0	0	0	0	0	0	0	0
Average Issued Red Seconds	0	0	0	0	0	0	0	0	0	0	0	0
												-
Calendar Days	31	28	31	30	30	30	31	31	30	31	30	31
Daily Citation Yield	5	6	5	4	0	0	0	0	0	0	0	0
Citiation / Violation Issuance Rate	41%	41%	40%	24%	0%	0%	0%	0%	0%	0%	0%	0%
Controllable Issuance Rate	83%	66%	63%	57%	0%	0%	0%	0%	0%	0%	0%	0%
Non - Violations	Jan-18	Feb-18	Mar-18	Apr-18	May-18	Jun-18	Jul-18	Aug-18	Sep-18	Oct-18	Nov-18	Dec-18
Emergency Vehicle	10	26	15	19	0	0	0	0	0	0	0	0
Funeral/Parade	0	0	3	0	0	0	0	0	0	0	0	0
No Violation Occurred	588	543	582	511	0	0	0	0	0	0	0	0
Officer Present	0	0	0	0	0	0	0	0	0	0	0	0
Other (Non-Violation)	76	86	96	91	0	0	0	0	0	0	0	0
Rear Axle Activation	3	2	0	4	0	0	0	0	0	0	0	0
Right Turn - No Violation	0	0	0	0	0	0	0	0	0	0	0	0
Total	677	657	696	625	0	0	0	0	0	0	0	0
Uncontrollable Non-Issued Violations	Jan-18	Feb-18	Mar-18	Apr-18	May-18	Jun-18	Jul-18	Aug-18	Sep-18	Oct-18	Nov-18	Dec-18
Age Mismatch	2	1	1	0	0	0	0	0	0	0	0	0
Car Obstructed	4	4	3	5	0	0	0	0	0	0	0	0
DMV No Hit	69	79	73	62	0	0	0	0	0	0	0	0
Driver Obstructed	1	1	1	0	0	0	0	0	0	0	0	0
Framing of Car: Uncontrollable	0	0	0	0	0	0	0	0	0	0	0	0
Gender Match Failure	27	18	14	25	0	0	0	0	0	0	0	0
Glare on Plate	0	1	0	1	0	0	0	0	0	0	0	0
Glare on Windshield	0	0	5	5	0	0	0	0	0	0	0	0
Government Tag	3	2	0	1	0	0	0	0	0	0	0	0
Illegible Plate	0	0	0	1	0	0	0	0	0	0	0	0
Multiple Vehicles	0	0	1	1	0	0	0	0	0	0	0	0
No Plate	22	28	27	35	0	0	0	0	0	0	0	0
Other (Violation)	1	1	2	127	0	0	0	0	0	0	0	0
Out of State Plate	5	14	15	13	0	0	0	0	0	0	0	0
Plate Damaged	0	0	1	0	0	0	0	0	0	0	0	0
Plate Obstructed	0	0	5	2	0	0	0	0	0	0	0	0
Rejected by PD-Other	20	15	13	10	0	0	0	0	0	0	0	0
Vehicle Match Failure	0 <b>154</b>	0 <b>164</b>	0 <b>161</b>	0 <b>288</b>	0	0	0	0	0	0	0	0
Total					0	0	0	0	0	0	_	0
Controllable Non-Issued Violations	Jan-18	Feb-18	Mar-18	Apr-18	May-18	Jun-18	Jul-18	Aug-18	Sep-18	Oct-18	Nov-18	Dec-18
	-		F	0								
Clarity of Driver	6	2	5	9	0	0	0	0	0	0	0	0
Clarity of Plate	6 0	2	0	1	0	0	0	0	0	0	0	0
Clarity of Plate Dark Interior	6 0 1	2 0 2	0 3	1 3	0	0	0	0	0	0	0	0
Clarity of Plate Dark Interior Data Error	6 0 1 0	2 0 2 0	0 3 0	1 3 0	0 0 0	0 0 0	0 0 0	0 0 0	0 0 0	0 0 0	0 0 0	0 0 0
Clarity of Plate Dark Interior Data Error Equipment Malfunction	6 0 1 0 40	2 0 2 0 71	0 3 0 63	1 3 0 59	0 0 0 0	0 0 0 0	0 0 0	0 0 0 0	0 0 0 0	0 0 0	0 0 0 0	0 0 0 0
Clarity of Plate Dark Interior Data Error Equipment Malfunction Expired	6 0 1 0 40	2 0 2 0 71 0	0 3 0 63 0	1 3 0 59 7	0 0 0 0	0 0 0 0	0 0 0 0	0 0 0 0	0 0 0 0	0 0 0 0	0 0 0 0	0 0 0 0
Clarity of Plate Dark Interior Data Error Equipment Malfunction Expired Exposed	6 0 1 0 40 0	2 0 2 0 71 0	0 3 0 63 0	1 3 0 59 7	0 0 0 0 0	0 0 0 0 0	0 0 0 0 0	0 0 0 0 0	0 0 0 0 0	0 0 0 0 0	0 0 0 0 0	0 0 0 0 0
Clarity of Plate Dark Interior Data Error Equipment Malfunction Expired Exposed Framing of Car	6 0 1 0 40 0 0	2 0 2 0 71 0 0	0 3 0 63 0 0	1 3 0 59 7 0	0 0 0 0 0 0	0 0 0 0 0 0	0 0 0 0 0 0	0 0 0 0 0 0	0 0 0 0 0 0	0 0 0 0 0 0	0 0 0 0 0 0	0 0 0 0 0 0
Clarity of Plate Dark Interior Data Error Equipment Malfunction Expired Exposed Framing of Car Framing of Driver	6 0 1 0 40 0 0 0	2 0 2 0 71 0 0 0	0 3 0 63 0 0 0	1 3 0 59 7 0 0	0 0 0 0 0 0 0	0 0 0 0 0 0 0	0 0 0 0 0 0 0	0 0 0 0 0 0 0	0 0 0 0 0 0 0	0 0 0 0 0 0 0	0 0 0 0 0 0 0	0 0 0 0 0 0
Clarity of Plate Dark Interior Data Error Equipment Malfunction Expired Exposed Framing of Car Framing of Driver Framing of Plate	6 0 1 0 40 0 0 0 0	2 0 2 0 71 0 0 0	0 3 0 63 0 0 0	1 3 0 59 7 0 0 0	0 0 0 0 0 0 0	0 0 0 0 0 0 0	0 0 0 0 0 0 0 0	0 0 0 0 0 0 0 0	0 0 0 0 0 0 0	0 0 0 0 0 0 0	0 0 0 0 0 0 0	0 0 0 0 0 0 0
Clarity of Plate Dark Interior Data Error Equipment Malfunction Expired Exposed Framing of Car Framing of Driver	6 0 1 0 40 0 0 0	2 0 2 0 71 0 0 0	0 3 0 63 0 0 0	1 3 0 59 7 0 0	0 0 0 0 0 0 0	0 0 0 0 0 0 0	0 0 0 0 0 0 0	0 0 0 0 0 0 0	0 0 0 0 0 0 0	0 0 0 0 0 0 0	0 0 0 0 0 0 0	0 0 0 0 0 0 0



**Approach Summary Report** 

Loc 2004: WB Howard St. @ 5th St.

Events	Jan-18	Feb-18	Mar-18	Apr-18	May-18	Jun-18	Jul-18	Aug-18	Sep-18	Oct-18	Nov-18	Dec-18
Non-Violations	9	9	6	9	0	0	0	0	0	0	0	0
Violations	23	22	34	18	0	0	0	0	0	0	0	0
Total Events	32	31	40	27	0	0	0	0	0	0	0	0
Violations	Jan-18	Feb-18	Mar-18	Apr-18	May-18	Jun-18	Jul-18	Aug-18	Sep-18	Oct-18	Nov-18	Dec-18
Uncontrollable Non-Issued	17	13	25	13	0	0	0	0	0	0	0	0
Controllable Non-Issued	5	9	9	5	0	0	0	0	0	0	0	0
Citations	1	0	0	0	0	0	0	0	0	0	0	0
Daily Average Vehicle Passes	0	0	0	0	0	0	0	0	0	0	0	0
Average Violation Speed	0	0	0	0	0	0	0	0	0	0	0	0
Average Issued Speed	0	0	0	0	0	0	0	0	0	0	0	0
Average Violation Red Seconds	0.0	0.0	0.0	0.0	0.0	0.0	0.0	0.0	0.0	0.0	0.0	0.0
Average Issued Red Seconds	0.0	0.0	0.0	0.0	0.0	0.0	0.0	0.0	0.0	0.0	0.0	0.0
Calendar Days	31	28	31	30	30	30	31	31	30	31	30	31
Daily Citation Yield	0	0	0	0	0	0	0	0	0	0	0	0
Citiation / Violation Issuance Rate	4%	0%	0%	0%	0%	0%	0%	0%	0%	0%	0%	0%
Controllable Issuance Rate	17%	0%	0%	0%	0%	0%	0%	0%	0%	0%	0%	0%
Non - Violations	Jan-18	Feb-18	Mar-18	Apr-18	May-18	Jun-18	Jul-18	Aug-18	Sep-18	Oct-18	Nov-18	Dec-18
Emergency Vehicle	0	0	0	0	0	0	0	0	0	0	0	0
Funeral/Parade	0	0	0	0	0	0	0	0	0	0	0	0
No Violation Occurred	9	9	5	9	0	0	0	0	0	0	0	0
Officer Present	0	0	0	0	0	0	0	0	0	0	0	0
Other (Non-Violation)	0	0	0	0	0	0	0	0	0	0	0	0
Rear Axle Activation	0	0	1	0	0	0	0	0	0	0	0	0
Right Turn - No Violation	0	0	0	0	0	0	0	0	0	0	0	0
Total	9	9	6	9	0	0	0	0	0	0	0	0
Uncontrollable Non-Issued Violations	Jan-18	Feb-18	Mar-18	Apr-18	May-18	Jun-18	Jul-18	Aug-18	Sep-18	Oct-18	Nov-18	Dec-18
Age Mismatch	0	0	0	0	0	0	0	0	0	0	0	0
Car Obstructed	0	0	0	0	0	0	0	0	0	0	0	0
DMV No Hit	1	0	3	0	0	0	0	0	0	0	0	0
Driver Obstructed	0	0	0	0	0	0	0	0	0	0	0	0
Framing of Car: Uncontrollable	0	0	1	1	0	0	0	0	0	0	0	0
Gender Match Failure	0	0	2	0	0	0	0	0	0	0	0	0
Glare on Plate	0	1	0	0	0	0	0	0	0	0	0	0
Glare on Windshield	0	7	8	5	0	0	0	0	0	0	0	0
Government Tag	0	0	1	0	0	0	0	0	0	0	0	0
Illegible Plate	7	1	3	1	0	0	0	0	0	0	0	0
Multiple Vehicles	0	0	0	3	0	0	0	0	0	0	0	0
No Plate	9	0	7	0	0	0	0	0	0	0	0	0
Other (Violation) Out of State Plate	0	0	0	1	0	0	0	0	0	0	0	0
Plate Damaged	0	0	0	0	0	0	0	0	0	0	0	0
Plate Obstructed	0	0	0	0	0	0	0	0	0	0	0	0
Rejected by PD-Other	0	0	0	0	0	0	0	0	0	0	0	0
Vehicle Match Failure	0	0	0	1	0	0	0	0	0	0	0	0
Total	17	13	25	13	0	0	0	0	0	0	0	0
Controllable Non-Issued Violations	Jan-18	Feb-18	Mar-18	Apr-18	May-18	Jun-18	Jul-18	Aug-18	Sep-18	Oct-18	Nov-18	Dec-18
Clarity of Driver	2	3	4	1	0	0	0	0	0	0	0	0
Clarity of Plate	0	0	0	0	0	0	0	0	0	0	0	0
Dark Interior	3	3	4	3	0	0	0	0	0	0	0	0
Data Error	0	0	0	0	0	0	0	0	0	0	0	0
Equipment Malfunction	0	0	0	0	0	0	0	0	0	0	0	0
Expired	0	0	0	0	0	0	0	0	0	0	0	0
Exposed	0	1	0	0	0	0	0	0	0	0	0	0
Framing of Car	0	0	0	0	0	0	0	0	0	0	0	0
Framing of Driver	0	0	0	0	0	0	0	0	0	0	0	0
Framing of Plate	0	0	0	0	0	0	0	0	0	0	0	0
Picture Bad	0	2	1	1	0	0	0	0	0	0	0	0
Total	5	9	9	5	0	0	0	0	0	0	0	0



Loc 2011: NB 19th Ave @ Sloat Blvd.

Aug-18 Sep-18 Oct-18 Nov-18

xerox 🕥
Events
Non-Violations
Violations
Total Events
Violations
Uncontrollable Non-Issued
Controllable Non-Issued

Jan-18

Feb-18

Mar-18

Apr-18

May-18

Jun-18

Jul-18

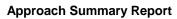
Dasly Average Vehicle Passes   0	AL AMADA	10.1	10010	0.10	7 (01 10	may 10	0011 10	001 10	7 tug 10	000 10	000 10	1107 10	000 10
Total Events													
Violations   James   Sec-18   May-18   May-18							_						
Uncontrollable Non-Issued 76 57 61 83 0 0 0 0 0 0 0 0 0 0 0 0 0 0 0 0 0 0		554		461	496	-	0	_	0	0		0	0
Centrollabel Non-Issued	Violations	Jan-18	Feb-18	Mar-18	Apr-18	May-18	Jun-18	Jul-18	Aug-18	Sep-18	Oct-18	Nov-18	Dec-18
Citations         1         8         5         1         0	Uncontrollable Non-Issued		57			0	0	0	0	0	0	0	0
Daily Averrage Vehicle Passes  0 0 0 0 0 0 0 0 0 0 0 0 0 0 0 0 0 0 0	Controllable Non-Issued	53	68			0	0	0	0	0	0	0	0
Average   Evolution Speed	Citations	1	8	5	1	0	0	0	0	0	0	0	0
Average   Evolution Speed	Daily Average Vehicle Passes	0	0	0	0	0	0	0	0	0	0	0	0
Average Violation Red Seconds 0.0 0 0 0 0 0 0 0 0 0 0 0 0 0 0 0 0 0 0	, ,												
Average Violation Red Seconds 0.0 0.0 0.0 0.0 0.0 0.0 0.0 0.0 0.0 0.0													
Averrage Issued Red Seconds	·											_	
Calendar Days													
Daily Citation Yield  O O O O O O O O O O O O O O O O O O O													
Citation / Violation Issuance Rate   1%   6%   4%   1%   0%   0%   0%   0%   0%   0%   0	, , , , , , , , , , , , , , , , , , , ,												
Controllable Insurance Rate	-											-	
Non-Volations													
Emergency Vehicle						<u>'                                    </u>							
FuneralParade													
No Violation Occurred  416									_				_
Officer (Present													
Other (Non-Violation)  O													-
Rear Axle Activation									_				_
Right Turn - No Volation	,				-		-		_		_		
Total		_											
Uncontrollable Non-Issued Violations	0								_				
Age Mismatch  0 0 0 0 0 0 0 0 0 0 0 0 0 0 0 0 0 0 0		_				_	-	_	_	_			-
Car Obstructed         5         2         5         4         0													
DMV No Hit	0												
Driver Obstructed													
Framing of Car: Uncontrollable 8 11 5 8 0 0 0 0 0 0 0 0 0 0 0 0 0 0 0 0 0 0									_				
Gender Match Failure							-		_				
Glare on Plate 0 0 1 0 1 0 0 0 0 0 0 0 0 0 0 0 0 0 0	,												
Glare on Windshield 8 6 12 16 0 0 0 0 0 0 0 0 0 0 0 0 0 0 0 0 0 0									_				-
Government Tag													
Illegible Plate													
Multiple Vehicles         0         0         1         0													
No Plate   38	•						_		_				
Other (Violation)         0         0         1         22         0	· · · · · · · · · · · · · · · · · · ·								_				
Out of State Plate         4         2         0         2         0													-
Plate Damaged         0         <	, ,		_				_		_				-
Plate Obstructed													
Rejected by PD-Other   O	· ·												
Vehicle Match Failure         0         0         0         3         0							_						
Total         76         57         61         83         0													
Controllable Non-Issued Violations         Jan-18         Feb-18         Mar-18         Apr-18         Jun-18         Jun-18         Jul-18         Aug-18         Sep-18         Oct-18         Nov-18         Dec-18           Clarity of Driver         11         12         14         5         0													_
Clarity of Driver         11         12         14         5         0							-						_
Clarity of Plate         0         1         0													
Dark Interior         31         34         33         45         0										-			
Data Error         0         3         1         0													
Equipment Malfunction         0													
Expired         0 </td <td></td>													
Exposed         1         1         1         0 </td <td>• •</td> <td></td>	• •												
Framing of Car         0													
Framing of Driver         0	Exposed												
Framing of Plate         0	,												
Picture Bad 10 17 3 2 0 0 0 0 0 0 0 0													
	Framing of Plate												
Total 53 68 52 52 0 0 0 0 0 0 0 0	Picture Bad						0		0		0		
	Total	53	68	52	52	0	0	0	0	0	0	0	0



**Approach Summary Report** 

Loc 2012: SB 19th Ave @ Sloat Blvd.

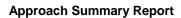
Events	Jan-18	Feb-18	Mar-18	Apr-18	May-18	Jun-18	Jul-18	Aug-18	Sep-18	Oct-18	Nov-18	Dec-18
Non-Violations	97	31	68	36	0	0	0	0	0	0	0	0
Violations	66	68	141	172	0	0	0	0	0	0	0	0
Total Events	163	99	209	208	0	0	0	0	0	0	0	0
Violations	Jan-18	Feb-18	Mar-18	Apr-18	May-18	Jun-18	Jul-18	Aug-18	Sep-18	Oct-18	Nov-18	Dec-18
Uncontrollable Non-Issued	41	42	99	136	0	0	0	0	0	0	0	0
Controllable Non-Issued	19	15	35	30	0	0	0	0	0	0	0	0
Citations	6	11	8	3	0	0	0	0	0	0	0	0
Daily Average Vehicle Passes	0	0	0	0	0	0	0	0	0	0	0	0
Average Violation Speed	0	0	0	0	0	0	0	0	0	0	0	0
Average Issued Speed	0	0	0	0	0	0	0	0	0	0	0	0
Average Violation Red Seconds	0.0	0.0	0.0	0.0	0.0	0.0	0.0	0.0	0.0	0.0	0.0	0.0
Average Issued Red Seconds	0.0	0.0	0.0	0.0	0.0	0.0	0.0	0.0	0.0	0.0	0.0	0.0
5												
Calendar Days	31	28	31	30	31	30	31	31	30	31	30	31
Daily Citation Yield	0	0	0	0	0	0	0	0	0	0	0	0
Citiation / Violation Issuance Rate	9%	16%	6%	2%	0%	0%	0%	0%	0%	0%	0%	0%
Controllable Issuance Rate	24%	42%	19%	9%	0%	0%	0%	0%	0%	0%	0%	0%
Non - Violations	Jan-18	Feb-18	Mar-18	Apr-18	May-18	Jun-18	Jul-18	Aug-18	Sep-18	Oct-18	Nov-18	Dec-18
Emergency Vehicle	2	5	11	3	0	0	0	0	0	0	0	0
Funeral/Parade	0	0	0	0	0	0	0	0	0	0	0	0
No Violation Occurred	94	25	57	33	0	0	0	0	0	0	0	0
Officer Present	0	0	0	0	0	0	0	0	0	0	0	0
Other (Non-Violation)	0	1	0	0	0	0	0	0	0	0	0	0
Rear Axle Activation	1	0	0	0	0	0	0	0	0	0	0	0
Right Turn - No Violation	0	0	0	0	0	0	0	0	0	0	0	0
Total	97	31	68	36	0	0	0	0	0	0	0	0
Uncontrollable Non-Issued Violations	Jan-18	Feb-18	Mar-18	Apr-18	May-18	Jun-18	Jul-18	Aug-18	Sep-18	Oct-18	Nov-18	Dec-18
Age Mismatch	0	0	0	1	0	0	0	0	0	0	0	0
Car Obstructed	2	2	5	3	0	0	0	0	0	0	0	0
DMV No Hit	10	11	19	14	0	0	0	0	0	0	0	0
Driver Obstructed	0	0	3	2	0	0	0	0	0	0	0	0
Framing of Car: Uncontrollable	9	8	13	19	0	0	0	0	0	0	0	0
Gender Match Failure	1	0	8	5	0	0	0	0	0	0	0	0
Glare on Plate	1	0	0	0	0	0	0	0	0	0	0	0
Glare on Windshield	0	0	9	10	0	0	0	0	0	0	0	0
Government Tag	1	0	0	0	0	0	0	0	0	0	0	0
Illegible Plate	2	7	7	9	0	0	0	0	0	0	0	0
Multiple Vehicles	0	0	2	1	0	0	0	0	0	0	0	0
No Plate	12	7	26	33	0	0	0	0	0	0	0	0
Other (Violation)	0	0	0	28	0	0	0	0	0	0	0	0
Out of State Plate	2	1	1	2	0	0	0	0	0	0	0	0
Plate Damaged	0	0	0	0	0	0	0	0	0	0	0	0
Plate Obstructed Rejected by PD-Other	0	1	0	0	0	0	0	0	0	0	0	0
Rejected by PD-Other					_		-		_			
	1	4	5	4	0	0	0	0	0	0	0	0
Vehicle Match Failure	1 0	4	5	5	0	0	0	0	0	0	0	0
Vehicle Match Failure Total	1 0 <b>41</b>	4 1 42	5 1 <b>99</b>	5 <b>136</b>	0 <b>0</b>	0 0 <b>0</b>	0 0 <b>0</b>	0 <b>0</b>	0 <b>0</b>	0 <b>0</b>	0 <b>0</b>	0 <b>0</b>
Vehicle Match Failure  Total  Controllable Non-Issued Violations	1 0 <b>41</b> Jan-18	4 1 <b>42</b> Feb-18	5 1 <b>99</b> Mar-18	5 <b>136</b> Apr-18	0 <b>0</b> May-18	0 0 <b>0</b> Jun-18	0 0 <b>0</b> Jul-18	0 <b>0</b> Aug-18	0 <b>0</b> Sep-18	0 <b>0</b> Oct-18	0 <b>0</b> Nov-18	0 <b>0</b> Dec-18
Vehicle Match Failure  Total  Controllable Non-Issued Violations  Clarity of Driver	1 0 <b>41</b> Jan-18	4 1 <b>42</b> Feb-18	5 1 <b>99</b> Mar-18	5 136 Apr-18	0 <b>0</b> May-18	0 0 <b>0</b> <b>0</b> Jun-18	0 0 <b>0</b> <b>0</b> Jul-18	0 <b>0</b> Aug-18 0	0 <b>0</b> Sep-18	0 0 Oct-18 0	0 <b>0</b> Nov-18	0 <b>0</b> Dec-18
Vehicle Match Failure  Total  Controllable Non-Issued Violations  Clarity of Driver  Clarity of Plate	1 0 41 Jan-18 1	4 1 42 Feb-18 1 0	5 1 99 Mar-18 12 0	5 136 Apr-18 9 0	0 0 May-18 0 0	0 0 <b>0</b> Jun-18 0	0 0 <b>0</b> Jul-18 0	0 <b>0</b> Aug-18 0	0 0 Sep-18 0 0	0 0 Oct-18 0 0	0 0 Nov-18 0 0	0 0 Dec-18 0 0
Vehicle Match Failure Total Controllable Non-Issued Violations Clarity of Driver Clarity of Plate Dark Interior	1 0 41 Jan-18 1 0	4 1 42 Feb-18 1 0	5 1 99 Mar-18 12 0	5 136 Apr-18 9 0 2	0 0 May-18 0 0	0 0 0 Jun-18 0 0	0 0 0 Jul-18 0 0	0 0 Aug-18 0 0	0 0 Sep-18 0 0	0 0 Oct-18 0 0	0 0 Nov-18 0 0	0 0 Dec-18 0 0
Vehicle Match Failure Total Controllable Non-Issued Violations Clarity of Driver Clarity of Plate Dark Interior Data Error	1 0 41 Jan-18 1 0 2	4 1 42 Feb-18 1 0 2	5 1 99 Mar-18 12 0 1	5 136 Apr-18 9 0 2	0 0 May-18 0 0 0	0 0 0 Jun-18 0 0	0 0 0 Jul-18 0 0	0 0 Aug-18 0 0 0	0 0 Sep-18 0 0 0 0	0 0 Oct-18 0 0 0	0 0 Nov-18 0 0 0	0 0 Dec-18 0 0 0 0
Vehicle Match Failure Total Controllable Non-Issued Violations Clarity of Driver Clarity of Plate Dark Interior Data Error Equipment Malfunction	1 0 41 Jan-18 1 0 2 2	4 1 42 Feb-18 1 0 2 1	5 1 99 Mar-18 12 0 1 2	5 136 Apr-18 9 0 2 0	0 0 May-18 0 0 0 0	0 0 0 Jun-18 0 0 0	0 0 0 Jul-18 0 0 0	0 0 Aug-18 0 0 0 0 0	0 0 Sep-18 0 0 0	0 0 0ct-18 0 0 0 0	0 0 Nov-18 0 0 0 0	0 0 Dec-18 0 0 0 0
Vehicle Match Failure Total Controllable Non-Issued Violations Clarity of Driver Clarity of Plate Dark Interior Data Error Equipment Malfunction Expired	1 0 41 Jan-18 1 0 2 2 0 0	4 1 42 Feb-18 1 0 2 1 0	5 1 99 Mar-18 12 0 1 2 0	5 136 Apr-18 9 0 2 0 0	0 0 May-18 0 0 0 0 0	0 0 0 Jun-18 0 0 0 0	0 0 0 Jul-18 0 0 0	0 0 Aug-18 0 0 0 0 0 0	0 0 Sep-18 0 0 0 0	0 0 Oct-18 0 0 0 0	0 0 Nov-18 0 0 0 0 0	0 0 Dec-18 0 0 0 0 0
Vehicle Match Failure Total  Controllable Non-Issued Violations  Clarity of Driver  Clarity of Plate  Dark Interior  Data Error  Equipment Malfunction  Expired  Exposed	1 0 41 Jan-18 1 0 2 2 0 0	4 1 42 Feb-18 1 0 2 1 0 0 3	5 1 99 Mar-18 12 0 1 2 0 0 5	5 136 Apr-18 9 0 2 0 0 1	0 0 May-18 0 0 0 0 0 0	0 0 0 Jun-18 0 0 0 0 0	0 0 0 Jul-18 0 0 0 0	0 0 Aug-18 0 0 0 0 0 0 0	0 0 Sep-18 0 0 0 0 0	0 0 Oct-18 0 0 0 0 0 0	0 0 Nov-18 0 0 0 0 0 0	0 0 Dec-18 0 0 0 0 0 0 0
Vehicle Match Failure Total Controllable Non-Issued Violations Clarity of Driver Clarity of Plate Dark Interior Data Error Equipment Malfunction Expired Exposed Framing of Car	1 0 41 Jan-18 1 0 2 2 0 0 0	4 1 42 Feb-18 1 0 2 1 0 0 0 3	5 1 99 Mar-18 12 0 1 2 0 0 0 5	5 136 Apr-18 9 0 2 0 0 1 1 2	0 May-18 0 0 0 0 0 0 0 0 0	0 0 0 Jun-18 0 0 0 0 0 0	0 0 0 Jul-18 0 0 0 0 0 0	0 0 Aug-18 0 0 0 0 0 0 0 0	0 0 Sep-18 0 0 0 0 0 0 0 0	0 0 0 0 0 0 0 0 0 0 0 0	0 0 Nov-18 0 0 0 0 0 0 0	0 0 Dec-18 0 0 0 0 0 0 0 0
Vehicle Match Failure Total  Controllable Non-Issued Violations  Clarity of Driver Clarity of Plate Dark Interior Data Error Equipment Malfunction Expired Exposed Framing of Car Framing of Driver	1 0 41 Jan-18 1 0 2 2 0 0 0 0	4 1 42 Feb-18 1 0 2 1 0 0 3 0	5 1 99 Mar-18 12 0 1 2 0 0 0 5 0	5 136 Apr-18 9 0 2 0 0 1 1 2 0	0 May-18 0 0 0 0 0 0 0 0 0 0	0 0 0 Jun-18 0 0 0 0 0 0 0	0 0 0 Jul-18 0 0 0 0 0 0 0	0 0 Aug-18 0 0 0 0 0 0 0 0 0	0 0 Sep-18 0 0 0 0 0 0 0 0 0	0 0 0 0 0 0 0 0 0 0 0 0 0	0 0 Nov-18 0 0 0 0 0 0 0 0 0	0 Dec-18 0 0 0 0 0 0 0 0 0 0
Vehicle Match Failure Total  Controllable Non-Issued Violations Clarity of Driver Clarity of Plate Dark Interior Data Error Equipment Malfunction Expired Exposed Framing of Car Framing of Plate Framing of Plate	1 0 41 Jan-18 1 0 2 2 0 0 0 0 0	4 1 42 Feb-18 1 0 2 1 0 0 3 0 0	5 1 99 Mar-18 12 0 1 2 0 0 5 0 0	5 136 Apr-18 9 0 2 0 0 1 1 2 0 0	0 May-18 0 0 0 0 0 0 0 0 0 0 0 0	0 0 0 Jun-18 0 0 0 0 0 0 0 0	0 0 0 Jul-18 0 0 0 0 0 0 0 0	0 0 Aug-18 0 0 0 0 0 0 0 0 0 0	0 0 Sep-18 0 0 0 0 0 0 0 0 0 0	0 0 0 0 0 0 0 0 0 0 0 0 0 0 0	0 0 Nov-18 0 0 0 0 0 0 0 0 0 0	0 0 0 0 0 0 0 0 0 0 0 0 0 0
Vehicle Match Failure Total  Controllable Non-Issued Violations  Clarity of Driver Clarity of Plate Dark Interior Data Error Equipment Malfunction Expired Exposed Framing of Car Framing of Driver	1 0 41 Jan-18 1 0 2 2 0 0 0 0	4 1 42 Feb-18 1 0 2 1 0 0 3 0	5 1 99 Mar-18 12 0 1 2 0 0 0 5 0	5 136 Apr-18 9 0 2 0 0 1 1 2 0	0 May-18 0 0 0 0 0 0 0 0 0 0	0 0 0 Jun-18 0 0 0 0 0 0 0	0 0 0 Jul-18 0 0 0 0 0 0 0	0 0 Aug-18 0 0 0 0 0 0 0 0 0	0 0 Sep-18 0 0 0 0 0 0 0 0 0	0 0 0 0 0 0 0 0 0 0 0 0 0	0 0 Nov-18 0 0 0 0 0 0 0 0 0	0 Dec-18 0 0 0 0 0 0 0 0 0 0



Loc 2021: NB 7th St. @ Mission St.

Events	Jan-18	Feb-18	Mar-18	Apr-18	May-18	Jun-18	Jul-18	Aug-18	Sep-18	Oct-18	Nov-18	Dec-18
Non-Violations	0	4	6	6	0	0	0	0	0	0	0	0
Violations	6	36	43	61	0	0	0	0	0	0	0	0
Total Events	6	40	49	67	0	0	0	0	0	0	0	0
Violations	Jan-18	Feb-18	Mar-18	Apr-18	May-18	Jun-18	Jul-18	Aug-18	Sep-18	Oct-18	Nov-18	Dec-18
Uncontrollable Non-Issued	3	21	28	0	0	0	0	0	0	0	0	0
Controllable Non-Issued	3	14	14	13	0	0	0	0	0	0	0	0
Citations	0	1	1	1	0	0	0	0	0	0	0	0
Daily Average Vehicle Passes	0	0	0	0	0	0	0	0	0	0	0	0
Average Violation Speed	0	0	0	0	0	0	0	0	0	0	0	0
Average Issued Speed	0	0	0	0	0	0	0	0	0	0	0	0
Average Violation Red Seconds	0.0	0.0	0.0	0.0	0.0	0.0	0.0	0.0	0.0	0.0	0.0	0.0
Average Issued Red Seconds	0.0	0.0	0.0	0.0	0.0	0.0	0.0	0.0	0.0	0.0	0.0	0.0
Calendar Days	31	28	31	30	31	30	31	31	30	31	30	31
Daily Citation Yield	0	0	0	0	0	0	0	0	0	0	0	0
Citiation / Violation Issuance Rate	0%	3%	2%	2%	0%	0%	0%	0%	0%	0%	0%	0%
Controllable Issuance Rate	0%	7%	7%	7%	0%	0%	0%	0%	0%	0%	0%	0%
Non - Violations	Jan-18	Feb-18	Mar-18	Apr-18	May-18	Jun-18	Jul-18	Aug-18	Sep-18	Oct-18	Nov-18	Dec-18
Emergency Vehicle	0	1	2	0	0	0	0	0	0	0	0	0
Funeral/Parade	0	0	0	0	0	0	0	0	0	0	0	0
No Violation Occurred	0	3	4	6	0	0	0	0	0	0	0	0
Officer Present	0	0	0	0	0	0	0	0	0	0	0	0
Other (Non-Violation)	0	0	0	0	0	0	0	0	0	0	0	0
Rear Axle Activation	0	0	0	0	0	0	0	0	0	0	0	0
Right Turn - No Violation	0	0	0	0	0	0	0	0	0	0	0	0
Total	0	4	6	6	0	0	0	0	0	0	0	0
Uncontrollable Non-Issued Violations	Jan-18	Feb-18	Mar-18	Apr-18	May-18	Jun-18	Jul-18	Aug-18	Sep-18	Oct-18	Nov-18	Dec-18
Age Mismatch	0	0	0	0	0	0	0	0	0	0	0	0
Car Obstructed	0	2	1	1	0	0	0	0	0	0	0	0
DMV No Hit	0	4	3	5	0	0	0	0	0	0	0	0
Driver Obstructed	0	0	0	0	0	0	0	0	0	0	0	0
Framing of Car: Uncontrollable	0	1	0	1	0	0	0	0	0	0	0	0
Gender Match Failure	1	1	1	0	0	0	0	0	0	0	0	0
Glare on Plate	0	0	1	4	0	0	0	0	0	0	0	0
Glare on Windshield	1	4	9	12	0	0	0	0	0	0	0	0
Government Tag	0	0	1	0	0	0	0	0	0	0	0	0
Illegible Plate	0	1	3	5	0	0	0	0	0	0	0	0
Multiple Vehicles	0	0	6	0	0	0	0	0	0	0	0	0
No Plate	1	3	0	10	0	0	0	0	0	0	0	0
Other (Violation)	0	0	0	2	0	0	0	0	0	0	0	0
Out of State Plate Plate Damaged	0	0	0	3 1	0	0	0	0	0	0	0	0
Plate Obstructed	0	1	1	0	0	0	0	0	0	0	0	0
Rejected by PD-Other	0	0	0	1	0	0	0	0	0	0	0	0
Vehicle Match Failure	0	3	0	2	0	0	0	0	0	0	0	0
Total	3	21	26	47	0	0	0	0	0	0	0	0
Controllable Non-Issued Violations	Jan-18	Feb-18	Mar-18	Apr-18	May-18	Jun-18	Jul-18	Aug-18	Sep-18	Oct-18	Nov-18	Dec-18
Clarity of Driver	0	3	7	2	0	0	0	0 Aug-10	0 0	0	0	0
Clarity of Plate	0	1	0	0	0	0	0	0	0	0	0	0
Dark Interior	0	2	3	4	0	0	0	0	0	0	0	0
Data Error	1	0	0	0	0	0	0	0	0	0	0	0
Equipment Malfunction	0	0	0	0	0	0	0	0	0	0	0	0
Expired	0	0	0	0	0	0	0	0	0	0	0	0
Exposed	1	1	1	1	0	0	0	0	0	0	0	0
Framing of Car	0	0	0	0	0	0	0	0	0	0	0	0
Framing of Car Framing of Driver	0	0	0	0	0	0	0	0	0	0	0	0
Framing of Plate	0	0	0	0	0	0	0	0	0	0	0	0
Picture Bad	1	7	3	6	0	0	0	0	0	0	0	0
Total	3	14	14	13	0	0	0	0	0	0	0	0

xerox 🔊



Loc 2024: WB Mission St. @ 7th St.

Events	Jan-18	Feb-18	Mar-18	Apr-18	May-18	Jun-18	Jul-18	Aug-18	Sep-18	Oct-18	Nov-18	Dec-18
Non-Violations	0	0	0	Apr-16	0	0	0	Aug-16	0 0	001-16	0	0
Violations	0	0	0	0	0	0	0	0	0	0	0	0
Total Events	0	0	0	0	0	0	0	0	0	0	0	0
Violations	Jan-18	Feb-18	Mar-18	Apr-18	May-18	Jun-18	Jul-18	Aug-18	Sep-18	Oct-18	Nov-18	Dec-18
Uncontrollable Non-Issued	0	0	0	0	0	0	0	0 0	0 0	0	0	0
Controllable Non-Issued	0	0	0	0	0	0	0	0	0	0	0	0
Citations	0	0	0	0	0	0	0	0	0	0	0	0
	•											
Daily Average Vehicle Passes	0	0	0	0	0	0	0	0	0	0	0	0
Average Violation Speed	0	0	0	0	0	0	0	0	0	0	0	0
Average Issued Speed	0	0	0	0	0	0	0	0	0	0	0	0
Average Violation Red Seconds	0.0	0.0	0.0	0.0	0.0	0.0	0.0	0.0	0.0	0.0	0.0	0.0
Average Issued Red Seconds	0.0	0.0	0.0	0.0	0.0	0.0	0.0	0.0	0.0	0.0	0.0	0.0
Calendar Days	31	28	31	30	31	30	31	31	30	31	30	31
Daily Citation Yield	0	0	0	0	0	0	0	0	0	0	0	0
Citiation / Violation Issuance Rate	0%	0%	0%	0%	0%	0%	0%	0%	0%	0%	0%	0%
Controllable Issuance Rate	0%	0%	0%	0%	0%	0%	0%	0%	0%	0%	0%	0%
Non - Violations	Jan-18	Feb-18	Mar-18	Apr-18	May-18	Jun-18	Jul-18	Aug-18	Sep-18	Oct-18	Nov-18	Dec-18
Emergency Vehicle	0	0	0	0	0	0	0	0	0	0	0	0
Funeral/Parade	0	0	0	0	0	0	0	0	0	0	0	0
No Violation Occurred	0	0	0	0	0	0	0	0	0	0	0	0
Officer Present	0	0	0	0	0	0	0	0	0	0	0	0
Other (Non-Violation)	0	0	0	0	0	0	0	0	0	0	0	0
Rear Axle Activation	0	0	0	0	0	0	0	0	0	0	0	0
Right Turn - No Violation	0	0	0	0	0	0	0	0	0	0	0	0
Total	0	0	0	0	0	0	0	0	0	0	0	0
Uncontrollable Non-Issued Violations	Jan-18	Feb-18	Mar-18	Apr-18	May-18	Jun-18	Jul-18	Aug-18	Sep-18	Oct-18	Nov-18	Dec-18
Age Mismatch	0	0	0	0	0	0	0	0	0	0	0	0
Car Obstructed	0	0	0	0	0	0	0	0	0	0	0	0
DMV No Hit	0	0	0	0	0	0	0	0	0	0	0	0
Driver Obstructed	0	0	0	0	0	0	0	0	0	0	0	0
Framing of Car: Uncontrollable	0	0	0	0	0	0	0	0	0	0	0	0
Gender Match Failure	0	0	0	0	0	0	0	0	0	0	0	0
Glare on Plate	0	0	0	0	0	0	0	0	0	0	0	0
Glare on Windshield	0	0	0	0	0	0	0	0	0	0	0	0
Government Tag	0	0	0	0	0	0	0	0	0	0	0	0
Illegible Plate	0	0	0	0	0	0	0	0	0	0	0	0
Multiple Vehicles	0	0	0	0	0	0	0	0	0	0	0	0
No Plate	0	0	0	0	0	0	0	0	0	0	0	0
Other (Violation)	0	0	0	0	0	0	0	0	0	0	0	0
Out of State Plate	0	0	0	0	0	0	0	0	0	0	0	0
Plate Damaged	0	0	0	0	0	0	0	0	0	0	0	0
Plate Obstructed	0	0	0	0	0	0	0	0	0	0	0	0
Rejected by PD-Other	0	0	0	0	0	0	0	0	0	0	0	0
Vehicle Match Failure	0	0	0	0	0	0	0	0	0	0	0	0
Total	0	0	0	0	0	0	0	0	0	0	0	0
Controllable Non-Issued Violations	Jan-18	Feb-18	Mar-18	Apr-18	May-18	Jun-18	Jul-18	Aug-18	Sep-18	Oct-18	Nov-18	Dec-18
Clarity of Driver	0	0	0	0	0	0	0	0	0	0	0	0
Clarity of Plate	0	0	0	0	0	0	0	0	0	0	0	0
Dark Interior	0	0	0	0	0	0	0	0	0	0	0	0
Data Error	0	0	0	0	0	0	0	0	0	0	0	0
Equipment Malfunction	0	0	0	0	0	0	0	0	0	0	0	0
Expired	0	0	0	0	0	0	0	0	0	0	0	0
Exposed	0	0	0	0	0	0	0	0	0	0	0	0
Framing of Car	0	0	0	0	0	0	0	0	0	0	0	0
Framing of Driver Framing of Plate	0	0	0	0	0	0	0	0	0	0	0	0

Framing of Plate
Picture Bad

Total

xerox 🔊



**Approach Summary Report** 

Loc 2031: NB 9th St. @ Howard St.

Events	Jan-18	Feb-18	Mar-18	Apr-18	May-18	Jun-18	Jul-18	Aug-18	Sep-18	Oct-18	Nov-18	Dec-18
Non-Violations	0	0	0	0	0	0	0	0	0	0	0	0
Violations	0	0	0	0	0	0	0	0	0	0	0	0
Total Events	0	0	0	0	0	0	0	0	0	0	0	0
Violations	Jan-18	Feb-18	Mar-18	Apr-18	May-18	Jun-18	Jul-18	Aug-18	Sep-18	Oct-18	Nov-18	Dec-18
Uncontrollable Non-Issued	0	0	0	0	0	0	0	0	0	0	0	0
Controllable Non-Issued	0	0	0	0	0	0	0	0	0	0	0	0
Citations	0	0	0	0	0	0	0	0	0	0	0	0
Daily Average Vehicle Passes	0	0	0	0	0	0	0	0	0	0	0	0
Average Violation Speed	0	0	0	0	0	0	0	0	0	0	0	0
Average Issued Speed	0	0	0	0	0	0	0	0	0	0	0	0
Average Violation Red Seconds	0.0	0.0	0.0	0.0	0.0	0.0	0.0	0.0	0.0	0.0	0.0	0.0
Average Issued Red Seconds	0.0	0.0	0.0	0.0	0.0	0.0	0.0	0.0	0.0	0.0	0.0	0.0
Calendar Days	31	28	31	30	31	30	31	31	30	31	30	31
Daily Citation Yield	0	0	0	0	0	0	0	0	0	0	0	0
Citiation / Violation Issuance Rate	0%	0%	0%	0%	0%	0%	0%	0%	0%	0%	0%	0%
Controllable Issuance Rate	0%	0%	0%	0%	0%	0%	0%	0%	0%	0%	0%	0%
Non - Violations	Jan-18	Feb-18	Mar-18	Apr-18	May-18	Jun-18	Jul-18	Aug-18	Sep-18	Oct-18	Nov-18	Dec-18
Emergency Vehicle	0	0	0	0	0	0	0	0	0	0	0	0
Funeral/Parade	0	0	0	0	0	0	0	0	0	0	0	0
No Violation Occurred	0	0	0	0	0	0	0	0	0	0	0	0
Officer Present	0	0	0	0	0	0	0	0	0	0	0	0
Other (Non-Violation)	0	0	0	0	0	0	0	0	0	0	0	0
Rear Axle Activation	0	0	0	0	0	0	0	0	0	0	0	0
Right Turn - No Violation	0	0	0	0	0	0	0	0	0	0	0	0
Total	0	0	0	0	0	0	0	0	0	0	0	0
Uncontrollable Non-Issued Violations	Jan-18	Feb-18	Mar-18	Apr-18	May-18	Jun-18	Jul-18	Aug-18	Sep-18	Oct-18	Nov-18	Dec-18
Age Mismatch	0	0	0	0	0	0	0	0	0	0	0	0
Car Obstructed	0	0	0	0	0	0	0	0	0	0	0	0
DMV No Hit	0	0	0	0	0	0	0	0	0	0	0	0
Driver Obstructed	0	0	0	0	0	0	0	0	0	0	0	0
Framing of Car: Uncontrollable	0	0	0	0	0	0	0	0	0	0	0	0
Gender Match Failure	0	0	0	0	0	0	0	0	0	0	0	0
Glare on Plate	0	0	0	0	0	0	0	0	0	0	0	0
Glare on Windshield	0	0	0	0	0	0	0	0	0	0	0	0
Government Tag	0	0	0	0	0	0	0	0	0	0	0	0
Illegible Plate	0	0	0	0	0	0	0	0	0	0	0	0
Multiple Vehicles	0	0	0	0	0	0	0	0	0	0	0	0
No Plate	0	0	0	0	0	0	0	0	0	0	0	0
Other (Violation)	0	0	0	0	0	0	0	0	0	0	0	0
Out of State Plate	0	0	0	0	0	0	0	0	0	0	0	0
Plate Damaged	0	0	0	0	0	0	0	0	0	0	0	0
Plate Obstructed	0	0	0	0	0	0	0	0	0	0	0	0
Rejected by PD-Other	0	0	0	0	0	0	0	0	0	0	0	0
Vehicle Match Failure	0	0	0	0 <b>0</b>	0	0	0	0	0	0	0	0
Total  Controllable Non-Issued Violations	0 lan 10	<b>0</b> Feb-18	<b>0</b> Mar-18	Apr-18	0 May 19	<b>0</b> Jun-18	<b>0</b> Jul-18	0	<b>0</b> Sep-18	<b>O</b> Oct-18	<b>0</b> Nov-18	<b>0</b> Dec-18
Clarity of Driver	Jan-18 0	0	0 0	Apr-16	May-18 0	0 0	Jul-10 0	Aug-18 0	0 0	0	0	0 0
Clarity of Plate	0	0	0	0	0	0	0	0	0	0	0	0
Dark Interior	0	0	0	0	0	0	0	0	0	0	0	0
Data Error	0	0	0	0	0	0	0	0	0	0	0	0
Equipment Malfunction	0	0	0	0	0	0	0	0	0	0	0	0
Expired	0	0	0	0	0	0	0	0	0	0	0	0
Exposed	0	0	0	0	0	0	0	0	0	0	0	0
Framing of Car	0	0	0	0	0	0	0	0	0	0	0	0
Framing of Car Framing of Driver	0	0	0	0	0	0	0	0	0	0	0	0
Framing of Plate	0	0	0	0	0	0	0	0	0	0	0	0
Picture Bad	0	0	0	0	0	0	0	0	0	0	0	0
Total	0	0	0	0	0	0	0	0	0	0	0	0
					•					•		



**Approach Summary Report** 

Loc 2051: NB 6th St. @ Bryant St.

Events	Jan-18	Feb-18	Mar-18	Apr-18	May-18	Jun-18	Jul-18	Aug-18	Sep-18	Oct-18	Nov-18	Dec-18
Non-Violations	25	11	20	4	0	0	0	0	0	0	0	0
Violations	152	62	125	51	0	0	0	0	0	0	0	0
Total Events	177	73	145	55	0	0	0	0	0	0	0	0
Violations	Jan-18	Feb-18	Mar-18	Apr-18	May-18	Jun-18	Jul-18	Aug-18	Sep-18	Oct-18	Nov-18	Dec-18
Uncontrollable Non-Issued	89	38	85	38	0	0	0	0	0	0	0	0
Controllable Non-Issued	29	11	22	10	0	0	0	0	0	0	0	0
Citations	34	9	18	3	0	0	0	0	0	0	0	0
Daily Average Vehicle Passes	0	0	0	0	0	0	0	0	0	0	0	0
Average Violation Speed	0	0	0	0	0	0	0	0	0	0	0	0
Average Issued Speed	0	0	0	0	0	0	0	0	0	0	0	0
Average Violation Red Seconds	0.0	0.0	0.0	0.0	0.0	0.0	0.0	0.0	0.0	0.0	0.0	0.0
Average Issued Red Seconds	0.0	0.0	0.0	0.0	0.0	0.0	0.0	0.0	0.0	0.0	0.0	0.0
Calendar Days	31	28	31	30	31	30	31	31	30	31	30	31
Daily Citation Yield	1	0	1	0	0	0	0	0	0	0	0	0
Citiation / Violation Issuance Rate	22%	15%	14%	6%	0%	0%	0%	0%	0%	0%	0%	0%
Controllable Issuance Rate	54%	45%	45%	23%	0%	0%	0%	0%	0%	0%	0%	0%
Non - Violations	Jan-18	Feb-18	Mar-18	Apr-18	May-18	Jun-18	Jul-18	Aug-18	Sep-18	Oct-18	Nov-18	Dec-18
Emergency Vehicle	4	5	0	0	0	0	0	0	0	0	0	0
Funeral/Parade	0	0	0	0	0	0	0	0	0	0	0	0
No Violation Occurred	20	6	20	4	0	0	0	0	0	0	0	0
Officer Present	0	0	0	0	0	0	0	0	0	0	0	0
Other (Non-Violation)	0	0	0	0	0	0	0	0	0	0	0	0
Rear Axle Activation	1	0	0	0	0	0	0	0	0	0	0	0
Right Turn - No Violation	0	0	0	0	0	0	0	0	0	0	0	0
Total	25	11	20	4	0	0	0	0	0	0	0	0
Uncontrollable Non-Issued Violations	Jan-18	Feb-18	Mar-18	Apr-18	May-18	Jun-18	Jul-18	Aug-18	Sep-18	Oct-18	Nov-18	Dec-18
Age Mismatch	0	0	0	0	0	0	0	0	0	0	0	0
Car Obstructed	1	0	2	1	0	0	0	0	0	0	0	0
DMV No Hit	21	8	18	0	0	0	0	0	0	0	0	0
Driver Obstructed	0	0	1	0	0	0	0	0	0	0	0	0
Framing of Car: Uncontrollable	2	3	5	1	0	0	0	0	0	0	0	0
Gender Match Failure	4	1	7	0	0	0	0	0	0	0	0	0
Glare on Plate	2	0	0	1	0	0	0	0	0	0	0	0
Glare on Windshield								0	0			0
	10	7	13	13	0	0	0			0	0	
Government Tag	10 1	7	13 1	0	0	0	0	0	0	0	0	0
Government Tag Illegible Plate	10 1 3	7 0 3	13 1 4	0	0	0	0	0	0	0	0	0
Government Tag Illegible Plate Multiple Vehicles	10 1 3 0	7 0 3 0	13 1 4 0	0 1 0	0 0 0	0 0 0	0 0	0 0 0	0 0 0	0 0 0	0 0 0	0 0 0
Government Tag Illegible Plate Multiple Vehicles No Plate	10 1 3 0 33	7 0 3 0 13	13 1 4 0 28	0 1 0 13	0 0 0 0	0 0 0 0	0 0 0 0	0 0 0 0	0 0 0 0	0 0 0 0	0 0 0 0	0 0 0 0
Government Tag Illegible Plate Multiple Vehicles No Plate Other (Violation)	10 1 3 0 33 1	7 0 3 0 13	13 1 4 0 28	0 1 0 13 4	0 0 0 0							
Government Tag Illegible Plate Multiple Vehicles No Plate Other (Violation) Out of State Plate	10 1 3 0 33 1 5	7 0 3 0 13 0	13 1 4 0 28 0 3	0 1 0 13 4 3	0 0 0 0 0							
Government Tag Illegible Plate Multiple Vehicles No Plate Other (Violation) Out of State Plate Plate Damaged	10 1 3 0 33 1 5	7 0 3 0 13 0 1 1	13 1 4 0 28 0 3 0	0 1 0 13 4 3 0	0 0 0 0 0 0							
Government Tag Illegible Plate Multiple Vehicles No Plate Other (Violation) Out of State Plate Plate Damaged Plate Obstructed	10 1 3 0 33 1 5 0	7 0 3 0 13 0 1 0	13 1 4 0 28 0 3 0	0 1 0 13 4 3 0	0 0 0 0 0 0 0	0 0 0 0 0 0 0	0 0 0 0 0 0 0	0 0 0 0 0 0 0	0 0 0 0 0 0 0	0 0 0 0 0 0 0	0 0 0 0 0 0	0 0 0 0 0 0 0
Government Tag Illegible Plate Multiple Vehicles No Plate Other (Violation) Out of State Plate Plate Damaged Plate Obstructed Rejected by PD-Other	10 1 3 0 33 1 5 0 0	7 0 3 0 13 0 1 0 2	13 1 4 0 28 0 3 0 0	0 1 0 13 4 3 0	0 0 0 0 0 0 0	0 0 0 0 0 0 0	0 0 0 0 0 0 0	0 0 0 0 0 0 0 0	0 0 0 0 0 0 0	0 0 0 0 0 0 0	0 0 0 0 0 0 0	0 0 0 0 0 0 0
Government Tag Illegible Plate Multiple Vehicles No Plate Other (Violation) Out of State Plate Plate Damaged Plate Obstructed Rejected by PD-Other Vehicle Match Failure	10 1 3 0 33 1 5 0	7 0 3 0 13 0 1 0	13 1 4 0 28 0 3 0	0 1 0 13 4 3 0	0 0 0 0 0 0 0	0 0 0 0 0 0 0	0 0 0 0 0 0 0	0 0 0 0 0 0 0	0 0 0 0 0 0 0	0 0 0 0 0 0 0	0 0 0 0 0 0	0 0 0 0 0 0 0
Government Tag Illegible Plate Multiple Vehicles No Plate Other (Violation) Out of State Plate Plate Damaged Plate Obstructed Rejected by PD-Other Vehicle Match Failure Total	10 1 3 0 33 1 5 0 0 6 0	7 0 3 0 13 0 1 0 1 0 2 0 0 3	13 1 4 0 28 0 3 0 0 2 1	0 1 0 13 4 3 0 0 0 1 1 38	0 0 0 0 0 0 0 0 0 0	0 0 0 0 0 0 0 0 0	0 0 0 0 0 0 0 0 0 0	0 0 0 0 0 0 0 0 0 0 0	0 0 0 0 0 0 0 0 0 0	0 0 0 0 0 0 0 0 0 0	0 0 0 0 0 0 0 0 0 0	0 0 0 0 0 0 0 0 0
Government Tag Illegible Plate Multiple Vehicles No Plate Other (Violation) Out of State Plate Plate Damaged Plate Obstructed Rejected by PD-Other Vehicle Match Failure Total Controllable Non-Issued Violations	10 1 3 0 33 1 5 0 0 6	7 0 3 0 13 0 1 0 2 0	13 1 4 0 28 0 3 0 0 2 1	0 1 0 13 4 3 0 0	0 0 0 0 0 0 0 0	0 0 0 0 0 0 0 0	0 0 0 0 0 0 0 0	0 0 0 0 0 0 0 0 0	0 0 0 0 0 0 0 0	0 0 0 0 0 0 0 0 0	0 0 0 0 0 0 0 0	0 0 0 0 0 0 0 0 0
Government Tag Illegible Plate Multiple Vehicles No Plate Other (Violation) Out of State Plate Plate Damaged Plate Obstructed Rejected by PD-Other Vehicle Match Failure Total	10 1 3 0 33 1 5 0 0 6 0 89 Jan-18	7 0 3 0 13 0 1 0 2 0 0 0 38 Feb-18	13 1 4 0 28 0 3 0 0 2 1 85 Mar-18	0 1 0 13 4 3 0 0 0 1 38 Apr-18	0 0 0 0 0 0 0 0 0 0 0 0 0	0 0 0 0 0 0 0 0 0 0 0 0 0	0 0 0 0 0 0 0 0 0 0 0 0 0	0 0 0 0 0 0 0 0 0 0 0 0 0 0	0 0 0 0 0 0 0 0 0 0 0 0 0	0 0 0 0 0 0 0 0 0 0 0 0 0	0 0 0 0 0 0 0 0 0 0 0 0 0	0 0 0 0 0 0 0 0 0 0 0 0 0
Government Tag Illegible Plate Multiple Vehicles No Plate Other (Violation) Out of State Plate Plate Damaged Plate Obstructed Rejected by PD-Other Vehicle Match Failure Total Controllable Non-Issued Violations Clarity of Driver	10 1 3 0 33 1 5 0 0 6 0 89 Jan-18	7 0 3 0 13 0 1 0 2 0 0 0 38 Feb-18	13 1 4 0 28 0 3 0 0 2 1 85 Mar-18	0 1 0 13 4 3 0 0 0 1 38 Apr-18	0 0 0 0 0 0 0 0 0 0 0 0 0 0 0	0 0 0 0 0 0 0 0 0 0 0 0 0 0	0 0 0 0 0 0 0 0 0 0 0 0 0 0 0 0 0	0 0 0 0 0 0 0 0 0 0 0 0 0 0 0	0 0 0 0 0 0 0 0 0 0 0 0 0 0 0	0 0 0 0 0 0 0 0 0 0 0 0 0 0	0 0 0 0 0 0 0 0 0 0 0 0 0 0 0	0 0 0 0 0 0 0 0 0 0 0 0 0 0
Government Tag Illegible Plate Multiple Vehicles No Plate Other (Violation) Out of State Plate Plate Damaged Plate Obstructed Rejected by PD-Other Vehicle Match Failure Total Controllable Non-Issued Violations Clarity of Plate	10 1 3 0 33 1 5 0 0 6 0 89 Jan-18 6	7 0 3 0 13 0 1 0 2 0 0 38 Feb-18	13 1 4 0 28 0 3 0 0 0 2 1 85 Mar-18	0 1 0 13 4 3 0 0 0 1 1 38 Apr-18	0 0 0 0 0 0 0 0 0 0 0 0 0 0 0	0 0 0 0 0 0 0 0 0 0 0 0 0 0 0	0 0 0 0 0 0 0 0 0 0 0 0 0 0 0 0 0 0 0	0 0 0 0 0 0 0 0 0 0 0 0 0 0 0 0	0 0 0 0 0 0 0 0 0 0 0 0 0 0 0 0 0 0 0	0 0 0 0 0 0 0 0 0 0 0 0 0 0	0 0 0 0 0 0 0 0 0 0 0 0 0 0	0 0 0 0 0 0 0 0 0 0 0 0 0 0 0
Government Tag Illegible Plate Multiple Vehicles No Plate Other (Violation) Out of State Plate Plate Damaged Plate Obstructed Rejected by PD-Other Vehicle Match Failure Total Controllable Non-Issued Violations Clarity of Driver Clarity of Plate Dark Interior	10 1 3 0 33 1 5 0 0 89 Jan-18 6 1	7 0 3 0 13 0 1 0 2 0 0 0 38 Feb-18 4	13 1 4 0 28 0 3 0 0 2 1 85 Mar-18 7 0 4	0 1 0 13 4 3 0 0 0 1 1 38 Apr-18 7	0 0 0 0 0 0 0 0 0 0 0 0 0 0 0	0 0 0 0 0 0 0 0 0 0 0 0 0 0 0 0 0	0 0 0 0 0 0 0 0 0 0 0 0 0 0 0 0 0 0	0 0 0 0 0 0 0 0 0 0 0 0 0 0 0 0 0 0	0 0 0 0 0 0 0 0 0 0 0 0 0 0 0 0 0 0	0 0 0 0 0 0 0 0 0 0 0 0 0 0 0	0 0 0 0 0 0 0 0 0 0 0 0 0 0 0	0 0 0 0 0 0 0 0 0 0 0 0 0 0 0 0 0 0 0
Government Tag Illegible Plate Multiple Vehicles No Plate Other (Violation) Out of State Plate Plate Damaged Plate Obstructed Rejected by PD-Other Vehicle Match Failure Total Controllable Non-Issued Violations Clarity of Driver Clarity of Plate Dark Interior Data Error	10 1 3 0 33 1 5 0 0 89 Jan-18 6 1 4 0	7 0 3 0 13 0 1 0 2 0 0 0 38 Feb-18 4 1	13 1 4 0 28 0 3 0 0 2 1 85 Mar-18 7 0 4	0 1 0 13 4 3 0 0 0 1 1 38 Apr-18 7 0	0 0 0 0 0 0 0 0 0 0 0 0 0 0 0 0 0 0 0	0 0 0 0 0 0 0 0 0 0 0 0 0 0 0 0 0 0 0	0 0 0 0 0 0 0 0 0 0 0 0 0 0 0 0 0 0 0	0 0 0 0 0 0 0 0 0 0 0 0 0 0 0 0 0 0 0	0 0 0 0 0 0 0 0 0 0 0 0 0 0 0 0 0 0 0	0 0 0 0 0 0 0 0 0 0 0 0 0 0 0 0 0 0 0	0 0 0 0 0 0 0 0 0 0 0 0 0 0 0 0 0 0	0 0 0 0 0 0 0 0 0 0 0 0 0 0 0 0 0 0 0
Government Tag Illegible Plate Multiple Vehicles No Plate Other (Violation) Out of State Plate Plate Damaged Plate Obstructed Rejected by PD-Other Vehicle Match Failure Total  Controllable Non-Issued Violations Clarity of Driver Clarity of Plate Dark Interior Data Error Equipment Malfunction Expired Exposed	10 1 3 0 33 1 5 0 0 6 0 89 Jan-18 6 1 4 0	7 0 3 0 13 0 1 0 2 0 0 0 38 Feb-18 4 1 1	13 1 4 0 28 0 3 0 0 2 1 85 Mar-18 7 0 4 2 0	0 1 0 13 4 3 0 0 0 0 1 1 38 Apr-18 7 0	0 0 0 0 0 0 0 0 0 0 0 0 0 0 0 0 0 0 0							
Government Tag Illegible Plate Multiple Vehicles No Plate Other (Violation) Out of State Plate Plate Damaged Plate Obstructed Rejected by PD-Other Vehicle Match Failure Total Controllable Non-Issued Violations Clarity of Driver Clarity of Plate Dark Interior Data Error Equipment Malfunction Expired	10 1 3 0 33 1 5 0 0 6 0 89 Jan-18 6 1 4 0 0 0	7 0 3 0 13 0 1 0 2 0 0 0 38 Feb-18 4 1 1	13 1 4 0 28 0 3 0 0 2 1 85 Mar-18 7 0 4 2 0 0	0 1 0 13 4 3 0 0 0 0 1 38 Apr-18 7 0 1 1	0 0 0 0 0 0 0 0 0 0 0 0 0 0 0 0 0 0 0							
Government Tag Illegible Plate Multiple Vehicles No Plate Other (Violation) Out of State Plate Plate Damaged Plate Obstructed Rejected by PD-Other Vehicle Match Failure Total  Controllable Non-Issued Violations Clarity of Driver Clarity of Plate Dark Interior Data Error Equipment Malfunction Expired Exposed	10 1 3 0 33 1 5 0 0 6 0 89 Jan-18 6 1 4 0 0 0 1	7 0 3 0 13 0 1 0 2 0 0 38 Feb-18 4 1 1 0 0	13 1 4 0 28 0 3 0 0 2 1 85 Mar-18 7 0 4 2 0	0 1 0 13 4 3 0 0 0 1 38 Apr-18 7 0 1 1 1 0	0 0 0 0 0 0 0 0 0 0 0 0 0 0 0 0 0 0 0							
Government Tag Illegible Plate Multiple Vehicles No Plate Other (Violation) Out of State Plate Plate Damaged Plate Obstructed Rejected by PD-Other Vehicle Match Failure Total Controllable Non-Issued Violations Clarity of Driver Clarity of Plate Dark Interior Data Error Equipment Malfunction Expired Exposed Framing of Car Framing of Plate	10 1 3 0 33 1 5 0 0 89 Jan-18 6 1 4 0 0 0 1 0	7 0 3 0 13 0 1 0 2 0 0 38 Feb-18 4 1 1 0 0 0 0 0 0 0 0 0 0 0 0 0 0 0 0 0	13 1 4 0 28 0 3 0 0 2 1 85 Mar-18 7 0 4 2 0 0 1 0 0 0	0 1 0 13 4 3 0 0 0 0 1 38 Apr-18 7 0 1 1 0 0	0 0 0 0 0 0 0 0 0 0 0 0 0 0 0 0 0 0 0							
Government Tag Illegible Plate Multiple Vehicles No Plate Other (Violation) Out of State Plate Plate Damaged Plate Obstructed Rejected by PD-Other Vehicle Match Failure Total Controllable Non-Issued Violations Clarity of Driver Clarity of Plate Dark Interior Data Error Equipment Malfunction Expired Exposed Framing of Car Framing of Driver	10 1 3 0 33 1 5 0 0 6 0 89 Jan-18 6 1 4 0 0 0 1 0 0	7 0 3 0 13 0 1 0 2 0 0 38 Feb-18 4 1 1 1 0 0 0 0 0 0 0 0 0 0 0 0 0 0 0 0	13 1 4 0 28 0 3 0 0 2 1 85 Mar-18 7 0 4 2 0 0 1 0 0	0 1 0 13 4 3 0 0 0 0 1 38 Apr-18 7 0 1 1 0 0	0 0 0 0 0 0 0 0 0 0 0 0 0 0 0 0 0 0 0							



**Approach Summary Report** 

Loc 2052: SB 6th St. @ Bryant St.

Events	Jan-18	Feb-18	Mar-18	Apr-18	May-18	Jun-18	Jul-18	Aug-18	Sep-18	Oct-18	Nov-18	Dec-18
Non-Violations	14	10	6	13	0	0	0	0	0	0	0	0
Violations	39	35	33	35	0	0	0	0	0	0	0	0
Total Events	53	45	39	48	0	0	0	0	0	0	0	0
Violations	Jan-18	Feb-18	Mar-18	Apr-18	May-18	Jun-18	Jul-18	Aug-18	Sep-18	Oct-18	Nov-18	Dec-18
Uncontrollable Non-Issued	31	29	19	32	0	0	0	0	0	0	0	0
Controllable Non-Issued	8	6	14	3	0	0	0	0	0	0	0	0
Citations	0	0	0	0	0	0	0	0	0	0	0	0
	0	•			•	•				_	0	
Daily Average Vehicle Passes	0	0	0	0	0	0	0	0	0	0	0	0
Average Violation Speed Average Issued Speed	0	0	0	0	0	0	0	0	0	0	0	0
Average Violation Red Seconds	0.0	0.0	0.0	0.0	0.0		0.0	0.0	0.0	0.0	0.0	0.0
Average Violation Red Seconds  Average Issued Red Seconds	0.0	0.0	0.0	0.0	0.0	0.0	0.0	0.0	0.0	0.0	0.0	0.0
·												
Calendar Days	31	28	31	30	31	30	31	31	30	31	30	31
Daily Citation Yield	0	0	0	0	0	0	0	0	0	0	0	0
Citiation / Violation Issuance Rate	0%	0%	0%	0%	0%	0%	0%	0%	0%	0%	0%	0%
Controllable Issuance Rate	0%	0%	0%	0%	0%	0%	0%	0%	0%	0%	0%	0%
Non - Violations	Jan-18	Feb-18	Mar-18	Apr-18	May-18	Jun-18	Jul-18	Aug-18	Sep-18	Oct-18	Nov-18	Dec-18
Emergency Vehicle	0	1	1	0	0	0	0	0	0	0	0	0
Funeral/Parade	0	0	0	0	0	0	0	0	0	0	0	0
No Violation Occurred	14	9	3	13	0	0	0	0	0	0	0	0
Officer Present	0	0	0	0	0	0	0	0	0	0	0	0
Other (Non-Violation)	0	0	0	0	0	0	0	0	0	0	0	0
Rear Axle Activation	0	0	0	0	0	0	0	0	0	0	0	0
Right Turn - No Violation	14	10	3	13	0	0	0	0	0	0	0	0
Total Uncontrollable Non-Issued Violations	Jan-18	Feb-18	Mar-18	Apr-18	May-18	Jun-18	Jul-18	Aug-18	Sep-18	Oct-18	Nov-18	Dec-18
Age Mismatch	0 0	0	0	Apr-16	0	0	0 0	Aug-16	0 0	001-16	0	0
Car Obstructed	4	0	0	0	0	0	0	0	0	0	0	0
DMV No Hit	2	0	0	0	0	0	0	0	0	0	0	0
Driver Obstructed	0	0	1	0	0	0	0	0	0	0	0	0
Framing of Car: Uncontrollable	2	0	0	0	0	0	0	0	0	0	0	0
Gender Match Failure	0	0	0	0	0	0	0	0	0	0	0	0
Glare on Plate	2	3	0	4	0	0	0	0	0	0	0	0
Glare on Windshield	1	0	5	2	0	0	0	0	0	0	0	0
Government Tag	0	0	0	0	0	0	0	0	0	0	0	0
Illegible Plate	9	16	8	12	0	0	0	0	0	0	0	0
Multiple Vehicles	0	0	0	0	0	0	0	0	0	0	0	0
No Plate	10	9	5	10	0	0	0	0	0	0	0	0
Other (Violation)	0	0	0	0	0	0	0	0	0	0	0	0
Out of State Plate	1	0	0	0	0	0	0	0	0	0	0	0
Plate Damaged	0	0	0	0	0	0	0	0	0	0	0	0
Plate Obstructed	0	0	0	0	0	0	0	0	0	0	0	0
Rejected by PD-Other	0	0	0	0	0	0	0	0	0	0	0	0
Vehicle Match Failure	0	1	0	4	0	0	0	0	0	0	0	0
Total	31	29	19	32	0	0	0	0	0	0	0	0
Controllable Non-Issued Violations	Jan-18	Feb-18	Mar-18	Apr-18	May-18	Jun-18	Jul-18	Aug-18	Sep-18	Oct-18	Nov-18	Dec-18
Clarity of Driver	2	3	2	1	0	0	0	0	0	0	0	0
Clarity of Plate	0	0	0	0	0	0	0	0	0	0	0	0
Dark Interior	2	3	1	2	0	0	0	0	0	0	0	0
Data Error	0	0	10	0	0	0	0	0	0	0	0	0
Equipment Malfunction	0	0	0	0	0	0	0	0	0	0	0	0
Expired	0	0	0	0	0	0	0	0	0	0	0	0
Exposed	0	0	1	0	0	0	0	0	0	0	0	0
Framing of Car	0	0	0	0	0	0	0	0	0	0	0	0
Framing of Driver	0	0	0	0	0	0	0	0	0	0	0	0
Framing of Plate	0	0	0	0	0	0	0	0	0	0	0	0
Picture Bad	4	0	0	0	0	0	0	0	0	0	0	0
Total	8	6	14	3	0	0	0	0	0	0	0	0



**Approach Summary Report** 

Loc 2053: EB Bryant St. @ 6th St.

Events	Jan-18	Feb-18	Mar-18	Apr-18	May-18	Jun-18	Jul-18	Aug-18	Sep-18	Oct-18	Nov-18	Dec-18
Non-Violations	30	35	26	29	0	0	0	0	0	0	0	0
Violations	72	77	59	54	0	0	0	0	0	0	0	0
Total Events	102	112	85	83	0	0	0	0	0	0	0	0
Violations	Jan-18	Feb-18	Mar-18	Apr-18	May-18	Jun-18	Jul-18	Aug-18	Sep-18	Oct-18	Nov-18	Dec-18
Uncontrollable Non-Issued	44	49	47	45	0	0	0	0	0	0	0	0
Controllable Non-Issued	22	22	10	7	0	0	0	0	0	0	0	0
Citations	6	6	2	3	0	0	0	0	0	0	0	0
	0	•			•	•				•	•	
Daily Average Vehicle Passes	0	0	0	0	0	0	0	0	0	0	0	0
Average Violation Speed Average Issued Speed	0	0	0	0	0	0	0	0	0	0	0	0
Average Violation Red Seconds	0.0	0.0	0.0	0.0	0.0		0.0	0.0	0.0	0.0	0.0	0.0
Average Violation Red Seconds  Average Issued Red Seconds	0.0	0.0	0.0	0.0	0.0	0.0	0.0	0.0	0.0	0.0	0.0	0.0
Calendar Days	31	28	31	30	31	30	31	31	30	31	30	31
Daily Citation Yield	0	0	0	0	0	0	0	0	0	0	0	0
Citiation / Violation Issuance Rate	8%	8%	3%	6%	0%	0%	0%	0%	0%	0%	0%	0%
Controllable Issuance Rate	21%	21%	17%	30%	0%	0%	0%	0%	0%	0%	0%	0%
Non - Violations	Jan-18	Feb-18	Mar-18	Apr-18	May-18	Jun-18	Jul-18	Aug-18	Sep-18	Oct-18	Nov-18	Dec-18
Emergency Vehicle	12	8	3	2	0	0	0	0	0	0	0	0
Funeral/Parade	0	0	0	0	0	0	0	0	0	0	0	0
No Violation Occurred	18	25	22	24	0	0	0	0	0	0	0	0
Officer Present	0	0	0	0	0	0	0	0	0	0	0	0
Other (Non-Violation)	0	0	0	0	0	0	0	0	0	0	0	0
Rear Axle Activation	0	0	0	0	0	0	0	0	0	0	0	0
Right Turn - No Violation  Total	<b>30</b>	35	<b>26</b>	2 <b>9</b>	0	0	0	0	0	0	0	0
Uncontrollable Non-Issued Violations	Jan-18	Feb-18	Mar-18	Apr-18	May-18	Jun-18	Jul-18	Aug-18	Sep-18	Oct-18	Nov-18	Dec-18
Age Mismatch	0	0	0	Apr-16	0	0 0	0 0	Aug-16	0 0	000-16	0	0
Car Obstructed	3	4	5	5	0	0	0	0	0	0	0	0
DMV No Hit	6	5	3	2	0	0	0	0	0	0	0	0
Driver Obstructed	0	1	0	0	0	0	0	0	0	0	0	0
Framing of Car: Uncontrollable	6	0	5	0	0	0	0	0	0	0	0	0
Gender Match Failure	0	1	0	0	0	0	0	0	0	0	0	0
Glare on Plate	0	0	1	0	0	0	0	0	0	0	0	0
Glare on Windshield	4	5	12	11	0	0	0	0	0	0	0	0
Government Tag	0	0	0	0	0	0	0	0	0	0	0	0
Illegible Plate	10	10	5	7	0	0	0	0	0	0	0	0
Multiple Vehicles	0	0	0	0	0	0	0	0	0	0	0	0
No Plate	14	20	14	11	0	0	0	0	0	0	0	0
Other (Violation)	1	0	0	0	0	0	0	0	0	0	0	0
Out of State Plate	0	3	1	0	0	0	0	0	0	0	0	0
Plate Damaged	0	0	0	0	0	0	0	0	0	0	0	0
Plate Obstructed	0	0	0	0	0	0	0	0	0	0	0	0
Rejected by PD-Other	0	0	1	1	0	0	0	0	0	0	0	0
Vehicle Match Failure	0	0	0	0	0	0	0	0	0	0	0	0
Total	44	49	47	37	0	0	0	0	0	0	0	0
Controllable Non-Issued Violations	Jan-18	Feb-18	Mar-18	Apr-18	May-18	Jun-18	Jul-18	Aug-18	Sep-18	Oct-18	Nov-18	Dec-18
Clarity of Driver	2	8	5	5	0	0	0	0	0	0	0	0
Clarity of Plate	0	0	0	0	0	0	0	0	0	0	0	0
Dark Interior	8	5	1	0	0	0	0	0	0	0	0	0
Data Error	2	0	0	1	0	0	0	0	0	0	0	0
Equipment Malfunction	0	0	0	0	0	0	0	0	0	0	0	0
Expired	0	0	0	0	0	0	0	0	0	0	0	0
Exposed	1	1	1	0	0	0	0	0	0	0	0	0
Framing of Car	0	0	0	0	0	0	0	0	0	0	0	0
Framing of Driver	0	0	0	0	0	0	0	0	0	0	0	0
Framing of Plate	0	0	0	0	0	0	0	0	0	0	0	0
Picture Bad	9	8	3	0	0	0	0	0	0	0	0	0
Total	22	22	10	6	0	0	0	0	0	0	0	0

## xerox 🔊

#### City of San Francisco

**Approach Summary Report** 

Loc 2062: SB 1st St. @ Folsom St.


Events	Jan-18	Feb-18	Mar-18	Apr-18	May-18	Jun-18	Jul-18	Aug-18	Sep-18	Oct-18	Nov-18	Dec-18
Non-Violations	0	0	0	0	0	0	0	0	0	0	0	0
Violations	0	0	0	0	0	0	0	0	0	0	0	0
Total Events	0	0	0	0	0	0	0	0	0	0	0	0
Violations	Jan-18	Feb-18	Mar-18	Apr-18	May-18	Jun-18	Jul-18	Aug-18	Sep-18	Oct-18	Nov-18	Dec-18
Uncontrollable Non-Issued	0	0	0	0	0	0	0	0	0	0	0	0
Controllable Non-Issued	0	0	0	0	0	0	0	0	0	0	0	0
Citations	0	0	0	0	0	0	0	0	0	0	0	0
Daily Average Vehicle Passes	17,266	0	0	0	0	0	0	0	0	0	0	0
Average Violation Speed	0	0	0	0	0	0	0	0	0	0	0	0
Average Issued Speed	0	0	0	0	0	0	0	0	0	0	0	0
Average Violation Red Seconds	0.0	0.0	0.0	0.0	0.0	0.0	0.0	0.0	0.0	0.0	0.0	0.0
Average Issued Red Seconds	0.0	0.0	0.0	0.0	0.0	0.0	0.0	0.0	0.0	0.0	0.0	0.0
Calendar Days	31	28	31	30	31	30	31	31	30	31	30	31
Daily Citation Yield	0	0	0	0	0	0	0	0	0	0	0	0
Citiation / Violation Issuance Rate	0%	0%	0%	0%	0%	0%	0%	0%	0%	0%	0%	0%
Controllable Issuance Rate	0%	0%	0%	0%	0%	0%	0%	0%	0%	0%	0%	0%
Non - Violations	Jan-18	Feb-18	Mar-18	Apr-18	May-18	Jun-18	Jul-18	Aug-18	Sep-18	Oct-18	Nov-18	Dec-18
Emergency Vehicle	0	0	0	0	0	0	0	0	0	0	0	0
Funeral/Parade	0	0	0	0	0	0	0	0	0	0	0	0
No Violation Occurred	0	0	0	0	0	0	0	0	0	0	0	0
Officer Present	0	0	0	0	0	0	0	0	0	0	0	0
Other (Non-Violation)	0	0	0	0	0	0	0	0	0	0	0	0
Rear Axle Activation	0	0	0	0	0	0	0	0	0	0	0	0
Right Turn - No Violation	0	0	0	0	0	0	0	0	0	0	0	0
Total	0	0	0	0	0	0	0	0	0	0	0	0
Uncontrollable Non-Issued Violations	Jan-18	Feb-18	Mar-18	Apr-18	May-18	Jun-18	Jul-18	Aug-18	Sep-18	Oct-18	Nov-18	Dec-18
Age Mismatch	0	0	0	0	0	0	0	0	0	0	0	0
Car Obstructed	0	0	0	0	0	0	0	0	0	0	0	0
DMV No Hit	0	0	0	0	0	0	0	0	0	0	0	0
Driver Obstructed	0	0	0	0	0	0	0	0	0	0	0	0
Framing of Car: Uncontrollable	0	0	0	0	0	0	0	0	0	0	0	0
Gender Match Failure	0	0	0	0	0	0	0	0	0	0	0	0
Glare on Plate	0	0	0	0	0	0	0	0	0	0	0	0
Glare on Windshield	0	0	0	0	0	0	0	0	0	0	0	0
Government Tag	0	0	0	0	0	0	0	0	0	0	0	0
Illegible Plate	0	0	0	0	0	0	0	0	0	0	0	0
Multiple Vehicles	0	0	0	0	0	0	0	0	0	0	0	0
No Plate	0	0	0	0	0	0	0	0	0	0	0	0
Other (Violation)	0	0	0	0	0	0	0	0	0	0	0	0
Out of State Plate Plate Damaged	0	0	0	0	0	0	0	0	0	0	0	0
Plate Obstructed	0	0	0	0	0	0	0	0	0	0	0	0
Rejected by PD-Other	0	0	0	0	0	0	0	0	0	0	0	0
Vehicle Match Failure		U			0	0	0	0	0	0	0	0
	0	Λ	()									U
	0	0	0	0					0	0	0	0
Total	0	0	0	0	0	0	0	0	<b>0</b> Sep-18	<b>0</b> Oct-18	<b>0</b> Nov-18	<b>0</b> Dec-18
Total  Controllable Non-Issued Violations	<b>0</b> Jan-18	<b>0</b> Feb-18	<b>0</b> Mar-18	<b>0</b> Apr-18	<b>0</b> May-18	<b>0</b> Jun-18	<b>0</b> Jul-18	<b>0</b> Aug-18	Sep-18	Oct-18	Nov-18	Dec-18
Total  Controllable Non-Issued Violations  Clarity of Driver	<b>0</b> Jan-18 0	<b>0</b> Feb-18 0	<b>0</b> Mar-18	<b>O</b> Apr-18 0	<b>0</b> May-18	<b>0</b> Jun-18 0	<b>0</b> Jul-18 0	<b>0</b> Aug-18 0	Sep-18 0	Oct-18	Nov-18 0	Dec-18 0
Total  Controllable Non-Issued Violations  Clarity of Driver  Clarity of Plate	0 Jan-18 0 0	0 Feb-18 0 0	<b>0</b> Mar-18	<b>0</b> Apr-18	<b>0</b> May-18	<b>0</b> Jun-18	<b>0</b> Jul-18	<b>0</b> Aug-18	Sep-18 0 0	Oct-18 0 0	Nov-18 0 0	Dec-18
Total  Controllable Non-Issued Violations  Clarity of Driver	<b>0</b> Jan-18 0	<b>0</b> Feb-18 0	0 Mar-18 0 0	<b>O</b> Apr-18 0 0	0 May-18 0 0	0 Jun-18 0 0	0 Jul-18 0 0	0 Aug-18 0 0	Sep-18 0	Oct-18	Nov-18 0	Dec-18 0 0
Total  Controllable Non-Issued Violations  Clarity of Driver  Clarity of Plate  Dark Interior	0 Jan-18 0 0 0	0 Feb-18 0 0	0 Mar-18 0 0	0 Apr-18 0 0	0 May-18 0 0	0 Jun-18 0 0	0 Jul-18 0 0	0 Aug-18 0 0 0	Sep-18 0 0 0	Oct-18  0  0  0	Nov-18 0 0 0	Dec-18 0 0 0
Total Controllable Non-Issued Violations Clarity of Driver Clarity of Plate Dark Interior Data Error	0 Jan-18 0 0 0	0 Feb-18 0 0 0	0 Mar-18 0 0 0	0 Apr-18 0 0 0	0 May-18 0 0 0	0 Jun-18 0 0 0	0 Jul-18 0 0 0	0 Aug-18 0 0 0	Sep-18 0 0 0 0	Oct-18 0 0 0 0 0	Nov-18 0 0 0 0 0	Dec-18 0 0 0 0
Total Controllable Non-Issued Violations Clarity of Driver Clarity of Plate Dark Interior Data Error Equipment Malfunction	0 Jan-18 0 0 0 0	0 Feb-18 0 0 0 0	0 Mar-18 0 0 0 0	0 Apr-18 0 0 0 0	0 May-18 0 0 0 0	0 Jun-18 0 0 0 0	0 Jul-18 0 0 0 0	0 Aug-18 0 0 0 0	Sep-18 0 0 0 0 0	Oct-18  0  0  0  0  0  0	Nov-18  0  0  0  0  0  0	Dec-18 0 0 0 0 0 0
Total  Controllable Non-Issued Violations  Clarity of Driver  Clarity of Plate  Dark Interior  Data Error  Equipment Malfunction  Expired	0 Jan-18 0 0 0 0 0	0 Feb-18 0 0 0 0 0 0	0 Mar-18 0 0 0 0 0 0	0 Apr-18 0 0 0 0 0 0	0 May-18 0 0 0 0 0	0 Jun-18 0 0 0 0 0	0 Jul-18 0 0 0 0 0	0 Aug-18 0 0 0 0 0 0	Sep-18  0  0  0  0  0  0  0  0  0	Oct-18  0  0  0  0  0  0  0  0  0	Nov-18  0  0  0  0  0  0  0  0  0	Dec-18 0 0 0 0 0 0 0 0
Total Controllable Non-Issued Violations Clarity of Driver Clarity of Plate Dark Interior Data Error Equipment Malfunction Expired Exposed	0 Jan-18 0 0 0 0 0 0	0 Feb-18 0 0 0 0 0 0 0	0 Mar-18 0 0 0 0 0 0 0	0 Apr-18 0 0 0 0 0 0	0 May-18 0 0 0 0 0 0	0 Jun-18 0 0 0 0 0 0	0 Jul-18 0 0 0 0 0 0	0 Aug-18 0 0 0 0 0 0 0	Sep-18  0  0  0  0  0  0  0  0  0  0  0  0	Oct-18  0  0  0  0  0  0  0  0  0  0  0	Nov-18 0 0 0 0 0 0 0 0 0 0 0	Dec-18 0 0 0 0 0 0 0 0 0
Total  Controllable Non-Issued Violations  Clarity of Driver  Clarity of Plate  Dark Interior  Data Error  Equipment Malfunction  Expired  Exposed  Framing of Car	0 Jan-18 0 0 0 0 0 0 0	0 Feb-18 0 0 0 0 0 0 0 0	0 Mar-18 0 0 0 0 0 0 0 0	0 Apr-18 0 0 0 0 0 0 0 0	0 May-18 0 0 0 0 0 0 0 0	0 Jun-18 0 0 0 0 0 0 0	0 Jul-18 0 0 0 0 0 0 0	0 Aug-18 0 0 0 0 0 0 0 0	Sep-18  0  0  0  0  0  0  0  0  0  0  0  0  0	Oct-18  0  0  0  0  0  0  0  0  0  0  0  0  0	Nov-18  0  0  0  0  0  0  0  0  0  0  0  0  0	Dec-18 0 0 0 0 0 0 0 0 0 0 0 0
Total  Controllable Non-Issued Violations  Clarity of Driver  Clarity of Plate  Dark Interior  Data Error  Equipment Malfunction  Expired  Exposed  Framing of Car  Framing of Driver	0 Jan-18 0 0 0 0 0 0 0 0	0 Feb-18 0 0 0 0 0 0 0 0 0 0	0 Mar-18 0 0 0 0 0 0 0 0 0	0 Apr-18 0 0 0 0 0 0 0 0 0 0	0 May-18 0 0 0 0 0 0 0 0 0 0	0 Jun-18 0 0 0 0 0 0 0 0 0	0 Jul-18 0 0 0 0 0 0 0 0 0	0 Aug-18 0 0 0 0 0 0 0 0 0 0	Sep-18  0  0  0  0  0  0  0  0  0  0  0  0  0	Oct-18  0  0  0  0  0  0  0  0  0  0  0  0  0	Nov-18  0  0  0  0  0  0  0  0  0  0  0  0  0	Dec-18  0  0  0  0  0  0  0  0  0  0  0  0  0

#### **Approach Summary Report**

Loc 2071: NB 3rd St. @ Harrison St.

Events	Jan-18	Feb-18	Mar-18	Apr-18	May-18	Jun-18	Jul-18	Aug-18	Sep-18	Oct-18	Nov-18	Dec-18
Non-Violations	11	26	10	9	0	0	0	0	0	0	0	0
Violations	75	67	104	69	0	0	0	0	0	0	0	0
Total Events	86	93	114	78	0	0	0	0	0	0	0	0
Violations	Jan-18	Feb-18	Mar-18	Apr-18	May-18	Jun-18	Jul-18	Aug-18	Sep-18	Oct-18	Nov-18	Dec-18
Uncontrollable Non-Issued	59	51	79	62	0	0	0	0	0	0	0	0
Controllable Non-Issued	13	9	15	6	0	0	0	0	0	0	0	0
Citations	4	7	10	1	0	0	0	0	0	0	0	0
Daily Average Vehicle Passes	0	0	0	0	0	0	0	0	0	0	0	0
Average Violation Speed	0	0	0	0	0	0	0	0	0	0	0	0
Average Issued Speed	0	0	0	0	0	0	0	0	0	0	0	0
Average Violation Red Seconds	0.0	0.0	0.0	0.0	0.0	0.0	0.0	0.0	0.0	0.0	0.0	0.0
Average Issued Red Seconds	0.0	0.0	0.0	0.0	0.0	0.0	0.0	0.0	0.0	0.0	0.0	0.0
Calendar Days	31	28	31	30	31	30	31	31	30	31	30	31
Daily Citation Yield	0	0	0	0	0	0	0	0	0	0	0	0
Citiation / Violation Issuance Rate	5%	10%	10%	1%	0%	0%	0%	0%	0%	0%	0%	0%
Controllable Issuance Rate	83%	44%	40%	14%	0%	0%	0%	0%	0%	0%	0%	0%
Non - Violations	Jan-18	Feb-18	Mar-18	Apr-18	May-18	Jun-18	Jul-18	Aug-18	Sep-18	Oct-18	Nov-18	Dec-18
Emergency Vehicle	2	1	3	1	0	0	0	0	0	0	0	0
Funeral/Parade	0	0	0	0	0	0	0	0	0	0	0	0
No Violation Occurred	8	24	6	8	0	0	0	0	0	0	0	0
Officer Present	0	0	0	0	0	0	0	0	0	0	0	0
Other (Non-Violation)	0	0	0	0	0	0	0	0	0	0	0	0
Rear Axle Activation	1	1	1	0	0	0	0	0	0	0	0	0
Right Turn - No Violation	0	0	0	0	0 <b>0</b>	0 <b>0</b>	0 <b>0</b>	0 <b>0</b>	0 <b>0</b>	0	0 <b>0</b>	0 <b>0</b>
Total Uncontrollable Non-Issued Violations	11	<b>26</b> Feb-18	<b>10</b> Mar-18	9	_	-	Jul-18		-	<b>O</b> Oct-18		
Age Mismatch	Jan-18 0	0	0 0	Apr-18 0	May-18 0	Jun-18 0	Jul-16	Aug-18	Sep-18 0	00:16	Nov-18 0	Dec-18 O
Car Obstructed	7	15	12	7	0	0	0	0	0	0	0	0
DMV No Hit	6	5	5	3	0	0	0	0	0	0	0	0
Driver Obstructed	3	0	1	0	0	0	0	0	0	0	0	0
Framing of Car: Uncontrollable	0	0	0	0	0	0	0	0	0	0	0	0
Gender Match Failure	0	0	1	0	0	0	0	0	0	0	0	0
Clara on Blata		4	2	1	0	0	0	0	0	0	0	0
Glare on Plate	1				0	0	0	0	0	0		
Glare on Plate Glare on Windshield	9	6	19	10	U					U	0	0
			19 0	10 0	0	0	0	0	0	0	0	0
Glare on Windshield	9	6					0		0	_		
Glare on Windshield Government Tag	9	6	0	0	0	0		0		0	0	0
Glare on Windshield Government Tag Illegible Plate Multiple Vehicles No Plate	9 0 11 1 19	6 0 8 0 13	0 17 0 18	0 11 3 10	0 0 0 0	0 0 0 0	0 0	0 0 0 0	0 0 0	0 0 0 0	0 0 0 0	0 0 0 0
Glare on Windshield Government Tag Illegible Plate Multiple Vehicles No Plate Other (Violation)	9 0 11 1 19 0	6 0 8 0 13	0 17 0 18 0	0 11 3 10 13	0 0 0 0	0 0 0 0	0 0 0	0 0 0 0	0 0 0 0	0 0 0 0	0 0 0 0	0 0 0 0
Glare on Windshield Government Tag Illegible Plate Multiple Vehicles No Plate Other (Violation) Out of State Plate	9 0 11 1 19 0	6 0 8 0 13 0	0 17 0 18 0	0 11 3 10 13 2	0 0 0 0 0	0 0 0 0 0	0 0 0 0	0 0 0 0 0	0 0 0 0	0 0 0 0 0	0 0 0 0 0	0 0 0 0 0
Glare on Windshield Government Tag Illegible Plate Multiple Vehicles No Plate Other (Violation) Out of State Plate Plate Damaged	9 0 11 1 19 0 1	6 0 8 0 13 0 0	0 17 0 18 0 1	0 11 3 10 13 2	0 0 0 0 0 0	0 0 0 0 0 0	0 0 0 0 0	0 0 0 0 0 0	0 0 0 0 0	0 0 0 0 0 0	0 0 0 0 0 0	0 0 0 0 0 0
Glare on Windshield Government Tag Illegible Plate Multiple Vehicles No Plate Other (Violation) Out of State Plate Plate Damaged Plate Obstructed	9 0 11 1 19 0 1 0	6 0 8 0 13 0 0 0	0 17 0 18 0 1 0	0 11 3 10 13 2 0	0 0 0 0 0 0 0	0 0 0 0 0 0 0	0 0 0 0 0	0 0 0 0 0 0 0	0 0 0 0 0 0	0 0 0 0 0 0 0	0 0 0 0 0 0 0	0 0 0 0 0 0 0
Glare on Windshield Government Tag Illegible Plate Multiple Vehicles No Plate Other (Violation) Out of State Plate Plate Damaged Plate Obstructed Rejected by PD-Other	9 0 11 1 19 0 1 0 0	6 0 8 0 13 0 0 0	0 17 0 18 0 1 0	0 11 3 10 13 2 0 0	0 0 0 0 0 0 0 0	0 0 0 0 0 0 0 0	0 0 0 0 0 0 0	0 0 0 0 0 0 0 0	0 0 0 0 0 0 0	0 0 0 0 0 0 0	0 0 0 0 0 0 0	0 0 0 0 0 0 0
Glare on Windshield Government Tag Illegible Plate Multiple Vehicles No Plate Other (Violation) Out of State Plate Plate Damaged Plate Obstructed Rejected by PD-Other Vehicle Match Failure	9 0 11 1 19 0 1 0 0 1 0	6 0 8 0 13 0 0 0 0 0	0 17 0 18 0 1 0 0	0 11 3 10 13 2 0 0	0 0 0 0 0 0 0 0 0	0 0 0 0 0 0 0 0 0	0 0 0 0 0 0 0	0 0 0 0 0 0 0 0 0	0 0 0 0 0 0 0	0 0 0 0 0 0 0 0	0 0 0 0 0 0 0 0 0	0 0 0 0 0 0 0 0
Glare on Windshield Government Tag Illegible Plate Multiple Vehicles No Plate Other (Violation) Out of State Plate Plate Damaged Plate Obstructed Rejected by PD-Other Vehicle Match Failure Total	9 0 11 1 19 0 1 0 0 1 0 0 1 0 59	6 0 8 0 13 0 0 0 0 0 0	0 17 0 18 0 1 0 0 1 0 0 1 2	0 11 3 10 13 2 0 0 0 2	0 0 0 0 0 0 0 0 0 0	0 0 0 0 0 0 0 0 0 0	0 0 0 0 0 0 0 0	0 0 0 0 0 0 0 0 0 0	0 0 0 0 0 0 0 0 0	0 0 0 0 0 0 0 0 0 0 0	0 0 0 0 0 0 0 0 0 0	0 0 0 0 0 0 0 0 0
Glare on Windshield Government Tag Illegible Plate Multiple Vehicles No Plate Other (Violation) Out of State Plate Plate Damaged Plate Obstructed Rejected by PD-Other Vehicle Match Failure Total Controllable Non-Issued Violations	9 0 11 1 19 0 1 0 0 1 0 0 1 0 59 Jan-18	6 0 8 0 13 0 0 0 0 0 0 0 0 51 Feb-18	0 17 0 18 0 1 0 0 1 2 79	0 11 3 10 13 2 0 0 0 2 62 Apr-18	0 0 0 0 0 0 0 0 0 0 0 0 0 0	0 0 0 0 0 0 0 0 0 0 0 0 0	0 0 0 0 0 0 0 0 0 0 0 0	0 0 0 0 0 0 0 0 0 0 0 0 0 0	0 0 0 0 0 0 0 0 0 0 0 0	0 0 0 0 0 0 0 0 0 0 0 0 0 0	0 0 0 0 0 0 0 0 0 0 0 0 0 0	0 0 0 0 0 0 0 0 0 0 0 0 0
Glare on Windshield Government Tag Illegible Plate Multiple Vehicles No Plate Other (Violation) Out of State Plate Plate Damaged Plate Obstructed Rejected by PD-Other Vehicle Match Failure Total Controllable Non-Issued Violations Clarity of Driver	9 0 11 1 19 0 1 0 0 1 0 59 Jan-18	6 0 8 0 13 0 0 0 0 0 0 0 51 Feb-18	0 17 0 18 0 1 0 0 1 2 79 Mar-18	0 11 3 10 13 2 0 0 0 2 62 Apr-18	0 0 0 0 0 0 0 0 0 0 0 0 0 0 0	0 0 0 0 0 0 0 0 0 0 0 0 0 0 0	0 0 0 0 0 0 0 0 0 0 0 0 0 0 0	0 0 0 0 0 0 0 0 0 0 0 0 0 0 0 0	0 0 0 0 0 0 0 0 0 0 0 0 0 0 0 0 0 0 0	0 0 0 0 0 0 0 0 0 0 0 0 0 0 0	0 0 0 0 0 0 0 0 0 0 0 0 0 0 0	0 0 0 0 0 0 0 0 0 0 0 0 0 0
Glare on Windshield Government Tag Illegible Plate Multiple Vehicles No Plate Other (Violation) Out of State Plate Plate Damaged Plate Obstructed Rejected by PD-Other Vehicle Match Failure Total Controllable Non-Issued Violations Clarity of Plate	9 0 11 1 19 0 1 0 0 1 0 59 Jan-18	6 0 8 0 13 0 0 0 0 0 0 0 51 Feb-18	0 17 0 18 0 1 0 0 1 2 79 Mar-18	0 11 3 10 13 2 0 0 0 2 62 Apr-18	0 0 0 0 0 0 0 0 0 0 0 0 0 0 0	0 0 0 0 0 0 0 0 0 0 0 0 0 0 0 0	0 0 0 0 0 0 0 0 0 0 0 0 0 0 0 0 0	0 0 0 0 0 0 0 0 0 0 0 0 0 0 0 0 0	0 0 0 0 0 0 0 0 0 0 0 0 0 0 0 0 0	0 0 0 0 0 0 0 0 0 0 0 0 0 0 0 0	0 0 0 0 0 0 0 0 0 0 0 0 0 0 0 0	0 0 0 0 0 0 0 0 0 0 0 0 0
Glare on Windshield Government Tag Illegible Plate Multiple Vehicles No Plate Other (Violation) Out of State Plate Plate Damaged Plate Obstructed Rejected by PD-Other Vehicle Match Failure Total Controllable Non-Issued Violations Clarity of Plate Dark Interior	9 0 11 1 19 0 1 0 0 0 1 0 59 Jan-18 5 1	6 0 8 0 13 0 0 0 0 0 0 0 51 Feb-18 4	0 17 0 18 0 1 0 0 1 2 79 Mar-18 6 0	0 11 3 10 13 2 0 0 0 2 62 Apr-18 2	0 0 0 0 0 0 0 0 0 0 0 0 0 0 0 0	0 0 0 0 0 0 0 0 0 0 0 0 0 0 0 0 0	0 0 0 0 0 0 0 0 0 0 0 0 0 0 0 0 0 0 0	0 0 0 0 0 0 0 0 0 0 0 0 0 0 0 0 0 0 0	0 0 0 0 0 0 0 0 0 0 0 0 0 0 0 0	0 0 0 0 0 0 0 0 0 0 0 0 0 0 0 0 0 0 0	0 0 0 0 0 0 0 0 0 0 0 0 0 0 0 0 0	0 0 0 0 0 0 0 0 0 0 0 0 0 0
Glare on Windshield Government Tag Illegible Plate Multiple Vehicles No Plate Other (Violation) Out of State Plate Plate Damaged Plate Obstructed Rejected by PD-Other Vehicle Match Failure Total Controllable Non-Issued Violations Clarity of Plate	9 0 11 1 19 0 1 0 0 1 0 59 Jan-18	6 0 8 0 13 0 0 0 0 0 0 0 51 Feb-18	0 17 0 18 0 1 0 0 1 2 79 Mar-18	0 11 3 10 13 2 0 0 0 2 62 Apr-18	0 0 0 0 0 0 0 0 0 0 0 0 0 0 0	0 0 0 0 0 0 0 0 0 0 0 0 0 0 0 0	0 0 0 0 0 0 0 0 0 0 0 0 0 0 0 0 0	0 0 0 0 0 0 0 0 0 0 0 0 0 0 0 0 0	0 0 0 0 0 0 0 0 0 0 0 0 0 0 0 0 0	0 0 0 0 0 0 0 0 0 0 0 0 0 0 0 0	0 0 0 0 0 0 0 0 0 0 0 0 0 0 0 0	0 0 0 0 0 0 0 0 0 0 0 0 0
Glare on Windshield Government Tag Illegible Plate Multiple Vehicles No Plate Other (Violation) Out of State Plate Plate Damaged Plate Obstructed Rejected by PD-Other Vehicle Match Failure Total Controllable Non-Issued Violations Clarity of Plate Dark Interior Data Error	9 0 11 1 19 0 1 0 0 1 0 0 1 0 59 Jan-18 5 1 0	6 0 8 0 13 0 0 0 0 0 0 0 51 Feb-18 4 1 0	0 17 0 18 0 1 0 0 1 2 79 Mar-18 6 0	0 11 3 10 13 2 0 0 0 0 2 62 Apr-18 2 0	0 0 0 0 0 0 0 0 0 0 0 0 0 0 0 0 0 0 0	0 0 0 0 0 0 0 0 0 0 0 0 0 0 0 0						
Glare on Windshield Government Tag Illegible Plate Multiple Vehicles No Plate Other (Violation) Out of State Plate Plate Damaged Plate Obstructed Rejected by PD-Other Vehicle Match Failure Total Controllable Non-Issued Violations Clarity of Plate Dark Interior Data Error Equipment Malfunction	9 0 11 1 19 0 1 0 0 1 0 59 Jan-18 5 1 0	6 0 8 0 13 0 0 0 0 0 0 51 Feb-18 4 1 0	0 17 0 18 0 1 0 0 1 2 79 Mar-18 6 0 1	0 11 3 10 13 2 0 0 0 2 62 Apr-18 2 0 1 0 0	0 0 0 0 0 0 0 0 0 0 0 0 0 0 0 0 0 0 0							
Glare on Windshield Government Tag Illegible Plate Multiple Vehicles No Plate Other (Violation) Out of State Plate Plate Damaged Plate Obstructed Rejected by PD-Other Vehicle Match Failure Total  Controllable Non-Issued Violations Clarity of Driver Clarity of Plate Dark Interior Data Error Equipment Malfunction Expired	9 0 11 1 19 0 1 0 0 1 0 59 Jan-18 5 1 0 2 0	6 0 8 0 13 0 0 0 0 0 0 51 Feb-18 4 1 0 0	0 17 0 18 0 1 0 0 1 2 79 Mar-18 6 0 1 2	0 11 3 10 13 2 0 0 0 0 2 62 Apr-18 2 0 0	0 0 0 0 0 0 0 0 0 0 0 0 0 0 0 0 0 0 0							
Glare on Windshield Government Tag Illegible Plate Multiple Vehicles No Plate Other (Violation) Out of State Plate Plate Damaged Plate Obstructed Rejected by PD-Other Vehicle Match Failure Total Controllable Non-Issued Violations Clarity of Driver Clarity of Plate Dark Interior Data Error Equipment Malfunction Expired Exposed	9 0 11 1 19 0 1 0 0 1 0 59 Jan-18 5 1 0 2 0 0	6 0 8 0 13 0 0 0 0 0 0 51 Feb-18 4 1 0 0	0 17 0 18 0 1 0 0 1 2 79 Mar-18 6 0 1 2 0	0 11 3 10 13 2 0 0 0 0 2 62 Apr-18 2 0 0	0 0 0 0 0 0 0 0 0 0 0 0 0 0 0 0 0 0 0							
Glare on Windshield Government Tag Illegible Plate Multiple Vehicles No Plate Other (Violation) Out of State Plate Plate Damaged Plate Obstructed Rejected by PD-Other Vehicle Match Failure Total  Controllable Non-Issued Violations Clarity of Driver Clarity of Plate Dark Interior Data Error Equipment Malfunction Expired Exposed Framing of Car	9 0 11 1 19 0 1 0 0 1 0 59 Jan-18 5 1 0 2 0 0 0 0 0 0 0 0 0 0 0 0 0 0 0 0 0	6 0 8 0 13 0 0 0 0 0 0 51 Feb-18 4 1 0 0 0	0 17 0 18 0 1 0 0 1 2 79 Mar-18 6 0 1 2 0 1	0 11 3 10 13 2 0 0 0 0 2 62 Apr-18 2 0 0 1 0 0	0 0 0 0 0 0 0 0 0 0 0 0 0 0 0 0 0 0 0							
Glare on Windshield Government Tag Illegible Plate Multiple Vehicles No Plate Other (Violation) Out of State Plate Plate Damaged Plate Obstructed Rejected by PD-Other Vehicle Match Failure Total Controllable Non-Issued Violations Clarity of Driver Clarity of Plate Dark Interior Data Error Equipment Malfunction Expired Exposed Framing of Car Framing of Driver	9 0 11 1 19 0 1 0 0 1 0 0 1 0 59 Jan-18 5 1 0 0 2 0 0 0 0 0 0 0 0 0 0 0 0 0 0 0 0	6 0 8 0 13 0 0 0 0 0 0 51 Feb-18 4 1 0 0 0 0	0 17 0 18 0 1 0 0 1 2 79 Mar-18 6 0 1 1 2 0 0 1 1 2 79	0 11 3 10 13 2 0 0 0 0 2 62 Apr-18 2 0 0 0 0 1 0 0 0 1 0 0 0 0 0 0 1 0	0 0 0 0 0 0 0 0 0 0 0 0 0 0 0 0 0 0 0							
Glare on Windshield Government Tag Illegible Plate Multiple Vehicles No Plate Other (Violation) Out of State Plate Plate Damaged Plate Obstructed Rejected by PD-Other Vehicle Match Failure Total Controllable Non-Issued Violations Clarity of Driver Clarity of Plate Dark Interior Data Error Equipment Malfunction Expired Exposed Framing of Car Framing of Plate	9 0 11 1 19 0 1 0 0 1 0 0 1 0 59 Jan-18 5 1 0 0 2 0 0 0 0 0 0 0 0 0 0 0 0 0 0 0 0	6 0 8 0 13 0 0 0 0 0 0 51 Feb-18 4 1 0 0 0 0	0 17 0 18 0 1 0 0 1 2 79 Mar-18 6 0 1 2 0 1 2	0 11 3 10 13 2 0 0 0 2 62 Apr-18 2 0 1 0 0 0 2 62 1 0 0 0 1 0 0 0 0 0 0 0 0 0 0 0 0 0 0	0 0 0 0 0 0 0 0 0 0 0 0 0 0 0 0 0 0 0							

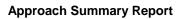
xerox 🔊



Loc 2074: WB Harrison St. @ 3rd St.



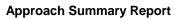
Events	Jan-18	Feb-18	Mar-18	Apr-18	May-18	Jun-18	Jul-18	Aug-18	Sep-18	Oct-18	Nov-18	Dec-18
Non-Violations	3	10	2	0	0	0	0	0	0	0	0	0
Violations	22	25	4	0	0	0	0	0	0	0	0	0
Total Events	25	35	6	0	0	0	0	0	0	0	0	0
Violations	Jan-18	Feb-18	Mar-18	Apr-18	May-18	Jun-18	Jul-18	Aug-18	Sep-18	Oct-18	Nov-18	Dec-18
Uncontrollable Non-Issued	13	15	3	0	0	0	0	0	0	0	0	0
Controllable Non-Issued	3	8	1	0	0	0	0	0	0	0	0	0
Citations	4	2	0	0	0	0	0	0	0	0	0	0
	7		U	U	U	-	U	U	U	-	U	-
Daily Average Vehicle Passes	0	0	0	0	0	0	0	0	0	0	0	0
Average Violation Speed	0	0	0	0	0	0	0	0	0	0	0	0
Average Issued Speed	0	0	0	0	0	0	0	0	0	0	0	0
Average Violation Red Seconds	0.0	0.0	0.0	0.0	0.0	0.0	0.0	0.0	0.0	0.0	0.0	0.0
Average Issued Red Seconds	0.0	0.0	0.0	0.0	0.0	0.0	0.0	0.0	0.0	0.0	0.0	0.0
Calendar Days	31	28	31	30	31	30	31	31	30	31	30	31
Daily Citation Yield	0	0	0	0	0	0	0	0	0	0	0	0
Citiation / Violation Issuance Rate	18%	8%	0%	0%	0%	0%	0%	0%	0%	0%	0%	0%
Controllable Issuance Rate	57%	20%	0%	0%	0%	0%	0%	0%	0%	0%	0%	0%
Non - Violations	Jan-18	Feb-18	Mar-18	Apr-18	May-18	Jun-18	Jul-18	Aug-18	Sep-18	Oct-18	Nov-18	Dec-18
Emergency Vehicle	0	2	1 1 10	Api-16	0	0	0	Aug-16	0 0	000-16	0	0
Funeral/Parade	0	0	0	0	0	0	0	0	0	0	0	0
No Violation Occurred	2	8	1	0	0	0	0	0	0	0	0	0
Officer Present	0	0	0	0	0	0	0	0	0	0	0	0
Officer Present Other (Non-Violation)	0	0	0	0	0	0	0	0	0	0	0	0
,	1	0	0	0	0	0		0			0	0
Rear Axle Activation		-					0		0	0		
Right Turn - No Violation	0	0	0	0	0	0	0	0	0	0	0	0
Total	3	10	2	0	0	0	0	0	0	0	0	0
Uncontrollable Non-Issued Violations	Jan-18	Feb-18	Mar-18	Apr-18	May-18	Jun-18	Jul-18	Aug-18	Sep-18	Oct-18	Nov-18	Dec-18
Age Mismatch	0	0	0	0	0	0	0	0	0	0	0	0
Car Obstructed	1	0	0	0	0	0	0	0	0	0	0	0
DMV No Hit	2	2	0	0	0	0	0	0	0	0	0	0
Driver Obstructed	0	0	0	0	0	0	0	0	0	0	0	0
Framing of Car: Uncontrollable	1	3	1	0	0	0	0	0	0	0	0	0
Gender Match Failure	2	1	0	0	0	0	0	0	0	0	0	0
Glare on Plate	0	0	0	0	0	0	0	0	0	0	0	0
Glare on Windshield	0	2	1	0	0	0	0	0	0	0	0	0
Government Tag	0	0	0	0	0	0	0	0	0	0	0	0
Illegible Plate	0	1	0	0	0	0	0	0	0	0	0	0
Multiple Vehicles	1	0	0	0	0	0	0	0	0	0	0	0
No Plate	5	5	0	0	0	0	0	0	0	0	0	0
Other (Violation)	0	0	0	0	0	0	0	0	0	0	0	0
Out of State Plate	0	1	1	0	0	0	0	0	0	0	0	0
Plate Damaged	0	0	0	0	0	0	0	0	0	0	0	0
Plate Obstructed	0	0	0	0	0	0	0	0	0	0	0	0
Rejected by PD-Other	1	0	0	0	0	0	0	0	0	0	0	0
Vehicle Match Failure	0	0	0	0	0	0	0	0	0	0	0	0
Total	13	15	3	0	0	0	0	0	0	0	0	0
Controllable Non-Issued Violations	Jan-18	Feb-18	Mar-18	Apr-18	May-18	Jun-18	Jul-18	Aug-18	Sep-18	Oct-18	Nov-18	Dec-18
Clarity of Driver	0	1	0	0	0	0	0	0	0	0	0	0
Clarity of Plate	0	0	0	0	0	0	0	0	0	0	0	0
Dark Interior	1	1	1	0	0	0	0	0	0	0	0	0
Data Error	0	1	0	0	0	0	0	0	0	0	0	0
Equipment Malfunction	0	0	0	0	0	0	0	0	0	0	0	0
Expired	0	0	0	0	0	0	0	0	0	0	0	0
Exposed	1	0	0	0	0	0	0	0	0	0	0	0
Framing of Car	0	0	0	0	0	0	0	0	0	0	0	0
Framing of Driver	0	0	0	0	0	0	0	0	0	0	0	0
Framing of Plate	0	0	0	0	0	0	0	0	0	0	0	0
Picture Bad	3	5	0	0	0	0	0	0	0	0	0	0
Total	5	8	1	0	0	0	0	0	0	0	0	0
			•									,



Loc 2081: NB South Van Ness Ave. @ 14th St.



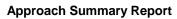
Events	Jan-18	Feb-18	Mar-18	Apr-18	May-18	Jun-18	Jul-18	Aug-18	Sep-18	Oct-18	Nov-18	Dec-18
Non-Violations	14	7	9	0	0	0	0	0	0	0	0	0
Violations	30	27	48	4	0	0	0	0	0	0	0	0
Total Events	44	34	57	4	0	0	0	0	0	0	0	0
Violations	Jan-18	Feb-18	Mar-18	Apr-18	May-18	Jun-18	Jul-18	Aug-18	Sep-18	Oct-18	Nov-18	Dec-18
Uncontrollable Non-Issued	21	15	32	2	0	0	0	0	0	0	0	0
Controllable Non-Issued	4	10	7	2	0	0	0	0	0	0	0	0
Citations	5	2	9	0	0	0	0	0	0	0	0	0
						•						-
Daily Average Vehicle Passes	0	0	0	0	0	0	0	0	0	0	0	0
Average Violation Speed Average Issued Speed	0	0	0	0	0	0	0	0	0	0	0	0
Average Issued Speed Average Violation Red Seconds		0.0	0.0	0.0			0.0	0.0	0.0	0.0	0.0	0.0
	0.0	0.0		0.0	0.0	0.0	0.0	0.0	0.0		0.0	0.0
Average Issued Red Seconds	0.0	0.0	0.0	0.0	0.0	0.0	0.0	0.0	0.0	0.0	0.0	0.0
Calendar Days	31	28	31	30	31	30	31	31	30	31	30	31
Daily Citation Yield	0	0	0	0	0	0	0	0	0	0	0	0
Citiation / Violation Issuance Rate	17%	7%	19%	0%	0%	0%	0%	0%	0%	0%	0%	0%
Controllable Issuance Rate	56%	17%	56%	0%	0%	0%	0%	0%	0%	0%	0%	0%
Non - Violations	Jan-18	Feb-18	Mar-18	Apr-18	May-18	Jun-18	Jul-18	Aug-18	Sep-18	Oct-18	Nov-18	Dec-18
Emergency Vehicle	1	1	0	0	0	0	0	0	0	0	0	0
Funeral/Parade	0	0	0	0	0	0	0	0	0	0	0	0
No Violation Occurred	13	6	9	0	0	0	0	0	0	0	0	0
Officer Present	0	0	0	0	0	0	0	0	0	0	0	0
Other (Non-Violation)	0	0	0	0	0	0	0	0	0	0	0	0
Rear Axle Activation	0	0	0	0	0	0	0	0	0	0	0	0
Right Turn - No Violation	0	0	0	0	0	0	0	0	0	0	0	0
Total	14	7	9	0	0	0	0	0	0	0	0	0
Uncontrollable Non-Issued Violations	Jan-18	Feb-18	Mar-18	Apr-18	May-18	Jun-18	Jul-18	Aug-18	Sep-18	Oct-18	Nov-18	Dec-18
Age Mismatch	0	0	0	0	0	0	0	0	0	0	0	0
Car Obstructed DMV No Hit	0	0	0	0	0	0	0	0	0	0	0	0
	3	3	8	0	0	0	0	0	0		_	0
Driver Obstructed	0 5	3	7	0	0	0	0	0	0	0	0	0
Framing of Car: Uncontrollable Gender Match Failure	2	1	0	0	0	0	0	0	0	0	0	0
Glare on Plate	2	0	0	0	0	0	0	0	0	0	0	0
Glare on Windshield	0	2	5	0	0	0	0	0	0	0	0	0
Government Tag	0	0	0	0	0	0	0	0	0	0	0	0
Illegible Plate	1	0	3	0	0	0	0	0	0	0	0	0
Multiple Vehicles	0	0	1	0	0	0	0	0	0	0	0	0
No Plate	5	5	7	1	0	0	0	0	0	0	0	0
Other (Violation)	0	0	0	1	0	0	0	0	0	0	0	0
Out of State Plate	3	0	0	0	0	0	0	0	0	0	0	0
Plate Damaged	0	0	0	0	0	0	0	0	0	0	0	0
Plate Obstructed	0	0	0	0	0	0	0	0	0	0	0	0
Rejected by PD-Other	0	1	1	0	0	0	0	0	0	0	0	0
Vehicle Match Failure	0	0	0	0	0	0	0	0	0	0	0	0
Total	21	15	32	2	0	0	0	0	0	0	0	0
Controllable Non-Issued Violations	Jan-18	Feb-18	Mar-18	Apr-18	May-18	Jun-18	Jul-18	Aug-18	Sep-18	Oct-18	Nov-18	Dec-18
Clarity of Driver	1	2	2	0	0	0	0	0	0	0	0	0
Clarity of Plate	0	0	0	0	0	0	0	0	0	0	0	0
Dark Interior	1	0	1	0	0	0	0	0	0	0	0	0
Data Error	0	2	0	0	0	0	0	0	0	0	0	0
Equipment Malfunction	0	0	0	0	0	0	0	0	0	0	0	0
Expired	0	0	0	0	0	0	0	0	0	0	0	0
Exposed	5	1	1	2	0	0	0	0	0	0	0	0
Framing of Car	0	0	0	0	0	0	0	0	0	0	0	0
Framing of Driver	0	0	0	0	0	0	0	0	0	0	0	0
Framing of Plate	0	0	0	0	0	0	0	0	0	0	0	0
D: ( D )	^	5	3	0	0	0	0	0	0	0	0	0
Picture Bad  Total	0 <b>7</b>	10	7	2	0	0	0	0	0	0	0	0



Loc 2083: EB 14th St. @ South Van Ness Ave.




Non-Violations Violations Total Events Violations	0 0 0	0 0	0	0	0	0	0	0	0	0	0	0
Total Events							_		0	0	0	0
	0	0	>	_								U
Violations		U	0	0	0	0	0	0	0	0	0	0
	Jan-18	Feb-18	Mar-18	Apr-18	May-18	Jun-18	Jul-18	Aug-18	Sep-18	Oct-18	Nov-18	Dec-18
Uncontrollable Non-Issued	0	0	0	0	0	0	0	0	0	0	0	0
Controllable Non-Issued	0	0	0	0	0	0	0	0	0	0	0	0
Citations	0	0	0	0	0	0	0	0	0	0	0	0
Daily Average Vehicle Passes	0	0	0	0	0	0	0	0	0	0	0	0
Average Violation Speed	0	0	0	0	0	0	0	0	0	0	0	0
Average Issued Speed	0	0	0	0	0	0	0	0	0	0	0	0
Average Violation Red Seconds	0.0	0.0	0.0	0.0	0.0	0.0	0.0	0.0	0.0	0.0	0.0	0.0
Average Issued Red Seconds	0.0	0.0	0.0	0.0	0.0	0.0	0.0	0.0	0.0	0.0	0.0	0.0
Calendar Days	31	28	31	30	31	30	31	31	30	31	30	31
Daily Citation Yield	0	0	0	0	0	0	0	0	0	0	0	0
Citiation / Violation Issuance Rate	0%	0%	0%	0%	0%	0%	0%	0%	0%	0%	0%	0%
Controllable Issuance Rate	#DIV/0!	0%	0%	0%	0%	0%	0%	0%	0%	0%	0%	0%
Non - Violations	Jan-18	Feb-18	Mar-18	Apr-18	May-18	Jun-18	Jul-18	Aug-18	Sep-18	Oct-18	Nov-18	Dec-18
Emergency Vehicle	0	0	0	0	0	0	0	0	0	0	0	0
Funeral/Parade	0	0	0	0	0	0	0	0	0	0	0	0
No Violation Occurred	0	0	0	0	0	0	0	0	0	0	0	0
Officer Present	0	0	0	0	0	0	0	0	0	0	0	0
Other (Non-Violation)	0	0	0	0	0	0	0	0	0	0	0	0
Rear Axle Activation	0	0	0	0	0	0	0	0	0	0	0	0
Right Turn - No Violation	0 <b>0</b>											
Total Uncontrollable Non-Issued Violations				_			_				_	
Age Mismatch	Jan-18 0	Feb-18 0	Mar-18 0	Apr-18 0	May-18 0	Jun-18 0	Jul-18 0	Aug-18 0	Sep-18	Oct-18 0	Nov-18 0	Dec-18 0
Car Obstructed	0	0	0	0	0	0	0	0	0	0	0	0
DMV No Hit	0	0	0	0	0	0	0	0	0	0	0	0
Driver Obstructed	0	0	0	0	0	0	0	0	0	0	0	0
Framing of Car: Uncontrollable	0	0	0	0	0	0	0	0	0	0	0	0
Gender Match Failure	0	0	0	0	0	0	0	0	0	0	0	0
Glare on Plate	0	0	0	0	0	0	0	0	0	0	0	0
Glare on Windshield	0	0	0	0	0	0	0	0	0	0	0	0
Government Tag	0	0	0	0	0	0	0	0	0	0	0	0
Illegible Plate	0	0	0	0	0	0	0	0	0	0	0	0
Multiple Vehicles	0	0	0	0	0	0	0	0	0	0	0	0
No Plate	0	0	0	0	0	0	0	0	0	0	0	0
Other (Violation)	0	0	0	0	0	0	0	0	0	0	0	0
Out of State Plate	0	0	0	0	0	0	0	0	0	0	0	0
Plate Damaged	0	0	0	0	0	0	0	0	0	0	0	0
Plate Obstructed	0	0	0	0	0	0	0	0	0	0	0	0
Rejected by PD-Other	0	0	0	0	0	0	0	0	0	0	0	0
Vehicle Match Failure	0	0	0	0	0	0	0	0	0	0	0	0
Total	0	0	0	0	0	0	0	0	0	0	0	0
Controllable Non-Issued Violations	Jan-18	Feb-18	Mar-18	Apr-18	May-18	Jun-18	Jul-18	Aug-18	Sep-18	Oct-18	Nov-18	Dec-18
Clarity of Driver	0	0	0	0	0	0	0	0	0	0	0	0
Clarity of Plate	0	0	0	0	0	0	0	0	0	0	0	0
Dark Interior	0	0	0	0	0	0	0	0	0	0	0	0
Data Error	0	0	0	0	0	0	0	0	0	0	0	0
Equipment Malfunction	0	0	0	0	0	0	0	0	0	0	0	0
Expired	0	0	0	0	0	0	0	0	0	0	0	0
Exposed	0	0	0	0	0	0	0	0	0	0	0	0
Framing of Car	0	0	0	0	0	0	0	0	0	0	0	0
	0	0	0	0	0	0	0	0	0	0	0	0
Framing of Driver												
Framing of Driver Framing of Plate	0	0	0	0	0	0	0	0	0	0	0	0
<u> </u>			0	0	0	0	0	0	0	0	0	0



Loc 2091: NB Franklin St. @ Geary Blvd.



Events	Jan-18	Feb-18	Mar-18	Apr-18	May-18	Jun-18	Jul-18	Aug-18	Sep-18	Oct-18	Nov-18	Dec-18
Non-Violations	0	0	0	0	0	0	0	0	0	0	0	0
Violations	0	0	0	0	0	0	0	0	0	0	0	0
Total Events	0	0	0	0	0	0	0	0	0	0	0	0
Violations	Jan-18	Feb-18	Mar-18	Apr-18	May-18	Jun-18	Jul-18	Aug-18	Sep-18	Oct-18	Nov-18	Dec-18
Uncontrollable Non-Issued	0	0	0	0	0	0	0	0	0	0	0	0
Controllable Non-Issued	0	0	0	0	0	0	0	0	0	0	0	0
Citations	0	0	0	0	0	0	0	0	0	0	0	0
Daily Average Vehicle Passes	0	0	0	0	0	0	0	0	0	0	0	0
Average Violation Speed	0	0	0	0	0	0	0	0	0	0	0	0
Average Issued Speed	0	0	0	0	0	0	0	0	0	0	0	0
Average Violation Red Seconds	0.0	0.0	0.0	0.0	0.0	0.0	0.0	0.0	0.0	0.0	0.0	0.0
Average Issued Red Seconds	0.0	0.0	0.0	0.0	0.0	0.0	0.0	0.0	0.0	0.0	0.0	0.0
Calendar Days	31	28	31	30	31	30	31	31	30	31	30	31
Daily Citation Yield	0	0	0	0	0	0	0	0	0	0	0	0
Citiation / Violation Issuance Rate	0%	0%	0%	0%	0%	0%	0%	0%	0%	0%	0%	0%
Controllable Issuance Rate	0%	0%	0%	0%	0%	0%	0%	0%	0%	0%	0%	0%
Non - Violations	Jan-18	Feb-18	Mar-18	Apr-18	May-18	Jun-18	Jul-18	Aug-18	Sep-18	Oct-18	Nov-18	Dec-18
Emergency Vehicle	0	0	0	0	0	0	0	0	0	0	0	0
Funeral/Parade	0	0	0	0	0	0	0	0	0	0	0	0
No Violation Occurred	0	0	0	0	0	0	0	0	0	0	0	0
Officer Present	0	0	0	0	0	0	0	0	0	0	0	0
Other (Non-Violation)	0	0	0	0	0	0	0	0	0	0	0	0
Rear Axle Activation	0	0	0	0	0	0	0	0	0	0	0	0
Right Turn - No Violation	0	0	0	0	0	0	0	0	0	0	0	0
Total	0	0	0	0	0	0	0	0	0	0	0	0
Uncontrollable Non-Issued Violations	Jan-18	Feb-18	Mar-18	Apr-18	May-18	Jun-18	Jul-18	Aug-18	Sep-18	Oct-18	Nov-18	Dec-18
Age Mismatch	0	0	0	0	0	0	0	0	0	0	0	0
Car Obstructed	0	0	0	0	0	0	0	0	0	0	0	0
DMV No Hit Driver Obstructed	0	0	0	0	0	0	0	0	0	0	0	0
Framing of Car: Uncontrollable	0	0	0	0	0	0	0	0	0	0	0	0
Gender Match Failure	0	0	0	0	0	0	0	0	0	0	0	0
Glare on Plate	0	0	0	0	0	0	0	0	0	0	0	0
Glare on Windshield	0	0	0	0	0	0	0	0	0	0	0	0
Government Tag	0	0	0	0	0	0	0	0	0	0	0	0
Illegible Plate	0	0	0	0	0	0	0	0	0	0	0	0
Multiple Vehicles	0	0	0	0	0	0	0	0	0	0	0	0
No Plate	0	0	0	0	0	0	0	0	0	0	0	0
Other (Violation)	0	0	0	0	0	0	0	0	0	0	0	0
Out of State Plate	0	0	0	0	0	0	0	0	0	0	0	0
Plate Damaged	0	0	0	0	0	0	0	0	0	0	0	0
Plate Obstructed	0	0	0	0	0	0	0	0	0	0	0	0
Rejected by PD-Other	0	0	0	0	0	0	0	0	0	0	0	0
Vehicle Match Failure	0	0	0	0	0	0	0	0	0	0	0	0
Total	0	0	0	0	0	0	0	0	0	0	0	•
Controllable Non-Issued Violations	Jan-18	Feb-18	Mar-18	Apr-18	May-18	Jun-18	Jul-18	Aug-18	Sep-18	Oct-18	Nov-18	Dec-18
Clarity of Driver Clarity of Plate	0	0	0	0	0	0	0	0	0	0	0	0
Cianty Of Flate		0	0								U	
Dark Interior	0	0	0	0				Ω			O	0
Dark Interior Data Error	0	0	0	0	0	0	0	0	0	0	0	0
Data Error	0 0 0	0	0	0	0	0	0	0	0	0	0	0
Data Error Equipment Malfunction	0 0 0	0	0 0 0	0 0 0	0	0						
Data Error	0 0 0	0	0	0	0	0	0	0	0	0	0	0
Data Error Equipment Malfunction Expired	0 0 0 0	0 0 0	0 0 0 0	0 0 0 0	0 0 0	0 0 0						
Data Error Equipment Malfunction Expired Exposed	0 0 0 0 0	0 0 0 0	0 0 0 0	0 0 0 0	0 0 0 0	0 0 0 0	0 0 0 0	0 0 0 0	0 0 0 0	0 0 0 0	0 0 0 0	0 0 0 0
Data Error Equipment Malfunction Expired Exposed Framing of Car	0 0 0 0 0 0	0 0 0 0 0	0 0 0 0 0	0 0 0 0 0	0 0 0 0 0	0 0 0 0 0	0 0 0 0 0	0 0 0 0	0 0 0 0 0	0 0 0 0 0	0 0 0 0	0 0 0 0
Data Error Equipment Malfunction Expired Exposed Framing of Car Framing of Driver	0 0 0 0 0 0	0 0 0 0 0	0 0 0 0 0 0	0 0 0 0 0 0	0 0 0 0 0	0 0 0 0 0						



Loc 2094: WB Geary Blvd. @ Franklin St.



Uncontrollable Non-Issued Controllable Non-Issued Citations  Daily Average Vehicle Passes Average Violation Speed Average Issued Speed Average Violation Red Seconds Average Issued Red Seconds  Calendar Days Daily Citation Yield Citiation / Violation Issuance Rate Controllable Issuance Rate	0 0 0 0 0 0 0 0 0 0 0 0 0 0 0 0 0 0 0	0 0 0 Feb-18 0 0 0 0 0 0 0 0.0 0.0 0.0	0 0 0 Mar-18 0 0 0 0 0 0 0 0.0 0.0	0 0 0 Apr-18 0 0 0 0	0 0 0 May-18 0 0 0 0	0 0 0 Jun-18 0 0 0	0 0 0 Jul-18 0 0 0	0 0 0 Aug-18 0 0 0	0 0 0 Sep-18 0 0	0 0 0 Oct-18 0 0	0 0 0 Nov-18 0 0 0	0 0 0 Dec-18 0 0 0
Total Events  Violations Uncontrollable Non-Issued Controllable Non-Issued Citations  Daily Average Vehicle Passes Average Violation Speed Average Issued Speed Average Issued Seconds  Average Issued Red Seconds  Calendar Days Daily Citation Yield Citiation / Violation Issuance Rate Controllable Issuance Rate Non - Violations Emergency Vehicle Funeral/Parade No Violation Occurred Officer Present	0 an-18 0 0 0 0 0 0 0 0 0 0 0 0 0 0 0 0 0 0 0	0 Feb-18 0 0 0 0 0 0 0 0 0.0 0.0 0.0	0 Mar-18 0 0 0 0 0 0 0 0.0 0.0	0 Apr-18 0 0 0 0 0 0 0 0 0 0 0	0 May-18 0 0 0 0	0 Jun-18 0 0 0 0	0 Jul-18 0 0 <b>0</b>	0 Aug-18 0 0 0	0 Sep-18 0 0 0	0 Oct-18 0 0 0	0 Nov-18 0 0 0	0 Dec-18 0 0 0
Violations Uncontrollable Non-Issued Controllable Non-Issued Citations  Daily Average Vehicle Passes Average Violation Speed Average Issued Speed Average Violation Red Seconds Average Issued Red Seconds  Calendar Days Daily Citation Yield Citiation / Violation Issuance Rate Controllable Issuance Rate Non - Violations Emergency Vehicle Funeral/Parade No Violation Occurred Officer Present	an-18 0 0 0 0 0 0 0 0 0 0 0 0 0	Feb-18 0 0 0 0 0 0 0 0 0 0 0 0 0 0 0 0 0 0 0	Mar-18 0 0 0 0 0 0 0 0 0 0 0 0.0 0.0 31	Apr-18 0 0 0 0 0 0 0 0 0 0 0 0 0 0 0 0 0 0 0	May-18 0 0 0 0 0 0 0 0 0 0 0 0	Jun-18 0 0 0 0 0 0 0	Jul-18 0 0 0 0 0	Aug-18 0 0 0 0 0	Sep-18 0 0 0 0 0	Oct-18 0 0 0 0 0	Nov-18  0  0  0  0	Dec-18 0 0 0 0
Uncontrollable Non-Issued Controllable Non-Issued Citations  Daily Average Vehicle Passes Average Violation Speed Average Issued Speed Average Issued Seconds  Average Issued Red Seconds  Calendar Days Daily Citation Yield Citiation / Violation Issuance Rate Controllable Issuance Rate Non - Violations  Emergency Vehicle Funeral/Parade No Violation Occurred Officer Present	0 0 0 0 0 0 0 0 0 0 0 0 0 0 0 0 0 0 0	0 0 0 0 0 0 0 0.0 0.0 0.0	0 0 0 0 0 0 0 0.0 0.0	0 0 0 0 0 0 0 0.0	0 0 0 0 0 0	0 0 0	0 0 0	0 0 <b>0</b> 0	0 0 <b>0</b>	0 0 0	0 0 <b>0</b>	0 0 <b>0</b>
Controllable Non-Issued Citations  Daily Average Vehicle Passes Average Violation Speed Average Issued Speed Average Violation Red Seconds Average Issued Red Seconds  Calendar Days Daily Citation Yield Citiation / Violation Issuance Rate Controllable Issuance Rate Non - Violations  Emergency Vehicle Funeral/Parade No Violation Occurred Officer Present	0 0 0 0 0 0.0 0.0 0.0 0.0 0.0 0.0 0.0 0	0 0 0 0 0 0.0 0.0 0.0	0 0 0 0 0 0.0 0.0	0 0 0 0 0 0 0.0	0 0 0 0 0 0	0 0 0 0	0 <b>0</b> 0	0 0 0	0 0 0	0 0 0	0 <b>0</b>	0 <b>0</b>
Citations  Daily Average Vehicle Passes Average Violation Speed Average Issued Speed Average Violation Red Seconds Average Issued Red Seconds  Calendar Days Daily Citation Yield Citiation / Violation Issuance Rate Controllable Issuance Rate Non - Violations James Emergency Vehicle Funeral/Parade No Violation Occurred Officer Present	0 0 0 0 0.0 0.0 0.0 0.0 0.0 0.0 0.0 0.0	0 0 0 0 0.0 0.0 28 0	0 0 0 0 0.0 0.0	0 0 0 0 0.0 0.0	0 0 0 0	0 0 0	0 0	0 0 0	0 0 0	0 0 0	0	0
Daily Average Vehicle Passes  Average Violation Speed  Average Issued Speed  Average Violation Red Seconds  Average Issued Red Seconds  Calendar Days  Daily Citation Yield  Citiation / Violation Issuance Rate  Controllable Issuance Rate  Non - Violations  Emergency Vehicle  Funeral/Parade  No Violation Occurred  Officer Present	0 0 0 0.0 0.0 0.0 31 0 0% 0%	0 0 0 0.0 0.0 28 0	0 0 0 0.0 0.0	0 0 0 0.0 0.0	0 0 0 0	0 0 0	0	0	0	0 0	0	0
Average Violation Speed Average Issued Speed Average Violation Red Seconds Average Issued Red Seconds  Calendar Days Daily Citation Yield Citiation / Violation Issuance Rate Controllable Issuance Rate Non - Violations Emergency Vehicle Funeral/Parade No Violation Occurred Officer Present	0 0 0.0 0.0 0.0 31 0 0% 0% an-18	0 0 0.0 0.0 0.0 28 0 0%	0 0 0.0 0.0	0 0 0.0 0.0	0 0 0.0	0	0	0	0	0		
Average Violation Speed Average Issued Speed Average Issued Speed Average Violation Red Seconds Average Issued Red Seconds  Calendar Days Daily Citation Yield Citiation / Violation Issuance Rate Controllable Issuance Rate Non - Violations Emergency Vehicle Funeral/Parade No Violation Occurred Officer Present	0 0 0.0 0.0 0.0 31 0 0% 0% an-18	0 0 0.0 0.0 0.0 28 0 0%	0 0 0.0 0.0	0 0 0.0 0.0	0 0 0.0	0	0	0	0	0		
Average Issued Speed Average Violation Red Seconds Average Issued Red Seconds  Calendar Days Daily Citation Yield Citiation / Violation Issuance Rate Controllable Issuance Rate Non - Violations  Emergency Vehicle Funeral/Parade No Violation Occurred Officer Present	0 0.0 0.0 0.0 31 0 0% 0% an-18	0 0.0 0.0 0.0 28 0 0%	0 0.0 0.0 31	0 0.0 0.0	0.0	0	_				0	()
Average Violation Red Seconds  Average Issued Red Seconds  Calendar Days  Daily Citation Yield  Citiation / Violation Issuance Rate  Controllable Issuance Rate  Non - Violations  Emergency Vehicle Funeral/Parade  No Violation Occurred  Officer Present	0.0 0.0 31 0 0% 0% an-18	0.0 0.0 28 0 0%	0.0 0.0 31	0.0	0.0		()				_	
Average Issued Red Seconds  Calendar Days Daily Citation Yield Citiation / Violation Issuance Rate Controllable Issuance Rate Non - Violations Ja Emergency Vehicle Funeral/Parade No Violation Occurred Officer Present	0.0 31 0 0% 0% an-18	0.0 28 0 0%	0.0	0.0					0	0	0	0
Calendar Days Daily Citation Yield Citiation / Violation Issuance Rate Controllable Issuance Rate Non - Violations Ja Emergency Vehicle Funeral/Parade No Violation Occurred Officer Present	31 0 0% 0% an-18	28 0 0%	31			0.0	0.0	0.0	0.0	0.0	0.0	0.0
Daily Citation Yield Citiation / Violation Issuance Rate Controllable Issuance Rate Non - Violations Ja Emergency Vehicle Funeral/Parade No Violation Occurred Officer Present	0 0% 0% an-18	0 0%			0.0	0.0	0.0	0.0	0.0	0.0	0.0	0.0
Citiation / Violation Issuance Rate  Controllable Issuance Rate  Non - Violations  Emergency Vehicle Funeral/Parade  No Violation Occurred  Officer Present	0% 0% an-18	0%	Ο	30	31	30	31	31	30	31	30	31
Controllable Issuance Rate  Non - Violations  Emergency Vehicle Funeral/Parade  No Violation Occurred  Officer Present	0% an-18		0	0	0	0	0	0	0	0	0	0
Non - Violations  Emergency Vehicle Funeral/Parade No Violation Occurred Officer Present	an-18	0%	0%	0%	0%	0%	0%	0%	0%	0%	0%	0%
Emergency Vehicle Funeral/Parade No Violation Occurred Officer Present			0%	0%	0%	0%	0%	0%	0%	0%	0%	0%
Emergency Vehicle Funeral/Parade No Violation Occurred Officer Present		Feb-18	Mar-18	Apr-18	May-18	Jun-18	Jul-18	Aug-18	Sep-18	Oct-18	Nov-18	Dec-18
Funeral/Parade No Violation Occurred Officer Present		0	0	0	0	0	0	0	0	0	0	0
No Violation Occurred Officer Present	0	0	0	0	0	0	0	0	0	0	0	0
Officer Present	0	0	0	0	0	0	0	0	0	0	0	0
	0	0	0	0	0	0	0	0	0	0	0	0
Outer (NOII-VIOIAUOII)	0	0	0	0	0	0	0	0	0	0	0	0
Rear Axle Activation	0	0	0	0	0	0	0	0	0	0	0	0
Right Turn - No Violation	0	0	0	0	0	0	0	0	0	0	0	0
Total	0	0	0	0	0	0	0	0	0	0	0	0
	an-18	Feb-18	Mar-18	Apr-18	May-18	Jun-18	Jul-18	Aug-18	Sep-18	Oct-18	Nov-18	Dec-18
Age Mismatch	0	0	0	0	0	0	0	0	0	0	0	0
Car Obstructed	0	0	0	0	0	0	0	0	0	0	0	0
DMV No Hit	0	0	0	0	0	0	0	0	0	0	0	0
Driver Obstructed	0	0	0	0	0	0	0	0	0	0	0	0
Framing of Car: Uncontrollable	0	0	0	0	0	0	0	0	0	0	0	0
Gender Match Failure	0	0	0	0	0	0	0	0	0	0	0	0
Glare on Plate	0	0	0	0	0	0	0	0	0	0	0	0
Glare on Windshield	0	0	0	0	0	0	0	0	0	0	0	0
Government Tag	0	0	0	0	0	0	0	0	0	0	0	0
Illegible Plate	0	0	0	0	0	0	0	0	0	0	0	0
Multiple Vehicles	0	0	0	0	0	0	0	0	0	0	0	0
No Plate	0	0	0	0	0	0	0	0	0	0	0	0
Other (Violation)	0	0	0	0	0	0	0	0	0	0	0	0
,	0	0	0	0	0	0	0	0	0	0	0	0
Out of State Plate Plate Damaged	0	0	0	0	0	0	0	0	0	0	0	0
Plate Darriaged Plate Obstructed	0	0	0	0	0	0	0	0	0	0	0	0
Rejected by PD-Other	0	0	0	0	0	0	0	0	0	0	0	0
Vehicle Match Failure	0	0	0	0	0	0	0	0	0	0	0	0
Total	0	0	0	0	0	0	0	0	0	0	0	0
		Feb-18	Mar-18	-	May-18		Jul-18	_	_	_	-	Dec-18
	an-18			Apr-18		Jun-18		Aug-18	Sep-18	Oct-18	Nov-18	
Clarity of Driver	0	0	0	0	0	0	0	0	0	0	0	0
Clarity of Plate	0	0	0	0	0	0	0	0	0	0	0	0
Dark Interior												
Data Error	0	0	0	0	0	0	0	0	0	0	0	0
Equipment Malfunction	0	0	0	0	0	0	0	0	0	0	0	0
Expired	0	0	0	0	0	0	0	0	0	0	0	0
Exposed	0	0	0	0	0	0	0	0	0	0	0	0
Framing of Car	0	0	0	0	0	0	0	0	0	0	0	0
Framing of Driver	0	0	0	0	0	0	0	0	0	0	0	0
Framing of Plate	0	0	0	0	0	0	0	0	0	0	0	0
<u> </u>	0	0	0	0	0	0	0	0	0	0	0	0
Picture Bad Total	0	0	0	0	0	0	0	0	0	0	0	0



**Approach Summary Report** 

Loc 2104: WB Pine St. @ Polk St.


Events	Jan-18	Feb-18	Mar-18	Apr-18	May-18	Jun-18	Jul-18	Aug-18	Sep-18	Oct-18	Nov-18	Dec-18
Non-Violations	19	24	36	22	0	0	0	0	0	0	0	0
Violations	76	110	125	82	0	0	0	0	0	0	0	0
Total Events	95	134	161	104	0	0	0	0	0	0	0	0
Violations	Jan-18	Feb-18	Mar-18	Apr-18	May-18	Jun-18	Jul-18	Aug-18	Sep-18	Oct-18	Nov-18	Dec-18
Uncontrollable Non-Issued	45	58	63	53	0	0	0	0	0	0	0	0
Controllable Non-Issued	30	49	61	30	0	0	0	0	0	0	0	0
Citations	1	3	1	0	0	0	0	0	0	0	0	0
	_		_	•	_	•		•		_	•	
Daily Average Vehicle Passes	0	0	0	0	0	0	0	0	0	0	0	0
Average Violation Speed Average Issued Speed	0	0	0	0	0	0	0	0	0	0	0	0
Average Violation Red Seconds	0.0	0.0	0.0	0.0	0.0		0.0	0.0	0.0	0.0	0.0	0.0
Average Violation Red Seconds  Average Issued Red Seconds	0.0	0.0	0.0	0.0	0.0	0.0	0.0	0.0	0.0	0.0	0.0	0.0
·												
Calendar Days	31	28	31	30	31	30	31	31	30	31	30	31
Daily Citation Yield	0	0	0	0	0	0	0	0	0	0	0	0
Citiation / Violation Issuance Rate	1%	3%	1%	0%	0%	0%	0%	0%	0%	0%	0%	0%
Controllable Issuance Rate	3%	6%	2%	0%	0%	0%	0%	0%	0%	0%	0%	0%
Non - Violations	Jan-18	Feb-18	Mar-18	Apr-18	May-18	Jun-18	Jul-18	Aug-18	Sep-18	Oct-18	Nov-18	Dec-18
Emergency Vehicle	4	7	4	4	0	0	0	0	0	0	0	0
Funeral/Parade	0	0	0	0	0	0	0	0	0	0	0	0
No Violation Occurred	15	16	31	17	0	0	0	0	0	0	0	0
Officer Present	0	0	0	0	0	0	0	0	0	0	0	0
Other (Non-Violation)	0	0	0	0	0	0	0	0	0	0	0	0
Rear Axle Activation	0	1	1	1	0	0	0	0	0	0	0	0
Right Turn - No Violation	0 <b>19</b>	0 <b>24</b>	0 <b>5</b>	0 <b>22</b>	0 <b>0</b>	0						
Total									_			
Uncontrollable Non-Issued Violations Age Mismatch	Jan-18 0	Feb-18 0	Mar-18 0	Apr-18 0	May-18 0	Jun-18 0	Jul-18 0	Aug-18	Sep-18 0	Oct-18	Nov-18 0	Dec-18 0
Car Obstructed	3	1	0	2	0	0	0	0	0	0	0	0
DMV No Hit	6	1	5	3	0	0	0	0	0	0	0	0
Driver Obstructed	1	1	8	2	0	0	0	0	0	0	0	0
Framing of Car: Uncontrollable	0	7	1	0	0	0	0	0	0	0	0	0
Gender Match Failure	1	2	1	1	0	0	0	0	0	0	0	0
Glare on Plate	2	0	0	0	0	0	0	0	0	0	0	0
Glare on Windshield	2	5	20	16	0	0	0	0	0	0	0	0
Government Tag	0	0	1	0	0	0	0	0	0	0	0	0
Illegible Plate	10	8	3	2	0	0	0	0	0	0	0	0
Multiple Vehicles	0	0	1	0	0	0	0	0	0	0	0	0
No Plate	17	30	21	21	0	0	0	0	0	0	0	0
Other (Violation)	0	0	0	5	0	0	0	0	0	0	0	0
Out of State Plate	2	2	2	0	0	0	0	0	0	0	0	0
Plate Damaged	0	0	0	0	0	0	0	0	0	0	0	0
Plate Obstructed	1	0	0	0	0	0	0	0	0	0	0	0
Rejected by PD-Other	0	1	0	1	0	0	0	0	0	0	0	0
Vehicle Match Failure	0	0	0	0	0	0	0	0	0	0	0	0
Total	45	58	63	53	0	0	0	0	0	0	0	0
Controllable Non-Issued Violations	Jan-18	Feb-18	Mar-18	Apr-18	May-18	Jun-18	Jul-18	Aug-18	Sep-18	Oct-18	Nov-18	Dec-18
Clarity of Driver	9	15	26	6	0	0	0	0	0	0	0	0
Clarity of Plate	1	0	0	0	0	0	0	0	0	0	0	0
Dark Interior	13	13	29	18	0	0	0	0	0	0	0	0
Data Error	1	0	0	0	0	0	0	0	0	0	0	0
Equipment Malfunction	0	0	0	0	0	0	0	0	0	0	0	0
Expired	0	0	0	0	0	0	0	0	0	0	0	0
Exposed	1	2	0	1	0	0	0	0	0	0	0	0
Framing of Car	0	0	0	0	0	0	0	0	0	0	0	0
Framing of Driver	0	0	0	0	0	0	0	0	0	0	0	0
Framing of Plate	0	0	0	0	0	0	0	0	0	0	0	0
Picture Bad	5	19	6	4	0	0	0	0	0	0	0	0
Total	30	49	61	29	0	0	0	0	0	0	0	0

#### **Approach Summary Report**

Loc 2111: NB Mission St. @ 15th St.

Events	Jan-18	Feb-18	Mar-18	Apr-18	May-18	Jun-18	Jul-18	Aug-18	Sep-18	Oct-18	Nov-18	Dec-18
Non-Violations	3	3	0	3	0	0	0	0	0	0	0	0
Violations	13	10	1	11	0	0	0	0	0	0	0	0
Total Events	16	13	1	14	0	0	0	0	0	0	0	0
Violations	Jan-18	Feb-18	Mar-18	Apr-18	May-18	Jun-18	Jul-18	Aug-18	Sep-18	Oct-18	Nov-18	Dec-18
Uncontrollable Non-Issued	4	3	0	8	0	0	0	0	0	0	0	0
Controllable Non-Issued	9	7	1	2	0	0	0	0	0	0	0	0
Citations	0	0	0	1	0	0	0	0	0	0	0	0
Daily Average Vehicle Passes	0	0	0	0	0	0	0	0	0	0	0	0
Average Violation Speed	0	0	0	0	0	0	0	0	0	0	0	0
Average Issued Speed	0	0	0	0	0	0	0	0	0	0	0	0
Average Violation Red Seconds	0.0	0.0	0.0	0.0	0.0	0.0	0.0	0.0	0.0	0.0	0.0	0.0
Average Issued Red Seconds	0.0	0.0	0.0	0.0	0.0	0.0	0.0	0.0	0.0	0.0	0.0	0.0
Calendar Days	31	28	31	30	31	30	31	31	30	31	30	31
Daily Citation Yield	0	0	0	0	0	0	0	0	0	0	0	0
Citiation / Violation Issuance Rate	0%	0%	0%	9%	0%	0%	0%	0%	0%	0%	0%	0%
Controllable Issuance Rate	0%	0%	0%	33%	0%	0%	0%	0%	0%	0%	0%	0%
Non - Violations	Jan-18	Feb-18	Mar-18	Apr-18	May-18	Jun-18	Jul-18	Aug-18	Sep-18	Oct-18	Nov-18	Dec-18
Emergency Vehicle	1	2	0	2	0	0	0	0	0	0	0	0
Funeral/Parade	0	0	0	0	0	0	0	0	0	0	0	0
No Violation Occurred	2	1	0	1	0	0	0	0	0	0	0	0
Officer Present	0	0	0	0	0	0	0	0	0	0	0	0
Other (Non-Violation)	0	0	0	0	0	0	0	0	0	0	0	0
Rear Axle Activation	0	0	0	0	0	0	0	0	0	0	0	0
Right Turn - No Violation	0	0	0	0	0	0	0	0	0	0	0	0
Total	3	3	0	3	0	0	0	0	0	0	0	0
Uncontrollable Non-Issued Violations	Jan-18	Feb-18	Mar-18	Apr-18	May-18	Jun-18	Jul-18	Aug-18	Sep-18	Oct-18	Nov-18	Dec-18
Age Mismatch	0	0	0	0	0	0	0	0	0	0	0	0
Car Obstructed	0	0	0	0	0	0	0	0	0	0	0	0
DMV No Hit	1	1	0	0	0	0	0	0	0	0	0	0
Driver Obstructed	0	0	0	0	0	0	0	0	0	0	0	0
Framing of Car: Uncontrollable	0	0	0	0	0	0	0	0	0	0	0	0
Gender Match Failure	U	_		0	0	0	0	0	0	0	0	0
Clare on Plate	Λ	0								0		
Glare on Plate	0	0	0	-			0	0	· ·	Λ		_
Glare on Windshield	0	0	0	2	0	0	0	0	0	0	0	0
Glare on Windshield Government Tag	0	0	0	2	0	0	0	0	0	0	0	0
Glare on Windshield Government Tag Illegible Plate	0 0	0 0	0 0	0 0	0 0 0	0 0 0	0	0	0	0	0 0	0 0 0
Glare on Windshield Government Tag Illegible Plate Multiple Vehicles	0 0 0 0	0 0 0 0	0 0 0 0	2 0 0 0	0 0 0 0	0 0 0	0 0 0	0 0 0	0 0 0	0 0	0 0 0 0	0 0 0 0
Glare on Windshield Government Tag Illegible Plate Multiple Vehicles No Plate	0 0 0 0 0 3	0 0 0 0 0	0 0 0 0	2 0 0 0	0 0 0 0	0 0 0 0	0 0 0	0 0 0 0	0 0 0 0	0 0 0 0	0 0	0 0 0
Glare on Windshield Government Tag Illegible Plate Multiple Vehicles No Plate Other (Violation)	0 0 0 0	0 0 0 0	0 0 0 0	2 0 0 0	0 0 0 0	0 0 0	0 0 0	0 0 0	0 0 0	0 0	0 0 0 0	0 0 0 0
Glare on Windshield Government Tag Illegible Plate Multiple Vehicles No Plate	0 0 0 0 0 3	0 0 0 0 0 2	0 0 0 0 0	2 0 0 0 1 5	0 0 0 0 0	0 0 0 0 0	0 0 0 0	0 0 0 0	0 0 0 0	0 0 0 0	0 0 0 0 0	0 0 0 0 0
Glare on Windshield Government Tag Illegible Plate Multiple Vehicles No Plate Other (Violation) Out of State Plate	0 0 0 0 0 3 0	0 0 0 0 0 2 0	0 0 0 0 0 0	2 0 0 0 1 5	0 0 0 0 0 0	0 0 0 0 0 0	0 0 0 0 0	0 0 0 0 0	0 0 0 0 0	0 0 0 0 0	0 0 0 0 0	0 0 0 0 0 0
Glare on Windshield Government Tag Illegible Plate Multiple Vehicles No Plate Other (Violation) Out of State Plate Plate Damaged	0 0 0 0 0 3 0 0	0 0 0 0 2 0 0	0 0 0 0 0 0	2 0 0 0 1 5 0	0 0 0 0 0 0 0	0 0 0 0 0 0 0	0 0 0 0 0 0	0 0 0 0 0 0	0 0 0 0 0 0	0 0 0 0 0 0	0 0 0 0 0 0 0	0 0 0 0 0 0
Glare on Windshield Government Tag Illegible Plate Multiple Vehicles No Plate Other (Violation) Out of State Plate Plate Damaged Plate Obstructed	0 0 0 0 3 0 0	0 0 0 0 2 0 0 0	0 0 0 0 0 0 0	2 0 0 0 1 5 0	0 0 0 0 0 0 0 0	0 0 0 0 0 0 0						
Glare on Windshield Government Tag Illegible Plate Multiple Vehicles No Plate Other (Violation) Out of State Plate Plate Damaged Plate Obstructed Rejected by PD-Other	0 0 0 0 3 0 0 0 0	0 0 0 0 2 0 0 0 0	0 0 0 0 0 0 0 0 0	2 0 0 0 1 5 0 0	0 0 0 0 0 0 0 0 0 0 0	0 0 0 0 0 0 0 0 0	0 0 0 0 0 0 0	0 0 0 0 0 0 0 0	0 0 0 0 0 0 0	0 0 0 0 0 0 0	0 0 0 0 0 0 0 0 0	0 0 0 0 0 0 0 0
Glare on Windshield Government Tag Illegible Plate Multiple Vehicles No Plate Other (Violation) Out of State Plate Plate Damaged Plate Obstructed Rejected by PD-Other Vehicle Match Failure Total Controllable Non-Issued Violations	0 0 0 0 3 0 0 0 0 0	0 0 0 0 2 0 0 0 0 0	0 0 0 0 0 0 0 0 0 0 0	2 0 0 0 1 5 0 0 0 0	0 0 0 0 0 0 0 0 0 0	0 0 0 0 0 0 0 0 0 0 0	0 0 0 0 0 0 0 0	0 0 0 0 0 0 0 0 0	0 0 0 0 0 0 0 0	0 0 0 0 0 0 0 0	0 0 0 0 0 0 0 0 0 0	0 0 0 0 0 0 0 0 0 0
Glare on Windshield Government Tag Illegible Plate Multiple Vehicles No Plate Other (Violation) Out of State Plate Plate Damaged Plate Obstructed Rejected by PD-Other Vehicle Match Failure Total Controllable Non-Issued Violations Clarity of Driver	0 0 0 0 3 0 0 0 0 0 0 0 4 Jan-18	0 0 0 0 2 0 0 0 0 0 0 0 0 3 Feb-18	0 0 0 0 0 0 0 0 0 0 0 0 0 0 0 0	2 0 0 0 1 5 0 0 0 0 0 0 8 Apr-18	0 0 0 0 0 0 0 0 0 0 0 0 0 0 0	0 0 0 0 0 0 0 0 0 0 0 0 0 0 0	0 0 0 0 0 0 0 0 0 0 0 0 0 0 0	0 0 0 0 0 0 0 0 0 0 0 0 0 0 0	0 0 0 0 0 0 0 0 0 0 0 0 0 0 0	0 0 0 0 0 0 0 0 0 0 0 0 0 0 0	0 0 0 0 0 0 0 0 0 0 0 0 0 0 0 0 0 0 0	0 0 0 0 0 0 0 0 0 0 0 0 0 0 0
Glare on Windshield Government Tag Illegible Plate Multiple Vehicles No Plate Other (Violation) Out of State Plate Plate Damaged Plate Obstructed Rejected by PD-Other Vehicle Match Failure Total Controllable Non-Issued Violations Clarity of Plate	0 0 0 0 3 0 0 0 0 0 0 0 4 Jan-18	0 0 0 0 2 0 0 0 0 0 0 0 3 Feb-18	0 0 0 0 0 0 0 0 0 0 0 0 0 0 0 0 0 0 0	2 0 0 0 1 5 0 0 0 0 0 0 8 Apr-18	0 0 0 0 0 0 0 0 0 0 0 0 0 0 0 0	0 0 0 0 0 0 0 0 0 0 0 0 0 0 0 0	0 0 0 0 0 0 0 0 0 0 0 0 0 0 0	0 0 0 0 0 0 0 0 0 0 0 0 0 0 0 0	0 0 0 0 0 0 0 0 0 0 0 0 0 0 0 0 0 0 0	0 0 0 0 0 0 0 0 0 0 0 0 0 0 0 0	0 0 0 0 0 0 0 0 0 0 0 0 0 0 0 0 0 0 0	0 0 0 0 0 0 0 0 0 0 0 0 0 0 0
Glare on Windshield Government Tag Illegible Plate Multiple Vehicles No Plate Other (Violation) Out of State Plate Plate Damaged Plate Obstructed Rejected by PD-Other Vehicle Match Failure Total Controllable Non-Issued Violations Clarity of Driver Clarity of Plate Dark Interior	0 0 0 0 3 0 0 0 0 0 0 0 4 Jan-18 2 0 5	0 0 0 0 2 0 0 0 0 0 0 0 3 Feb-18	0 0 0 0 0 0 0 0 0 0 0 0 0 0 0 0 0 0 0	2 0 0 0 1 5 0 0 0 0 0 0 8 Apr-18	0 0 0 0 0 0 0 0 0 0 0 0 0 0 0 0 0	0 0 0 0 0 0 0 0 0 0 0 0 0 0 0 0 0 0 0	0 0 0 0 0 0 0 0 0 0 0 0 0 0 0 0	0 0 0 0 0 0 0 0 0 0 0 0 0 0 0 0 0 0	0 0 0 0 0 0 0 0 0 0 0 0 0 0 0 0 0	0 0 0 0 0 0 0 0 0 0 0 0 0 0 0 0 0 0 0	0 0 0 0 0 0 0 0 0 0 0 0 0 0 0 0 0 0 0	0 0 0 0 0 0 0 0 0 0 0 0 0 0 0 0
Glare on Windshield Government Tag Illegible Plate Multiple Vehicles No Plate Other (Violation) Out of State Plate Plate Damaged Plate Obstructed Rejected by PD-Other Vehicle Match Failure Total Controllable Non-Issued Violations Clarity of Driver Clarity of Plate Dark Interior Data Error	0 0 0 0 3 0 0 0 0 0 0 0 4 Jan-18 2 0 5	0 0 0 0 2 0 0 0 0 0 0 0 0 3 Feb-18 1 0	0 0 0 0 0 0 0 0 0 0 0 0 0 0 0 0 0 0 0	2 0 0 0 1 5 0 0 0 0 0 0 8 Apr-18 1 0	0 0 0 0 0 0 0 0 0 0 0 0 0 0 0 0 0 0 0							
Glare on Windshield Government Tag Illegible Plate Multiple Vehicles No Plate Other (Violation) Out of State Plate Plate Damaged Plate Obstructed Rejected by PD-Other Vehicle Match Failure Total  Controllable Non-Issued Violations Clarity of Driver Clarity of Plate Dark Interior Data Error Equipment Malfunction	0 0 0 0 3 0 0 0 0 0 0 0 4 Jan-18 2 0 5	0 0 0 0 2 0 0 0 0 0 0 0 0 3 Feb-18 1 0 4	0 0 0 0 0 0 0 0 0 0 0 0 0 0 0 0 0 0 0	2 0 0 0 1 5 0 0 0 0 0 8 Apr-18 1 0 0	0 0 0 0 0 0 0 0 0 0 0 0 0 0 0 0 0 0 0							
Glare on Windshield Government Tag Illegible Plate Multiple Vehicles No Plate Other (Violation) Out of State Plate Plate Damaged Plate Obstructed Rejected by PD-Other Vehicle Match Failure Total Controllable Non-Issued Violations Clarity of Driver Clarity of Plate Dark Interior Data Error Equipment Malfunction Expired	0 0 0 0 3 0 0 0 0 0 0 0 4 Jan-18 2 0 5 0 0	0 0 0 0 2 0 0 0 0 0 0 0 0 0 3 Feb-18 1 0 4	0 0 0 0 0 0 0 0 0 0 0 0 0 0 0 0 0 0 0	2 0 0 0 1 5 0 0 0 0 0 0 8 Apr-18 1 0 0 0	0 0 0 0 0 0 0 0 0 0 0 0 0 0 0 0 0 0 0							
Glare on Windshield Government Tag Illegible Plate Multiple Vehicles No Plate Other (Violation) Out of State Plate Plate Damaged Plate Obstructed Rejected by PD-Other Vehicle Match Failure Total Controllable Non-Issued Violations Clarity of Driver Clarity of Plate Dark Interior Data Error Equipment Malfunction Expired Exposed	0 0 0 0 3 0 0 0 0 0 0 0 4 Jan-18 2 0 5 0 0	0 0 0 0 0 2 0 0 0 0 0 0 0 0 0 3 Feb-18 1 0 0 0 0	0 0 0 0 0 0 0 0 0 0 0 0 0 0 0 0 0 0 0	2 0 0 0 1 5 0 0 0 0 0 8 Apr-18 1 0 0 0	0 0 0 0 0 0 0 0 0 0 0 0 0 0 0 0 0 0 0							
Glare on Windshield Government Tag Illegible Plate Multiple Vehicles No Plate Other (Violation) Out of State Plate Plate Damaged Plate Obstructed Rejected by PD-Other Vehicle Match Failure Total  Controllable Non-Issued Violations Clarity of Driver Clarity of Plate Dark Interior Data Error Equipment Malfunction Expired Exposed Framing of Car	0 0 0 0 3 0 0 0 0 0 0 0 4 Jan-18 2 0 5 0 0	0 0 0 0 0 2 0 0 0 0 0 0 0 0 0 0 3 Feb-18 1 0 0 4 0 0	0 0 0 0 0 0 0 0 0 0 0 0 0 0 0 0 0 0 0	2 0 0 0 1 5 0 0 0 0 0 0 8 Apr-18 1 0 0 0 0	0 0 0 0 0 0 0 0 0 0 0 0 0 0 0 0 0 0 0							
Glare on Windshield Government Tag Illegible Plate Multiple Vehicles No Plate Other (Violation) Out of State Plate Plate Damaged Plate Obstructed Rejected by PD-Other Vehicle Match Failure Total  Controllable Non-Issued Violations Clarity of Driver Clarity of Plate Dark Interior Data Error Equipment Malfunction Expired Exposed Framing of Car Framing of Driver	0 0 0 0 3 0 0 0 0 0 0 0 0 0 4 Jan-18 2 0 0 0 0 0 0 0 0 0 0 0 0 0 0 0 0 0 0	0 0 0 0 0 2 0 0 0 0 0 0 0 0 0 0 0 0 0 0	0 0 0 0 0 0 0 0 0 0 0 0 0 0 0 0 0 0 0	2 0 0 0 1 5 0 0 0 0 0 8 Apr-18 1 0 0 0 0 0 0 0 0 0 0 0 0 0 0 0 0 0 0	0 0 0 0 0 0 0 0 0 0 0 0 0 0 0 0 0 0 0							
Glare on Windshield Government Tag Illegible Plate Multiple Vehicles No Plate Other (Violation) Out of State Plate Plate Damaged Plate Obstructed Rejected by PD-Other Vehicle Match Failure Total  Controllable Non-Issued Violations Clarity of Driver Clarity of Plate Dark Interior Data Error Equipment Malfunction Expired Exposed Framing of Car Framing of Plate	0 0 0 0 0 3 0 0 0 0 0 0 0 0 0 4 Jan-18 2 0 0 0 0 0 0 0 0 0 0 0 0 0 0 0 0 0 0	0 0 0 0 0 2 0 0 0 0 0 0 0 0 0 0 0 0 0 0	0 0 0 0 0 0 0 0 0 0 0 0 0 0 0 0 0 0 0	2 0 0 0 1 5 0 0 0 0 0 0 8 Apr-18 1 0 0 0 0 0 0 0 0 0 0 0 0 0 0 0 0 0 0	0 0 0 0 0 0 0 0 0 0 0 0 0 0 0 0 0 0 0							
Glare on Windshield Government Tag Illegible Plate Multiple Vehicles No Plate Other (Violation) Out of State Plate Plate Damaged Plate Obstructed Rejected by PD-Other Vehicle Match Failure Total  Controllable Non-Issued Violations Clarity of Driver Clarity of Plate Dark Interior Data Error Equipment Malfunction Expired Exposed Framing of Car Framing of Driver	0 0 0 0 3 0 0 0 0 0 0 0 0 0 4 Jan-18 2 0 0 0 0 0 0 0 0 0 0 0 0 0 0 0 0 0 0	0 0 0 0 0 2 0 0 0 0 0 0 0 0 0 0 0 0 0 0	0 0 0 0 0 0 0 0 0 0 0 0 0 0 0 0 0 0 0	2 0 0 0 1 5 0 0 0 0 0 8 Apr-18 1 0 0 0 0 0 0 0 0 0 0 0 0 0 0 0 0 0 0	0 0 0 0 0 0 0 0 0 0 0 0 0 0 0 0 0 0 0							

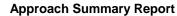
xerox 🔊



Loc 2112: SB Mission St. @ 15th St.



Events	Jan-18	Feb-18	Mar-18	Apr-18	May-18	Jun-18	Jul-18	Aug-18	Sep-18	Oct-18	Nov-18	Dec-18
Non-Violations	0	0	0	0	Ő	0	0	0	0	0	0	0
Violations	0	0	0	0	0	0	0	0	0	0	0	0
Total Events	0	0	0	0	0	0	0	0	0	0	0	0
Violations	Jan-18	Feb-18	Mar-18	Apr-18	May-18	Jun-18	Jul-18	Aug-18	Sep-18	Oct-18	Nov-18	Dec-18
Uncontrollable Non-Issued	0	0	0	0	Ó	0	0	0	0	0	0	0
Controllable Non-Issued	0	0	0	0	0	0	0	0	0	0	0	0
Citations	0	0	0	0	0	0	0	0	0	0	0	0
Daily Average Vehicle Passes	0	0	0	0	0	0	0	0	0	0	0	0
Average Violation Speed	0	0	0	0	0	0	0	0	0	0	0	0
Average Violation Speed  Average Issued Speed	0	0	0	0	0	0	0	0	0	0	0	0
Average Violation Red Seconds	0.0	0.0	0.0	0.0	0.0	0.0	0.0	0.0	0.0	0.0	0.0	0.0
Average Issued Red Seconds	0.0	0.0	0.0	0.0	0.0	0.0	0.0	0.0	0.0	0.0	0.0	0.0
Calendar Days Daily Citation Yield	31 0	28 0	31 0	30 0	31 0	30 0	31 0	31 0	30 0	31 0	30	31 0
Citiation / Violation Issuance Rate	0%	0%	0%	0%	0%	0%	0%	0%	0%	0%	0%	0%
								0%				
Controllable Issuance Rate  Non - Violations	0% Jan-18	0% Feb-18	0% Mar-18	0% Apr-18	0% May-18	0% Jun-18	0% Jul-18	0% Aug-18	0% Sep-18	0% Oct-18	0% Nov-18	0% Dec-18
Emergency Vehicle	0 0	0	0 0	Apr-16	0	0 0	Jul-10 0	Aug-16	0 0	0	0	0
Funeral/Parade	0	0	0	0	0	0	0	0	0	0	0	0
No Violation Occurred	0	0	0	0	0	0	0	0	0	0	0	0
Officer Present	0	0	0	0	0	0	0	0	0	0	0	0
Other (Non-Violation)	0	0	0	0	0	0	0	0	0	0	0	0
Rear Axle Activation	0	0	0	0	0	0	0	0	0	0	0	0
Right Turn - No Violation	0	0	0	0	0	0	0	0	0	0	0	0
Total	0	0	0	0	0	0	0	0	0	0	0	0
Uncontrollable Non-Issued Violations	Jan-18	Feb-18	Mar-18	Apr-18	May-18	Jun-18	Jul-18	Aug-18	Sep-18	Oct-18	Nov-18	Dec-18
Age Mismatch	0	0	0	0	Ő	0	0	0	0	0	0	0
Car Obstructed	0	0	0	0	0	0	0	0	0	0	0	0
DMV No Hit	0	0	0	0	0	0	0	0	0	0	0	0
Driver Obstructed	0	0	0	0	0	0	0	0	0	0	0	0
Framing of Car: Uncontrollable	0	0	0	0	0	0	0	0	0	0	0	0
Gender Match Failure	0	0	0	0	0	0	0	0	0	0	0	0
Glare on Plate	0	0	0	0	0	0	0	0	0	0	0	0
Glare on Windshield	0	0	0	0	0	0	0	0	0	0	0	0
Government Tag	0	0	0	0	0	0	0	0	0	0	0	0
Illegible Plate	0	0	0	0	0	0	0	0	0	0	0	0
Multiple Vehicles	0	0	0	0	0	0	0	0	0	0	0	0
No Plate	0	0	0	0	0	0	0	0	0	0	0	0
Other (Violation)	0	0	0	0	0	0	0	0	0	0	0	0
Out of State Plate	0	0	0	0	0	0	0	0	0	0	0	0
Plate Damaged	0	0	0	0	0	0	0	0	0	0	0	0
Plate Obstructed	0	0	0	0	0	0	0	0	0	0	0	0
Rejected by PD-Other	0	0	0	0	0	0	0	0	0	0	0	0
Vehicle Match Failure Total	0 <b>0</b>	0 <b>0</b>	0 <b>0</b>	0 <b>0</b>	0	0 <b>0</b>	0 <b>0</b>	0 <b>0</b>	0 <b>0</b>	0 <b>0</b>	0	0 <b>0</b>
Controllable Non-Issued Violations	Jan-18	Feb-18	Mar-18	Apr-18	May-18	Jun-18	Jul-18	Aug-18	Sep-18	Oct-18	Nov-18	Dec-18
Clarity of Driver	0 0	0	0	Apr-16	0 Niay-10	0 0	Jul-16 0	Aug-16	0 0	0	0	0
Clarity of Driver  Clarity of Plate	0	0	0	0	0	0	0	0	0	0	0	0
Dark Interior	0	0	0	0	0	0	0	0	0	0	0	0
Data Error	0	0	0	0	0	0	0	0	0	0	0	0
Equipment Malfunction	0	0	0	0	0	0	0	0	0	0	0	0
Expired	0	0	0	0	0	0	0	0	0	0	0	0
Exposed	0	0	0	0	0	0	0	0	0	0	0	0
Framing of Car	0	0	0	0	0	0	0	0	0	0	0	0
Framing of Driver	0	0	0	0	0	0	0	0	0	0	0	0
Framing of Plate	0	0	0	0	0	0	0	0	0	0	0	0
Picture Bad	0	0	0	0	0	0	0	0	0	0	0	0
Total	0	0	0	0	0	0	0	0	0	0	0	0
		_										



Nov-18

Dec-18

Loc 2122: SB Polk St. @ Hayes St. Oct-18



Apr-18

May-18

O

Jun-18

n

Jul-18

n

Aug-18

n

Sep-18

**Approach Summary Report** 

Nov-18 Dec-18

Loc 2124: WB Hayes St. @ Polk St.



Jan-18

Feb-18

Mar-18

Apr-18

May-18

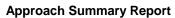
Jun-18

Jul-18

Aug-18

Sep-18

Montations	Al Art of	041110	1 00 10	0	7101 10	may 10	0011 10	001 10	7 tug 10	000 10	000 10	1107 10	0
Total Events	Non-Violations	0	0	0	0	0	0	0	0	0	0	0	0
Valations					-		-		_				
Incontrollable Non-Installed		0	0	0	0	0	0	_	0	0		0	0
Controllable Non-Issued	Violations	Jan-18	Feb-18	Mar-18	Apr-18	May-18	Jun-18	Jul-18	Aug-18	Sep-18	Oct-18	Nov-18	Dec-18
Districtions	Uncontrollable Non-Issued	0	0	0	0	0	0	0	0	0	0	0	0
Daily Average Vehicle Passes	Controllable Non-Issued	0	0	0		0	0	0	0	0	0	0	0
Average   Swed   Speed   0   0   0   0   0   0   0   0   0	Citations	0	0	0	0	0	0	0	0	0	0	0	0
Average   Swed   Speed   0   0   0   0   0   0   0   0   0	Daily Average Vehicle Passes	n	n	n	n	0	n	n	0	n	0	0	0
Average Newland need Seconds	, ,												
Average   Vollation Red Seconds							-		_				
Average Issued Red Seconds	·												
Calendar Days													
Daily Citation Nield  0 0 0 0 0 0 0 0 0 0 0 0 0 0 0 0 0 0 0	Average issued Red Seconds	0.0	0.0	0.0	0.0	0.0	0.0	0.0	0.0	0.0	0.0	0.0	0.0
Ditation / Violation Issuance Rate	Calendar Days	31	28	31	30	31	30	31	31	30	31	30	31
Controllable Issuance Rate	Daily Citation Yield						0			0		-	
Nan-Violators	Citiation / Violation Issuance Rate	0%	0%	0%	0%	0%	0%	0%	0%	0%	0%	0%	0%
Emergency Vehicle	Controllable Issuance Rate	0%	0%	0%	0%	0%	0%	0%	0%	0%	0%	0%	0%
Funeral Parade	Non - Violations	Jan-18	Feb-18	Mar-18	Apr-18	May-18	Jun-18	Jul-18	Aug-18	Sep-18	Oct-18	Nov-18	Dec-18
No Violation Occurred  0 0 0 0 0 0 0 0 0 0 0 0 0 0 0 0 0 0 0	Emergency Vehicle	0	0	0	0	0	0	0	0	0	0	0	0
Office   Present   O	Funeral/Parade	0	0	0	0	0	0	0	0	0	0	0	0
Define   Non-Violation   0	No Violation Occurred	0	0	0	0	0	0	0	0	0	0	0	0
Rear Axle Activation	Officer Present	0	0	0	0	0	0	0	0	0	0	0	0
Rear Ake Activation	Other (Non-Violation)	0	0	0	0	0	0	0	0	0	0	0	0
	Rear Axle Activation	0	0	0	0	0	0	0	0	0	0	0	0
Uncontrollable Non-Issued Violations   Jan-18   Feb-18   Mar-18   Apr-18   Jun-18   Jun-18   Jun-18   Jun-18   Aug-18   Sep-18   Oct-18   Nov-18   Dec-18   Geg Mismatch   O	Right Turn - No Violation	0	0	0	0	0	0	0	0	0	0	0	0
Uncontrollable Non-Issued Violations   Jan-18   Feb-18   Mar-18   Agr-18   Jun-18   Jun-18   Jun-18   Aug-18   Sep-18   Oct-18   Nov-18   Dec-18   Nov-18	Total	0	0	0	0	0	0	0	0	0	0	0	0
Age Mismatch 0 0 0 0 0 0 0 0 0 0 0 0 0 0 0 0 0 0 0		Jan-18	Feb-18	Mar-18	Apr-18	May-18	Jun-18	Jul-18	Aug-18	Sep-18	Oct-18	Nov-18	Dec-18
Car Obstructed													
DMV No Hit	~												
Driver Obstructed													
Framing of Car: Uncontrollable									_				
Gender Match Failure							-	-	_				
Glare on Plate	v												
Calare on Windshield					-				_			_	-
Controllable Non-Issued Violations   Jan-18   Feb-18   Mar-18   Apr-18   Mar-18   Apr-18   Mar-18   Apr-18   Aug-18   Sep-18   Oct-18   Nov-18   Dec-18   Carity of Pixer   Oct-10					-		-		_				
Illegible Plate													
Multiple Vehicles 0 0 0 0 0 0 0 0 0 0 0 0 0 0 0 0 0 0 0	v								_				
No Plate	<u> </u>						-		_			_	
Description	· · · · · · · · · · · · · · · · · · ·							-					
Dut of State Plate													-
Plate Damaged	,	_			-		-	_	_			_	-
Plate Obstructed									_				
Rejected by PD-Other 0 0 0 0 0 0 0 0 0 0 0 0 0 0 0 0 0 0 0													
Vehicle Match Failure         0							-	-	_				
Controllable Non-Issued Violations   Jan-18   Feb-18   Mar-18   Apr-18   May-18   Jun-18   Jul-18   Aug-18   Sep-18   Oct-18   Nov-18   Dec-18											1		
Controllable Non-Issued Violations         Jan-18         Feb-18         Mar-18         Apr-18         May-18         Jul-18         Aug-18         Sep-18         Oct-18         Nov-18         Dec-18           Clarity of Driver         0								-					_
Clarity of Driver         0				_	-		-			-			_
Clarity of Plate         0											1		
Dark Interior         0         <											-		
Data Error         0	,												
Equipment Malfunction         0													
Expired 0 0 0 0 0 0 0 0 0 0 0 0 0 0 0 0 0 0 0									_				
Exposed         0 </td <td>• •</td> <td></td>	• •												
Framing of Car         0													
Framing of Driver         0													
Framing of Plate 0 0 0 0 0 0 0 0 0 0 0 0 0 0 0 0 0 0 0	v												
Picture Bad 0 0 0 0 0 0 0 0 0 0 0													
Total   0   0   0   0   0   0   0   0   0											-		
	Total	0	0	0	0	0	0	0	0	0	0	0	0



Loc 2131: NB 5th St. @ Mission St.

Events	Jan-18	Feb-18	Mar-18	Apr-18	May-18	Jun-18	Jul-18	Aug-18	Sep-18	Oct-18	Nov-18	Dec-18
Non-Violations	11	6	0	0	0	0	0	0	0	0	0	0
Violations	8	7	0	0	0	0	0	0	0	0	0	0
Total Events	19	0	0	0	0	0	0	0	0	0	0	0
Violations	Jan-18	Feb-18	Mar-18	Apr-18	May-18	Jun-18	Jul-18	Aug-18	Sep-18	Oct-18	Nov-18	Dec-18
Uncontrollable Non-Issued	7	6	0	0	0	0	0	0	0	0	0	0
Controllable Non-Issued	11	1	0	0	0	0	0	0	0	0	0	0
Citations	1	0	0	0	0	0	0	0	0	0	0	0
Daily Average Vehicle Passes	0	0	0	0	0	0	0	0	0	0	0	0
Average Violation Speed	0	0	0	0	0	0	0	0	0	0	0	0
Average Issued Speed	0	0	0	0	0	0	0	0	0	0	0	0
Average Violation Red Seconds	0.0	0.0	0.0	0.0	0.0	0.0	0.0	0.0	0.0	0.0	0.0	0.0
Average Issued Red Seconds	0.0	0.0	0.0	0.0	0.0	0.0	0.0	0.0	0.0	0.0	0.0	0.0
Calendar Days	31	28	31	30	31	30	31	31	30	31	30	31
Daily Citation Yield	0	0	0	0	0	0	0	0	0	0	0	0
Citiation / Violation Issuance Rate	13%	0%	0%	0%	0%	0%	0%	0%	0%	0%	0%	0%
Controllable Issuance Rate	8%	0%	0%	0%	0%	0%	0%	0%	0%	0%	0%	0%
Non - Violations	Jan-18	Feb-18	Mar-18	Apr-18	May-18	Jun-18	Jul-18	Aug-18	Sep-18	Oct-18	Nov-18	Dec-18
Emergency Vehicle	9	4	0	0	0	0	0	0	0	0	0	0
Funeral/Parade	0	0	0	0	0	0	0	0	0	0	0	0
No Violation Occurred	2	2	0	0	0	0	0	0	0	0	0	0
Officer Present	0	0	0	0	0	0	0	0	0	0	0	0
Other (Non-Violation)	0	0	0	0	0	0	0	0	0	0	0	0
Rear Axle Activation	0	0	0	0	0	0	0	0	0	0	0	0
Right Turn - No Violation	0	0	0				0	0	0	0	0	0
TRICHE FORE - INC. VIOLATION	1 ()			()	()	()						
<u> </u>	11	6	0	0 <b>0</b>	0 <b>0</b>	0 <b>0</b>	0	0	0	0	0	0
Total  Uncontrollable Non-Issued Violations							-					-
Total	11	6	0	0	0	0	0	0	0	0	0	0
Total Uncontrollable Non-Issued Violations	<b>11</b> Jan-18	<b>6</b> Feb-18	<b>0</b> Mar-18	<b>0</b> Apr-18	<b>0</b> May-18	<b>0</b> Jun-18	<b>0</b> Jul-18	<b>0</b> Aug-18	<b>0</b> Sep-18	<b>0</b> Oct-18	<b>0</b> Nov-18	<b>0</b> Dec-18
Total Uncontrollable Non-Issued Violations Age Mismatch	<b>11</b> Jan-18 0	<b>6</b> Feb-18 0	<b>0</b> Mar-18	<b>O</b> Apr-18 0	<b>0</b> May-18 0	<b>0</b> Jun-18 0	<b>0</b> Jul-18  0	<b>0</b> Aug-18 0	<b>0</b> Sep-18 0	0 Oct-18 0	<b>0</b> Nov-18 0	<b>0</b> Dec-18 0
Total Uncontrollable Non-Issued Violations Age Mismatch Car Obstructed	11 Jan-18 0 0	6 Feb-18 0 0	0 Mar-18 0 0	<b>O</b> Apr-18 0 0	0 May-18 0 0	<b>0</b> Jun-18 0 0	<b>0</b> Jul-18  0  0	0 Aug-18 0 0	0 Sep-18 0 0	0 Oct-18 0 0	0 Nov-18 0 0	0 Dec-18 0
Total Uncontrollable Non-Issued Violations Age Mismatch Car Obstructed DMV No Hit	11 Jan-18 0 0 0	6 Feb-18 0 0	0 Mar-18 0 0	0 Apr-18 0 0	0 May-18 0 0	0 Jun-18 0 0	0 Jul-18 0 0	0 Aug-18 0 0	0 Sep-18 0 0	0 Oct-18 0 0	0 Nov-18 0 0	0 Dec-18 0 0
Total Uncontrollable Non-Issued Violations Age Mismatch Car Obstructed DMV No Hit Driver Obstructed Framing of Car: Uncontrollable Gender Match Failure	11 Jan-18 0 0 0	6 Feb-18 0 0 1	0 Mar-18 0 0 0 0 0	0 Apr-18 0 0 0	0 May-18 0 0 0	0 Jun-18 0 0 0 0 0	0 Jul-18 0 0 0 0 0	0 Aug-18 0 0 0 0 0 0	0 Sep-18 0 0 0 0 0	0 Oct-18 0 0 0	0 Nov-18 0 0 0	0 Dec-18 0 0 0
Total Uncontrollable Non-Issued Violations Age Mismatch Car Obstructed DMV No Hit Driver Obstructed Framing of Car: Uncontrollable	11 Jan-18 0 0 0 0 0 0 0	6 Feb-18 0 0 1 0 0 0 0 0	0 Mar-18 0 0 0 0 0 0 0	0 Apr-18 0 0 0 0 0 0	0 May-18 0 0 0 0 0 0	0 Jun-18 0 0 0 0 0 0	0 Jul-18 0 0 0 0 0	0 Aug-18 0 0 0 0 0 0 0	0 Sep-18 0 0 0 0 0 0 0	0 Oct-18 0 0 0 0 0 0	0 Nov-18 0 0 0 0 0 0 0	Dec-18 0 0 0 0 0 0 0 0 0 0 0
Total Uncontrollable Non-Issued Violations Age Mismatch Car Obstructed DMV No Hit Driver Obstructed Framing of Car: Uncontrollable Gender Match Failure	11 Jan-18 0 0 0 0 0	6 Feb-18 0 0 1 0 0 0	0 Mar-18 0 0 0 0 0	0 Apr-18 0 0 0 0 0 0	0 May-18 0 0 0 0 0 0	0 Jun-18 0 0 0 0 0	0 Jul-18 0 0 0 0 0	0 Aug-18 0 0 0 0 0 0	0 Sep-18 0 0 0 0 0	0 Oct-18 0 0 0 0 0 0	0 Nov-18 0 0 0 0 0 0	0 Dec-18 0 0 0 0 0 0
Total Uncontrollable Non-Issued Violations Age Mismatch Car Obstructed DMV No Hit Driver Obstructed Framing of Car: Uncontrollable Gender Match Failure Glare on Plate	11 Jan-18 0 0 0 0 0 0 0	6 Feb-18 0 0 1 0 0 0 0 0	0 Mar-18 0 0 0 0 0 0 0	0 Apr-18 0 0 0 0 0 0	0 May-18 0 0 0 0 0 0	0 Jun-18 0 0 0 0 0 0	0 Jul-18 0 0 0 0 0	0 Aug-18 0 0 0 0 0 0 0	0 Sep-18 0 0 0 0 0 0 0	0 Oct-18 0 0 0 0 0 0	0 Nov-18 0 0 0 0 0 0 0	Dec-18 0 0 0 0 0 0 0 0 0 0 0
Total Uncontrollable Non-Issued Violations Age Mismatch Car Obstructed DMV No Hit Driver Obstructed Framing of Car: Uncontrollable Gender Match Failure Glare on Plate Glare on Windshield Government Tag Illegible Plate	11 Jan-18 0 0 0 0 0 0 0 0 0 4 0	6 Feb-18 0 0 1 0 0 0 0 0 0 0	0 Mar-18 0 0 0 0 0 0 0 0 0 0 0	0 Apr-18 0 0 0 0 0 0 0 0 0 0	0 May-18 0 0 0 0 0 0 0 0 0 0	0 Jun-18 0 0 0 0 0 0 0 0 0 0	0 Jul-18 0 0 0 0 0 0 0 0 0	0 Aug-18 0 0 0 0 0 0 0 0 0 0	0 Sep-18 0 0 0 0 0 0 0 0 0 0 0	0 Oct-18 0 0 0 0 0 0 0 0 0 0	0 Nov-18 0 0 0 0 0 0 0 0 0 0	0 Dec-18 0 0 0 0 0 0 0 0 0 0 0
Total Uncontrollable Non-Issued Violations Age Mismatch Car Obstructed DMV No Hit Driver Obstructed Framing of Car: Uncontrollable Gender Match Failure Glare on Plate Glare on Windshield Government Tag Illegible Plate Multiple Vehicles	11 Jan-18 0 0 0 0 0 0 0 0 0 4 0 0	6 Feb-18 0 0 1 0 0 0 0 0 0 0 0	0 Mar-18 0 0 0 0 0 0 0 0 0 0 0 0	0 Apr-18 0 0 0 0 0 0 0 0 0 0 0 0	0 May-18 0 0 0 0 0 0 0 0 0 0 0 0	0 Jun-18 0 0 0 0 0 0 0 0 0 0 0	0 Jul-18 0 0 0 0 0 0 0 0 0 0 0	0 Aug-18 0 0 0 0 0 0 0 0 0 0 0 0	0 Sep-18 0 0 0 0 0 0 0 0 0 0 0 0	0 Oct-18 0 0 0 0 0 0 0 0 0 0 0 0	0 Nov-18 0 0 0 0 0 0 0 0 0 0 0 0 0	0 Dec-18 0 0 0 0 0 0 0 0 0 0 0 0
Total Uncontrollable Non-Issued Violations Age Mismatch Car Obstructed DMV No Hit Driver Obstructed Framing of Car: Uncontrollable Gender Match Failure Glare on Plate Glare on Windshield Government Tag Illegible Plate Multiple Vehicles No Plate	11 Jan-18 0 0 0 0 0 0 0 0 0 0 0 0 0	6 Feb-18 0 0 1 0 0 0 0 0 0 0 0 0	0 Mar-18 0 0 0 0 0 0 0 0 0 0 0 0	0 Apr-18 0 0 0 0 0 0 0 0 0 0 0	0 May-18 0 0 0 0 0 0 0 0 0 0 0 0	0 Jun-18 0 0 0 0 0 0 0 0 0 0 0	0 Jul-18 0 0 0 0 0 0 0 0 0 0 0	0 Aug-18 0 0 0 0 0 0 0 0 0 0 0 0	0 Sep-18 0 0 0 0 0 0 0 0 0 0 0 0	0 Oct-18 0 0 0 0 0 0 0 0 0 0 0 0	0 Nov-18 0 0 0 0 0 0 0 0 0 0 0 0	0 Dec-18 0 0 0 0 0 0 0 0 0 0 0 0 0
Total Uncontrollable Non-Issued Violations Age Mismatch Car Obstructed DMV No Hit Driver Obstructed Framing of Car: Uncontrollable Gender Match Failure Glare on Plate Glare on Windshield Government Tag Illegible Plate Multiple Vehicles No Plate Other (Violation)	11 Jan-18 0 0 0 0 0 0 0 0 0 4 0 0 0 0 0 0 0 0 0 0 0 0 0	6 Feb-18 0 0 1 0 0 0 0 0 0 0 0 0 0 0	0 Mar-18 0 0 0 0 0 0 0 0 0 0 0 0	0 Apr-18 0 0 0 0 0 0 0 0 0 0 0 0	0 May-18 0 0 0 0 0 0 0 0 0 0 0 0	0 Jun-18 0 0 0 0 0 0 0 0 0 0 0 0	0 Jul-18 0 0 0 0 0 0 0 0 0 0 0 0 0	0 Aug-18 0 0 0 0 0 0 0 0 0 0 0 0 0	0 Sep-18 0 0 0 0 0 0 0 0 0 0 0 0 0	0 Oct-18 0 0 0 0 0 0 0 0 0 0 0 0 0	0 Nov-18 0 0 0 0 0 0 0 0 0 0 0 0 0	0 Dec-18 0 0 0 0 0 0 0 0 0 0 0 0 0 0 0
Total Uncontrollable Non-Issued Violations Age Mismatch Car Obstructed DMV No Hit Driver Obstructed Framing of Car: Uncontrollable Gender Match Failure Glare on Plate Glare on Windshield Government Tag Illegible Plate Multiple Vehicles No Plate Other (Violation) Out of State Plate	11 Jan-18 0 0 0 0 0 0 0 0 0 0 0 0 0	6 Feb-18 0 0 1 0 0 0 0 0 0 0 0 0 0 0 0 0	0 Mar-18 0 0 0 0 0 0 0 0 0 0 0 0 0	O Apr-18 O O O O O O O O O O O O O O O O O O O	0 May-18 0 0 0 0 0 0 0 0 0 0 0 0 0 0	0 Jun-18 0 0 0 0 0 0 0 0 0 0 0 0 0	0 Jul-18 0 0 0 0 0 0 0 0 0 0 0 0 0	0 Aug-18 0 0 0 0 0 0 0 0 0 0 0 0 0 0 0	0 Sep-18 0 0 0 0 0 0 0 0 0 0 0 0 0 0	0 Oct-18 0 0 0 0 0 0 0 0 0 0 0 0 0 0	0 Nov-18 0 0 0 0 0 0 0 0 0 0 0 0 0	0 Dec-18 0 0 0 0 0 0 0 0 0 0 0 0 0 0 0 0 0 0 0
Total Uncontrollable Non-Issued Violations Age Mismatch Car Obstructed DMV No Hit Driver Obstructed Framing of Car: Uncontrollable Gender Match Failure Glare on Plate Glare on Windshield Government Tag Illegible Plate Multiple Vehicles No Plate Other (Violation) Out of State Plate Plate Damaged	11 Jan-18 0 0 0 0 0 0 0 0 0 0 0 0 0	6 Feb-18 0 0 1 0 0 0 0 0 0 0 0 0 0 0 0 0 0 0 0	0 Mar-18 0 0 0 0 0 0 0 0 0 0 0 0 0 0 0 0 0 0 0	O Apr-18 O O O O O O O O O O O O O O O O O O O	0 May-18 0 0 0 0 0 0 0 0 0 0 0 0 0 0 0 0	0 Jun-18 0 0 0 0 0 0 0 0 0 0 0 0 0 0 0	0 Jul-18 0 0 0 0 0 0 0 0 0 0 0 0 0	0 Aug-18 0 0 0 0 0 0 0 0 0 0 0 0 0 0 0 0 0 0 0	0 Sep-18 0 0 0 0 0 0 0 0 0 0 0 0 0 0 0 0 0 0 0	0 Oct-18 0 0 0 0 0 0 0 0 0 0 0 0 0 0 0 0 0 0 0	0 Nov-18 0 0 0 0 0 0 0 0 0 0 0 0 0	0 Dec-18 0 0 0 0 0 0 0 0 0 0 0 0 0 0 0 0 0 0 0
Total Uncontrollable Non-Issued Violations Age Mismatch Car Obstructed DMV No Hit Driver Obstructed Framing of Car: Uncontrollable Gender Match Failure Glare on Plate Glare on Windshield Government Tag Illegible Plate Multiple Vehicles No Plate Other (Violation) Out of State Plate Plate Damaged Plate Obstructed	11 Jan-18 0 0 0 0 0 0 0 0 0 4 0 0 0 0 0 0 0 0 0 0 0 0 0	6 Feb-18 0 0 1 0 0 0 0 0 0 0 0 0 0 0 0 0 0 0 0	0 Mar-18 0 0 0 0 0 0 0 0 0 0 0 0 0	0 Apr-18 0 0 0 0 0 0 0 0 0 0 0 0 0 0 0 0 0 0 0	0 May-18 0 0 0 0 0 0 0 0 0 0 0 0 0 0 0 0 0 0 0	0 Jun-18 0 0 0 0 0 0 0 0 0 0 0 0 0	0 Jul-18 0 0 0 0 0 0 0 0 0 0 0 0 0	0 Aug-18 0 0 0 0 0 0 0 0 0 0 0 0 0 0 0 0 0 0 0	0 Sep-18 0 0 0 0 0 0 0 0 0 0 0 0 0 0 0 0 0 0 0	0 Oct-18 0 0 0 0 0 0 0 0 0 0 0 0 0 0 0 0 0 0 0	0 Nov-18 0 0 0 0 0 0 0 0 0 0 0 0 0	0 Dec-18 0 0 0 0 0 0 0 0 0 0 0 0 0 0 0 0 0 0 0
Total Uncontrollable Non-Issued Violations Age Mismatch Car Obstructed DMV No Hit Driver Obstructed Framing of Car: Uncontrollable Gender Match Failure Glare on Plate Glare on Windshield Government Tag Illegible Plate Multiple Vehicles No Plate Other (Violation) Out of State Plate Plate Damaged Plate Obstructed Rejected by PD-Other	11 Jan-18 0 0 0 0 0 0 0 0 0 0 0 0 0	6 Feb-18 0 0 1 0 0 0 0 0 0 0 0 0 0 0 0 0 0 0 0	0 Mar-18 0 0 0 0 0 0 0 0 0 0 0 0 0 0 0 0 0 0 0	0 Apr-18 0 0 0 0 0 0 0 0 0 0 0 0 0 0 0 0 0 0 0	0 May-18 0 0 0 0 0 0 0 0 0 0 0 0 0 0 0 0 0 0 0	0 Jun-18 0 0 0 0 0 0 0 0 0 0 0 0 0 0 0 0 0 0 0	0 Jul-18 0 0 0 0 0 0 0 0 0 0 0 0 0	0 Aug-18 0 0 0 0 0 0 0 0 0 0 0 0 0 0 0 0 0 0 0	0 Sep-18 0 0 0 0 0 0 0 0 0 0 0 0 0 0 0 0 0 0 0	0 Oct-18 0 0 0 0 0 0 0 0 0 0 0 0 0 0 0 0 0 0 0	0 Nov-18 0 0 0 0 0 0 0 0 0 0 0 0 0	0 Dec-18 0 0 0 0 0 0 0 0 0 0 0 0 0 0 0 0 0 0 0
Total Uncontrollable Non-Issued Violations Age Mismatch Car Obstructed DMV No Hit Driver Obstructed Framing of Car: Uncontrollable Gender Match Failure Glare on Plate Glare on Windshield Government Tag Illegible Plate Multiple Vehicles No Plate Other (Violation) Out of State Plate Plate Damaged Plate Obstructed Rejected by PD-Other Vehicle Match Failure	11 Jan-18 0 0 0 0 0 0 0 0 0 0 0 0 0	6 Feb-18 0 0 1 0 0 0 0 0 0 0 0 0 0 0 0 0 0 0 0	0 Mar-18 0 0 0 0 0 0 0 0 0 0 0 0 0 0 0 0 0 0 0	0 Apr-18 0 0 0 0 0 0 0 0 0 0 0 0 0 0 0 0 0 0 0	0 May-18 0 0 0 0 0 0 0 0 0 0 0 0 0	0 Jun-18 0 0 0 0 0 0 0 0 0 0 0 0 0	0 Jul-18 0 0 0 0 0 0 0 0 0 0 0 0 0	0 Aug-18 0 0 0 0 0 0 0 0 0 0 0 0 0 0 0 0 0 0 0	0 Sep-18 0 0 0 0 0 0 0 0 0 0 0 0 0 0 0 0 0 0 0	0 Oct-18 0 0 0 0 0 0 0 0 0 0 0 0 0 0 0 0 0 0 0	0 Nov-18 0 0 0 0 0 0 0 0 0 0 0 0 0	0 Dec-18 0 0 0 0 0 0 0 0 0 0 0 0 0 0 0 0 0 0 0
Total Uncontrollable Non-Issued Violations Age Mismatch Car Obstructed DMV No Hit Driver Obstructed Framing of Car: Uncontrollable Gender Match Failure Glare on Plate Glare on Windshield Government Tag Illegible Plate Multiple Vehicles No Plate Other (Violation) Out of State Plate Plate Damaged Plate Obstructed Rejected by PD-Other Vehicle Match Failure Total	11 Jan-18 0 0 0 0 0 0 0 0 0 0 0 0 0	6 Feb-18 0 0 1 0 0 0 0 0 0 0 0 0 0 0 0 0 0 0 0	0 Mar-18 0 0 0 0 0 0 0 0 0 0 0 0 0	0 Apr-18 0 0 0 0 0 0 0 0 0 0 0 0 0 0 0 0 0 0 0	0 May-18 0 0 0 0 0 0 0 0 0 0 0 0 0	0 Jun-18 0 0 0 0 0 0 0 0 0 0 0 0 0	0 Jul-18 0 0 0 0 0 0 0 0 0 0 0 0 0	0 Aug-18 0 0 0 0 0 0 0 0 0 0 0 0 0 0 0 0 0 0 0	0 Sep-18 0 0 0 0 0 0 0 0 0 0 0 0 0 0 0 0 0 0 0	0 Oct-18 0 0 0 0 0 0 0 0 0 0 0 0 0 0 0 0 0 0 0	0 Nov-18 0 0 0 0 0 0 0 0 0 0 0 0 0	0 Dec-18 0 0 0 0 0 0 0 0 0 0 0 0 0 0 0 0 0 0 0
Total Uncontrollable Non-Issued Violations Age Mismatch Car Obstructed DMV No Hit Driver Obstructed Framing of Car: Uncontrollable Gender Match Failure Glare on Plate Glare on Windshield Government Tag Illegible Plate Multiple Vehicles No Plate Other (Violation) Out of State Plate Plate Damaged Plate Obstructed Rejected by PD-Other Vehicle Match Failure Total Controllable Non-Issued Violations	11 Jan-18 0 0 0 0 0 0 0 0 0 0 0 0 0	6 Feb-18 0 0 1 0 0 0 0 0 0 0 0 0 0 0 0 0 0 0 0	0 Mar-18 0 0 0 0 0 0 0 0 0 0 0 0 0	0 Apr-18 0 0 0 0 0 0 0 0 0 0 0 0 0 0 0 0 0 0 0	0 May-18 0 0 0 0 0 0 0 0 0 0 0 0 0	0 Jun-18 0 0 0 0 0 0 0 0 0 0 0 0 0	0 Jul-18 0 0 0 0 0 0 0 0 0 0 0 0 0	0 Aug-18 0 0 0 0 0 0 0 0 0 0 0 0 0 0 0 0 0 0 0	0 Sep-18 0 0 0 0 0 0 0 0 0 0 0 0 0 0 0 0 0 0 0	0 Oct-18 0 0 0 0 0 0 0 0 0 0 0 0 0 0 0 0 0 0 0	0 Nov-18 0 0 0 0 0 0 0 0 0 0 0 0 0	0 Dec-18 0 0 0 0 0 0 0 0 0 0 0 0 0 0 0 0 0 0 0
Total Uncontrollable Non-Issued Violations Age Mismatch Car Obstructed DMV No Hit Driver Obstructed Framing of Car: Uncontrollable Gender Match Failure Glare on Plate Glare on Windshield Government Tag Illegible Plate Multiple Vehicles No Plate Other (Violation) Out of State Plate Plate Damaged Plate Obstructed Rejected by PD-Other Vehicle Match Failure Total Controllable Non-Issued Violations Clarity of Driver	11 Jan-18 0 0 0 0 0 0 0 0 0 4 0 0 0 0 0 0 0 0 0 0 0 0 0	6 Feb-18 0 0 1 0 0 0 0 0 0 0 0 0 0 0 0 0 0 0 0	0 Mar-18 0 0 0 0 0 0 0 0 0 0 0 0 0	0 Apr-18 0 0 0 0 0 0 0 0 0 0 0 0 0 0 0 0 0 0 0	0 May-18 0 0 0 0 0 0 0 0 0 0 0 0 0	0 Jun-18 0 0 0 0 0 0 0 0 0 0 0 0 0	0 Jul-18 0 0 0 0 0 0 0 0 0 0 0 0 0	0 Aug-18 0 0 0 0 0 0 0 0 0 0 0 0 0 0 0 0 0 0 0	0 Sep-18 0 0 0 0 0 0 0 0 0 0 0 0 0 0 0 0 0 0 0	0 Oct-18 0 0 0 0 0 0 0 0 0 0 0 0 0 0 0 0 0 0 0	0 Nov-18 0 0 0 0 0 0 0 0 0 0 0 0 0	0 Dec-18 0 0 0 0 0 0 0 0 0 0 0 0 0 0 0 0 0 0 0
Total  Uncontrollable Non-Issued Violations  Age Mismatch Car Obstructed  DMV No Hit Driver Obstructed Framing of Car: Uncontrollable Gender Match Failure Glare on Plate Glare on Windshield Government Tag Illegible Plate Multiple Vehicles No Plate Other (Violation) Out of State Plate Plate Damaged Plate Obstructed Rejected by PD-Other Vehicle Match Failure Total  Controllable Non-Issued Violations Clarity of Driver Clarity of Plate	11   Jan-18   O	6 Feb-18 0 0 1 0 0 0 0 0 0 0 0 0 0 0 0 0 0 0 0	0 Mar-18 0 0 0 0 0 0 0 0 0 0 0 0 0	0 Apr-18 0 0 0 0 0 0 0 0 0 0 0 0 0 0 0 0 0 0 0	0 May-18 0 0 0 0 0 0 0 0 0 0 0 0 0	0 Jun-18 0 0 0 0 0 0 0 0 0 0 0 0 0	0 Jul-18 0 0 0 0 0 0 0 0 0 0 0 0 0	0 Aug-18 0 0 0 0 0 0 0 0 0 0 0 0 0 0 0 0 0 0 0	0 Sep-18 0 0 0 0 0 0 0 0 0 0 0 0 0 0 0 0 0 0 0	0 Oct-18 0 0 0 0 0 0 0 0 0 0 0 0 0 0 0 0 0 0 0	0 Nov-18 0 0 0 0 0 0 0 0 0 0 0 0 0	0 Dec-18 0 0 0 0 0 0 0 0 0 0 0 0 0 0 0 0 0 0 0
Total Uncontrollable Non-Issued Violations Age Mismatch Car Obstructed DMV No Hit Driver Obstructed Framing of Car: Uncontrollable Gender Match Failure Glare on Plate Glare on Windshield Government Tag Illegible Plate Multiple Vehicles No Plate Other (Violation) Out of State Plate Plate Damaged Plate Obstructed Rejected by PD-Other Vehicle Match Failure Total Controllable Non-Issued Violations Clarity of Driver	11 Jan-18 0 0 0 0 0 0 0 0 0 4 0 0 0 0 0 0 0 0 0 0 0 0 0	6 Feb-18 0 0 1 0 0 0 0 0 0 0 0 0 0 0 0 0 0 0 0	0 Mar-18 0 0 0 0 0 0 0 0 0 0 0 0 0	0 Apr-18 0 0 0 0 0 0 0 0 0 0 0 0 0 0 0 0 0 0 0	0 May-18 0 0 0 0 0 0 0 0 0 0 0 0 0	0 Jun-18 0 0 0 0 0 0 0 0 0 0 0 0 0	0 Jul-18 0 0 0 0 0 0 0 0 0 0 0 0 0	0 Aug-18 0 0 0 0 0 0 0 0 0 0 0 0 0 0 0 0 0 0 0	0 Sep-18 0 0 0 0 0 0 0 0 0 0 0 0 0 0 0 0 0 0 0	0 Oct-18 0 0 0 0 0 0 0 0 0 0 0 0 0 0 0 0 0 0 0	0 Nov-18 0 0 0 0 0 0 0 0 0 0 0 0 0	0 Dec-18 0 0 0 0 0 0 0 0 0 0 0 0 0 0 0 0 0 0 0

xerox 🔊

Equipment Malfunction

Expired

Exposed

Framing of Car

Framing of Driver

Framing of Plate

Picture Bad

Total




Loc 2132: SB 5th St. @ Mission St.

Events	Jan-18	Feb-18	Mar-18	Apr-18	May-18	Jun-18	Jul-18	Aug-18	Sep-18	Oct-18	Nov-18	Dec-18
Non-Violations	49	41	43	44	0	0	0	0	0	0	0	0
Violations	176	170	277	252	0	0	0	0	0	0	0	0
Total Events	225	211	320	296	0	0	0	0	0	0	0	0
Violations	Jan-18	Feb-18	Mar-18	Apr-18	May-18	Jun-18	Jul-18	Aug-18	Sep-18	Oct-18	Nov-18	Dec-18
Uncontrollable Non-Issued	101	86	180	186	0	0	0	0	0	0	0	0
Controllable Non-Issued	68	37	83	55	0	0	0	0	0	0	0	0
Citations	7	13	14	13	0	0	0	0	0	0	0	0
Daily Average Vehicle Passes	0	0	0	0	0	0	0	0	0	0	0	0
Average Violation Speed	0	0	0	0	0	0	0	0	0	0	0	0
Average Issued Speed	0	0	0	0	0	0	0	0	0	0	0	0
Average Violation Red Seconds	0.0	0.0	0.0	0.0	0.0	0.0	0.0	0.0	0.0	0.0	0.0	0.0
Average Issued Red Seconds	0.0	0.0	0.0	0.0	0.0	0.0	0.0	0.0	0.0	0.0	0.0	0.0
												0.4
Calendar Days	31	28	31	30	31	30	31	31	30	31	30	31
Daily Citation Yield	0	0	0	0	0	0	0	0	0	0	0	0
Citiation / Violation Issuance Rate	4%	8%	5%	5%	0%	0%	0%	0%	0%	0%	0%	0%
Controllable Issuance Rate	61%	26%	14%	19%	0%	0%	0%	0%	0%	0%	0%	0%
Non - Violations	Jan-18	Feb-18	Mar-18	Apr-18	May-18	Jun-18	Jul-18	Aug-18	Sep-18	Oct-18	Nov-18	Dec-18
Emergency Vehicle	9	3	7	6	0	0	0	0	0	0	0	0
Funeral/Parade	0	0	0	0	0	0	0	0	0	0	0	0
No Violation Occurred	39	36	36	36	0	0	0	0	0	0	0	0
Officer Present	0	0	0	0	0	0	0	0	0	0	0	0
Other (Non-Violation)	0	0	0	0	0	0	0	0	0	0	0	0
Rear Axle Activation	1	2	0	2	0	0	0	0	0	0	0	0
Right Turn - No Violation	0	0	0	0	0	0	0	0	0	0	0	0
Total	49	41	43	44	0	0	0	0	0	0	0	0
Uncontrollable Non-Issued Violations	Jan-18	Feb-18	Mar-18	Apr-18	May-18	Jun-18	Jul-18	Aug-18	Sep-18	Oct-18	Nov-18	Dec-18
Age Mismatch	0	0	0	0	0	0	0	0	0	0	0	0
Car Obstructed	21	12	18	28	0	0	0	0	0	0	0	0
DMV No Hit	16	15	16	20	0	0	0	0	0	0	0	0
Driver Obstructed	1	0	0	0	0	0	0	0	0	0	0	0
Framing of Car: Uncontrollable	2	3	7	3	0	0	0	0	0	0	0	0
Gender Match Failure	3	1	5	3	0	0	0	0	0	0	0	0
Glare on Plate			3	3	0	0	0	0	0	0	0	0
Glare on Windshield	14	12	48	43		0		_	0	-		0
Government Tag	0	0	0	1	0	0	0	0	0	0	0	0
Illegible Plate	2	3	2	0	0	0	0	0	0	0	0	0
Multiple Vehicles	0	2	1	3 44	0	0	0	0	0	0		0
No Plate Other (Violation)	33	30 0	64 0	26	0	0	0	0	0	0	0	0
Out of State Plate	1	4	4	0	0	0	0	0	0	0	0	0
Plate Damaged	1	0	1	0	0	0	0	0	0	0	0	0
Plate Obstructed	1	0	3	0	0	0	0	0	0	0	0	0
Rejected by PD-Other	5	2	5	5	0	0	0	0	0	0	0	0
Vehicle Match Failure	0	1	2	4	0	0	0	0	0	0	0	0
Total	101	86	179	183	0	0	0	0	0	0	0	0
Controllable Non-Issued Violations	Jan-18	Feb-18	Mar-18	Apr-18	May-18	Jun-18	Jul-18	Aug-18	Sep-18	Oct-18	Nov-18	Dec-18
Clarity of Driver	14	17	26	18	0	0	0	0	0	0	0	0
Clarity of Plate	0	0	0	1	0	0	0	0	0	0	0	0
Dark Interior	17	14	30	19	0	0	0	0	0	0	0	0
Data Error	2	1	1	3	0	0	0	0	0	0	0	0
Equipment Malfunction	0	2	0	0	0	0	0	0	0	0	0	0
Expired	0	0	0	0	0	0	0	0	0	0	0	0
Exposed	1	0	0	3	0	0	0	0	0	0	0	0
Framing of Car	0	0	1	0	0	0	0	0	0	0	0	0
Framing of Call Framing of Driver	0	0	0	0	0	0	0	0	0	0	0	0
Framing of Plate	0	0	0	0	0	0	0	0	0	0	0	0
Picture Bad	34	37	25	9	0	0	0	0	0	0	0	0
Total	69	71	92	52	0	0	0	0	0	0	0	0

**83** 

Total

xerox 🔊



Loc 2134: WB Mission St. @ 5th St.

Events	Jan-18	Feb-18	Mar-18	Apr-18	May-18	Jun-18	Jul-18	Aug-18	Sep-18	Oct-18	Nov-18	Dec-18
Non-Violations	8	13	33	21	0	0	0	0	0	0	0	0
Violations	42	41	96	39	0	0	0	0	0	0	0	0
Total Events	50	54	129	60	0	0	0	0	0	0	0	0
Violations	Jan-18	Feb-18	Mar-18	Apr-18	May-18	Jun-18	Jul-18	Aug-18	Sep-18	Oct-18	Nov-18	Dec-18
Uncontrollable Non-Issued	39	0	79	34	0	0	0	0	0	0	0	0
Controllable Non-Issued	3	0	16	5	0	0	0	0	0	0	0	0
Citations	0	0	1	0	0	0	0	0	0	0	0	0
Daily Average Vehicle Passes	0	0	0	0	0	0	0	0	0	0	0	0
Average Violation Speed	0	0	0	0	0	0	0	0	0	0	0	0
Average Issued Speed	0	0	0	0	0	0	0	0	0	0	0	0
Average Violation Red Seconds	0.0	0.0	0.0	0.0	0.0	0.0	0.0	0.0	0.0	0.0	0.0	0.0
Average Issued Red Seconds	0.0	0.0	0.0	0.0	0.0	0.0	0.0	0.0	0.0	0.0	0.0	0.0
Calendar Days	31	28	31	30	31	30	31	31	30	31	30	31
Daily Citation Yield	0	0	0	0	0	0	0	0	0	0	0	0
Citiation / Violation Issuance Rate	0%	0%	1%	0%	0%	0%	0%	0%	0%	0%	0%	0%
Controllable Issuance Rate	93%	0%	6%	0%	0%	0%	0%	0%	0%	0%	0%	0%
Non - Violations	Jan-18	Feb-18	Mar-18	Apr-18	May-18	Jun-18	Jul-18	Aug-18	Sep-18	Oct-18	Nov-18	Dec-18
Emergency Vehicle	0	5	15	1	0	0	0	0	0	0	0	0
Funeral/Parade	0	0	0	0	0	0	0	0	0	0	0	0
No Violation Occurred	7	8	16	19	0	0	0	0	0	0	0	0
Officer Present	0	0	0	0	0	0	0	0	0	0	0	0
Other (Non-Violation)	0	0	0	0	0	0	0	0	0	0	0	0
Rear Axle Activation	1	0	2	1	0	0	0	0	0	0	0	0
Right Turn - No Violation	0	0	0	0	0	0	0	0	0	0	0	0
Total	8	13	33	21	0	0	0	0	0	0	0	0
Uncontrollable Non-Issued Violations	Jan-18	Feb-18	Mar-18	Apr-18	May-18	Jun-18	Jul-18	Aug-18	Sep-18	Oct-18	Nov-18	Dec-18
Age Mismatch	0	0	0	0	0	0	0	0	0	0	0	0
Car Obstructed	1	2	2	2	0	0	0	0	0	0	0	0
DMV No Hit	0	3	3	0	0	0	0	0	0	0	0	0
Driver Obstructed	0	0	0	1	0	0	0	0	0	0	0	0
Framing of Car: Uncontrollable	5 0	0	9	0	0	0	0	0	0	0	0	0
Gender Match Failure Glare on Plate	0	0	0	0	0	0	0	0	0	0	0	0
Glare on Windshield	1	2	19	8	0	0	0	0	0	0	0	0
Government Tag	0	0	0	0	0	0	0	0	0	0	0	0
			0	-	0	0	0	0	0		U	-
,		-	5	()							0	0
Illegible Plate	1	0	5	0				0		0	0	0
Illegible Plate Multiple Vehicles	1 0	0	0	0	0	0	0	0	0	0 0	0 0 0	0 0
Illegible Plate	1	0		-	0				0	0	0	0
Illegible Plate Multiple Vehicles No Plate	1 0 31	0 0 21	0 36	0	0	0	0	0	0	0	0	0
Illegible Plate Multiple Vehicles No Plate Other (Violation)	1 0 31 0	0 0 21 0	0 36 0	0 16 4	0 0 0	0 0 0	0 0 0	0	0 0 0	0 0	0 0	0 0 0
Illegible Plate Multiple Vehicles No Plate Other (Violation) Out of State Plate	1 0 31 0	0 0 21 0	0 36 0 2	0 16 4 0	0 0 0 0	0 0 0 0	0 0 0 0	0 0 0	0 0 0 0	0 0 0 0	0 0 0 0	0 0 0 0
Illegible Plate Multiple Vehicles No Plate Other (Violation) Out of State Plate Plate Damaged	1 0 31 0 0	0 0 21 0 0	0 36 0 2 0	0 16 4 0	0 0 0 0	0 0 0 0	0 0 0 0	0 0 0 0	0 0 0 0	0 0 0 0	0 0 0 0	0 0 0 0
Illegible Plate Multiple Vehicles No Plate Other (Violation) Out of State Plate Plate Damaged Plate Obstructed	1 0 31 0 0 0	0 0 21 0 0 0	0 36 0 2 0	0 16 4 0 0	0 0 0 0 0	0 0 0 0 0	0 0 0 0 0	0 0 0 0	0 0 0 0 0	0 0 0 0 0	0 0 0 0 0	0 0 0 0 0
Illegible Plate Multiple Vehicles No Plate Other (Violation) Out of State Plate Plate Damaged Plate Obstructed Rejected by PD-Other	1 0 31 0 0 0 0	0 0 21 0 0 0 0	0 36 0 2 0 1	0 16 4 0 0 0	0 0 0 0 0 0	0 0 0 0 0 0	0 0 0 0 0 0	0 0 0 0 0	0 0 0 0 0 0	0 0 0 0 0 0	0 0 0 0 0 0	0 0 0 0 0 0
Illegible Plate Multiple Vehicles No Plate Other (Violation) Out of State Plate Plate Damaged Plate Obstructed Rejected by PD-Other Vehicle Match Failure	1 0 31 0 0 0 0	0 0 21 0 0 0 0 0	0 36 0 2 0 1	0 16 4 0 0 0 0	0 0 0 0 0 0 0	0 0 0 0 0 0 0	0 0 0 0 0 0 0	0 0 0 0 0 0	0 0 0 0 0 0 0	0 0 0 0 0 0 0	0 0 0 0 0 0	0 0 0 0 0 0 0
Illegible Plate Multiple Vehicles No Plate Other (Violation) Out of State Plate Plate Damaged Plate Obstructed Rejected by PD-Other Vehicle Match Failure Total Controllable Non-Issued Violations Clarity of Driver	1 0 31 0 0 0 0 0 0 0 0 39 Jan-18	0 0 21 0 0 0 0 1 0 32 Feb-18	0 36 0 2 0 1 0 1 79 Mar-18	0 16 4 0 0 0 0 0 0 0 34 Apr-18	0 0 0 0 0 0 0 0 0 0 0 0 0	0 0 0 0 0 0 0 0 0 0 0 0 0	0 0 0 0 0 0 0 0 0 0 0 0 0	0 0 0 0 0 0 0 0 0 0 0	0 0 0 0 0 0 0 0 0 0 0 0 0 0 0 0 0 0	0 0 0 0 0 0 0 0 0 0 0 0	0 0 0 0 0 0 0 0 0 0 0 0 0	0 0 0 0 0 0 0 0 0 0 0 0
Illegible Plate Multiple Vehicles No Plate Other (Violation) Out of State Plate Plate Damaged Plate Obstructed Rejected by PD-Other Vehicle Match Failure Total Controllable Non-Issued Violations Clarity of Plate	1 0 31 0 0 0 0 0 0 0 0 39 Jan-18	0 0 0 21 0 0 0 0 1 0 32 Feb-18	0 36 0 2 0 1 0 1 79 Mar-18	0 16 4 0 0 0 0 0 0 34 Apr-18	0 0 0 0 0 0 0 0 0 0 0 0 0 0 0	0 0 0 0 0 0 0 0 0 0 0 0 0 0 0	0 0 0 0 0 0 0 0 0 0 0 0 0 0 0 0	0 0 0 0 0 0 0 0 0 <b>0</b> 0 <b>0</b>	0 0 0 0 0 0 0 0 0 0 0 0 0 0 0 0	0 0 0 0 0 0 0 0 0 0 0 0 0	0 0 0 0 0 0 0 0 0 0 0 0 0 0 0 0	0 0 0 0 0 0 0 0 0 0 0 0 0
Illegible Plate Multiple Vehicles No Plate Other (Violation) Out of State Plate Plate Damaged Plate Obstructed Rejected by PD-Other Vehicle Match Failure Total Controllable Non-Issued Violations Clarity of Driver Clarity of Plate Dark Interior	1 0 31 0 0 0 0 0 0 0 0 39 Jan-18	0 0 21 0 0 0 0 1 1 0 32 Feb-18 2 0	0 36 0 2 0 1 0 1 79 Mar-18 8 0 5	0 16 4 0 0 0 0 0 0 34 Apr-18 2 0	0 0 0 0 0 0 0 0 0 0 0 0 0 0 0	0 0 0 0 0 0 0 0 0 0 0 0 0 0 0 0	0 0 0 0 0 0 0 0 0 0 0 0 0 0 0 0 0 0	0 0 0 0 0 0 0 0 0 <b>0</b> 0 <b>0</b> 0 0 0	0 0 0 0 0 0 0 0 0 0 0 0 0 0 0 0	0 0 0 0 0 0 0 0 0 0 0 0 0 0 0	0 0 0 0 0 0 0 0 0 0 0 0 0 0 0 0	0 0 0 0 0 0 0 0 0 0 0 0 0 0
Illegible Plate Multiple Vehicles No Plate Other (Violation) Out of State Plate Plate Damaged Plate Obstructed Rejected by PD-Other Vehicle Match Failure Total Controllable Non-Issued Violations Clarity of Driver Clarity of Plate Dark Interior Data Error	1 0 31 0 0 0 0 0 0 0 39 Jan-18 1 0 0	0 0 21 0 0 0 0 1 1 0 32 Feb-18 2 0	0 36 0 2 0 1 0 1 79 Mar-18 8 0 5	0 16 4 0 0 0 0 0 0 34 Apr-18 2 0	0 0 0 0 0 0 0 0 0 0 0 0 0 0 0 0 0 0 0	0 0 0 0 0 0 0 0 0 0 0 0 0 0 0 0 0 0 0	0 0 0 0 0 0 0 0 0 0 0 0 0 0 0 0 0 0 0	0 0 0 0 0 0 0 0 0 <b>0</b> 0 <b>0</b> 0 0 0 0 0 0	0 0 0 0 0 0 0 0 0 0 0 0 0 0 0 0 0 0 0	0 0 0 0 0 0 0 0 0 0 0 0 0 0 0 0	0 0 0 0 0 0 0 0 0 0 0 0 0 0 0 0 0 0 0	0 0 0 0 0 0 0 0 0 0 0 0 0 0 0
Illegible Plate Multiple Vehicles No Plate Other (Violation) Out of State Plate Plate Damaged Plate Obstructed Rejected by PD-Other Vehicle Match Failure Total Controllable Non-Issued Violations Clarity of Driver Clarity of Plate Dark Interior Data Error Equipment Malfunction	1 0 31 0 0 0 0 0 0 0 0 39 Jan-18 1 0 0	0 0 21 0 0 0 0 1 0 32 Feb-18 2 0 0	0 36 0 2 0 1 0 1 79 Mar-18 8 0 5	0 16 4 0 0 0 0 0 34 Apr-18 2 0 1	0 0 0 0 0 0 0 0 0 0 0 0 0 0 0 0 0 0 0	0 0 0 0 0 0 0 0 0 0 0 0 0 0 0 0 0 0 0	0 0 0 0 0 0 0 0 0 0 0 0 0 0 0 0 0 0 0	0 0 0 0 0 0 0 0 0 0 0 0 0 0 0 0 0 0 0	0 0 0 0 0 0 0 0 0 0 0 0 0 0 0 0 0 0 0	0 0 0 0 0 0 0 0 0 0 0 0 0 0 0 0 0 0 0	0 0 0 0 0 0 0 0 0 0 0 0 0 0 0 0 0 0 0	0 0 0 0 0 0 0 0 0 0 0 0 0 0 0 0 0 0 0
Illegible Plate Multiple Vehicles No Plate Other (Violation) Out of State Plate Plate Damaged Plate Obstructed Rejected by PD-Other Vehicle Match Failure Total Controllable Non-Issued Violations Clarity of Driver Clarity of Plate Dark Interior Data Error Equipment Malfunction Expired	1 0 31 0 0 0 0 0 0 0 39 Jan-18 1 0 0 0	0 0 0 21 0 0 0 0 1 0 32 Feb-18 2 0 0	0 36 0 2 0 1 0 1 79 Mar-18 8 0 5 1	0 16 4 0 0 0 0 0 34 Apr-18 2 0 1 0 0	0 0 0 0 0 0 0 0 0 0 0 0 0 0 0 0 0 0 0	0 0 0 0 0 0 0 0 0 0 0 0 0 0 0 0 0 0 0	0 0 0 0 0 0 0 0 0 0 0 0 0 0 0 0 0 0 0	0 0 0 0 0 0 0 0 0 0 0 0 0 0 0 0 0 0 0	0 0 0 0 0 0 0 0 0 0 0 0 0 0 0 0 0 0 0	0 0 0 0 0 0 0 0 0 0 0 0 0 0 0 0 0 0 0	0 0 0 0 0 0 0 0 0 0 0 0 0 0 0 0 0 0 0	0 0 0 0 0 0 0 0 0 0 0 0 0 0 0 0 0 0 0
Illegible Plate Multiple Vehicles No Plate Other (Violation) Out of State Plate Plate Damaged Plate Obstructed Rejected by PD-Other Vehicle Match Failure Total Controllable Non-Issued Violations Clarity of Driver Clarity of Plate Dark Interior Data Error Equipment Malfunction Expired Exposed	1 0 31 0 0 0 0 0 0 0 39 Jan-18 1 0 0 0	0 0 0 21 0 0 0 0 1 0 32 Feb-18 2 0 0 0	0 36 0 2 0 1 0 1 79 Mar-18 8 0 5 1 0	0 16 4 0 0 0 0 0 34 Apr-18 2 0 1 0 0	0 0 0 0 0 0 0 0 0 0 0 0 0 0 0 0 0 0 0	0 0 0 0 0 0 0 0 0 0 0 0 0 0 0 0 0 0 0	0 0 0 0 0 0 0 0 0 0 0 0 0 0 0 0 0 0 0	0 0 0 0 0 0 0 0 0 0 0 0 0 0 0 0 0 0 0	0 0 0 0 0 0 0 0 0 0 Sep-18 0 0 0	0 0 0 0 0 0 0 0 0 0 0 0 0 0 0 0 0 0 0	0 0 0 0 0 0 0 0 0 0 0 0 0 0 0 0 0 0 0	0 0 0 0 0 0 0 0 0 0 0 0 0 0 0 0 0 0 0
Illegible Plate Multiple Vehicles No Plate Other (Violation) Out of State Plate Plate Damaged Plate Obstructed Rejected by PD-Other Vehicle Match Failure Total Controllable Non-Issued Violations Clarity of Driver Clarity of Plate Dark Interior Data Error Equipment Malfunction Expired Exposed Framing of Car	1 0 31 0 0 0 0 0 0 0 39 Jan-18 1 0 0 0 0 0 0 0 0 0 0 0 0 0 0 0 0 0 0	0 0 0 21 0 0 0 0 1 0 32 Feb-18 2 0 0 0 0 0 0 0 0 0 0 0 0 0 0 0 0 0 0	0 36 0 2 0 1 0 1 79 Mar-18 8 0 5 1 0 0	0 16 4 0 0 0 0 0 34 Apr-18 2 0 1 0 0 0	0 0 0 0 0 0 0 0 0 0 0 0 0 0 0 0 0 0 0	0 0 0 0 0 0 0 0 0 0 Jun-18 0 0 0 0	0 0 0 0 0 0 0 0 0 0 0 0 0 0 0 0 0 0 0	0 0 0 0 0 0 0 0 0 Aug-18 0 0 0 0	0 0 0 0 0 0 0 0 0 Sep-18 0 0 0	0 0 0 0 0 0 0 0 0 0 0 0 0 0 0 0 0 0 0	0 0 0 0 0 0 0 0 0 0 0 0 0 0 0 0 0 0 0	0 0 0 0 0 0 0 0 0 0 0 0 0 0 0 0 0 0 0
Illegible Plate Multiple Vehicles No Plate Other (Violation) Out of State Plate Plate Damaged Plate Obstructed Rejected by PD-Other Vehicle Match Failure Total Controllable Non-Issued Violations Clarity of Driver Clarity of Plate Dark Interior Data Error Equipment Malfunction Expired Exposed Framing of Car Framing of Driver	1 0 31 0 0 0 0 0 0 0 39 Jan-18 1 0 0 0 0 0 0 0 0 0 0 0 0 0 0 0 0 0 0	0 0 0 21 0 0 0 0 1 0 32 Feb-18 2 0 0 0 0 0 0 0 0 0 0 0 0 0 0 0 0 0 0	0 36 0 2 0 1 0 1 79 Mar-18 8 0 5 1 0 0	0 16 4 0 0 0 0 0 34 Apr-18 2 0 1 0 0 0 0	0 0 0 0 0 0 0 0 0 0 0 0 0 0 0 0 0 0 0	0 0 0 0 0 0 0 0 0 0 0 0 0 0 0 0 0 0 0	0 0 0 0 0 0 0 0 0 0 0 0 0 0 0 0 0 0 0	0 0 0 0 0 0 0 0 0 0 0 0 0 0 0 0 0 0 0	0 0 0 0 0 0 0 0 0 Sep-18 0 0 0 0	0 0 0 0 0 0 0 0 0 0 0 0 0 0 0 0 0 0 0	0 0 0 0 0 0 0 0 0 0 0 0 0 0 0 0 0 0 0	0 0 0 0 0 0 0 0 0 0 0 0 0 0 0 0 0 0 0
Illegible Plate Multiple Vehicles No Plate Other (Violation) Out of State Plate Plate Damaged Plate Obstructed Rejected by PD-Other Vehicle Match Failure Total Controllable Non-Issued Violations Clarity of Plate Dark Interior Data Error Equipment Malfunction Expired Exposed Framing of Car Framing of Plate Framing of Plate	1 0 31 0 0 0 0 0 0 0 39 Jan-18 1 0 0 0 0 0 0 0 0 0 0 0 0 0 0 0 0 0 0	0 0 0 21 0 0 0 0 1 0 32 Feb-18 2 0 0 0 0 0 0 1 0 0 0 0 0 0 0 0 0 0 0 0	0 36 0 2 0 1 0 1 79 Mar-18 8 0 5 1 0 0 0	0 16 4 0 0 0 0 0 34 Apr-18 2 0 1 0 0 0 0 0 0 0 0 0 0 0 0 0 0 0 0 0	0 0 0 0 0 0 0 0 0 0 0 0 0 0 0 0 0 0 0	0 0 0 0 0 0 0 0 0 0 0 0 0 0 0 0 0 0 0	0 0 0 0 0 0 0 0 0 0 0 0 0 0 0 0 0 0 0	0 0 0 0 0 0 0 0 0 0 0 0 0 0 0 0 0 0 0	0 0 0 0 0 0 0 0 0 0 0 0 0 0 0 0 0 0 0	0 0 0 0 0 0 0 0 0 0 0 0 0 0 0 0 0 0 0	0 0 0 0 0 0 0 0 0 0 0 0 0 0 0 0 0 0 0	0 0 0 0 0 0 0 0 0 0 0 0 0 0 0 0 0 0 0
Illegible Plate Multiple Vehicles No Plate Other (Violation) Out of State Plate Plate Damaged Plate Obstructed Rejected by PD-Other Vehicle Match Failure Total Controllable Non-Issued Violations Clarity of Driver Clarity of Plate Dark Interior Data Error Equipment Malfunction Expired Exposed Framing of Car Framing of Driver	1 0 31 0 0 0 0 0 0 0 39 Jan-18 1 0 0 0 0 0 0 0 0 0 0 0 0 0 0 0 0 0 0	0 0 0 21 0 0 0 0 1 0 32 Feb-18 2 0 0 0 0 0 0 0 0 0 0 0 0 0 0 0 0 0 0	0 36 0 2 0 1 0 1 79 Mar-18 8 0 5 1 0 0	0 16 4 0 0 0 0 0 34 Apr-18 2 0 1 0 0 0 0	0 0 0 0 0 0 0 0 0 0 0 0 0 0 0 0 0 0 0	0 0 0 0 0 0 0 0 0 0 0 0 0 0 0 0 0 0 0	0 0 0 0 0 0 0 0 0 0 0 0 0 0 0 0 0 0 0	0 0 0 0 0 0 0 0 0 0 0 0 0 0 0 0 0 0 0	0 0 0 0 0 0 0 0 0 Sep-18 0 0 0 0	0 0 0 0 0 0 0 0 0 0 0 0 0 0 0 0 0 0 0	0 0 0 0 0 0 0 0 0 0 0 0 0 0 0 0 0 0 0	0 0 0 0 0 0 0 0 0 0 0 0 0 0 0 0 0 0 0

xerox 🔊

**Approach Summary Report** 

Loc 2142: SB 8th St. @ Harrison St.

Events	Jan-18	Feb-18	Mar-18	Apr-18	May-18	Jun-18	Jul-18	Aug-18	Sep-18	Oct-18	Nov-18	Dec-18
Non-Violations	0	0	0	0	0	0	0	0	0	0	0	0
Violations	0	0	0	0	0	0	0	0	0	0	0	0
Total Events	0	0	0	0	0	0	0	0	0	0	0	0
Violations	Jan-18	Feb-18	Mar-18	Apr-18	May-18	Jun-18	Jul-18	Aug-18	Sep-18	Oct-18	Nov-18	Dec-18
Uncontrollable Non-Issued	0	0	0	0	0	0	0	0	0	0	0	0
Controllable Non-Issued	0	0	0	0	0	0	0	0	0	0	0	0
Citations	0	0	0	0	0	0	0	0	0	0	0	0
Daily Average Vehicle Passes	0	0	0	0	0	0	0	0	0	0	0	0
Average Violation Speed	0	0	0	0	0	0	0	0	0	0	0	0
Average Issued Speed	0	0	0	0	0	0	0	0	0	0	0	0
Average Violation Red Seconds	0.0	0.0	0.0	0.0	0.0	0.0	0.0	0.0	0.0	0.0	0.0	0.0
Average Issued Red Seconds  Average Issued Red Seconds	0.0	0.0	0.0	0.0		0.0	0.0	0.0	0.0		0.0	0.0
Average issued Red Seconds	0.0	0.0	0.0	0.0	0.0	0.0	0.0	0.0	0.0	0.0	0.0	0.0
Calendar Days	31	28	31	30	31	30	31	31	30	31	30	31
Daily Citation Yield	0	0	0	0	0	0	0	0	0	0	0	0
Citiation / Violation Issuance Rate	0%	0%	0%	0%	0%	0%	0%	0%	0%	0%	0%	0%
Controllable Issuance Rate	0%	0%	0%	0%	0%	0%	0%	0%	0%	0%	0%	0%
Non - Violations	Jan-18	Feb-18	Mar-18	Apr-18	May-18	Jun-18	Jul-18	Aug-18	Sep-18	Oct-18	Nov-18	Dec-18
Emergency Vehicle	0	0	0	0	0	0	0	0	0	0	0	0
Funeral/Parade	0	0	0	0	0	0	0	0	0	0	0	0
No Violation Occurred	0	0	0	0	0	0	0	0	0	0	0	0
Officer Present	0	0	0	0	0	0	0	0	0	0	0	0
Other (Non-Violation)	0	0	0	0	0	0	0	0	0	0	0	0
Rear Axle Activation	0	0	0	0	0	0	0	0	0	0	0	0
Right Turn - No Violation	0	0	0	0	0	0	0	0	0	0	0	0
Total	0	0	0	0	0	0	0	0	0	0	0	0
Uncontrollable Non-Issued Violations	Jan-18	Feb-18	Mar-18	Apr-18	May-18	Jun-18	Jul-18	Aug-18	Sep-18	Oct-18	Nov-18	Dec-18
Age Mismatch	0	0	0	0	0	0	0	0	0	0	0	0
Car Obstructed	0	0	0	0	0	0	0	0	0	0	0	0
DMV No Hit	0											
	0	0	0	0	0	0	0	0	0	0	0	0
Driver Obstructed	0	0	0	0	0	0	0	0	0	0	0	0
Driver Obstructed Framing of Car: Uncontrollable	-		-	-	-			_			-	
	0	0	0	0	0	0	0	0	0	0	0	0
Framing of Car: Uncontrollable	0	0	0	0	0	0	0	0	0	0	0	0
Framing of Car: Uncontrollable Gender Match Failure	0 0 0	0 0	0 0 0	0 0	0 0	0 0	0 0	0 0	0 0 0	0 0	0 0	0 0
Framing of Car: Uncontrollable Gender Match Failure Glare on Plate	0 0 0 0	0 0 0 0	0 0 0 0	0 0 0 0	0 0 0 0	0 0 0 0	0 0 0 0	0 0 0 0	0 0 0 0	0 0 0 0	0 0 0 0	0 0 0
Framing of Car: Uncontrollable Gender Match Failure Glare on Plate Glare on Windshield	0 0 0 0											
Framing of Car: Uncontrollable Gender Match Failure Glare on Plate Glare on Windshield Government Tag	0 0 0 0 0											
Framing of Car: Uncontrollable Gender Match Failure Glare on Plate Glare on Windshield Government Tag Illegible Plate	0 0 0 0 0 0	0 0 0 0 0 0	0 0 0 0 0 0	0 0 0 0 0 0	0 0 0 0 0	0 0 0 0 0 0						
Framing of Car: Uncontrollable Gender Match Failure Glare on Plate Glare on Windshield Government Tag Illegible Plate Multiple Vehicles	0 0 0 0 0 0 0	0 0 0 0 0 0	0 0 0 0 0 0	0 0 0 0 0 0 0	0 0 0 0 0 0	0 0 0 0 0 0	0 0 0 0 0 0 0	0 0 0 0 0 0 0	0 0 0 0 0 0 0	0 0 0 0 0 0 0	0 0 0 0 0 0 0	0 0 0 0 0 0 0
Framing of Car: Uncontrollable Gender Match Failure Glare on Plate Glare on Windshield Government Tag Illegible Plate Multiple Vehicles No Plate	0 0 0 0 0 0 0											
Framing of Car: Uncontrollable Gender Match Failure Glare on Plate Glare on Windshield Government Tag Illegible Plate Multiple Vehicles No Plate Other (Violation)	0 0 0 0 0 0 0 0 0	0 0 0 0 0 0 0 0	0 0 0 0 0 0 0 0 0	0 0 0 0 0 0 0 0 0								
Framing of Car: Uncontrollable Gender Match Failure Glare on Plate Glare on Windshield Government Tag Illegible Plate Multiple Vehicles No Plate Other (Violation) Out of State Plate	0 0 0 0 0 0 0 0 0 0	0 0 0 0 0 0 0 0 0 0	0 0 0 0 0 0 0 0 0 0 0	0 0 0 0 0 0 0 0 0 0 0	0 0 0 0 0 0 0 0 0 0	0 0 0 0 0 0 0 0 0 0	0 0 0 0 0 0 0 0 0 0 0	0 0 0 0 0 0 0 0 0 0	0 0 0 0 0 0 0 0 0 0 0	0 0 0 0 0 0 0 0 0 0	0 0 0 0 0 0 0 0 0 0	0 0 0 0 0 0 0 0 0 0
Framing of Car: Uncontrollable Gender Match Failure Glare on Plate Glare on Windshield Government Tag Illegible Plate Multiple Vehicles No Plate Other (Violation) Out of State Plate Plate Damaged	0 0 0 0 0 0 0 0 0 0 0 0	0 0 0 0 0 0 0 0 0 0 0 0	0 0 0 0 0 0 0 0 0 0 0 0	0 0 0 0 0 0 0 0 0 0 0 0	0 0 0 0 0 0 0 0 0 0 0	0 0 0 0 0 0 0 0 0 0 0	0 0 0 0 0 0 0 0 0 0 0 0	0 0 0 0 0 0 0 0 0 0 0 0	0 0 0 0 0 0 0 0 0 0 0 0	0 0 0 0 0 0 0 0 0 0 0 0	0 0 0 0 0 0 0 0 0 0 0 0	0 0 0 0 0 0 0 0 0 0 0 0
Framing of Car: Uncontrollable Gender Match Failure Glare on Plate Glare on Windshield Government Tag Illegible Plate Multiple Vehicles No Plate Other (Violation) Out of State Plate Plate Damaged Plate Obstructed	0 0 0 0 0 0 0 0 0 0 0 0 0	0 0 0 0 0 0 0 0 0 0 0 0 0	0 0 0 0 0 0 0 0 0 0 0 0 0	0 0 0 0 0 0 0 0 0 0 0 0 0	0 0 0 0 0 0 0 0 0 0 0	0 0 0 0 0 0 0 0 0 0 0 0	0 0 0 0 0 0 0 0 0 0 0 0 0	0 0 0 0 0 0 0 0 0 0 0 0 0	0 0 0 0 0 0 0 0 0 0 0 0 0	0 0 0 0 0 0 0 0 0 0 0 0	0 0 0 0 0 0 0 0 0 0 0 0 0	0 0 0 0 0 0 0 0 0 0 0 0 0
Framing of Car: Uncontrollable Gender Match Failure Glare on Plate Glare on Windshield Government Tag Illegible Plate Multiple Vehicles No Plate Other (Violation) Out of State Plate Plate Damaged Plate Obstructed Rejected by PD-Other	0 0 0 0 0 0 0 0 0 0 0 0 0 0	0 0 0 0 0 0 0 0 0 0 0 0 0	0 0 0 0 0 0 0 0 0 0 0 0 0 0	0 0 0 0 0 0 0 0 0 0 0 0 0 0 0	0 0 0 0 0 0 0 0 0 0 0 0	0 0 0 0 0 0 0 0 0 0 0 0	0 0 0 0 0 0 0 0 0 0 0 0 0 0	0 0 0 0 0 0 0 0 0 0 0 0 0 0	0 0 0 0 0 0 0 0 0 0 0 0 0	0 0 0 0 0 0 0 0 0 0 0 0 0 0	0 0 0 0 0 0 0 0 0 0 0 0 0 0 0	0 0 0 0 0 0 0 0 0 0 0 0 0 0 0
Framing of Car: Uncontrollable Gender Match Failure Glare on Plate Glare on Windshield Government Tag Illegible Plate Multiple Vehicles No Plate Other (Violation) Out of State Plate Plate Damaged Plate Obstructed Rejected by PD-Other Vehicle Match Failure	0 0 0 0 0 0 0 0 0 0 0 0 0 0 0	0 0 0 0 0 0 0 0 0 0 0 0 0 0	0 0 0 0 0 0 0 0 0 0 0 0 0 0 0	0 0 0 0 0 0 0 0 0 0 0 0 0 0 0	0 0 0 0 0 0 0 0 0 0 0 0	0 0 0 0 0 0 0 0 0 0 0 0 0 0	0 0 0 0 0 0 0 0 0 0 0 0 0 0	0 0 0 0 0 0 0 0 0 0 0 0 0 0 0	0 0 0 0 0 0 0 0 0 0 0 0 0 0	0 0 0 0 0 0 0 0 0 0 0 0 0 0 0	0 0 0 0 0 0 0 0 0 0 0 0 0 0 0 0 0 0 0	0 0 0 0 0 0 0 0 0 0 0 0 0 0 0 0 0 0 0
Framing of Car: Uncontrollable Gender Match Failure Glare on Plate Glare on Windshield Government Tag Illegible Plate Multiple Vehicles No Plate Other (Violation) Out of State Plate Plate Damaged Plate Obstructed Rejected by PD-Other Vehicle Match Failure Total	0 0 0 0 0 0 0 0 0 0 0 0 0 0 0 0 0 0 0	0 0 0 0 0 0 0 0 0 0 0 0 0 0 0	0 0 0 0 0 0 0 0 0 0 0 0 0 0 0 0 0 0 0	0 0 0 0 0 0 0 0 0 0 0 0 0 0 0 0 0 0 0	0 0 0 0 0 0 0 0 0 0 0 0 0 0	0 0 0 0 0 0 0 0 0 0 0 0 0 0 0	0 0 0 0 0 0 0 0 0 0 0 0 0 0 0 0 0 0 0	0 0 0 0 0 0 0 0 0 0 0 0 0 0 0 0 0 0 0	0 0 0 0 0 0 0 0 0 0 0 0 0 0 0 0	0 0 0 0 0 0 0 0 0 0 0 0 0 0 0 0 0 0 0	0 0 0 0 0 0 0 0 0 0 0 0 0 0 0 0 0 0 0	0 0 0 0 0 0 0 0 0 0 0 0 0 0 0 0 0 0 0
Framing of Car: Uncontrollable Gender Match Failure Glare on Plate Glare on Windshield Government Tag Illegible Plate Multiple Vehicles No Plate Other (Violation) Out of State Plate Plate Damaged Plate Obstructed Rejected by PD-Other Vehicle Match Failure Total Controllable Non-Issued Violations	0 0 0 0 0 0 0 0 0 0 0 0 0 0 0 0 0 0 0											
Framing of Car: Uncontrollable Gender Match Failure Glare on Plate Glare on Windshield Government Tag Illegible Plate Multiple Vehicles No Plate Other (Violation) Out of State Plate Plate Damaged Plate Damaged Plate Obstructed Rejected by PD-Other Vehicle Match Failure Total Controllable Non-Issued Violations Clarity of Driver	0 0 0 0 0 0 0 0 0 0 0 0 0 0 0 0 0 0 0											

xerox 🔊

Data Error

Expired

Exposed

Framing of Car

Framing of Driver

Framing of Plate

Picture Bad

Total


Equipment Malfunction

**Approach Summary Report** 

Loc 2144: WB Harrison St. @ 8th St.



Events	Jan-18	Feb-18	Mar-18	Apr-18	May-18	Jun-18	Jul-18	Aug-18	Sep-18	Oct-18	Nov-18	Dec-18
Non-Violations	19	14	14	8	Ő	0	0	0	0	0	0	0
Violations	42	37	28	30	0	0	0	0	0	0	0	0
Total Events	61	51	42	38	0	0	0	0	0	0	0	0
Violations	Jan-18	Feb-18	Mar-18	Apr-18	May-18	Jun-18	Jul-18	Aug-18	Sep-18	Oct-18	Nov-18	Dec-18
Uncontrollable Non-Issued	26	23	19	22	Ó	0	0	0	0	0	0	0
Controllable Non-Issued	11	10	8	7	0	0	0	0	0	0	0	0
Citations	5	1	1	1	0	0	0	0	0	0	0	0
Daily Average Vehicle Passes	0	0	0	0	0	0	0	0	0	0	0	0
Average Violation Speed	0	0	0	0	0	0	0	0	0	0	0	0
Average Violation Speed  Average Issued Speed	0	0	0	0	0	0	0	0	0	0	0	0
Average Violation Red Seconds	0.0	0.0	0.0	0.0	0.0	0.0	0.0	0.0	0.0	0.0	0.0	0.0
Average Issued Red Seconds	0.0	0.0	0.0	0.0	0.0	0.0	0.0	0.0	0.0	0.0	0.0	0.0
Calendar Days Daily Citation Yield	31 0	28 0	31 0	30 0	31 0	30 0	31 0	31 0	30 0	31 0	30 0	31 0
Citiation / Violation Issuance Rate	12%	3%	4%	3%	0%	0%	0%	0%	0%	0%	0%	0%
								0%				
Controllable Issuance Rate  Non - Violations	31% Jan-18	9% Feb-18	11% Mar-18	13% Apr-18	0% May-18	0% Jun-18	0% Jul-18	0% Aug-18	0% Sep-18	0% Oct-18	0% Nov-18	0% Dec-18
Emergency Vehicle	Jan-10 4	2	1VIAI-10	4	0	0 0	Jul-10 0	Aug-16	0 0	0	0	0 0
Funeral/Parade	0	0	0	0	0	0	0	0	0	0	0	0
No Violation Occurred	13	11	12	4	0	0	0	0	0	0	0	0
Officer Present	0	0	0	0	0	0	0	0	0	0	0	0
Other (Non-Violation)	0	0	0	0	0	0	0	0	0	0	0	0
Rear Axle Activation	2	1	0	0	0	0	0	0	0	0	0	0
Right Turn - No Violation	0	0	0	0	0	0	0	0	0	0	0	0
Total	19	14	2	8	0	0	0	0	0	0	0	0
Uncontrollable Non-Issued Violations	Jan-18	Feb-18	Mar-18	Apr-18	May-18	Jun-18	Jul-18	Aug-18	Sep-18	Oct-18	Nov-18	Dec-18
Age Mismatch	0	0	0	0	Ő	0	0	0	0	0	0	0
Car Obstructed	2	3	0	3	0	0	0	0	0	0	0	0
DMV No Hit	6	6	1	1	0	0	0	0	0	0	0	0
Driver Obstructed	0	0	1	1	0	0	0	0	0	0	0	0
Framing of Car: Uncontrollable	1	0	0	0	0	0	0	0	0	0	0	0
Gender Match Failure	0	0	0	1	0	0	0	0	0	0	0	0
Glare on Plate	0	0	1	0	0	0	0	0	0	0	0	0
Glare on Windshield	0	2	1	5	0	0	0	0	0	0	0	0
Government Tag	0	0	0	0	0	0	0	0	0	0	0	0
Illegible Plate	3	6	4	2	0	0	0	0	0	0	0	0
Multiple Vehicles	0	0	0	0	0	0	0	0	0	0	0	0
No Plate	13	4	10	5	0	0	0	0	0	0	0	0
Other (Violation)	0	0	0	3	0	0	0	0	0	0	0	0
Out of State Plate	1	0	0	0	0	0	0	0	0	0	0	0
Plate Damaged	0	0	0	0	0	0	0	0	0	0	0	0
Plate Obstructed	0	1	1	0	0	0	0	0	0	0	0	0
Rejected by PD-Other  Vehicle Match Failure	0	0	0	0	0	0	0	0	0	0	0	0
Total	<b>26</b>	23	1 <b>9</b>	22	0	0	0	0	0	0	0	0
Controllable Non-Issued Violations	Jan-18	Feb-18	Mar-18	Apr-18	May-18	Jun-18	Jul-18	Aug-18	Sep-18	Oct-18	Nov-18	Dec-18
Clarity of Driver	1	0	4	3	0	0	0	0 Aug-10	0 0	0	0	0
Clarity of Plate	0	0	0	0	0	0	0	0	0	0	0	0
Dark Interior	0	2	3	2	0	0	0	0	0	0	0	0
Data Error	1	0	0	0	0	0	0	0	0	0	0	0
Equipment Malfunction	0	0	0	0	0	0	0	0	0	0	0	0
Expired	0	0	0	0	0	0	0	0	0	0	0	0
Exposed	3	1	0	0	0	0	0	0	0	0	0	0
Framing of Car	0	0	0	0	0	0	0	0	0	0	0	0
Framing of Driver	0	0	0	0	0	0	0	0	0	0	0	0
Framing of Plate	0	0	0	0	0	0	0	0	0	0	0	0
Picture Bad	6	7	1	2	0	0	0	0	0	0	0	0
Total	11	10	8	7	0	0	0	0	0	0	0	0



Loc 2152: SB 5th St. @ Harrison St.

Events	Jan-18	Feb-18	Mar-18	Apr-18	May-18	Jun-18	Jul-18	Aug-18	Sep-18	Oct-18	Nov-18	Dec-18
Non-Violations	0	0	0	0	0	0	0	Aug-10	0	0	0	0
Violations	0	0	0	0	0	0	0	0	0	0	0	0
Total Events	0	0	0	0	0	0	0	0	0	0	0	0
Violations	Jan-18	Feb-18	Mar-18	Apr-18	May-18	Jun-18	Jul-18	Aug-18	Sep-18	Oct-18	Nov-18	Dec-18
Uncontrollable Non-Issued	0	0	0	0	0	0	0	0 0	0 0	0	0	0
Controllable Non-Issued	0	0	0	0	0	0	0	0	0	0	0	0
Citations	0	0	0	0	0	0	0	0	0	0	0	0
	-							_				
Daily Average Vehicle Passes	0	0	0	0	0	0	0	0	0	0	0	0
Average Violation Speed	0	0	0	0	0	0	0	0	0	0	0	0
Average Issued Speed	0	0	0	0	0	0	0	0	0	0	0	0
Average Violation Red Seconds	0.0	0.0	0.0	0.0	0.0	0.0	0.0	0.0	0.0	0.0	0.0	0.0
Average Issued Red Seconds	0.0	0.0	0.0	0.0	0.0	0.0	0.0	0.0	0.0	0.0	0.0	0.0
Calendar Days	31	28	31	30	31	30	31	31	30	31	30	31
Daily Citation Yield	0	0	0	0	0	0	0	0	0	0	0	0
Citiation / Violation Issuance Rate	0%	0%	0%	0%	0%	0%	0%	0%	0%	0%	0%	0%
Controllable Issuance Rate	#DIV/0!	0%	0%	0%	0%	0%	0%	0%	0%	0%	0%	0%
Non - Violations	Jan-18	Feb-18	Mar-18	Apr-18	May-18	Jun-18	Jul-18	Aug-18	Sep-18	Oct-18	Nov-18	Dec-18
Emergency Vehicle	0	0	0	0	Ő	0	0	0	0	0	0	0
Funeral/Parade	0	0	0	0	0	0	0	0	0	0	0	0
No Violation Occurred	0	0	0	0	0	0	0	0	0	0	0	0
Officer Present	0	0	0	0	0	0	0	0	0	0	0	0
Other (Non-Violation)	0	0	0	0	0	0	0	0	0	0	0	0
Rear Axle Activation	0	0	0	0	0	0	0	0	0	0	0	0
Right Turn - No Violation	0	0	0	0	0	0	0	0	0	0	0	0
Total	0	0	0	0	0	0	0	0	0	0	0	0
Uncontrollable Non-Issued Violations	Jan-18	Feb-18	Mar-18	Apr-18	May-18	Jun-18	Jul-18	Aug-18	Sep-18	Oct-18	Nov-18	Dec-18
Age Mismatch	0	0	0	0	0	0	0	0	0	0	0	0
Car Obstructed	0	0	0	0	0	0	0	0	0	0	0	0
DMV No Hit	0	0	0	0	0	0	0	0	0	0	0	0
Driver Obstructed	0	0	0	0	0	0	0	0	0	0	0	0
Framing of Car: Uncontrollable	0	0	0	0	0	0	0	0	0	0	0	0
Gender Match Failure	0	0	0	0	0	0	0	0	0	0	0	0
Glare on Plate			_	0	0	0	0	0	0	0	0	0
	0	0	0		•							
Glare on Windshield	0	0	0	0	0	0	0	0	0	0	0	0
Glare on Windshield Government Tag						0	0	0	0	0	0	0
	0	0	0	0	0						_	
Government Tag	0	0	0	0	0	0	0	0	0	0	0	0
Government Tag Illegible Plate	0 0	0 0	0 0 0	0 0 0	0 0	0	0	0	0	0	0	0
Government Tag Illegible Plate Multiple Vehicles	0 0 0 0	0 0 0 0	0 0 0 0	0 0 0 0	0 0 0 0	0 0 0	0 0 0	0 0 0	0 0 0	0 0	0 0	0 0 0
Government Tag Illegible Plate Multiple Vehicles No Plate	0 0 0 0	0 0 0	0 0 0 0	0 0 0 0	0 0 0 0	0 0 0 0						
Government Tag Illegible Plate Multiple Vehicles No Plate Other (Violation)	0 0 0 0 0	0 0 0 0 0	0 0 0 0 0	0 0 0 0 0	0 0 0 0 0	0 0 0 0						
Government Tag Illegible Plate Multiple Vehicles No Plate Other (Violation) Out of State Plate	0 0 0 0 0 0	0 0 0 0 0 0	0 0 0 0 0									
Government Tag Illegible Plate Multiple Vehicles No Plate Other (Violation) Out of State Plate Plate Damaged	0 0 0 0 0 0	0 0 0 0 0 0 0	0 0 0 0 0 0									
Government Tag Illegible Plate Multiple Vehicles No Plate Other (Violation) Out of State Plate Plate Damaged Plate Obstructed	0 0 0 0 0 0	0 0 0 0 0 0 0	0 0 0 0 0 0 0	0 0 0 0 0 0 0	0 0 0 0 0 0	0 0 0 0 0 0 0	0 0 0 0 0 0 0	0 0 0 0 0 0 0	0 0 0 0 0 0 0	0 0 0 0 0 0 0	0 0 0 0 0 0	0 0 0 0 0 0 0
Government Tag Illegible Plate Multiple Vehicles No Plate Other (Violation) Out of State Plate Plate Damaged Plate Obstructed Rejected by PD-Other	0 0 0 0 0 0 0 0	0 0 0 0 0 0 0 0	0 0 0 0 0 0 0 0 0	0 0 0 0 0 0 0 0	0 0 0 0 0 0 0 0	0 0 0 0 0 0 0	0 0 0 0 0 0 0	0 0 0 0 0 0 0	0 0 0 0 0 0 0	0 0 0 0 0 0 0	0 0 0 0 0 0	0 0 0 0 0 0 0
Government Tag Illegible Plate Multiple Vehicles No Plate Other (Violation) Out of State Plate Plate Damaged Plate Obstructed Rejected by PD-Other Vehicle Match Failure	0 0 0 0 0 0 0 0 0	0 0 0 0 0 0 0 0 0 0	0 0 0 0 0 0 0 0 0 0 0	0 0 0 0 0 0 0 0 0 0 0	0 0 0 0 0 0 0 0 0	0 0 0 0 0 0 0 0	0 0 0 0 0 0 0 0 0	0 0 0 0 0 0 0 0 0	0 0 0 0 0 0 0 0 0	0 0 0 0 0 0 0 0	0 0 0 0 0 0 0 0	0 0 0 0 0 0 0 0 0
Government Tag Illegible Plate Multiple Vehicles No Plate Other (Violation) Out of State Plate Plate Damaged Plate Obstructed Rejected by PD-Other Vehicle Match Failure Total	0 0 0 0 0 0 0 0 0	0 0 0 0 0 0 0 0 0 0 0	0 0 0 0 0 0 0 0 0 0 0 0	0 0 0 0 0 0 0 0 0 0 0 0	0 0 0 0 0 0 0 0 0 0	0 0 0 0 0 0 0 0 0 0	0 0 0 0 0 0 0 0 0 0	0 0 0 0 0 0 0 0 0 0	0 0 0 0 0 0 0 0 0 0	0 0 0 0 0 0 0 0 0 0	0 0 0 0 0 0 0 0 0	0 0 0 0 0 0 0 0 0 0
Government Tag Illegible Plate Multiple Vehicles No Plate Other (Violation) Out of State Plate Plate Damaged Plate Obstructed Rejected by PD-Other Vehicle Match Failure Total Controllable Non-Issued Violations	0 0 0 0 0 0 0 0 0 0 0 0 0 0	0 0 0 0 0 0 0 0 0 0 0 0 0 0 0	0 0 0 0 0 0 0 0 0 0 0 0 0 0 0 0 0	0 0 0 0 0 0 0 0 0 0 0 0 0 0 0 0	0 0 0 0 0 0 0 0 0 0 0 0 0 0	0 0 0 0 0 0 0 0 0 0 0 0 0	0 0 0 0 0 0 0 0 0 0 0 0 0	0 0 0 0 0 0 0 0 0 0 0 0 0 0	0 0 0 0 0 0 0 0 0 0 0 0 0 0	0 0 0 0 0 0 0 0 0 0 0 0	0 0 0 0 0 0 0 0 0 0 0 0 0	0 0 0 0 0 0 0 0 0 0 0 0 0 0
Government Tag Illegible Plate Multiple Vehicles No Plate Other (Violation) Out of State Plate Plate Damaged Plate Obstructed Rejected by PD-Other Vehicle Match Failure Total Controllable Non-Issued Violations Clarity of Driver	0 0 0 0 0 0 0 0 0 0 0 0 0 0 0	0 0 0 0 0 0 0 0 0 0 0 0 0 0 0 0 0	0 0 0 0 0 0 0 0 0 0 0 0 0 0 0 0	0 0 0 0 0 0 0 0 0 0 0 0 0 0 0 0 0	0 0 0 0 0 0 0 0 0 0 0 0 0 0 0	0 0 0 0 0 0 0 0 0 0 0 0 0 0	0 0 0 0 0 0 0 0 0 0 0 0 0 0 0	0 0 0 0 0 0 0 0 0 0 0 0 0 0 0 0	0 0 0 0 0 0 0 0 0 0 0 0 0 0 0	0 0 0 0 0 0 0 0 0 0 0 0 0 0	0 0 0 0 0 0 0 0 0 0 0 0 0 0 0	0 0 0 0 0 0 0 0 0 0 0 0 0 0
Government Tag  Illegible Plate  Multiple Vehicles  No Plate Other (Violation) Out of State Plate Plate Damaged Plate Obstructed Rejected by PD-Other Vehicle Match Failure  Total  Controllable Non-Issued Violations  Clarity of Plate	0 0 0 0 0 0 0 0 0 0 0 0 0 0 0	0 0 0 0 0 0 0 0 0 0 0 0 0 0 0 0	0 0 0 0 0 0 0 0 0 0 0 0 0 0 0 0 0 0 0	0 0 0 0 0 0 0 0 0 0 0 0 0 0 0 0 0 0 0	0 0 0 0 0 0 0 0 0 0 0 0 0 0 0	0 0 0 0 0 0 0 0 0 0 0 0 0 0 0	0 0 0 0 0 0 0 0 0 0 0 0 0 0 0	0 0 0 0 0 0 0 0 0 0 0 0 0 0 0 0 0 0 0	0 0 0 0 0 0 0 0 0 0 0 0 0 0 0 0 0	0 0 0 0 0 0 0 0 0 0 0 0 0 0 0 0	0 0 0 0 0 0 0 0 0 0 0 0 0 0	0 0 0 0 0 0 0 0 0 0 0 0 0 0
Government Tag Illegible Plate Multiple Vehicles No Plate Other (Violation) Out of State Plate Plate Damaged Plate Obstructed Rejected by PD-Other Vehicle Match Failure  Total Controllable Non-Issued Violations Clarity of Driver Clarity of Plate Dark Interior	0 0 0 0 0 0 0 0 0 0 0 0 0 0 0	0 0 0 0 0 0 0 0 0 0 0 0 0 0 0 0 0 0 0	0 0 0 0 0 0 0 0 0 0 0 0 0 0 0 0 0 0 0	0 0 0 0 0 0 0 0 0 0 0 0 0 0 0 0 0 0 0	0 0 0 0 0 0 0 0 0 0 0 0 0 0 0 0	0 0 0 0 0 0 0 0 0 0 0 0 0 0 0 0 0	0 0 0 0 0 0 0 0 0 0 0 0 0 0 0 0	0 0 0 0 0 0 0 0 0 0 0 0 0 0 0 0 0	0 0 0 0 0 0 0 0 0 0 0 0 0 0 0 0	0 0 0 0 0 0 0 0 0 0 0 0 0 0 0	0 0 0 0 0 0 0 0 0 0 0 0 0 0 0	0 0 0 0 0 0 0 0 0 0 0 0 0 0 0
Government Tag  Illegible Plate  Multiple Vehicles  No Plate Other (Violation) Out of State Plate Plate Damaged Plate Obstructed Rejected by PD-Other Vehicle Match Failure  Total  Controllable Non-Issued Violations  Clarity of Driver Clarity of Plate Dark Interior Data Error	0 0 0 0 0 0 0 0 0 0 0 0 0 0 0 0 0 0 0	0 0 0 0 0 0 0 0 0 0 0 0 0 0 0 0 0 0	0 0 0 0 0 0 0 0 0 0 0 0 0 0 0 0 0 0 0									
Government Tag Illegible Plate Multiple Vehicles No Plate Other (Violation) Out of State Plate Plate Damaged Plate Obstructed Rejected by PD-Other Vehicle Match Failure Total Controllable Non-Issued Violations Clarity of Driver Clarity of Plate Dark Interior Data Error Equipment Malfunction	0 0 0 0 0 0 0 0 0 0 0 0 0 0 0 0 0 0 0											
Government Tag Illegible Plate Multiple Vehicles No Plate Other (Violation) Out of State Plate Plate Damaged Plate Obstructed Rejected by PD-Other Vehicle Match Failure Total Controllable Non-Issued Violations Clarity of Driver Clarity of Plate Dark Interior Data Error Equipment Malfunction Expired Exposed	0 0 0 0 0 0 0 0 0 0 0 0 0 0 0 0 0 0 0											
Government Tag Illegible Plate Multiple Vehicles No Plate Other (Violation) Out of State Plate Plate Damaged Plate Obstructed Rejected by PD-Other Vehicle Match Failure Total Controllable Non-Issued Violations Clarity of Driver Clarity of Plate Dark Interior Data Error Equipment Malfunction Expired	0 0 0 0 0 0 0 0 0 0 0 0 0 0 0 0 0 0 0											

Framing of Plate
Picture Bad

Total


xerox 🔊

**Approach Summary Report** 

Loc 2154: WB Harrison St. @ 5th St.




Events	Jan-18	Feb-18	Mar-18	Apr-18	May-18	Jun-18	Jul-18	Aug-18	Sep-18	Oct-18	Nov-18	Dec-18
Non-Violations	0	0	0	0	0	0	0	0	0	0	0	0
Violations	0	0	0	0	0	0	0	0	0	0	0	0
Total Events	0	0	0	0	0	0	0	0	0	0	0	0
Violations	Jan-18	Feb-18	Mar-18	Apr-18	May-18	Jun-18	Jul-18	Aug-18	Sep-18	Oct-18	Nov-18	Dec-18
Uncontrollable Non-Issued	0	0	0	0	0	0	0	0	0	0	0	0
Controllable Non-Issued	0	0	0	0	0	0	0	0	0	0	0	0
Citations	0	0	0	0	0	0	0	0	0	0	0	0
Daily Average Vehicle Passes	0	0	0	0	0	0	0	0	0	0	0	0
Average Violation Speed	0	0	0	0	0	0	0	0	0	0	0	0
Average Issued Speed	0	0	0	0	0	0	0	0	0	0	0	0
Average Violation Red Seconds	0.0	0.0	0.0	0.0	0.0	0.0	0.0	0.0	0.0	0.0	0.0	0.0
Average Issued Red Seconds	0.0	0.0	0.0	0.0	0.0	0.0	0.0	0.0	0.0	0.0	0.0	0.0
·												
Calendar Days Daily Citation Yield	31 0	28 0	31 0	30 0	31 0	30 0	31 0	31 0	30 0	31 0	30 0	31 0
Citiation / Violation Issuance Rate	0%	0%	0%	0%	0%	0%	0%	0%	0%	0%	0%	0%
	#DIV/0!	0%	0%	0%	0%	0%	0%	0%	0%	0%	0%	0%
Controllable Issuance Rate  Non - Violations	#DIV/0! Jan-18	Feb-18	Mar-18	Apr-18	May-18	Jun-18	Jul-18	Aug-18	Sep-18	Oct-18	Nov-18	Dec-18
Emergency Vehicle	0	0	0	Apr-16	0	0	0 0	Aug-16	0 0	001-16	0	0
Funeral/Parade	0	0	0	0	0	0	0	0	0	0	0	0
No Violation Occurred	0	0	0	0	0	0	0	0	0	0	0	0
Officer Present	0	0	0	0	0	0	0	0	0	0	0	0
Other (Non-Violation)	0	0	0	0	0	0	0	0	0	0	0	0
Rear Axle Activation	0	0	0	0	0	0	0	0	0	0	0	0
Right Turn - No Violation	0	0	0	0	0	0	0	0	0	0	0	0
Total	0	0	0	0	0	0	0	0	0	0	0	0
Uncontrollable Non-Issued Violations	Jan-18	Feb-18	Mar-18	Apr-18	May-18	Jun-18	Jul-18	Aug-18	Sep-18	Oct-18	Nov-18	Dec-18
Age Mismatch	0	0	0	0	0	0	0	0	0	0	0	0
Car Obstructed	0	0	0	0	0	0	0	0	0	0	0	0
DMV No Hit	0	0	0	0	0	0	0	0	0	0	0	0
Driver Obstructed	0	0	0	0	0	0	0	0	0	0	0	0
Framing of Car: Uncontrollable	0	0	0	0	0	0	0	0	0	0	0	0
Gender Match Failure	0	0	0	0	0	0	0	0	0	0	0	0
Glare on Plate	0	0	0	0	0	0	0	0	0	0	0	0
Glare on Windshield	0	0	0	0	0	0	0	0	0	0	0	0
Government Tag	0	0	0	0	0	0	0	0	0	0	0	0
Illegible Plate	0	0	0	0	0	0	0	0	0	0	0	0
Multiple Vehicles	0	0	0	0	0	0	0	0	0	0	0	0
No Plate	0	0	0	0	0	0	0	0	0	0	0	0
Other (Violation)	0	0	0	0	0	0	0	0	0	0	0	0
Out of State Plate	0	0	0	0	0	0	0	0	0	0	0	0
Plate Damaged	0	0	0	0	0	0	0	0	0	0	0	0
Plate Obstructed	0	0	0	0	0	0	0	0	0	0	0	0
Rejected by PD-Other	0	0	0	0	0	0	0	0	0	0	0	0
Vehicle Match Failure	0	0	0	0	0	0	0	0	0	0	0	0
Total	0	0	0	0	0	0	0	0	0	0	0	0
Controllable Non-Issued Violations	Jan-18	Feb-18	Mar-18	Apr-18	May-18	Jun-18	Jul-18	Aug-18	Sep-18	Oct-18	Nov-18	Dec-18
Clarity of Plate	0	0	0	0	0	0	0	0	0	0	0	0
Clarity of Plate  Dark Interior	0	0	0	0	0	0	0	0	0	0	0	0
Data Error	0	0	0	0	0	0	0	0	0	0	0	0
Equipment Malfunction	0	0	0	0	0	0	0	0	0	0	0	0
Expired	0	0	0	0	0	0	0	0	0	0	0	0
Exposed	0	0	0	0	0	0	0	0	0	0	0	0
Framing of Car	0	0	0	0	0	0	0	0	0	0	0	0
Framing of Cal	0	0	0	0	0	0	0	0	0	0	0	0
Framing of Briver Framing of Plate	0	0	0	0	0	0	0	0	0	0	0	0
Picture Bad	0	0	0	0	0	0	0	0	0	0	0	0
Total	0	0	0	0	0	0	0	0	0	0	0	0
10.01	•	<u>,                                     </u>	U				J	J	J		J	J



Loc 2161: NB Van Ness Ave. @ Bush St.



Events	Jan-18	Feb-18	Mar-18	Apr-18	May-18	Jun-18	Jul-18	Aug-18	Sep-18	Oct-18	Nov-18	Dec-18
Non-Violations	0	0	0	0	0	0	0	0	0	0	0	0
Violations	0	0	0	0	0	0	0	0	0	0	0	0
Total Events	0	0	0	0	0	0	0	0	0	0	0	0
Violations	Jan-18	Feb-18	Mar-18	Apr-18	May-18	Jun-18	Jul-18	Aug-18	Sep-18	Oct-18	Nov-18	Dec-18
Uncontrollable Non-Issued	0	0	0	0	0	0	0	0	0	0	0	0
Controllable Non-Issued	0	0	0	0	0	0	0	0	0	0	0	0
Citations	0	0	0	0	0	0	0	0	0	0	0	0
				-	-			-	-	-		•
Daily Average Vehicle Passes	0	0	0	0	0	0	0	0	0	0	0	0
Average Violation Speed	0	0	0	0	0	0	0	0	0	0	0	0
Average Issued Speed	0	0	0	0	0	0	0	0	0	0	0	0
Average Violation Red Seconds	0.0	0.0	0.0	0.0	0.0	0.0	0.0	0.0	0.0	0.0	0.0	0.0
Average Issued Red Seconds	0.0	0.0	0.0	0.0	0.0	0.0	0.0	0.0	0.0	0.0	0.0	0.0
Calendar Days	31	28	31	30	31	30	31	31	30	31	30	31
Daily Citation Yield	0	0	0	0	0	0	0	0	0	0	0	0
Citiation / Violation Issuance Rate	0%	0%	0%	0%	0%	0%	0%	0%	0%	0%	0%	0%
Controllable Issuance Rate	0%	0%	0%	0%	0%	0%	0%	0%	0%	0%	0%	0%
Non - Violations	Jan-18	Feb-18	Mar-18	Apr-18	May-18	Jun-18	Jul-18	Aug-18	Sep-18	Oct-18	Nov-18	Dec-18
Emergency Vehicle	0	0	0	0	0	0	0	0	0	0	0	0
Funeral/Parade	0	0	0	0	0	0	0	0	0	0	0	0
No Violation Occurred	0	0	0	0	0	0	0	0	0	0	0	0
Officer Present	0	0	0	0	0	0	0	0	0	0	0	0
Other (Non-Violation)	0	0	0	0	0	0	0	0	0	0	0	0
Rear Axle Activation	0	0	0	0	0	0	0	0	0	0	0	0
Right Turn - No Violation	0	0	0	0	0	0	0	0	0	0	0	0
Total	0	0	0	0	0	0	0	0	0	0	0	0
Uncontrollable Non-Issued Violations	Jan-18	Feb-18	Mar-18	Apr-18	May-18	Jun-18	Jul-18	Aug-18	Sep-18	Oct-18	Nov-18	Dec-18
Age Mismatch	0	0	0	0	0	0	0	0	0	0	0	0
Car Obstructed	0	0	0	0	0	0	0	0	0	0	0	0
DMV No Hit	0	0	0	0	0	0	0	0	0	0	0	0
Driver Obstructed	0	0	0	0	0	0	0	0	0	0	0	0
Framing of Car: Uncontrollable	0	0	0	0	0	0	0	0	0	0	0	0
Gender Match Failure	0	0	0	0	0	0	0	0	0	0	0	0
Glare on Plate	0	0	0	0	0	0	0	0	0	0	0	0
Glare on Windshield	0	0	0	0	0	0	0	0	0	0	0	0
Government Tag	0	0	0	0	0	0	0	0	0	0	0	0
Illegible Plate	0	0	0	0	0	0	0	0	0	0	0	0
Multiple Vehicles	0	0	0	0	0	0	0	0	0	0	0	0
No Plate	0	0	0	0	0	0	0	0	0	0	0	0
Other (Violation)	0	0	0	0	0	0	0	0	0	0	0	0
Out of State Plate	0	0	0	0	0	0	0	0	0	0	0	0
Plate Damaged	0	0	0	0	0	0	0	0	0	0	0	0
Plate Obstructed	0	0	0	0	0	0	0	0	0	0	0	0
Rejected by PD-Other	0	0	0	0	0	0	0	0	0	0	0	0
Vehicle Match Failure	0	0	0	0	0	0	0	0	0	0	0	0
Total	0	0	0	0	0	0	0	0	0	0	0	0
Controllable Non-Issued Violations	Jan-18	Feb-18	Mar-18	Apr-18	May-18	Jun-18	Jul-18	Aug-18	Sep-18	Oct-18	Nov-18	Dec-18
Clarity of Driver	0	0	0	0	0	0	0	0	0	0	0	0
Clarity of Plate	0	0	0	0	0	0	0	0	0	0	0	0
Dark Interior	0	0	0	0	0	0	0	0	0	0	0	0
Data Error	0	0	0	0	0	0	0	0	0	0	0	0
Equipment Malfunction	0	0	0	0	0	0	0	0	0	0	0	0
Expired	0	0	0	0	0	0	0	0	0	0	0	0
Exposed	0	0	0	0	0	0	0	0	0	0	0	0
Framing of Car	0	0	0	0	0	0	0	0	0	0	0	0
Framing of Driver	0	0	0	0	0	0	0	0	0	0	0	0
Framing of Plate	-											0
	0	0	0	0	0	0	0	0	0	0	0	
Picture Bad Total	0 0 <b>0</b>	0 0 <b>0</b>	0 0 <b>0</b>	0 0 <b>0</b>	0	0 0 <b>0</b>	0	0	0	0	0	0



Loc 2184: WB Howard St. @ 4th St.

Events	Jan-18	Feb-18	Mar-18	Apr-18	May-18	Jun-18	Jul-18	Aug-18	Sep-18	Oct-18	Nov-18	Dec-18
Non-Violations	0	0	0	0	0	0	0	0	0	0	0	0
Violations	0	0	0	0	0	0	0	0	0	0	0	0
Total Events	0	0	0	0	0	0	0	0	0	0	0	0
Violations	Jan-18	Feb-18	Mar-18	Apr-18	May-18	Jun-18	Jul-18	Aug-18	Sep-18	Oct-18	Nov-18	Dec-18
Uncontrollable Non-Issued	0	0	0	0	0	0	0	0	0	0	0	0
Controllable Non-Issued	0	0	0	0	0	0	0	0	0	0	0	0
Citations	0	0	0	0	0	0	0	0	0	0	0	0
		•	•	•	_	_	•	•	•	•	•	•
Daily Average Vehicle Passes	0	0	0	0	0	0	0	0	0	0	0	0
Average Violation Speed	0	0	0	0	0	0	0	0	0	0	0	0
Average Issued Speed	0	0	0	0	0	0	0	0	0	0	0	0
Average Violation Red Seconds	0.0	0.0	0.0	0.0	0.0	0.0	0.0	0.0	0.0	0.0	0.0	0.0
Average Issued Red Seconds	0.0	0.0	0.0	0.0	0.0	0.0	0.0	0.0	0.0	0.0	0.0	0.0
Calendar Days	31	28	31	30	31	30	31	31	30	31	30	31
Daily Citation Yield	0	0	0	0	0	0	0	0	0	0	0	0
Citiation / Violation Issuance Rate	0%	0%	0%	0%	0%	0%	0%	0%	0%	0%	0%	0%
Controllable Issuance Rate	0%	0%	0%	0%	0%	0%	0%	0%	0%	0%	0%	0%
Non - Violations	Jan-18	Feb-18	Mar-18	Apr-18	May-18	Jun-18	Jul-18	Aug-18	Sep-18	Oct-18	Nov-18	Dec-18
Emergency Vehicle	0	0	0	0	0	0	0	0	0	0	0	0
Funeral/Parade	0	0	0	0	0	0	0	0	0	0	0	0
No Violation Occurred	0	0	0	0	0	0	0	0	0	0	0	0
Officer Present	0	0	0	0	0	0	0	0	0	0	0	0
Other (Non-Violation)	0	0	0	0	0	0	0	0	0	0	0	0
Rear Axle Activation	0	0	0	0	0	0	0	0	0	0	0	0
Right Turn - No Violation	0	0	0	0	0	0	0	0	0	0	0	0
Total	0	0	0	0	0	0	0	0	0	0	0	0
Uncontrollable Non-Issued Violations	Jan-18	Feb-18	Mar-18	Apr-18	May-18	Jun-18	Jul-18	Aug-18	Sep-18	Oct-18	Nov-18	Dec-18
Age Mismatch	0	0	0	0	0	0	0	0	0	0	0	0
Car Obstructed	0	0	0	0	0	0	0	0	0	0	0	0
DMV No Hit	0											U
		0	0	0	0	0	0	0	0	0	0	0
Driver Obstructed	0	0	0	0	0	0	0	0	0			
Driver Obstructed Framing of Car: Uncontrollable	-	-		-				-		0	0	0
	0	0	0	0	0	0	0	0	0	0	0	0
Framing of Car: Uncontrollable	0	0	0	0	0	0	0	0	0	0 0	0 0 0	0 0
Framing of Car: Uncontrollable Gender Match Failure	0 0	0 0	0 0 0	0 0	0 0	0 0	0 0	0 0	0 0	0 0 0 0	0 0 0 0	0 0 0 0
Framing of Car: Uncontrollable Gender Match Failure Glare on Plate	0 0 0 0	0 0 0 0	0 0 0 0	0 0 0 0	0 0 0 0	0 0 0 0	0 0 0 0	0 0 0 0	0 0 0 0	0 0 0 0	0 0 0 0	0 0 0 0
Framing of Car: Uncontrollable Gender Match Failure Glare on Plate Glare on Windshield	0 0 0 0	0 0 0 0 0	0 0 0 0 0	0 0 0 0 0								
Framing of Car: Uncontrollable Gender Match Failure Glare on Plate Glare on Windshield Government Tag	0 0 0 0 0	0 0 0 0 0 0	0 0 0 0 0 0	0 0 0 0 0 0								
Framing of Car: Uncontrollable Gender Match Failure Glare on Plate Glare on Windshield Government Tag Illegible Plate	0 0 0 0 0	0 0 0 0 0 0	0 0 0 0 0 0	0 0 0 0 0 0	0 0 0 0 0	0 0 0 0 0 0	0 0 0 0 0 0	0 0 0 0 0 0	0 0 0 0 0 0	0 0 0 0 0 0 0	0 0 0 0 0 0 0	0 0 0 0 0 0 0
Framing of Car: Uncontrollable Gender Match Failure Glare on Plate Glare on Windshield Government Tag Illegible Plate Multiple Vehicles	0 0 0 0 0 0	0 0 0 0 0 0 0	0 0 0 0 0 0	0 0 0 0 0 0	0 0 0 0 0 0	0 0 0 0 0 0	0 0 0 0 0 0 0	0 0 0 0 0 0 0	0 0 0 0 0 0	0 0 0 0 0 0 0	0 0 0 0 0 0 0	0 0 0 0 0 0 0
Framing of Car: Uncontrollable Gender Match Failure Glare on Plate Glare on Windshield Government Tag Illegible Plate Multiple Vehicles No Plate	0 0 0 0 0 0 0	0 0 0 0 0 0 0	0 0 0 0 0 0 0	0 0 0 0 0 0 0	0 0 0 0 0 0	0 0 0 0 0 0 0	0 0 0 0 0 0 0	0 0 0 0 0 0 0	0 0 0 0 0 0 0	0 0 0 0 0 0 0 0	0 0 0 0 0 0 0 0	0 0 0 0 0 0 0 0
Framing of Car: Uncontrollable Gender Match Failure Glare on Plate Glare on Windshield Government Tag Illegible Plate Multiple Vehicles No Plate Other (Violation)	0 0 0 0 0 0 0 0	0 0 0 0 0 0 0 0	0 0 0 0 0 0 0 0	0 0 0 0 0 0 0 0	0 0 0 0 0 0 0 0 0	0 0 0 0 0 0 0 0	0 0 0 0 0 0 0 0	0 0 0 0 0 0 0 0	0 0 0 0 0 0 0 0	0 0 0 0 0 0 0 0 0 0	0 0 0 0 0 0 0 0 0 0 0	0 0 0 0 0 0 0 0 0 0
Framing of Car: Uncontrollable Gender Match Failure Glare on Plate Glare on Windshield Government Tag Illegible Plate Multiple Vehicles No Plate Other (Violation) Out of State Plate	0 0 0 0 0 0 0 0 0	0 0 0 0 0 0 0 0 0 0 0	0 0 0 0 0 0 0 0 0 0 0	0 0 0 0 0 0 0 0 0 0 0	0 0 0 0 0 0 0 0 0 0	0 0 0 0 0 0 0 0 0 0	0 0 0 0 0 0 0 0 0 0	0 0 0 0 0 0 0 0 0 0	0 0 0 0 0 0 0 0 0 0 0	0 0 0 0 0 0 0 0 0 0 0	0 0 0 0 0 0 0 0 0 0 0 0	0 0 0 0 0 0 0 0 0 0 0
Framing of Car: Uncontrollable Gender Match Failure Glare on Plate Glare on Windshield Government Tag Illegible Plate Multiple Vehicles No Plate Other (Violation) Out of State Plate Plate Damaged Plate Obstructed	0 0 0 0 0 0 0 0 0	0 0 0 0 0 0 0 0 0 0 0 0	0 0 0 0 0 0 0 0 0 0 0 0	0 0 0 0 0 0 0 0 0 0 0 0	0 0 0 0 0 0 0 0 0 0 0	0 0 0 0 0 0 0 0 0 0 0	0 0 0 0 0 0 0 0 0 0 0 0	0 0 0 0 0 0 0 0 0 0 0 0	0 0 0 0 0 0 0 0 0 0 0 0	0 0 0 0 0 0 0 0 0 0 0 0	0 0 0 0 0 0 0 0 0 0 0 0 0	0 0 0 0 0 0 0 0 0 0 0 0
Framing of Car: Uncontrollable Gender Match Failure Glare on Plate Glare on Windshield Government Tag Illegible Plate Multiple Vehicles No Plate Other (Violation) Out of State Plate Plate Damaged	0 0 0 0 0 0 0 0 0 0 0	0 0 0 0 0 0 0 0 0 0 0 0 0	0 0 0 0 0 0 0 0 0 0 0 0 0	0 0 0 0 0 0 0 0 0 0 0 0 0	0 0 0 0 0 0 0 0 0 0 0 0	0 0 0 0 0 0 0 0 0 0 0 0	0 0 0 0 0 0 0 0 0 0 0 0	0 0 0 0 0 0 0 0 0 0 0 0 0	0 0 0 0 0 0 0 0 0 0 0 0 0	0 0 0 0 0 0 0 0 0 0 0 0	0 0 0 0 0 0 0 0 0 0 0 0 0 0	0 0 0 0 0 0 0 0 0 0 0 0 0
Framing of Car: Uncontrollable Gender Match Failure Glare on Plate Glare on Windshield Government Tag Illegible Plate Multiple Vehicles No Plate Other (Violation) Out of State Plate Plate Damaged Plate Obstructed Rejected by PD-Other Vehicle Match Failure	0 0 0 0 0 0 0 0 0 0 0 0	0 0 0 0 0 0 0 0 0 0 0 0 0 0	0 0 0 0 0 0 0 0 0 0 0 0 0 0	0 0 0 0 0 0 0 0 0 0 0 0 0 0	0 0 0 0 0 0 0 0 0 0 0 0	0 0 0 0 0 0 0 0 0 0 0 0	0 0 0 0 0 0 0 0 0 0 0 0 0 0	0 0 0 0 0 0 0 0 0 0 0 0 0 0	0 0 0 0 0 0 0 0 0 0 0 0 0 0	0 0 0 0 0 0 0 0 0 0 0 0 0 0	0 0 0 0 0 0 0 0 0 0 0 0 0 0 0 0 0 0 0	0 0 0 0 0 0 0 0 0 0 0 0 0 0
Framing of Car: Uncontrollable Gender Match Failure Glare on Plate Glare on Windshield Government Tag Illegible Plate Multiple Vehicles No Plate Other (Violation) Out of State Plate Plate Damaged Plate Obstructed Rejected by PD-Other Vehicle Match Failure Total	0 0 0 0 0 0 0 0 0 0 0 0 0 0 0	0 0 0 0 0 0 0 0 0 0 0 0 0 0 0 0 0 0 0	0 0 0 0 0 0 0 0 0 0 0 0 0 0 0 0 0 0 0	0 0 0 0 0 0 0 0 0 0 0 0 0 0 0 0 0 0 0	0 0 0 0 0 0 0 0 0 0 0 0 0 0	0 0 0 0 0 0 0 0 0 0 0 0 0 0 0	0 0 0 0 0 0 0 0 0 0 0 0 0 0 0 0 0 0 0	0 0 0 0 0 0 0 0 0 0 0 0 0 0 0 0 0 0 0	0 0 0 0 0 0 0 0 0 0 0 0 0 0 0 0	0 0 0 0 0 0 0 0 0 0 0 0 0 0 0 0 0 0 0	0 0 0 0 0 0 0 0 0 0 0 0 0 0 0 0 0 0 0	0 0 0 0 0 0 0 0 0 0 0 0 0 0 0 0 0 0 0
Framing of Car: Uncontrollable Gender Match Failure Glare on Plate Glare on Windshield Government Tag Illegible Plate Multiple Vehicles No Plate Other (Violation) Out of State Plate Plate Damaged Plate Obstructed Rejected by PD-Other Vehicle Match Failure Total Controllable Non-Issued Violations	0 0 0 0 0 0 0 0 0 0 0 0 0 0 0 0 0 0 0											
Framing of Car: Uncontrollable Gender Match Failure Glare on Plate Glare on Windshield Government Tag Illegible Plate Multiple Vehicles No Plate Other (Violation) Out of State Plate Plate Damaged Plate Obstructed Rejected by PD-Other Vehicle Match Failure Total Controllable Non-Issued Violations Clarity of Driver	0 0 0 0 0 0 0 0 0 0 0 0 0 0 0 0 0 0 0											
Framing of Car: Uncontrollable Gender Match Failure Glare on Plate Glare on Windshield Government Tag Illegible Plate Multiple Vehicles No Plate Other (Violation) Out of State Plate Plate Damaged Plate Obstructed Rejected by PD-Other Vehicle Match Failure Total Controllable Non-Issued Violations	0 0 0 0 0 0 0 0 0 0 0 0 0 0 0 0 0 0 0											

Data Error

Expired

Exposed

Framing of Car

Framing of Driver


Framing of Plate

Picture Bad

Total

Equipment Malfunction


xerox 🔊



Loc 2211: NB Park Presidio Blvd. @ Fulton St.




Events	Jan-18	Feb-18	Mar-18	Apr-18	May-18	Jun-18	Jul-18	Aug-18	Sep-18	Oct-18	Nov-18	Dec-18
Non-Violations	0	0	0	0	0	0	0	0	0	0	0	0
Violations	0	0	0	0	0	0	0	0	0	0	0	0
Total Events	0	0	0	0	0	0	0	0	0	0	0	0
Violations	Jan-18	Feb-18	Mar-18	Apr-18	May-18	Jun-18	Jul-18	Aug-18	Sep-18	Oct-18	Nov-18	Dec-18
Uncontrollable Non-Issued	0	0	0	0	0	0	0	0	0	0	0	0
Controllable Non-Issued	0	0	0	0	0	0	0	0	0	0	0	0
Citations	0	0	0	0	0	0	0	0	0	0	0	0
Daily Average Vehicle Passes	0	0	0	0	0	0	0	0	0	0	0	0
Average Violation Speed	0	0	0	0	0	0	0	0	0	0	0	0
Average Violation Opeed Average Issued Speed	0	0	0	0	0	0	0	0	0	0	0	0
Average Violation Red Seconds	0.0	0.0	0.0	0.0	0.0	0.0	0.0	0.0	0.0	0.0	0.0	0.0
Average Violation Red Seconds  Average Issued Red Seconds	0.0	0.0	0.0	0.0	0.0	0.0	0.0	0.0	0.0	0.0	0.0	0.0
Calendar Days	31	28	31	30	31	30	31	31	30	31	30	31
Daily Citation Yield	0	0	0	0	0	0	0	0	0	0	0	0
Citiation / Violation Issuance Rate	0%	0%	0%	0%	0%	0%	0%	0%	0%	0%	0%	0%
Controllable Issuance Rate	0%	0%	0%	0%	0%	0%	0%	0%	0%	0%	0%	0%
Non - Violations	Jan-18	Feb-18	Mar-18	Apr-18	May-18	Jun-18	Jul-18	Aug-18	Sep-18	Oct-18	Nov-18	Dec-18
Emergency Vehicle	0	0	0	0	0	0	0	0	0	0	0	0
Funeral/Parade	0	0	0	0	0	0	0	0	0	0	0	0
No Violation Occurred	0	0	0	0	0	0	0	0	0	0	0	0
Officer Present	0	0	0	0	0	0	0	0	0	0	0	0
Other (Non-Violation)	0	0	0	0	0	0	0	0	0	0	0	0
Rear Axle Activation	0	0	0	0	0	0	0	0	0	0	0	0
Right Turn - No Violation	0	0	0	0	0	0	0	0	0	0	0	0
Total	0	0	0	0	0	0	0	0	0	0	0	0
Uncontrollable Non-Issued Violations	Jan-18	Feb-18	Mar-18	Apr-18	May-18	Jun-18	Jul-18	Aug-18	Sep-18	Oct-18	Nov-18	Dec-18
Age Mismatch	0	0	0	0	0	0	0	0	0	0	0	0
Car Obstructed DMV No Hit	0	0	0	0	0	0	0	0	0	0	0	0
	0	0	0	0	0	0	0	0	0	0	0	0
Driver Obstructed	0					0		-	0	0	0	-
Framing of Car: Uncontrollable Gender Match Failure	0	0	0	0	0	0	0	0	0	0	0	0
Glare on Plate	0	0	0	0	0	0	0	0	0	0	0	0
Glare on Windshield	0	0	0	0	0	0	0	0	0	0	0	0
Government Tag	0	0	0	0	0	0	0	0	0	0	0	0
Illegible Plate	0	0	0	0	0	0	0	0	0	0	0	0
Multiple Vehicles	0	0	0	0	0	0	0	0	0	0	0	0
No Plate	0	0	0	0	0	0	0	0	0	0	0	0
Other (Violation)	0	0	0	0	0	0	0	0	0	0	0	0
Out of State Plate	0	0	0	0	0	0	0	0	0	0	0	0
Plate Damaged	0	0	0	0	0	0	0	0	0	0	0	0
Plate Obstructed	0	0	0	0	0	0	0	0	0	0	0	0
Rejected by PD-Other	0	0	0	0	0	0	0	0	0	0	0	0
Vehicle Match Failure	0	0	0	0	0	0	0	0	0	0	0	0
Total	0	0	0	0	0	0	0	0	0	0	0	0
Controllable Non-Issued Violations	Jan-18	Feb-18	Mar-18	Apr-18	May-18	Jun-18	Jul-18	Aug-18	Sep-18	Oct-18	Nov-18	Dec-18
Clarity of Driver	0	0	0	0	0	0	0	0	0	0	0	0
Clarity of Plate	0	0	0	0	0	0	0	0	0	0	0	0
Dark Interior	0	0	0	0	0	0	0	0	0	0	0	0
Data Error	0	0	0	0	0	0	0	0	0	0	0	0
Equipment Malfunction	0	0	0	0	0	0	0	0	0	0	0	0
Expired	0	0	0	0	0	0	0	0	0	0	0	0
Exposed	0	0	0	0	0	0	0	0	0	0	0	0
	0	0	0	0	0	0	0	0	0	0	0	0
Framing of Car					0	0	0	0	0	0	0	0
Framing of Driver	0	0	0	0				U				
	0	0	0	0	0	0	0	0	0	0	0	0
Framing of Driver	0											



Loc 2212: SB Park Presidio Blvd. @ Fulton St.



Events	Jan-18	Feb-18	Mar-18	Apr-18	May-18	Jun-18	Jul-18	Aug-18	Sep-18	Oct-18	Nov-18	Dec-18
Non-Violations	0	0	0	0	0	0	0	0	0	0	0	0
Violations	0	0	0	0	0	0	0	0	0	0	0	0
Total Events	0	0	0	0	0	0	0	0	0	0	0	0
Violations	Jan-18	Feb-18	Mar-18	Apr-18	May-18	Jun-18	Jul-18	Aug-18	Sep-18	Oct-18	Nov-18	Dec-18
Uncontrollable Non-Issued	0	0	0	0	0	0	0	0	0	0	0	0
Controllable Non-Issued	0	0	0	0	0	0	0	0	0	0	0	0
Citations	0	0	0	0	0	0	0	0	0	0	0	0
Daily Average Vehicle Passes	0	0	0	0	0	0	0	0	0	0	0	0
Average Violation Speed	0	0	0	0	0	0	0	0	0	0	0	0
Average Issued Speed	0	0	0	0	0	0	0	0	0	0	0	0
Average Violation Red Seconds	0.0	0.0	0.0	0.0	0.0	0.0	0.0	0.0	0.0	0.0	0.0	0.0
Average Issued Red Seconds	0.0	0.0	0.0	0.0	0.0	0.0	0.0	0.0	0.0	0.0	0.0	0.0
Calendar Days	31	28	31	30	31	30	31	31	30	31	30	31
Daily Citation Yield	0	0	0	0	0	0	0	0	0	0	0	0
Citiation / Violation Issuance Rate	0%	0%	0%	0%	0%	0%	0%	0%	0%	0%	0%	0%
Controllable Issuance Rate	0%	0%	0%	0%	0%	0%	0%	0%	0%	0%	0%	0%
Non - Violations	Jan-18	Feb-18	Mar-18	Apr-18	May-18	Jun-18	Jul-18	Aug-18	Sep-18	Oct-18	Nov-18	Dec-18
Emergency Vehicle	0	0	0	0	0	0	0	0	0	0	0	0
Funeral/Parade	0	0	0	0	0	0	0	0	0	0	0	0
No Violation Occurred	0	0	0	0	0	0	0	0	0	0	0	0
Officer Present	0	0	0	0	0	0	0	0	0	0	0	0
Other (Non-Violation)	0	0	0	0	0	0	0	0	0	0	0	0
Rear Axle Activation	0	0	0	0	0	0	0	0	0	0	0	0
Right Turn - No Violation	0	0	0	0	0	0	0	0	0	0	0	0
Total	0	0	0	0	0	0	0	0	0	0	0	0
Uncontrollable Non-Issued Violations	Jan-18	Feb-18	Mar-18	Apr-18	May-18	Jun-18	Jul-18	Aug-18	Sep-18	Oct-18	Nov-18	Dec-18
Age Mismatch	0	0	0	0	0	0	0	0	0	0	0	0
Car Obstructed	0	0	0	0	0	0	0	0	0	0	0	0
DMV No Hit	0	0	0	0	0	0	0	0	0	0	0	0
Driver Obstructed	0	0	0	0	0	0	0	0	0	0	0	0
Framing of Car: Uncontrollable	0	0	0	0	0	0	0	0	0	0	0	0
Gender Match Failure	0	0	0	0	0	0	0	0	0	0	0	0
Glare on Plate	0	0	0	0	0	0	0	0	0	0	0	0
Glare on Windshield	0	0	0	0	0	0	0	0	0	0	0	0
Government Tag	0	0	0	0	0	0	0	0	0	0	0	0
Illegible Plate	0	0	0	0	0	0	0	0	0	0	0	0
Multiple Vehicles	0	0	0	0	0	0	0	0	0	0	0	0
No Plate	0	0	0	0	0	0	0	0	0	0	0	0
Other (Violation)	0	0	0	0	0	0	0	0	0	0	0	0
Out of State Plate Plate Damaged	0	0	0	0	0	0	0	0	0	0	0	0
Plate Damaged Plate Obstructed	0	0	0	0	0	0	0	0	0	0	0	0
Rejected by PD-Other	0	0	0	0	0	0	0	0	0	0	0	0
Vehicle Match Failure	0	0	0	0	0	0	0	0	0	0	0	0
Total	0	0	0	0	0	0	0	0	0	0	0	0
Controllable Non-Issued Violations	Jan-18	Feb-18	Mar-18	Apr-18	May-18	Jun-18	Jul-18	Aug-18	Sep-18	Oct-18	Nov-18	Dec-18
Clarity of Driver	0	0	0	0	0	0	0	0	0	0	0	0
Clarity of Plate	0	0	0	0	0	0	0	0	0	0	0	0
Dark Interior	0	0	0	0	0	0	0	0	0	0	0	0
Data Error	0	0	0	0	0	0	0	0	0	0	0	0
Equipment Malfunction	0	0	0	0	0	0	0	0	0	0	0	0
Expired	0	0	0	0	0	0	0	0	0	0	0	0
Exposed	0	0	0	0	0	0	0	0	0	0	0	0
Framing of Car	0	0	0	0	0	0	0	0	0	0	0	0
Framing of Driver	0	0	0	0	0	0	0	0	0	0	0	0
Framing of Plate	0	0	0	0	0	0	0	0	0	0	0	0
Picture Bad	0	0	0	0	0	0	0	0	0	0	0	0
Total	0	0	0	0	0	0	0	0	0	0	0	0



Loc 2221: NB Park Presidio Blvd. @ Geary Blvd.



Events	Jan-18	Feb-18	Mar-18	Apr-18	May-18	Jun-18	Jul-18	Aug-18	Sep-18	Oct-18	Nov-18	Dec-18
Non-Violations	0	0	0	0	0	0	0	0	0	0	0	0
Violations	0	0	0	0	0	0	0	0	0	0	0	0
Total Events	0	0	0	0	0	0	0	0	0	0	0	0
Violations	Jan-18	Feb-18	Mar-18	Apr-18	May-18	Jun-18	Jul-18	Aug-18	Sep-18	Oct-18	Nov-18	Dec-18
Uncontrollable Non-Issued	0	0	0	0	0	0	0	0	0	0	0	0
Controllable Non-Issued	0	0	0	0	0	0	0	0	0	0	0	0
Citations	0	0	0	0	0	0	0	0	0	0	0	0
Daily Average Vehicle Passes	0	0	0	0	0	0	0	0	0	0	0	0
Average Violation Speed	0	0	0	0	0	0	0	0	0	0	0	0
Average Violation Opeed Average Issued Speed	0	0	0	0	0	0	0	0	0	0	0	0
Average Violation Red Seconds	0.0	0.0	0.0	0.0	0.0	0.0	0.0	0.0	0.0	0.0	0.0	0.0
Average Violation Red Seconds  Average Issued Red Seconds	0.0	0.0	0.0	0.0	0.0	0.0	0.0	0.0	0.0	0.0	0.0	0.0
Calendar Days	31	28	31	30	31	30	31	31	30	31	30	31
Daily Citation Yield	0	0	0	0	0	0	0	0	0	0	0	0
Citiation / Violation Issuance Rate	0%	0%	0%	0%	0%	0%	0%	0%	0%	0%	0%	0%
Controllable Issuance Rate	0%	0%	0%	0%	0%	0%	0%	0%	0%	0%	0%	0%
Non - Violations	Jan-18	Feb-18	Mar-18	Apr-18	May-18	Jun-18	Jul-18	Aug-18	Sep-18	Oct-18	Nov-18	Dec-18
Emergency Vehicle	0	0	0	0	0	0	0	0	0	0	0	0
Funeral/Parade	0	0	0	0	0	0	0	0	0	0	0	0
No Violation Occurred	0	0	0	0	0	0	0	0	0	0	0	0
Officer Present	0	0	0	0	0	0	0	0	0	0	0	0
Other (Non-Violation)	0	0	0	0	0	0	0	0	0	0	0	0
Rear Axle Activation	0	0	0	0	0	0	0	0	0	0	0	0
Right Turn - No Violation	0	0	0	0	0	0	0	0	0	0	0	0
Total	0	0	0	0	0	0	0	0	0	0	0	0
Uncontrollable Non-Issued Violations	Jan-18	Feb-18	Mar-18	Apr-18	May-18	Jun-18	Jul-18	Aug-18	Sep-18	Oct-18	Nov-18	Dec-18
Age Mismatch	0	0	0	0	0	0	0	0	0	0	0	0
Car Obstructed DMV No Hit	0	0	0	0	0	0	0	0	0	0	0	0
	0	0	0	0	0	0	0	0	0	0	0	0
Driver Obstructed	0					0		-	0	0	0	-
Framing of Car: Uncontrollable Gender Match Failure	0	0	0	0	0	0	0	0	0	0	0	0
Glare on Plate	0	0	0	0	0	0	0	0	0	0	0	0
Glare on Windshield	0	0	0	0	0	0	0	0	0	0	0	0
Government Tag	0	0	0	0	0	0	0	0	0	0	0	0
Illegible Plate	0	0	0	0	0	0	0	0	0	0	0	0
Multiple Vehicles	0	0	0	0	0	0	0	0	0	0	0	0
No Plate	0	0	0	0	0	0	0	0	0	0	0	0
Other (Violation)	0	0	0	0	0	0	0	0	0	0	0	0
Out of State Plate	0	0	0	0	0	0	0	0	0	0	0	0
Plate Damaged	0	0	0	0	0	0	0	0	0	0	0	0
Plate Obstructed	0	0	0	0	0	0	0	0	0	0	0	0
Rejected by PD-Other	0	0	0	0	0	0	0	0	0	0	0	0
Vehicle Match Failure	0	0	0	0	0	0	0	0	0	0	0	0
Total	0	0	0	0	0	0	0	0	0	0	0	0
Controllable Non-Issued Violations	Jan-18	Feb-18	Mar-18	Apr-18	May-18	Jun-18	Jul-18	Aug-18	Sep-18	Oct-18	Nov-18	Dec-18
Clarity of Driver	0	0	0	0	0	0	0	0	0	0	0	0
Clarity of Plate	0	0	0	0	0	0	0	0	0	0	0	0
Dark Interior	0	0	0	0	0	0	0	0	0	0	0	0
Data Error	0	0	0	0	0	0	0	0	0	0	0	0
Equipment Malfunction	0	0	0	0	0	0	0	0	0	0	0	0
Expired	0	0	0	0	0	0	0	0	0	0	0	0
Exposed	0	0	0	0	0	0	0	0	0	0	0	0
	0	0	0	0	0	0	0	0	0	0	0	0
Framing of Car					0	0	0	0	0	0	0	0
Framing of Driver	0	0	0	0				U				
	0	0	0	0	0	0	0	0	0	0	0	0
Framing of Driver	0											





Loc 2222: SB Park Presidio Blvd. @ Geary Blvd.

Events	Jan-18	Feb-18	Mar-18	Apr-18	May-18	Jun-18	Jul-18	Aug-18	Sep-18	Oct-18	Nov-18	Dec-18
Non-Violations	0	0	0	0	0	0	0	0	0	0	0	0
Violations	0	0	0	0	0	0	0	0	0	0	0	0
Total Events	0	0	0	0	0	0	0	0	0	0	0	0
Violations	Jan-18	Feb-18	Mar-18	Apr-18	May-18	Jun-18	Jul-18	Aug-18	Sep-18	Oct-18	Nov-18	Dec-18
Uncontrollable Non-Issued	0	0	0	0	0	0	0	0	0	0	0	0
Controllable Non-Issued	0	0	0	0	0	0	0	0	0	0	0	0
Citations	0	0	0	0	0	0	0	0	0	0	0	0
		•			•	•				_	•	_
Daily Average Vehicle Passes	0	0	0	0	0	0	0	0	0	0	0	0
Average Violation Speed Average Issued Speed	0	0	0	0	0	0	0	0	0	0	0	0
Average Violation Red Seconds	0.0	0.0	0.0	0.0	0.0	0.0	0.0	0.0	0.0	0.0	0.0	0.0
Average Issued Red Seconds	0.0	0.0	0.0	0.0	0.0	0.0	0.0	0.0	0.0	0.0	0.0	0.0
·												
Calendar Days	31	28	31	30	31	30	31	31	30	31	30	31
Daily Citation Yield	0	0	0	0	0	0	0	0	0	0	0	0
Citiation / Violation Issuance Rate	0%	0%	0%	0%	0%	0%	0%	0%	0%	0%	0%	0%
Controllable Issuance Rate	0%	0%	0%	0%	0%	0%	0%	0%	0%	0%	0%	0%
Non - Violations	Jan-18	Feb-18	Mar-18	Apr-18	May-18	Jun-18	Jul-18	Aug-18	Sep-18	Oct-18	Nov-18	Dec-18
Emergency Vehicle	0	0	0	0	0	0	0	0	0	0	0	0
Funeral/Parade	0	0	0	0	0	0	0	0	0	0	0	0
No Violation Occurred	0	0	0	0	0	0	0	0	0	0	0	0
Officer Present	0	0	0	0	0	0	0	0	0	0	0	0
Other (Non-Violation)	0	0	0	0	0	0	0	0	0	0	0	0
Rear Axle Activation	0	0	0	0	0	0	0	0	0	0	0	0
Right Turn - No Violation	0	0	0	0	0	0	0	0	0	0	0	0
Total Uncontrollable Non-Issued Violations	Jan-18	Feb-18	Mar-18	Apr-18	May-18	Jun-18	Jul-18	Aug-18	Sep-18	Oct-18	Nov-18	Dec-18
Age Mismatch	0 0	0	0	Apr-16	0	0	0 0	Aug-16	0 0	000-16	0	0
Car Obstructed	0	0	0	0	0	0	0	0	0	0	0	0
DMV No Hit	0	0	0	0	0	0	0	0	0	0	0	0
Driver Obstructed	0	0	0	0	0	0	0	0	0	0	0	0
Framing of Car: Uncontrollable	0	0	0	0	0	0	0	0	0	0	0	0
Gender Match Failure	0	0	0	0	0	0	0	0	0	0	0	0
Glare on Plate	0	0	0	0	0	0	0	0	0	0	0	0
Glare on Windshield	0	0	0	0	0	0	0	0	0	0	0	0
Government Tag	0	0	0	0	0	0	0	0	0	0	0	0
Illegible Plate	0	0	0	0	0	0	0	0	0	0	0	0
Multiple Vehicles	0	0	0	0	0	0	0	0	0	0	0	0
No Plate	0	0	0	0	0	0	0	0	0	0	0	0
Other (Violation)	0	0	0	0	0	0	0	0	0	0	0	0
Out of State Plate	0	0	0	0	0	0	0	0	0	0	0	0
Plate Damaged	0	0	0	0	0	0	0	0	0	0	0	0
Plate Obstructed	0	0	0	0	0	0	0	0	0	0	0	0
Rejected by PD-Other	0	0	0	0	0	0	0	0	0	0	0	0
Vehicle Match Failure	0	0	0	0	0	0	0	0	0	0	0	0
Total	0	0	0	0	0	0	0	0	0	0	0	0
Controllable Non-Issued Violations	Jan-18	Feb-18	Mar-18	Apr-18	May-18	Jun-18	Jul-18	Aug-18	Sep-18	Oct-18	Nov-18	Dec-18
Clarity of Driver	0	0	0	0	0	0	0	0	0	0	0	0
Clarity of Plate	0	0	0	0	0	0	0	0	0	0	0	0
Dark Interior	0	0	0	0	0	0	0	0	0	0	0	0
Data Error	0	0	0	0	0	0	0	0	0	0	0	0
Equipment Malfunction	0	0	0	0	0	0	0	0	0	0	0	0
Expired	0	0	0	0	0	0	0	0	0	0	0	0
Exposed	0	0	0	0	0	0	0	0	0	0	0	0
Framing of Car	0	0	0	0	0	0	0	0	0	0	0	0
Framing of Driver	0	0	0	0	0	0	0	0	0	0	0	0
Framing of Plate	0	0	0	0	0	0	0	0	0	0	0	0
Picture Bad	0	0	0	0	0	0	0	0	0	0	0	0
Total	0	0	0	0	0	0	0	0	0	0	0	0

xerox 🔊



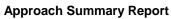


Loc 2233: EB Geary Blvd. @ Park Presidio Blvd.



Violations	Events	Jan-18	Feb-18	Mar-18	Apr-18	May-18	Jun-18	Jul-18	Aug-18	Sep-18	Oct-18	Nov-18	Dec-18
Total Events	Non-Violations	0	0	0	0	0	0	0	0	0	0	0	0
Vicintors	Violations	0	0	0	0	0	0	0	0	0	0	0	0
Uncontrolable Non-Issued	Total Events	0	0	0	0	0	0	0	0	0	0	0	0
Controllate Non-Inserted   0   0   0   0   0   0   0   0   0	Violations	Jan-18	Feb-18	Mar-18	Apr-18	May-18	Jun-18	Jul-18	Aug-18	Sep-18	Oct-18	Nov-18	Dec-18
Citations	Uncontrollable Non-Issued	0	0	0	0	0	0	0	0	0	0	0	0
Daily Average Vehicle Passes	Controllable Non-Issued	0	0	0	0	0	0	0	0	0	0	0	0
Average Volation Speed	Citations	0	0	0	0	0	0	0	0	0	0	0	0
Average Volation Speed	Daily Average Vehicle Passes	0	0	0	0	0	0	0	0	0	0	0	0
Average Vision Speed Average Vision Red Seconds 0 0 0 0 0 0 0 0 0 0 0 0 0 0 0 0 0 0 0	, ,								_				
Average Notation Red Seconds 0.0 0.0 0.0 0.0 0.0 0.0 0.0 0.0 0.0 0.0					-								
Average Issued Red Seconds					-							_	
Calendar Days													
Daily Citation Yield	Calandar Dava	21	20	21	20	21	20	21	21	20	21	20	21
Cistation / Violation Issuance Rate													
Controllable Issuance Rate	,								_				
Non-Wolstons													
Emergancy Vehicle													
Funeral/Parade													
No Violation Occurred  0 0 0 0 0 0 0 0 0 0 0 0 0 0 0 0 0 0 0					-				_			-	
Office   Present   0													
Other (Non-Violation)													
Right Turn - No Violation		0	0			0	0	0	0	0	0	0	0
Total	Rear Axle Activation	0	0	0	0	0	0	0	0	0	0	0	0
Uncontrollable Non-Issued Violations	Right Turn - No Violation	0	0	0	0	0	0	0	0	0	0	0	0
Age Mismatch         0 <t< td=""><td>Total</td><td>0</td><td>0</td><td>0</td><td>0</td><td>0</td><td>0</td><td>0</td><td>0</td><td>0</td><td>0</td><td>0</td><td>0</td></t<>	Total	0	0	0	0	0	0	0	0	0	0	0	0
Car Obstructed         0		Jan-18	Feb-18	Mar-18	Apr-18	May-18	Jun-18	Jul-18	Aug-18	Sep-18	Oct-18	Nov-18	Dec-18
DMV No Hit	Age Mismatch	0	0	0	0	0	0	0	0	0	0	0	0
Driver Obstructed	Car Obstructed	0	0	0	0	0	0	0	0	0	0	0	0
Framing of Car: Uncontrollable	DMV No Hit	0	0	0	0	0	0	0	0	0	0	0	0
Gender Match Failure	Driver Obstructed	0	0	0	0	0	0	0	0	0	0	0	0
Glare on Plate	Framing of Car: Uncontrollable	0	0	0	0	0	0	0	0	0	0	0	0
Glare on Windshield	Gender Match Failure	0	0	0	0	0	0	0	0	0	0	0	0
Government Tag	Glare on Plate	0	0	0	0	0	0	0	0	0	0	0	0
Illegible Plate	Glare on Windshield	0	0	0		0	0	0	0	0	0		0
Multiple Vehicles         0		0	0	0	0	0	0	0	0	0	0	0	0
No Plate					-		-		_				_
Other (Violation)         0	·											-	
Out of State Plate         0													
Plate Damaged	,						-		_	_			
Plate Obstructed									_				
Rejected by PD-Other         0	ŭ .											-	
Vehicle Match Failure         0					-		-					-	
Total         0 <td></td> <td></td> <td></td> <td></td> <td></td> <td></td> <td></td> <td></td> <td>_</td> <td></td> <td>_</td> <td></td> <td>_</td>									_		_		_
Controllable Non-Issued Violations         Jan-18         Feb-18         Mar-18         Apr-18         May-18         Jul-18         Aug-18         Sep-18         Oct-18         Nov-18         Dec-18           Clarity of Driver         0													
Clarity of Driver         0				_	_	_	_	_	-	-		_	
Clarity of Plate         0											1		
Dark Interior         0         <													
Data Error         0													
Equipment Malfunction         0													
Expired         0 </td <td></td> <td>-</td> <td></td> <td></td>											-		
Exposed         0 </td <td></td>													
Framing of Driver         0	•	0	0	0	0	0	0	0	0	0	0	0	0
Framing of Plate         0         0         0         0         0         0         0         0         0         0         0         0           Picture Bad         0         0         0         0         0         0         0         0         0         0         0         0         0	Framing of Car	0	0	0	0	0	0	0	0	0	0	0	0
Picture Bad 0 0 0 0 0 0 0 0 0 0 0	Framing of Driver	0	0	0	0	0	0	0	0	0	0	0	0
	Framing of Plate	0	0	0		0	0	0	0	0	0	0	0
Total 0 0 0 0 0 0 0 0 0 0 0 0	Picture Bad	0	0	0	0	0	0	0	0	0	0	0	0
	Total	0	0	0	0	0	0	0	0	0	0	0	0






Loc 2234: WB Geary Blvd. @ Park Presidio Blvd.




Events	Jan-18	Feb-18	Mar-18	Apr-18	May-18	Jun-18	Jul-18	Aug-18	Sep-18	Oct-18	Nov-18	Dec-18
Non-Violations	0	0	0	0	Ő	0	0	0	0	0	0	0
Violations	0	0	0	0	0	0	0	0	0	0	0	0
Total Events	0	0	0	0	0	0	0	0	0	0	0	0
Violations	Jan-18	Feb-18	Mar-18	Apr-18	May-18	Jun-18	Jul-18	Aug-18	Sep-18	Oct-18	Nov-18	Dec-18
Uncontrollable Non-Issued	0	0	0	0	0	0	0	0	0	0	0	0
Controllable Non-Issued	0	0	0	0	0	0	0	0	0	0	0	0
Citations	0	0	0	0	0	0	0	0	0	0	0	0
	-			-			-	-	-	-		•
Daily Average Vehicle Passes	0	0	0	0	0	0	0	0	0	0	0	0
Average Violation Speed	0	0	0	0	0	0	0	0	0	0	0	0
Average Issued Speed	0	0	0	0	0	0	0	0	0	0	0	0
Average Violation Red Seconds	0.0	0.0	0.0	0.0	0.0	0.0	0.0	0.0	0.0	0.0	0.0	0.0
Average Issued Red Seconds	0.0	0.0	0.0	0.0	0.0	0.0	0.0	0.0	0.0	0.0	0.0	0.0
Calendar Days	31	28	31	30	31	30	31	31	30	31	30	31
Daily Citation Yield	0	0	0	0	0	0	0	0	0	0	0	0
Citiation / Violation Issuance Rate	0%	0%	0%	0%	0%	0%	0%	0%	0%	0%	0%	0%
Controllable Issuance Rate	0%	0%	0%	0%	0%	0%	0%	0%	0%	0%	0%	0%
Non - Violations	Jan-18	Feb-18	Mar-18	Apr-18	May-18	Jun-18	Jul-18	Aug-18	Sep-18	Oct-18	Nov-18	Dec-18
Emergency Vehicle	0	0	0	0	0	0	0	0	0	0	0	0
Funeral/Parade	0	0	0	0	0	0	0	0	0	0	0	0
No Violation Occurred	0	0	0	0	0	0	0	0	0	0	0	0
Officer Present	0	0	0	0	0	0	0	0	0	0	0	0
Other (Non-Violation)	0	0	0	0	0	0	0	0	0	0	0	0
Rear Axle Activation	0	0	0	0	0	0	0	0	0	0	0	0
Right Turn - No Violation	0	0	0	0	0	0	0	0	0	0	0	0
Total	0	0	0	0	0	0	0	0	0	0	0	0
Uncontrollable Non-Issued Violations	Jan-18	Feb-18	Mar-18	Apr-18	May-18	Jun-18	Jul-18	Aug-18	Sep-18	Oct-18	Nov-18	Dec-18
Age Mismatch	0	0	0	0	0	0	0	0	0	0	0	0
Car Obstructed	0	0	0	0	0	0	0	0	0	0	0	0
DMV No Hit	0	0	0	0	0	0	0	0	0	0	0	0
Driver Obstructed	0	0	0	0	0	0	0	0	0	0	0	0
Framing of Car: Uncontrollable	0	0	0	0	0	0	0	0	0	0	0	0
Gender Match Failure	0	0	0	0	0	0	0	0	0	0	0	0
Glare on Plate	0	0	0	0	0	0	0	0	0	0	0	0
Glare on Windshield	0	0	0	0	0	0	0	0	0	0	0	0
Government Tag	0	0	0	0	0	0	0	0	0	0	0	0
Illegible Plate	0	0	0	0	0	0	0	0	0	0	0	0
Multiple Vehicles	0	0	0	0	0	0	0	0	0	0	0	0
No Plate	0	0	0	0	0	0	0	0	0	0	0	0
Other (Violation)	0	0	0	0	0	0	0	0	0	0	0	0
Out of State Plate	0	0	0	0	0	0	0	0	0	0	0	0
Plate Damaged	0	0	0	0	0	0	0	0	0	0	0	0
Plate Obstructed	0	0	0	0	0	0	0	0	0	0	0	0
Rejected by PD-Other	0	0	0	0	0	0	0	0	0	0	0	0
Vehicle Match Failure	0	0	0	0	0	0	0	0	0	0	0	0
Total	0	0	0	0	0	0	0	0	0	0	0	0
Controllable Non-Issued Violations	Jan-18	Feb-18	Mar-18	Apr-18	May-18	Jun-18	Jul-18	Aug-18	Sep-18	Oct-18	Nov-18	Dec-18
Clarity of Driver	0	0	0	0	0	0	0	0	0	0	0	0
Clarity of Plate	0	0	0	0	0	0	0	0	0	0	0	0
Dark Interior	0	0	0	0	0	0	0	0	0	0	0	0
Data Error	0	0	0	0	0	0	0	0	0	0	0	0
Equipment Malfunction	0	0	0	0	0	0	0	0	0	0	0	0
Expired	0	0	0	0	0	0	0	0	0	0	0	0
Exposed	0	0	0	0	0	0	0	0	0	0	0	0
Framing of Car	0	0	0	0	0	0	0	0	0	0	0	0
Framing of Driver	-		_									0
	0	0	0	0	0	0	0	0	0	0	0	
Framing of Plate	0	0	0	0	0	0	0	0	0	0	0	0
	0	0										



Loc 2241: NB Park Presidio Blvd. @ Lake St.



Events	Jan-18	Feb-18	Mar-18	Apr-18	May-18	Jun-18	Jul-18	Aug-18	Sep-18	Oct-18	Nov-18	Dec-18
Non-Violations	0	0	0	0	0	0	0	0	0	0	0	0
Violations	0	0	0	0	0	0	0	0	0	0	0	0
Total Events	0	0	0	0	0	0	0	0	0	0	0	0
Violations	Jan-18	Feb-18	Mar-18	Apr-18	May-18	Jun-18	Jul-18	Aug-18	Sep-18	Oct-18	Nov-18	Dec-18
Uncontrollable Non-Issued	0	0	0	0	0	0	0	0	0	0	0	0
Controllable Non-Issued	0	0	0	0	0	0	0	0	0	0	0	0
Citations	0	0	0	0	0	0	0	0	0	0	0	0
Daily Average Vehicle Passes	0	0	0	0	0	0	0	0	0	0	0	0
Average Violation Speed	0	0	0	0	0	0	0	0	0	0	0	0
Average Issued Speed	0	0	0	0	0	0	0	0	0	0	0	0
Average Violation Red Seconds	0.0	0.0	0.0	0.0	0.0	0.0	0.0	0.0	0.0	0.0	0.0	0.0
Average Issued Red Seconds	0.0	0.0	0.0	0.0	0.0	0.0	0.0	0.0	0.0	0.0	0.0	0.0
·												
Calendar Days Daily Citation Yield	31 0	28 0	31 0	30 0	31 0	30 0	31 0	31 0	30 0	31 0	30 0	31 0
Citiation / Violation Issuance Rate	0%	0%	0%	0%	0%	0%	0%	0%	0%	0%	0%	0%
	#DIV/0!	0%	0%	0%	0%	0%	0%	0%	0%	0%	0%	0%
Controllable Issuance Rate  Non - Violations	#DIV/0! Jan-18	Feb-18	Mar-18	Apr-18	May-18	Jun-18	Jul-18	Aug-18	Sep-18	Oct-18	Nov-18	Dec-18
Emergency Vehicle	0	0	0	Apr-16	0	0	0 0	Aug-16	0 0	001-16	0	0
Funeral/Parade	0	0	0	0	0	0	0	0	0	0	0	0
No Violation Occurred	0	0	0	0	0	0	0	0	0	0	0	0
Officer Present	0	0	0	0	0	0	0	0	0	0	0	0
Other (Non-Violation)	0	0	0	0	0	0	0	0	0	0	0	0
Rear Axle Activation	0	0	0	0	0	0	0	0	0	0	0	0
Right Turn - No Violation	0	0	0	0	0	0	0	0	0	0	0	0
Total	0	0	0	0	0	0	0	0	0	0	0	0
Uncontrollable Non-Issued Violations	Jan-18	Feb-18	Mar-18	Apr-18	May-18	Jun-18	Jul-18	Aug-18	Sep-18	Oct-18	Nov-18	Dec-18
Age Mismatch	0	0	0	0	0	0	0	0	0	0	0	0
Car Obstructed	0	0	0	0	0	0	0	0	0	0	0	0
DMV No Hit	0	0	0	0	0	0	0	0	0	0	0	0
Driver Obstructed	0	0	0	0	0	0	0	0	0	0	0	0
Framing of Car: Uncontrollable	0	0	0	0	0	0	0	0	0	0	0	0
Gender Match Failure	0	0	0	0	0	0	0	0	0	0	0	0
Glare on Plate	0	0	0	0	0	0	0	0	0	0	0	0
Glare on Windshield	0	0	0	0	0	0	0	0	0	0	0	0
Government Tag	0	0	0	0	0	0	0	0	0	0	0	0
Illegible Plate	0	0	0	0	0	0	0	0	0	0	0	0
Multiple Vehicles	0	0	0	0	0	0	0	0	0	0	0	0
No Plate	0	0	0	0	0	0	0	0	0	0	0	0
Other (Violation)	0	0	0	0	0	0	0	0	0	0	0	0
Out of State Plate	0	0	0	0	0	0	0	0	0	0	0	0
Plate Damaged	0	0	0	0	0	0	0	0	0	0	0	0
Plate Obstructed	0	0	0	0	0	0	0	0	0	0	0	0
Rejected by PD-Other	0	0	0	0	0	0	0	0	0	0	0	0
Vehicle Match Failure	0	0	0	0	0	0	0	0	0	0	0	0
Total	0	0	0	0	0	0	0	0	0	0	0	0
Controllable Non-Issued Violations	Jan-18	Feb-18	Mar-18	Apr-18	May-18	Jun-18	Jul-18	Aug-18	Sep-18	Oct-18	Nov-18	Dec-18
Clarity of Plate	0	0	0	0	0	0	0	0	0	0	0	0
Clarity of Plate  Dark Interior	0	0	0	0	0	0	0	0	0	0	0	0
Data Error	0	0	0	0	0	0	0	0	0	0	0	0
Equipment Malfunction	0	0	0	0	0	0	0	0	0	0	0	0
Expired	0	0	0	0	0	0	0	0	0	0	0	0
Exposed	0	0	0	0	0	0	0	0	0	0	0	0
Framing of Car	0	0	0	0	0	0	0	0	0	0	0	0
Framing of Cal	0	0	0	0	0	0	0	0	0	0	0	0
Framing of Briver Framing of Plate	0	0	0	0	0	0	0	0	0	0	0	0
Picture Bad	0	0	0	0	0	0	0	0	0	0	0	0
Total	0	0	0	0	0	0	0	0	0	0	0	0
10.01		<u>,                                     </u>	U				J	J	J		J	J



Loc 2242: SB Park Presidio Blvd. @ Lake St.



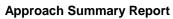
Non-Violations	Events	Jan-18	Feb-18	Mar-18	Apr-18	May-18	Jun-18	Jul-18	Aug-18	Sep-18	Oct-18	Nov-18	Dec-18
Total Events	Non-Violations	10	0	0	0	0	0	0	0	0	0	0	0
Visitations	Violations	0	0	0	0	0	0	0	0	0	0	0	0
Uncontrollable Nont-Issued	Total Events	10	0	0	0	0	0	0	0	0	0	0	0
Controllable Nan-Saused	Violations	Jan-18	Feb-18	Mar-18	Apr-18	May-18	Jun-18	Jul-18	Aug-18	Sep-18	Oct-18	Nov-18	Dec-18
Catalons	Uncontrollable Non-Issued	0	0	0	0	0	0	0	0	0	0	0	0
Daily Average Vehicle Prasses   0	Controllable Non-Issued	0	0	0	0	0	0	0	0	0	0	0	0
Average Violation   Speed	Citations	0	0	0	0	0	0	0	0	0	0	0	0
Average Isuation Speed 0 0 0 0 0 0 0 0 0 0 0 0 0 0 0 0 0 0	Deile Access to Vehicle Deces		^	^	_	_	^	^	_	_	_		
Average Violation Red Seconds	, ,									_			
Average Volation Red Seconds									_				
Averrage Issued Red Seconds					-				_				
Calendar Days													
Daily Chatton Yield	Average Issued Red Seconds	0.0	0.0	0.0	0.0	0.0	0.0	0.0	0.0	0.0	0.0	0.0	0.0
Cistation / Violation Issuance Rate	Calendar Days	31	28	31	30	31	30	31	31	30	31	30	31
Controllable Issuance Rate	Daily Citation Yield	0	0	0	0	0	0	0	0	0	0	0	0
Non - Volations	Citiation / Violation Issuance Rate	0%	0%	0%	0%	0%	0%	0%	0%	0%	0%	0%	0%
Emergency Vehicle	Controllable Issuance Rate	0%	0%	0%	0%	0%	0%	0%	0%	0%	0%	0%	0%
Emergency Vehicle		Jan-18	Feb-18	Mar-18	Apr-18	May-18		Jul-18	Aug-18		Oct-18	Nov-18	Dec-18
Funeral/Parade													
No Violation Occurred 10 0 0 0 0 0 0 0 0 0 0 0 0 0 0 0 0 0 0	<u> </u>					0		0	0				0
Officer Present         0													
Rear Axle Activation	Officer Present	0	0	0	0	0	0	0	0	0	0	0	0
Rear Avide Activation									_				_
Fight Tum - No Violation	Rear Axle Activation	0	0	0	0	0	0	0	0	0	0	0	0
Total													
Uncontrollable Non-Issued Violations	· ·												
Age Mismatch         0 <t< td=""><td></td><td>Jan-18</td><td>Feb-18</td><td>Mar-18</td><td>Anr-18</td><td>May-18</td><td>Jun-18</td><td>Jul-18</td><td>Aug-18</td><td>Sep-18</td><td>Oct-18</td><td>Nov-18</td><td>Dec-18</td></t<>		Jan-18	Feb-18	Mar-18	Anr-18	May-18	Jun-18	Jul-18	Aug-18	Sep-18	Oct-18	Nov-18	Dec-18
Car Obstructed         0													
DMV No Hit	9	_			-				_				_
Driver Obstructed													
Framing of Car: Uncontrollable		_							_				
Gender Match Failure				_	-		_						_
Glare on Plate	ū .												
Glare on Windshield		_			-		-		_		_	_	_
Government Tag					-				_				
Illegible Plate													
Multiple Vehicles         0	ū												
No Plate	0	_							_				
Other (Violation)         0									_				
Out of State Plate         0							_						
Plate Damaged	,	_			-		_		_	_	_	_	_
Plate Obstructed									_				
Rejected by PD-Other	<u> </u>								_				
Vehicle Match Failure         0							_						
Total         0 <td>• •</td> <td></td> <td>_</td>	• •												_
Controllable Non-Issued Violations         Jan-18         Feb-18         Mar-18         Apr-18         May-18         Jul-18         Jul-18         Aug-18         Sep-18         Oct-18         Nov-18         Dec-18           Clarity of Driver         0													_
Clarity of Driver         0					_		_	_	_	_	_	_	-
Clarity of Plate         0													
Dark Interior         0         <													
Data Error         0	•												
Equipment Malfunction         0													
Expired         0 </td <td></td>													
Exposed         0 </td <td>• •</td> <td></td> <td></td> <td></td> <td></td> <td></td> <td></td> <td></td> <td>_</td> <td></td> <td></td> <td></td> <td></td>	• •								_				
Framing of Car         0									_				
Framing of Driver         0	•												
Framing of Plate         0													
Picture Bad 0 0 0 0 0 0 0 0 0 0 0													
Total													
	Total	0	0	0	0	0	0	0	0	0	0	0	0



**Approach Summary Report** 

Loc 2253: EB Marina Blvd. @ Lyon St.

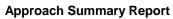
Non-Violationes	Events	Jan-18	Feb-18	Mar-18	Apr-18	May-18	Jun-18	Jul-18	Aug-18	Sep-18	Oct-18	Nov-18	Dec-18
Total Events  0 0 0 0 0 0 0 0 0 0 0 0 0 0 0 0 0 0 0													
Volations	Violations	0	0	0	0	0	0	0	0	0	0	0	0
Uncontrollable Non-Issued  0 0 0 0 0 0 0 0 0 0 0 0 0 0 0 0 0 0 0	Total Events	0	0	0	0	0	0	0	0	0	0	0	0
Centrollable Non-Issued  0 0 0 0 0 0 0 0 0 0 0 0 0 0 0 0 0 0 0	Violations	Jan-18	Feb-18	Mar-18	Apr-18	May-18	Jun-18	Jul-18	Aug-18	Sep-18	Oct-18	Nov-18	Dec-18
Citations	Uncontrollable Non-Issued	0	0	0	0	0	0	0	0	0	0	0	0
Daily Average Vehicle Pisses   0	Controllable Non-Issued	0	0	0	0	0	0	0	0	0	0	0	0
Average Violation Speed	Citations	0	0	0	0	0	0	0	0	0	0	0	0
Average Violation Speed	Daily Average Vehicle Passes	0	0	0	0	0	0	0	0	0	0	0	0
Average Violation Red Seconds 0.0 0.0 0.0 0.0 0.0 0.0 0.0 0.0 0.0 0.	Average Violation Speed	0	0	0	0	0	0	0	0	0	0	0	0
Averrage Issued Red Seconds		0	0	0	0	0	0	0	0	0	0	0	0
Calendar Days	Average Violation Red Seconds	0.0	0.0	0.0	0.0	0.0	0.0	0.0	0.0	0.0	0.0	0.0	0.0
Daily Cliston Yield  O O O O O O O O O O O O O O O O O O O	Average Issued Red Seconds	0.0	0.0	0.0	0.0	0.0	0.0	0.0	0.0	0.0	0.0	0.0	0.0
Clisation / Violation Issuance Rate	Calendar Days	31	28	31	30	31	30	31	31	30	31	30	31
Controllable Issuance Rate	Daily Citation Yield	0	0	0	0	0	0	0	0	0	0	0	0
Non-Volations	Citiation / Violation Issuance Rate	0%	0%	0%	0%	0%	0%	0%	0%	0%	0%	0%	0%
Emergency Vehicle	Controllable Issuance Rate	0%	0%	0%	0%	0%	0%	0%	0%	0%	0%	0%	0%
Funeral/Parade													
No Violation Occurred  0 0 0 0 0 0 0 0 0 0 0 0 0 0 0 0 0 0 0		-			-								
Officer (Present Officer (Present Officer (Nor-Violation) Officer (Nor-Violati													
Other (Non-Violation)							-	_	_	_			
Rear Axle Activation													
Right Turn - No Violation	,												
Total		-			-								
Uncontrollable Non-Issued Violations	· ·				-		_	_		_	_	_	
Age Mismatch         0 <t< td=""><td></td><td></td><td></td><td></td><td>_</td><td></td><td></td><td>_</td><td></td><td></td><td></td><td></td><td></td></t<>					_			_					
Car Obstructed													
DMV No Hit	· ·												
Driver Obstructed		-			-								
Framing of Car: Uncontrollable					-		-				_	_	
Gender Match Failure													
Glare on Plate 0 0 0 0 0 0 0 0 0 0 0 0 0 0 0 0 0 0 0	ū												
Glare on Windshield							_	_	_	_			
Illegible Plate		0						0	0				
Multiple Vehicles         0	Government Tag	0	0	0	0	0	0	0	0	0	0	0	0
No Plate         0<	Illegible Plate	0	0	0	0	0	0	0	0	0	0	0	0
Other (Violation)         0	Multiple Vehicles	0	0	0	0	0	0	0	0	0	0	0	0
Out of State Plate         0	No Plate	0	0	0	0	0	0	0	0	0	0	0	0
Plate Damaged         0         <								_	_				
Plate Obstructed         0					-			_					
Rejected by PD-Other         0	ŭ	-											
Vehicle Match Failure         0							_						
Total         0 <td></td> <td></td> <td></td> <td></td> <td></td> <td></td> <td></td> <td>_</td> <td></td> <td>_</td> <td></td> <td></td> <td></td>								_		_			
Controllable Non-Issued Violations   Jan-18   Feb-18   Mar-18   Apr-18   May-18   Jun-18   Jul-18   Aug-18   Sep-18   Oct-18   Nov-18   Dec-18													
Clarity of Driver         0		_		-	-		-	_	_	_			
Clarity of Plate         0													
Dark Interior         0         <	·												
Data Error         0													
Equipment Malfunction         0													
Expired         0 </td <td></td>													
Exposed         0 </td <td></td> <td></td> <td>0</td> <td>0</td> <td>0</td> <td></td> <td></td> <td></td> <td></td> <td></td> <td></td> <td>-</td> <td></td>			0	0	0							-	
Framing of Car         0	Equipment Malfunction	0							0	0	0	0	0
Framing of Driver         0	Equipment Malfunction Expired	0	0	0	0	0	0	0					
Picture Bad 0 0 0 0 0 0 0 0 0 0 0 0	Equipment Malfunction Expired Exposed	0 0 0	0	0	0	0	0	0	0	0	0	0	0
	Equipment Malfunction Expired Exposed Framing of Car	0 0 0 0	0 0 0	0 0 0	0 0 0	0 0 0	0 0 0	0 0 0	0	0	0	0	0
Total 0 0 0 0 0 0 0 0 0 0 0 0	Equipment Malfunction Expired Exposed Framing of Car Framing of Driver	0 0 0 0	0 0 0 0	0 0 0 0	0 0 0 0	0 0 0 0	0 0 0 0	0 0 0	0 0 0	0 0 0	0 0 0	0 0 0	0 0 0
	Equipment Malfunction Expired Exposed Framing of Car Framing of Driver Framing of Plate	0 0 0 0 0	0 0 0 0	0 0 0									







Events	Jan-18	Feb-18	Mar-18	Apr-18	May-18	Jun-18	Jul-18	Aug-18	Sep-18	Oct-18	Nov-18	Dec-18
Non-Violations	0	0	0	0	0	0	0	0	0	0	0	0
Violations	0	0	0	0	0	0	0	0	0	0	0	0
Total Events	0	0	0	0	0	0	0	0	0	0	0	0
Violations	Jan-18	Feb-18	Mar-18	Apr-18	May-18	Jun-18	Jul-18	Aug-18	Sep-18	Oct-18	Nov-18	Dec-18
Uncontrollable Non-Issued	0	0	0	0	0	0	0	0	0	0	0	0
Controllable Non-Issued	0	0	0	0	0	0	0	0	0	0	0	0
Citations	0	0	0	0	0	0	0	0	0	0	0	0
Daily Average Vehicle Passes	0	0	0	0	0	0	0	0	0	0	0	0
Average Violation Speed	0	0	0	0	0	0	0	0	0	0	0	0
Average Issued Speed	0	0	0	0	0	0	0	0	0	0	0	0
Average Violation Red Seconds	0.0	0.0	0.0	0.0	0.0	0.0	0.0	0.0	0.0	0.0	0.0	0.0
Average Issued Red Seconds	0.0	0.0	0.0	0.0	0.0	0.0	0.0	0.0	0.0	0.0	0.0	0.0
Calendar Days	31	28	31	30	31	30	31	31	30	31	30	31
Daily Citation Yield	0	0	0	0	0	0	0	0	0	0	0	0
Citiation / Violation Issuance Rate	0%	0%	0%	0%	0%	0%	0%	0%	0%	0%	0%	0%
Controllable Issuance Rate	0%	0%	0%	0%	0%	0%	0%	0%	0%	0%	0%	0%
Non - Violations	Jan-18	Feb-18	Mar-18	Apr-18	May-18	Jun-18	Jul-18	Aug-18	Sep-18	Oct-18	Nov-18	Dec-18
Emergency Vehicle	0	0	0	0	0	0	0	0	0	0	0	0
Funeral/Parade	0	0	0	0	0	0	0	0	0	0	0	0
No Violation Occurred	0	0	0	0	0	0	0	0	0	0	0	0
Officer Present	0	0	0	0	0	0	0	0	0	0	0	0
Other (Non-Violation)	0	0	0	0	0	0	0	0	0	0	0	0
Rear Axle Activation	0	0	0	0	0	0	0	0	0	0	0	0
Right Turn - No Violation	0	0	0	0	0	0	0	0	0	0	0	0
Total	0	0	0	0	0	0	0	0	0	0	0	0
Uncontrollable Non-Issued Violations	Jan-18	Feb-18	Mar-18	Apr-18	May-18	Jun-18	Jul-18	Aug-18	Sep-18	Oct-18	Nov-18	Dec-18
Age Mismatch	0	0	0	0	0	0	0	0	0	0	0	0
Car Obstructed	0	0	0	0	0	0	0	0	0	0	0	0
DMV No Hit	0	0	0	0	0	0	0	0	0	0	0	0
Driver Obstructed	0	0	0	0	0	0	0	0	0	0	0	0
Framing of Car: Uncontrollable	0	0	0	0	0	0	0	0	0	0	0	0
Gender Match Failure	0	0	0	0	0	0	0	0	0	0	0	0
Glare on Plate	0	0	0	0	0	0	0	0	0	0	0	0
Glare on Windshield	0	0	0	0	0	0	0	0	0	0	0	0
Government Tag	0	0	0	0	0	0	0	0	0	0	0	0
Illegible Plate	0	0	0	0	0	0	0	0	0	0	0	0
Multiple Vehicles	0	0	0	0	0	0	0	0	0	0	0	0
No Plate Other (Violation)	0	0	0	0	0	0	0	0	0	0	0	0
Out of State Plate	0	0	0	0	0	0	0	0	0	0	0	0
Plate Damaged	0	0	0	0	0	0	0	0	0	0	0	0
Plate Obstructed	0	0	0	0	0	0	0	0	0	0	0	0
Rejected by PD-Other	0	0	0	0	0	0	0	0	0	0	0	0
Vehicle Match Failure	0	0	0	0	0	0	0	0	0	0	0	0
Total	0	0	0	0	0	0	0	0	0	0	0	0
Controllable Non-Issued Violations	Jan-18	Feb-18	Mar-18	Apr-18	May-18	Jun-18	Jul-18	Aug-18	Sep-18	Oct-18	Nov-18	Dec-18
Clarity of Driver	0	0	0	0	0	0	0	0	0	0	0	0
Clarity of Plate	0	0	0	0	0	0	0	0	0	0	0	0
Dark Interior	0	0	0	0	0	0	0	0	0	0	0	0
Data Error	0	0	0	0	0	0	0	0	0	0	0	0
Equipment Malfunction	0	0	0	0	0	0	0	0	0	0	0	0
Expired	0	0	0	0	0	0	0	0	0	0	0	0
Exposed	0	0	0	0	0	0	0	0	0	0	0	0
Framing of Car	0	0	0	0	0	0	0	0	0	0	0	0
Framing of Driver	0	0	0	0	0	0	0	0	0	0	0	0
Framing of Plate	0	0	0	0	0	0	0	0	0	0	0	0
												_
Picture Bad  Total	0 <b>0</b>											







Events	Jan-18	Feb-18	Mar-18	Apr-18	May-18	Jun-18	Jul-18	Aug-18	Sep-18	Oct-18	Nov-18	Dec-18
Non-Violations	0	0	0	0	0	0	0	0	0	0	0	0
Violations	0	0	0	0	0	0	0	0	0	0	0	0
Total Events	0	0	0	0	0	0	0	0	0	0	0	0
Violations	Jan-18	Feb-18	Mar-18	Apr-18	May-18	Jun-18	Jul-18	Aug-18	Sep-18	Oct-18	Nov-18	Dec-18
Uncontrollable Non-Issued	0	0	0	0	0	0	0	0	0	0	0	0
Controllable Non-Issued	0	0	0	0	0	0	0	0	0	0	0	0
Citations	0	0	0	0	0	0	0	0	0	0	0	0
	-			-	-		-				-	
Daily Average Vehicle Passes	0	0	0	0	0	0	0	0	0	0	0	0
Average Violation Speed	0	0	0	0	0	0	0	0	0	0	0	0
Average Issued Speed Average Violation Red Seconds		0.0		0.0	0.0	0	0.0	0.0	0.0		0.0	0.0
Average Violation Red Seconds Average Issued Red Seconds	0.0	0.0	0.0	0.0	0.0	0.0	0.0	0.0	0.0	0.0	0.0	0.0
Average issued Red Seconds	0.0	0.0	0.0	0.0	0.0	0.0	0.0	0.0	0.0	0.0	0.0	0.0
Calendar Days	31	28	31	30	31	30	31	31	30	31	30	31
Daily Citation Yield	0	0	0	0	0	0	0	0	0	0	0	0
Citiation / Violation Issuance Rate	0%	0%	0%	0%	0%	0%	0%	0%	0%	0%	0%	0%
Controllable Issuance Rate	0%	0%	0%	0%	0%	0%	0%	0%	0%	0%	0%	0%
Non - Violations	Jan-18	Feb-18	Mar-18	Apr-18	May-18	Jun-18	Jul-18	Aug-18	Sep-18	Oct-18	Nov-18	Dec-18
Emergency Vehicle	0	0	0	0	0	0	0	0	0	0	0	0
Funeral/Parade	0	0	0	0	0	0	0	0	0	0	0	0
No Violation Occurred	0	0	0	0	0	0	0	0	0	0	0	0
Officer Present	0	0	0	0	0	0	0	0	0	0	0	0
Other (Non-Violation)	0	0	0	0	0	0	0	0	0	0	0	0
Rear Axle Activation	0	0	0	0	0	0	0	0	0	0	0	0
Right Turn - No Violation	0	0	0	0	0	0	0	0	0	0	0	0
Total	0	0	0	0	0	0	0	0	0	0	0	0
Uncontrollable Non-Issued Violations	Jan-18	Feb-18	Mar-18	Apr-18	May-18	Jun-18	Jul-18	Aug-18	Sep-18	Oct-18	Nov-18	Dec-18
Age Mismatch	0	0	0	0	0	0	0	0	0	0	0	0
Car Obstructed DMV No Hit	0	0	0	0	0	0	0	0	0	0	0	0
Driver Obstructed	0	0	0	0	0	0	0	0	0	0	0	0
Framing of Car: Uncontrollable	0	0	0	0	0	0	0	0	0	0	0	0
Gender Match Failure	0	0	0	0	0	0	0	0	0	0	0	0
Glare on Plate	0	0	0	0	0	0	0	0	0	0	0	0
Glare on Windshield	0	0	0	0	0	0	0	0	0	0	0	0
Government Tag	0	0	0	0	0	0	0	0	0	0	0	0
Illegible Plate	0	0	0	0	0	0	0	0	0	0	0	0
Multiple Vehicles	0	0	0	0	0	0	0	0	0	0	0	0
No Plate	0	0	0	0	0	0	0	0	0	0	0	0
Other (Violation)	0	0	0	0	0	0	0	0	0	0	0	0
Out of State Plate	0	0	0	0	0	0	0	0	0	0	0	0
Plate Damaged	0	0	0	0	0	0	0	0	0	0	0	0
Plate Obstructed	0	0	0	0	0	0	0	0	0	0	0	0
Rejected by PD-Other	0	0	0	0	0	0	0	0	0	0	0	0
Vehicle Match Failure	0	0	0	0	0	0	0	0	0	0	0	0
Total	0	0	0	0	0	0	0	0	0	0	0	0
Controllable Non-Issued Violations	Jan-18	Feb-18	Mar-18	Apr-18	May-18	Jun-18	Jul-18	Aug-18	Sep-18	Oct-18	Nov-18	Dec-18
Clarity of Driver	0	0	0	0	0	0	0	0	0	0	0	0
Clarity of Plate	0	0	0	0	0	0	0	0	0	0	0	0
Dark Interior	0	0	0	0	0	0	0	0	0	0	0	0
Data Error	0	0	0	0	0	0	0	0	0	0	0	0
Equipment Malfunction	0	0	0	0	0	0	0	0	0	0	0	0
Expired	0	0	0	0	0	0	0	0	0	0	0	0
Exposed	0	0	0	0	0	0	0	0	0	0	0	0
Framing of Car	0	0	0	0	0	0	0	0	0	0	0	0
Framing of Driver	0	0	0	0	0	0	0	0	0	0	0	0
Framing of Plate	0	0	0	0	0	0	0	0	0	0	0	0
Picture Bad	0	0	0	0	0	0	0	0	0	0	0	0
Total	0	0	0	0	0	0	0	0	0	0	0	0



#### **Approach Summary Report**

Loc 3001: NB Octavia Blvd. @ Oak St.

Events	Jan-18	Feb-18	Mar-18	Apr-18	May-18	Jun-18	Jul-18	Aug-18	Sep-18	Oct-18	Nov-18	Dec-18
Non-Violations	145	148	195	160	0	0	0	0	0	0	0	0
Violations	141	135	122	145	0	0	0	0	0	0	0	0
Total Events	286	283	317	305	0	0	0	0	0	0	0	0
Violations	Jan-18	Feb-18	Mar-18	Apr-18	May-18	Jun-18	Jul-18	Aug-18	Sep-18	Oct-18	Nov-18	Dec-18
Uncontrollable Non-Issued	56	48	40	78	0	0	0	0	0	0	0	0
Controllable Non-Issued	29	33	37	36	0	0	0	0	0	0	0	0
Citations	57	54	46	31	0	0	0	0	0	0	0	0
Daily Average Vehicle Passes	0	0	0	0	0	0	0	0	0	0	0	0
Average Violation Speed	0	0	0	0	0	0	0	0	0	0	0	0
Average Issued Speed	0	0	0	0	0	0	0	0	0	0	0	0
Average Violation Red Seconds	0.0	0.0	0.0	0.0	0.0	0.0	0.0	0.0	0.0	0.0	0.0	0.0
Average Issued Red Seconds	0.0	0.0	0.0	0.0	0.0	0.0	0.0	0.0	0.0	0.0	0.0	0.0
Calendar Days	31	28	31	28	28	30	31	31	30	31	30	31
Daily Citation Yield	2	2	1	1	0	0	0	0	0	0	0	0
Citiation / Violation Issuance Rate	40%	40%	38%	21%	0%	0%	0%	0%	0%	0%	0%	0%
Controllable Issuance Rate	79%	62%	55%	46%	0%	0%	0%	0%	0%	0%	0%	0%
Non - Violations	Jan-18	Feb-18	Mar-18	Apr-18	May-18	Jun-18	Jul-18	Aug-18	Sep-18	Oct-18	Nov-18	Dec-18
Emergency Vehicle	4	6	7	10	0	0	0	0	0	0	0	0
Funeral/Parade	0	0	0	0	0	0	0	0	0	0	0	0
No Violation Occurred	108	109	156	118	0	0	0	0	0	0	0	0
Officer Present	0	0	0	0	0	0	0	0	0	0	0	0
Other (Non-Violation)	31	32	32	31	0	0	0	0	0	0	0	0
Rear Axle Activation	2	1	0	1	0	0	0	0	0	0	0	0
Right Turn - No Violation	0	0	0	0	0	0	0	0	0	0	0	0
Total	145	148	195	160	0	0	0	0	0	0	0	0
Uncontrollable Non-Issued Violations	Jan-18	Feb-18	Mar-18	Apr-18	May-18	Jun-18	Jul-18	Aug-18	Sep-18	Oct-18	Nov-18	Dec-18
Age Mismatch	1	0	1	0	0	0	0	0	0	0	0	0
Car Obstructed	3	2	11	3	0	0	0	0	0	0	0	0
DMV No Hit	27	19	17	19	0	0	0	0	0	0	0	0
Driver Obstructed	0	0	0	0	0	0	0	0	0	0	0	0
Framing of Car: Uncontrollable	0 8	0	0	0	0	0	0	0	0	0	0	0
Gender Match Failure Glare on Plate	0	8	6	8 1	0	0	0	0	0	0	0	0
Glare on Windshield	0	0	1	3	0	0	0	0	0	0	0	0
Government Tag	1	1	0	1	0	0	0	0	0	0	0	0
Illegible Plate	0	0	0	1	0	0	0	0	0	0	0	0
Multiple Vehicles	0	0	0	0	0	0	0	0	0	0	0	0
No Plate	10	9	5	15	0	0	0	0	0	0	0	0
Other (Violation)	0	0	0	18	0	0	0	0	0	0	0	0
Out of State Plate	1	5	5	5	0	0	0	0	0	0	0	0
Plate Damaged	0	0	1	0	0	0	0	0	0	0	0	0
Plate Obstructed	0	0	3	0	0	0	0	0	0	0	0	0
Rejected by PD-Other	5	4	0	4	0	0	0	0	0	0	0	0
Vehicle Match Failure	0	0	0	0	0	0	0	0	0	0	0	0
Total	56	48	40	78	0	0	0	0	0	0	0	0
Controllable Non-Issued Violations	Jan-18	Feb-18	Mar-18	Apr-18	May-18	Jun-18	Jul-18	Aug-18	Sep-18	Oct-18	Nov-18	Dec-18
Clarity of Driver	1	0	2	2	0	0	0	0	0	0	0	0
Clarity of Plate	0	0	0	1	0	0	0	0	0	0	0	0
Dark Interior	0	0	1	0	0	0	0	0	0	0	0	0
Data Error	0	0	0	0	0	0	0	0	0	0	0	0
Equipment Malfunction	24	26	27	27	0	0	0	0	0	0	0	0
Expired	0	0	0	0	0	0	0	0	0	0	0	0
Exposed	0	0	0	0	0	0	0	0	0	0	0	0
Framing of Car	0	0	0	0	0	0	0	0	0	0	0	0
Framing of Driver	0	0	0	0	0	0	0	0	0	0	0	0
Framing of Plate	0	0	0	0	0	0	0	0	0	0	0	0
Picture Bad	3	7	6	6	0	0	0	0	0	0	0	0
Total	28	33	36	36	0	0	0	0	0	0	0	0



**Approach Summary Report** 

Loc 3003: EB Oak St. @ Octavia Blvd.


Events	Jan-18	Feb-18	Mar-18	Apr-18	May-18	Jun-18	Jul-18	Aug-18	Sep-18	Oct-18	Nov-18	Dec-18
Non-Violations	0	0	0	0	Ő	0	0	0	0	0	0	0
Violations	0	0	0	0	0	0	0	0	0	0	0	0
Total Events	0	0	0	0	0	0	0	0	0	0	0	0
Violations	Jan-18	Feb-18	Mar-18	Apr-18	May-18	Jun-18	Jul-18	Aug-18	Sep-18	Oct-18	Nov-18	Dec-18
Uncontrollable Non-Issued	0	0	0	0	0	0	0	0	0	0	0	0
Controllable Non-Issued	0	0	0	0	0	0	0	0	0	0	0	0
Citations	0	0	0	0	0	0	0	0	0	0	0	0
Daily Average Vehicle Passes	0	0	0	0	0	0	0	0	0	0	0	0
Average Violation Speed	0	0	0	0	0	0	0	0	0	0	0	0
Average Issued Speed	0	0	0	0	0	0	0	0	0	0	0	0
Average Violation Red Seconds	0.0	0.0	0.0	0.0	0.0	0.0	0.0	0.0	0.0	0.0	0.0	0.0
Average Issued Red Seconds	0.0	0.0	0.0	0.0	0.0	0.0	0.0	0.0	0.0	0.0	0.0	0.0
Calendar Days	31	28	31	30	31	30	31	31	30	31	30	31
Daily Citation Yield	0	0	0	0	0	0	0	0	0	0	0	0
Citiation / Violation Issuance Rate	0%	0%	0%	0%	0%	0%	0%	0%	0%	0%	0%	0%
Controllable Issuance Rate	0%	0%	0%	0%	0%	0%	0%	0%	0%	0%	0%	0%
Non - Violations	Jan-18	Feb-18	Mar-18	Apr-18	May-18	Jun-18	Jul-18	Aug-18	Sep-18	Oct-18	Nov-18	Dec-18
Emergency Vehicle	0	0	0	0	0	0	0	0	0	0	0	0
Funeral/Parade	0	0	0	0	0	0	0	0	0	0	0	0
No Violation Occurred	0	0	0	0	0	0	0	0	0	0	0	0
Officer Present	0	0	0	0	0	0	0	0	0	0	0	0
Other (Non-Violation)	0	0	0	0	0	0	0	0	0	0	0	0
Rear Axle Activation	0	0	0	0	0	0	0	0	0	0	0	0
Right Turn - No Violation	0	0	0	0	0	0	0	0	0	0	0	0
Total	0	0	0	0	0	0	0	0	0	0	0	0
Uncontrollable Non-Issued Violations	Jan-18	Feb-18	Mar-18	Apr-18	May-18	Jun-18	Jul-18	Aug-18	Sep-18	Oct-18	Nov-18	Dec-18
Age Mismatch	0	0	0	0	0	0	0	0	0	0	0	0
Car Obstructed	0	0	0	0	0	0	0	0	0	0	0	0
DMV No Hit	0	0	0	0	0	0	0	0	0	0	0	0
Driver Obstructed	0	0	0	0	0	0	0	0	0	0	0	0
Framing of Car: Uncontrollable	0	0	0	0	0	0	0	0	0	0	0	0
Gender Match Failure	0	0	0	0	0	0	0	0	0	0	0	0
Glare on Plate	0	0	0	0	0	0	0	0	0	0	0	0
Glare on Windshield	0	0	0	0	0	0	0	0	0	0	0	0
Government Tag	0	0	0	0	0	0	0	0	0	0	0	0
Illegible Plate	0	0	0	0	0	0	0	0	0	0	0	0
Multiple Vehicles	0	0	0	0	0	0	0	0	0	0	0	0
No Plate	0	0	0	0	0	0	0	0	0	0	0	0
Other (Violation) Out of State Plate	0	0	0	0	0	0	0	0	0	0	0	0
Plate Damaged	0	0	0	0	0	0	0	0	0	0	0	0
Plate Obstructed	0	0	0	0	0	0	0	0	0	0	0	0
Rejected by PD-Other	0	0	0	0	0	0	0	0	0	0	0	0
Vehicle Match Failure	0	0	0	0	0	0	0	0	0	0	0	0
Total	0	0	0	0	0	0	0	0	0	0	0	0
Controllable Non-Issued Violations	Jan-18	Feb-18	Mar-18	Apr-18	May-18	Jun-18	Jul-18	Aug-18	Sep-18	Oct-18	Nov-18	Dec-18
Clarity of Driver	0	0	0	0	0	0	0	0	0	0	0	0
Clarity of Plate	0	0	0	0	0	0	0	0	0	0	0	0
Dark Interior	0	0	0	0	0	0	0	0	0	0	0	0
Data Error	0	0	0	0	0	0	0	0	0	0	0	0
Equipment Malfunction	0	0	0	0	0	0	0	0	0	0	0	0
Expired	0	0	0	0	0	0	0	0	0	0	0	0
Exposed	0	0	0	0	0	0	0	0	0	0	0	0
Framing of Car	0	0	0	0	0	0	0	0	0	0	0	0
Framing of Driver	0	0	0	0	0	0	0	0	0	0	0	0
Framing of Plate	0	0	0	0	0	0	0	0	0	0	0	0
Picture Bad	0	0	0	0	0	0	0	0	0	0	0	0
Total	0	0	0	0	0	0	0	0	0	0	0	0



Loc 3011: NB Larkin St. @ Ellis St.

Events	Jan-18	Feb-18	Mar-18	Apr-18	May-18	Jun-18	Jul-18	Aug-18	Sep-18	Oct-18	Nov-18	Dec-18
Non-Violations	0	0	0	0	0	0	0	0	0	0	0	0
Violations	0	0	0	0	0	0	0	0	0	0	0	0
Total Events	0	0	0	0	0	0	0	0	0	0	0	0
Violations	Jan-18	Feb-18	Mar-18	Apr-18	May-18	Jun-18	Jul-18	Aug-18	Sep-18	Oct-18	Nov-18	Dec-18
Uncontrollable Non-Issued	0	0	0	0	0	0	0	0	0	0	0	0
Controllable Non-Issued	0	0	0	0	0	0	0	0	0	0	0	0
Citations	0	0	0	0	0	0	0	0	0	0	0	0
Daily Average Vehicle Passes	0	0	0	0	0	0	0	0	0	0	0	0
Average Violation Speed	0	0	0	0	0	0	0	0	0	0	0	0
Average Issued Speed	0	0	0	0	0	0	0	0	0	0	0	0
Average Violation Red Seconds	0.0	0.0	0.0	0.0	0.0	0.0	0.0	0.0	0.0	0.0	0.0	0.0
Average Issued Red Seconds	0.0	0.0	0.0	0.0	0.0	0.0	0.0	0.0	0.0	0.0	0.0	0.0
Calendar Days	31	28	31	30	31	30	31	31	30	31	30	31
Daily Citation Yield	0	0	0	0	0	0	0	0	0	0	0	0
Citiation / Violation Issuance Rate	0%	0%	0%	0%	0%	0%	0%	0%	0%	0%	0%	0%
Controllable Issuance Rate	0%	0%	0%	0%	0%	0%	0%	0%	0%	0%	0%	0%
Non - Violations	Jan-18	Feb-18	Mar-18	Apr-18	May-18	Jun-18	Jul-18	Aug-18	Sep-18	Oct-18	Nov-18	Dec-18
Emergency Vehicle	0	0	0	0	0	0	0	0	0	0	0	0
Funeral/Parade	0	0	0	0	0	0	0	0	0	0	0	0
No Violation Occurred	0	0	0	0	0	0	0	0	0	0	0	0
Officer Present	0	0	0	0	0	0	0	0	0	0	0	0
Other (Non-Violation)	0	0	0	0	0	0	0	0	0	0	0	0
Rear Axle Activation	0	0	0	0	0	0	0	0	0	0	0	0
Right Turn - No Violation	0 <b>0</b>	0	0 <b>0</b>									
Total Uncontrollable Non-Issued Violations	Jan-18	Feb-18	Mar-18	Apr-18	May-18	Jun-18	Jul-18	Aug-18	Sep-18	Oct-18	Nov-18	Dec-18
Age Mismatch	0	0	0	Apr-16	0	0	0	Aug-16	0 0	001-16	0	0
Car Obstructed	0	0	0	0	0	0	0	0	0	0	0	0
DMV No Hit	0	0	0	0	0	0	0	0	0	0	0	0
Driver Obstructed	0	0	0	0	0	0	0	0	0	0	0	0
Framing of Car: Uncontrollable	0	0	0	0	0	0	0	0	0	0	0	0
v	0	0	0	0	0	0	0	0	0	0	0	0
Gender Match Failure					_	_	0	0	0	0	_	0
Gender Match Failure Glare on Plate	0	0	0	0	0	0	0	0		U	0	U
		0	0	0	0	0	0	0	0	0	0	0
Glare on Plate	0	-		-						_		
Glare on Plate Glare on Windshield	0	0	0	0	0	0	0	0	0	0	0	0
Glare on Plate Glare on Windshield Government Tag	0 0	0	0	0	0	0	0	0	0	0	0	0
Glare on Plate Glare on Windshield Government Tag Illegible Plate Multiple Vehicles No Plate	0 0 0 0 0	0 0 0 0										
Glare on Plate Glare on Windshield Government Tag Illegible Plate Multiple Vehicles No Plate Other (Violation)	0 0 0 0 0 0	0 0 0 0 0										
Glare on Plate Glare on Windshield Government Tag Illegible Plate Multiple Vehicles No Plate Other (Violation) Out of State Plate	0 0 0 0 0 0 0	0 0 0 0 0 0										
Glare on Plate Glare on Windshield Government Tag Illegible Plate Multiple Vehicles No Plate Other (Violation) Out of State Plate Plate Damaged	0 0 0 0 0 0 0	0 0 0 0 0 0 0	0 0 0 0 0 0	0 0 0 0 0 0 0								
Glare on Plate Glare on Windshield Government Tag Illegible Plate Multiple Vehicles No Plate Other (Violation) Out of State Plate Plate Damaged Plate Obstructed	0 0 0 0 0 0 0 0 0	0 0 0 0 0 0 0										
Glare on Plate Glare on Windshield Government Tag Illegible Plate Multiple Vehicles No Plate Other (Violation) Out of State Plate Plate Damaged Plate Obstructed Rejected by PD-Other	0 0 0 0 0 0 0 0 0 0 0	0 0 0 0 0 0 0 0	0 0 0 0 0 0 0 0	0 0 0 0 0 0 0 0 0	0 0 0 0 0 0 0 0 0	0 0 0 0 0 0 0 0	0 0 0 0 0 0 0 0 0	0 0 0 0 0 0 0 0 0	0 0 0 0 0 0 0 0 0	0 0 0 0 0 0 0 0	0 0 0 0 0 0 0 0 0	0 0 0 0 0 0 0 0 0
Glare on Plate Glare on Windshield Government Tag Illegible Plate Multiple Vehicles No Plate Other (Violation) Out of State Plate Plate Damaged Plate Obstructed Rejected by PD-Other Vehicle Match Failure	0 0 0 0 0 0 0 0 0 0 0 0	0 0 0 0 0 0 0 0 0 0 0	0 0 0 0 0 0 0 0 0 0	0 0 0 0 0 0 0 0 0 0	0 0 0 0 0 0 0 0 0 0 0	0 0 0 0 0 0 0 0 0 0	0 0 0 0 0 0 0 0 0 0	0 0 0 0 0 0 0 0 0 0	0 0 0 0 0 0 0 0 0 0 0	0 0 0 0 0 0 0 0 0 0	0 0 0 0 0 0 0 0 0 0 0	0 0 0 0 0 0 0 0 0
Glare on Plate Glare on Windshield Government Tag Illegible Plate Multiple Vehicles No Plate Other (Violation) Out of State Plate Plate Damaged Plate Obstructed Rejected by PD-Other Vehicle Match Failure Total	0 0 0 0 0 0 0 0 0 0 0 0	0 0 0 0 0 0 0 0 0 0 0 0	0 0 0 0 0 0 0 0 0 0 0	0 0 0 0 0 0 0 0 0 0 0 0	0 0 0 0 0 0 0 0 0 0 0 0	0 0 0 0 0 0 0 0 0 0 0	0 0 0 0 0 0 0 0 0 0 0	0 0 0 0 0 0 0 0 0 0 0 0	0 0 0 0 0 0 0 0 0 0 0	0 0 0 0 0 0 0 0 0 0 0	0 0 0 0 0 0 0 0 0 0 0	0 0 0 0 0 0 0 0 0 0 0
Glare on Plate Glare on Windshield Government Tag Illegible Plate Multiple Vehicles No Plate Other (Violation) Out of State Plate Plate Damaged Plate Dostructed Rejected by PD-Other Vehicle Match Failure Total Controllable Non-Issued Violations	0 0 0 0 0 0 0 0 0 0 0 0 0 0 0 0 0	0 0 0 0 0 0 0 0 0 0 0 0 0 0 0 0 0	0 0 0 0 0 0 0 0 0 0 0 0 0 0 0	0 0 0 0 0 0 0 0 0 0 0 0 0 0 0	0 0 0 0 0 0 0 0 0 0 0 0 0 0 0	0 0 0 0 0 0 0 0 0 0 0 0 0 0	0 0 0 0 0 0 0 0 0 0 0 0 0 0 0	0 0 0 0 0 0 0 0 0 0 0 0 0 0 0 0 0	0 0 0 0 0 0 0 0 0 0 0 0 0 0	0 0 0 0 0 0 0 0 0 0 0 0 0 0 0	0 0 0 0 0 0 0 0 0 0 0 0 0 0 0 0	0 0 0 0 0 0 0 0 0 0 0 0 0 0 0
Glare on Plate Glare on Windshield Government Tag Illegible Plate Multiple Vehicles No Plate Other (Violation) Out of State Plate Plate Damaged Plate Obstructed Rejected by PD-Other Vehicle Match Failure Total Controllable Non-Issued Violations Clarity of Driver	0 0 0 0 0 0 0 0 0 0 0 0 0 0 0 0 0	0 0 0 0 0 0 0 0 0 0 0 0 0 0 0 0 0	0 0 0 0 0 0 0 0 0 0 0 0 0 0 0	0 0 0 0 0 0 0 0 0 0 0 0 0 0 0 0 0	0 0 0 0 0 0 0 0 0 0 0 0 0 0 0	0 0 0 0 0 0 0 0 0 0 0 0 0 0 0	0 0 0 0 0 0 0 0 0 0 0 0 0 0 0 0	0 0 0 0 0 0 0 0 0 0 0 0 0 0 0 0 0 0	0 0 0 0 0 0 0 0 0 0 0 0 0 0 0 0	0 0 0 0 0 0 0 0 0 0 0 0 0 0 0 0	0 0 0 0 0 0 0 0 0 0 0 0 0 0 0 0 0	0 0 0 0 0 0 0 0 0 0 0 0 0 0
Glare on Plate Glare on Windshield Government Tag Illegible Plate Multiple Vehicles No Plate Other (Violation) Out of State Plate Plate Damaged Plate Obstructed Rejected by PD-Other Vehicle Match Failure  Total Controllable Non-Issued Violations Clarity of Plate	0 0 0 0 0 0 0 0 0 0 0 0 0 0 0 0 0	0 0 0 0 0 0 0 0 0 0 0 0 0 0 0 0 0	0 0 0 0 0 0 0 0 0 0 0 0 0 0 0	0 0 0 0 0 0 0 0 0 0 0 0 0 0 0	0 0 0 0 0 0 0 0 0 0 0 0 0 0 0 0 0 0 0	0 0 0 0 0 0 0 0 0 0 0 0 0 0 0 0 0 0	0 0 0 0 0 0 0 0 0 0 0 0 0 0 0	0 0 0 0 0 0 0 0 0 0 0 0 0 0 0 0 0	0 0 0 0 0 0 0 0 0 0 0 0 0 0	0 0 0 0 0 0 0 0 0 0 0 0 0 0 0	0 0 0 0 0 0 0 0 0 0 0 0 0 0 0 0	0 0 0 0 0 0 0 0 0 0 0 0 0 0 0
Glare on Plate Glare on Windshield Government Tag Illegible Plate Multiple Vehicles No Plate Other (Violation) Out of State Plate Plate Damaged Plate Obstructed Rejected by PD-Other Vehicle Match Failure  Total Controllable Non-Issued Violations Clarity of Plate Dark Interior	0 0 0 0 0 0 0 0 0 0 0 0 0 0 0 0 0 0 0	0 0 0 0 0 0 0 0 0 0 0 0 0 0 0 0 0 0 0	0 0 0 0 0 0 0 0 0 0 0 0 0 0 0 0 0	0 0 0 0 0 0 0 0 0 0 0 0 0 0 0 0 0 0 0	0 0 0 0 0 0 0 0 0 0 0 0 0 0 0	0 0 0 0 0 0 0 0 0 0 0 0 0 0 0	0 0 0 0 0 0 0 0 0 0 0 0 0 0 0 0	0 0 0 0 0 0 0 0 0 0 0 0 0 0 0 0 0 0 0	0 0 0 0 0 0 0 0 0 0 0 0 0 0 0 0	0 0 0 0 0 0 0 0 0 0 0 0 0 0 0 0 0 0	0 0 0 0 0 0 0 0 0 0 0 0 0 0 0 0 0 0 0	0 0 0 0 0 0 0 0 0 0 0 0 0 0 0
Glare on Plate Glare on Windshield Government Tag Illegible Plate Multiple Vehicles No Plate Other (Violation) Out of State Plate Plate Damaged Plate Obstructed Rejected by PD-Other Vehicle Match Failure  Total Controllable Non-Issued Violations Clarity of Plate	0 0 0 0 0 0 0 0 0 0 0 0 0 0 0 0 0 0 0	0 0 0 0 0 0 0 0 0 0 0 0 0 0 0 0										
Glare on Plate Glare on Windshield Government Tag Illegible Plate Multiple Vehicles No Plate Other (Violation) Out of State Plate Plate Damaged Plate Obstructed Rejected by PD-Other Vehicle Match Failure  Total Controllable Non-Issued Violations Clarity of Plate Dark Interior Data Error	0 0 0 0 0 0 0 0 0 0 0 0 0 0 0 0 0 0 0											
Glare on Plate Glare on Windshield Government Tag Illegible Plate Multiple Vehicles No Plate Other (Violation) Out of State Plate Plate Damaged Plate Obstructed Rejected by PD-Other Vehicle Match Failure Total Controllable Non-Issued Violations Clarity of Plate Dark Interior Data Error Equipment Malfunction	0 0 0 0 0 0 0 0 0 0 0 0 0 0 0 0 0 0 0											
Glare on Plate Glare on Windshield Government Tag Illegible Plate Multiple Vehicles No Plate Other (Violation) Out of State Plate Plate Damaged Plate Obstructed Rejected by PD-Other Vehicle Match Failure Total Controllable Non-Issued Violations Clarity of Plate Dark Interior Data Error Equipment Malfunction Expired	0 0 0 0 0 0 0 0 0 0 0 0 0 0 0 0 0 0 0											
Glare on Plate Glare on Windshield Government Tag Illegible Plate Multiple Vehicles No Plate Other (Violation) Out of State Plate Plate Damaged Plate Obstructed Rejected by PD-Other Vehicle Match Failure Total Controllable Non-Issued Violations Clarity of Driver Clarity of Plate Dark Interior Data Error Equipment Malfunction Expired Exposed	0 0 0 0 0 0 0 0 0 0 0 0 0 0 0 0 0 0 0											
Glare on Plate Glare on Windshield Government Tag Illegible Plate Multiple Vehicles No Plate Other (Violation) Out of State Plate Plate Damaged Plate Obstructed Rejected by PD-Other Vehicle Match Failure Total Controllable Non-Issued Violations Clarity of Driver Clarity of Plate Dark Interior Data Error Equipment Malfunction Expired Exposed Framing of Car	0 0 0 0 0 0 0 0 0 0 0 0 0 0 0 0 0 0 0											
Glare on Plate Glare on Windshield Government Tag Illegible Plate Multiple Vehicles No Plate Other (Violation) Out of State Plate Plate Damaged Plate Obstructed Rejected by PD-Other Vehicle Match Failure Total Controllable Non-Issued Violations Clarity of Driver Clarity of Plate Dark Interior Data Error Equipment Malfunction Expired Exposed Framing of Car Framing of Driver	0 0 0 0 0 0 0 0 0 0 0 0 0 0 0 0 0 0 0											
Glare on Plate Glare on Windshield Government Tag Illegible Plate Multiple Vehicles No Plate Other (Violation) Out of State Plate Plate Damaged Plate Obstructed Rejected by PD-Other Vehicle Match Failure Total Controllable Non-Issued Violations Clarity of Driver Clarity of Plate Dark Interior Data Error Equipment Malfunction Expired Exposed Framing of Car Framing of Plate	0 0 0 0 0 0 0 0 0 0 0 0 0 0 0 0 0 0 0											

xerox 🔊



Loc 3034: WB Howard St. @ 9th St.

xerox	<b>)</b> .

Events	Jan-18	Feb-18	Mar-18	Apr-18	May-18	Jun-18	Jul-18	Aug-18	Sep-18	Oct-18	Nov-18	Dec-18
Non-Violations	481	424	407	382	0	0	0	0	0	0	0	0
Violations	117	183	170	186	0	0	0	0	0	0	0	0
Total Events	598	607	577	568	0	0	0	0	0	0	0	0
Violations	Jan-18	Feb-18	Mar-18	Apr-18	May-18	Jun-18	Jul-18	Aug-18	Sep-18	Oct-18	Nov-18	Dec-18
Uncontrollable Non-Issued	42	66	64	116	0	0	0	0	0	0	0	0
Controllable Non-Issued	29	54	50	46	0	0	0	0	0	0	0	0
Citations	47	63	59	24	0	0	0	0	0	0	0	0
					-		-	-	-	-		
Daily Average Vehicle Passes	0	0	0	0	0	0	0	0	0	0	0	0
Average Violation Speed	0	0	0	0	0	0	0	0	0	0	0	0
Average Issued Speed Average Violation Red Seconds		0.0	0.0	0.0			0.0	0.0	0.0	0.0	0.0	0.0
Average Violation Red Seconds  Average Issued Red Seconds	0.0	0.0	0.0	0.0	0.0	0.0	0.0	0.0	0.0	0.0	0.0	0.0
	0.0	0.0	0.0	0.0	0.0	0.0	0.0	0.0	0.0	0.0	0.0	0.0
Calendar Days	31	28	31	30	31	30	31	31	30	31	30	31
Daily Citation Yield	2	2	2	1	0	0	0	0	0	0	0	0
Citiation / Violation Issuance Rate	40%	34%	35%	13%	0%	0%	0%	0%	0%	0%	0%	0%
Controllable Issuance Rate	75%	54%	54%	34%	0%	0%	0%	0%	0%	0%	0%	0%
Non - Violations	Jan-18	Feb-18	Mar-18	Apr-18	May-18	Jun-18	Jul-18	Aug-18	Sep-18	Oct-18	Nov-18	Dec-18
Emergency Vehicle	3	6	1	3	0	0	0	0	0	0	0	0
Funeral/Parade	0	0	3	0	0	0	0	0	0	0	0	0
No Violation Occurred	453	394	373	352	0	0	0	0	0	0	0	0
Officer Present	0	0	0	0	0	0	0	0	0	0	0	0
Other (Non-Violation)	24	24	30	27	0	0	0	0	0	0	0	0
Rear Axle Activation	1	0	0	0	0	0	0	0	0	0	0	0
Right Turn - No Violation	0	0	0	0	0	0	0	0	0	0	0	0
Total	481	424	407	382	0	0	0	0	0	0	0	0
Uncontrollable Non-Issued Violations	Jan-18	Feb-18	Mar-18	Apr-18	May-18	Jun-18	Jul-18	Aug-18	Sep-18	Oct-18	Nov-18	Dec-18
Age Mismatch	1	0	0	0	0	0	0	0	0	0	0	0
Car Obstructed	1	1	1	0	0	0	0	0	0	0	0	0
DMV No Hit	20	31	35	26 0	0	0	0	0	0	0	0	0
Driver Obstructed	0	0	0	0	0	0	0	0	0	0	0	0
Framing of Car: Uncontrollable Gender Match Failure	5	8	3	9	0	0	0	0	0	0	0	0
Glare on Plate	0	1	0	0	0	0	0	0	0	0	0	0
Glare on Windshield	0	0	3	2	0	0	0	0	0	0	0	0
Government Tag	1	1	0	0	0	0	0	0	0	0	0	0
Illegible Plate	0	0	0	0	0	0	0	0	0	0	0	0
Multiple Vehicles	0	0	0	1	0	0	0	0	0	0	0	0
No Plate	8	13	10	11	0	0	0	0	0	0	0	0
Other (Violation)	1	1	10	62	0	0	0	0	0	0	0	0
Out of State Plate	2	6	5	3	0	0	0	0	0	0	0	0
Plate Damaged	0	0	0	0	0	0	0	0	0	0	0	0
Plate Obstructed	0	0	2	2	0	0	0	0	0	0	0	0
Rejected by PD-Other	3	4	4	0	0	0	0	0	0	0	0	0
Vehicle Match Failure	0	0	0	0	0	0	0	0	0	0	0	0
Total	42	66	64	116	0	0	0	0	0	0	0	0
Controllable Non-Issued Violations	Jan-18	Feb-18	Mar-18	Apr-18	May-18	Jun-18	Jul-18	Aug-18	Sep-18	Oct-18	Nov-18	Dec-18
Clarity of Driver	4	2	2	7	0	0	0	0	0	0	0	0
Clarity of Plate	0	0	0	0	0	0	0	0	0	0	0	0
Dark Interior	1	2	0	2	0	0	0	0	0	0	0	0
Data Error	0	0	0	0	0	0	0	0	0	0	0	0
Equipment Malfunction	16	44	35	27	0	0	0	0	0	0	0	0
Expired	0	0	0	7	0	0	0	0	0	0	0	0
Exposed	0	0	0	0	0	0	0	0	0	0	0	0
					0	0	0	0	0	0	0	0
Framing of Car	0	0	0	0	U	U	U	U	U	U	U	
Framing of Driver		0	0	0	0	0	0	0	0	0	0	0
	0 0		0	0								
Framing of Driver	0	0	0	0	0	0	0	0	0	0	0	0



**Approach Summary Report** 

Loc 3044: WB Fell St. @ Masonic Ave.

Events	Jan-18	Feb-18	Mar-18	Apr-18	May-18	Jun-18	Jul-18	Aug-18	Sep-18	Oct-18	Nov-18	Dec-18
Non-Violations	51	85	94	83	0	0	0	0	0	0	0	0
Violations	99	111	122	166	0	0	0	0	0	0	0	0
Total Events	150	196	216	249	0	0	0	0	0	0	0	0
Violations	Jan-18	Feb-18	Mar-18	Apr-18	May-18	Jun-18	Jul-18	Aug-18	Sep-18	Oct-18	Nov-18	Dec-18
Uncontrollable Non-Issued	56	50	57	94	0	0	0	0	0	0	0	0
Controllable Non-Issued	3	3	8	9	0	0	0	0	0	0	0	0
Citations	41	59	59	66	0	0	0	0	0	0	0	0
Daily Average Vehicle Passes	0	0	0	0	0	0	0	0	0	0	0	0
Average Violation Speed	0	0	0	0	0	0	0	0	0	0	0	0
Average Issued Speed	0	0	0	0	0	0	0	0	0	0	0	0
Average Violation Red Seconds	0.0	0.0	0.0	0.0	0.0	0.0	0.0	0.0	0.0	0.0	0.0	0.0
Average Issued Red Seconds	0.0	0.0	0.0	0.0	0.0	0.0	0.0	0.0	0.0	0.0	0.0	0.0
Calendar Days	31	28	31	30	31	30	31	31	30	31	30	31
Daily Citation Yield	1	2	2	2	0	0	0	0	0	0	0	0
Citiation / Violation Issuance Rate	41%	53%	48%	40%	0%	0%	0%	0%	0%	0%	0%	0%
Controllable Issuance Rate	97%	95%	88%	88%	0%	0%	0%	0%	0%	0%	0%	0%
Non - Violations	Jan-18	Feb-18	Mar-18	Apr-18	May-18	Jun-18	Jul-18	Aug-18	Sep-18	Oct-18	Nov-18	Dec-18
Emergency Vehicle	3	14	7	6	0	0	0	0	0	0	0	0
Funeral/Parade	0	0	0	0	0	0	0	0	0	0	0	0
No Violation Occurred	27	40	53	41	0	0	0	0	0	0	0	0
Officer Present	0	0	0	0	0	0	0	0	0	0	0	0
Other (Non-Violation)	21	30	34	33	0	0	0	0	0	0	0	0
Rear Axle Activation	0	1	0	3	0	0	0	0	0	0	0	0
Right Turn - No Violation	0	0	0	0	0	0	0	0	0	0	0	0
Total	51	85	94	83	0	0	0	0	0	0	0	0
Uncontrollable Non-Issued Violations	Jan-18	Feb-18	Mar-18	Apr-18	May-18	Jun-18	Jul-18	Aug-18	Sep-18	Oct-18	Nov-18	Dec-18
Age Mismatch	0	1	0	0	0	0	0	0	0	0	0	0
Car Obstructed	0	1	1	2	0	0	0	0	0	0	0	0
DMV No Hit	22	29	21	17	0	0	0	0	0	0	0	0
Driver Obstructed	1	1	1	0	0	0	0	0	0	0	0	0
Framing of Car: Uncontrollable	0	0	0	0	0	0	0	0	0	0	0	0
Gender Match Failure	14	2	5	8	0	0	0	0	0	0	0	0
Glare on Plate	0	0	0	0	0	0	0	0	0	0	0	0
Glare on Windshield	0	0	1	0	0	0	0	0	0	0	0	0
Government Tag	1	0	0	0	0	0	0	0	0	0	0	0
	_	_					0	0	0		_	
Illegible Plate	0	0	0	0	0	0				0	0	0
Multiple Vehicles	0	0	1	0	0	0	0	0	0	0	0	0
Multiple Vehicles No Plate	0 4	0 6	1 12	0	0	0	0	0	0	0	0	0
Multiple Vehicles No Plate Other (Violation)	0 4 0	0 6 0	1 12 1	0 9 47	0 0 0	0 0 0	0 0	0 0 0	0 0 0	0 0	0 0	0 0
Multiple Vehicles No Plate Other (Violation) Out of State Plate	0 4 0 2	0 6 0 3	1 12 1 5	0 9 47 5	0 0 0 0	0 0 0 0	0 0 0 0	0 0 0 0	0 0 0 0	0 0 0 0	0 0 0 0	0 0 0 0
Multiple Vehicles No Plate Other (Violation) Out of State Plate Plate Damaged	0 4 0 2 0	0 6 0 3 0	1 12 1 5 0	0 9 47 5 0	0 0 0 0	0 0 0 0	0 0 0 0	0 0 0 0	0 0 0 0	0 0 0 0	0 0 0 0	0 0 0 0
Multiple Vehicles No Plate Other (Violation) Out of State Plate Plate Damaged Plate Obstructed	0 4 0 2 0	0 6 0 3 0	1 12 1 5 0	0 9 47 5 0	0 0 0 0 0	0 0 0 0 0	0 0 0 0 0	0 0 0 0 0	0 0 0 0 0	0 0 0 0 0	0 0 0 0 0	0 0 0 0 0
Multiple Vehicles No Plate Other (Violation) Out of State Plate Plate Damaged Plate Obstructed Rejected by PD-Other	0 4 0 2 0 0 0	0 6 0 3 0 0 7	1 12 1 5 0 0	0 9 47 5 0 0	0 0 0 0 0 0	0 0 0 0 0 0	0 0 0 0 0 0	0 0 0 0 0 0	0 0 0 0 0 0	0 0 0 0 0 0	0 0 0 0 0 0	0 0 0 0 0 0
Multiple Vehicles  No Plate Other (Violation) Out of State Plate Plate Damaged Plate Obstructed Rejected by PD-Other Vehicle Match Failure	0 4 0 2 0 0 0 12	0 6 0 3 0 0 7	1 12 1 5 0 0 9	0 9 47 5 0 0 6	0 0 0 0 0 0	0 0 0 0 0 0 0	0 0 0 0 0 0 0	0 0 0 0 0 0	0 0 0 0 0 0	0 0 0 0 0 0 0	0 0 0 0 0 0	0 0 0 0 0 0 0
Multiple Vehicles No Plate Other (Violation) Out of State Plate Plate Damaged Plate Obstructed Rejected by PD-Other Vehicle Match Failure Total	0 4 0 2 0 0 0 12 0	0 6 0 3 0 0 7 0 50	1 12 1 5 0 0 9 0	0 9 47 5 0 0 6 0	0 0 0 0 0 0 0	0 0 0 0 0 0 0	0 0 0 0 0 0 0	0 0 0 0 0 0 0	0 0 0 0 0 0	0 0 0 0 0 0 0	0 0 0 0 0 0 0	0 0 0 0 0 0 0
Multiple Vehicles No Plate Other (Violation) Out of State Plate Plate Damaged Plate Obstructed Rejected by PD-Other Vehicle Match Failure Total Controllable Non-Issued Violations	0 4 0 2 0 0 0 12	0 6 0 3 0 0 7 0 50 Feb-18	1 12 1 5 0 0 9 0 57 Mar-18	0 9 47 5 0 0 6	0 0 0 0 0 0	0 0 0 0 0 0 0 0 0 0 0	0 0 0 0 0 0 0 0 0 0	0 0 0 0 0 0 0 0 0 0 0	0 0 0 0 0 0 0 0 0 0	0 0 0 0 0 0 0 0 0 0	0 0 0 0 0 0	0 0 0 0 0 0 0
Multiple Vehicles No Plate Other (Violation) Out of State Plate Plate Damaged Plate Obstructed Rejected by PD-Other Vehicle Match Failure Total	0 4 0 2 0 0 12 0 56 Jan-18	0 6 0 3 0 0 7 0 50	1 12 1 5 0 0 9 0	0 9 47 5 0 0 6 0 94 Apr-18	0 0 0 0 0 0 0 0 0 0 0	0 0 0 0 0 0 0	0 0 0 0 0 0 0	0 0 0 0 0 0 0	0 0 0 0 0 0	0 0 0 0 0 0 0	0 0 0 0 0 0 0 0 0 0 0	0 0 0 0 0 0 0 0 0 0
Multiple Vehicles  No Plate Other (Violation) Out of State Plate Plate Damaged Plate Obstructed Rejected by PD-Other Vehicle Match Failure Total Controllable Non-Issued Violations Clarity of Driver	0 4 0 2 0 0 12 0 56 Jan-18	0 6 0 3 0 0 7 0 50 Feb-18	1 12 1 5 0 0 9 0 <b>57</b> Mar-18	0 9 47 5 0 0 6 0 <b>94</b> Apr-18	0 0 0 0 0 0 0 0 0 0 0 0 0	0 0 0 0 0 0 0 0 0 0 0 0	0 0 0 0 0 0 0 0 0 0 0 0 0 0	0 0 0 0 0 0 0 0 0 0 0 0 0	0 0 0 0 0 0 0 0 0 0 0 0 0 0 0	0 0 0 0 0 0 0 0 0 0 0 0	0 0 0 0 0 0 0 0 0 0 0 0 0	0 0 0 0 0 0 0 0 0 0 0 0
Multiple Vehicles  No Plate Other (Violation) Out of State Plate Plate Damaged Plate Obstructed Rejected by PD-Other Vehicle Match Failure Total Controllable Non-Issued Violations Clarity of Driver Clarity of Plate Dark Interior	0 4 0 2 0 0 12 0 56 Jan-18	0 6 0 3 0 7 0 50 50 Feb-18 0	1 12 1 5 0 0 9 0 <b>57</b> Mar-18	0 9 47 5 0 0 6 0 <b>94</b> Apr-18	0 0 0 0 0 0 0 0 0 0 0 0 0 0 0	0 0 0 0 0 0 0 0 0 0 0 0 0 0 0	0 0 0 0 0 0 0 0 0 0 0 0 0 0 0 0 0	0 0 0 0 0 0 0 0 0 0 0 0 0 0	0 0 0 0 0 0 0 0 0 0 0 0 0 0 0 0	0 0 0 0 0 0 0 0 0 0 0 0 0	0 0 0 0 0 0 0 0 0 0 0 0 0 0 0	0 0 0 0 0 0 0 0 0 0 0 0 0
Multiple Vehicles  No Plate Other (Violation) Out of State Plate Plate Damaged Plate Obstructed Rejected by PD-Other Vehicle Match Failure Total Controllable Non-Issued Violations Clarity of Plate	0 4 0 2 0 0 12 0 56 Jan-18 1 0	0 6 0 3 0 7 0 50 50 Feb-18	1 12 1 5 0 0 9 0 <b>57</b> Mar-18 1 0	0 9 47 5 0 0 6 0 <b>94</b> Apr-18 0	0 0 0 0 0 0 0 0 0 0 0 0 0 0 0	0 0 0 0 0 0 0 0 0 0 0 0 0 0 0 0	0 0 0 0 0 0 0 0 0 0 0 0 0 0 0 0 0 0	0 0 0 0 0 0 0 0 0 0 0 0 0 0 0 0	0 0 0 0 0 0 0 0 0 0 0 0 0 0 0 0	0 0 0 0 0 0 0 0 0 0 0 0 0 0 0	0 0 0 0 0 0 0 0 0 0 0 0 0 0 0 0	0 0 0 0 0 0 0 0 0 0 0 0 0 0
Multiple Vehicles  No Plate Other (Violation) Out of State Plate Plate Damaged Plate Obstructed Rejected by PD-Other Vehicle Match Failure Total Controllable Non-Issued Violations Clarity of Driver Clarity of Plate Dark Interior Data Error	0 4 0 2 0 0 12 0 56 Jan-18 1 0	0 6 0 3 0 7 0 50 50 Feb-18 0 0	1 12 1 5 0 0 9 0 57 Mar-18 1 0 2	0 9 47 5 0 0 6 0 <b>94</b> Apr-18 0 0	0 0 0 0 0 0 0 0 0 0 0 0 0 0 0 0 0 0	0 0 0 0 0 0 0 0 0 0 0 0 0 0 0 0 0 0 0	0 0 0 0 0 0 0 0 0 0 0 0 0 0 0 0 0 0 0	0 0 0 0 0 0 0 0 0 0 <b>0</b> 0 <b>0</b> 0 0 0 0 0	0 0 0 0 0 0 0 0 0 0 0 0 0 0 0 0 0 0	0 0 0 0 0 0 0 0 0 0 0 0 0 0 0 0 0	0 0 0 0 0 0 0 0 0 0 0 0 0 0 0 0 0 0	0 0 0 0 0 0 0 0 0 0 0 0 0 0 0
Multiple Vehicles  No Plate Other (Violation) Out of State Plate Plate Damaged Plate Obstructed Rejected by PD-Other Vehicle Match Failure  Total  Controllable Non-Issued Violations  Clarity of Driver Clarity of Plate Dark Interior Data Error Equipment Malfunction	0 4 0 2 0 0 12 0 56 Jan-18 1 0 0	0 6 0 3 0 7 0 50 50 Feb-18 0 0	1 12 1 5 0 0 9 0 57 Mar-18 1 0 2	0 9 47 5 0 0 6 0 <b>94</b> Apr-18 0 0	0 0 0 0 0 0 0 0 0 0 0 0 0 0 0 0 0 0 0	0 0 0 0 0 0 0 0 0 0 0 0 0 0 0 0 0 0 0	0 0 0 0 0 0 0 0 0 0 0 0 0 0 0 0 0 0 0	0 0 0 0 0 0 0 0 0 0 0 0 0 0 0 0 0 0 0	0 0 0 0 0 0 0 0 0 0 0 0 0 0 0 0 0 0 0	0 0 0 0 0 0 0 0 0 0 0 0 0 0 0 0 0 0 0	0 0 0 0 0 0 0 0 0 0 0 0 0 0 0 0 0 0 0	0 0 0 0 0 0 0 0 0 0 0 0 0 0 0 0 0 0 0
Multiple Vehicles No Plate Other (Violation) Out of State Plate Plate Damaged Plate Obstructed Rejected by PD-Other Vehicle Match Failure Total Controllable Non-Issued Violations Clarity of Driver Clarity of Plate Dark Interior Data Error Equipment Malfunction Expired	0 4 0 2 0 0 12 0 56 Jan-18 1 0 0 0	0 6 0 3 0 7 0 50 50 Feb-18 0 0 0	1 12 1 5 0 0 9 0 57 Mar-18 1 0 2 0	0 9 47 5 0 0 6 0 94 Apr-18 0 0 1 0 5	0 0 0 0 0 0 0 0 0 0 0 0 0 0 0 0 0 0 0	0 0 0 0 0 0 0 0 0 0 0 0 0 0 0 0 0 0 0	0 0 0 0 0 0 0 0 0 0 0 0 0 0 0 0 0 0 0	0 0 0 0 0 0 0 0 0 0 0 0 0 0 0 0 0 0 0	0 0 0 0 0 0 0 0 0 0 0 0 0 0 0 0 0 0 0	0 0 0 0 0 0 0 0 0 0 0 0 0 0 0 0 0 0 0	0 0 0 0 0 0 0 0 0 0 0 0 0 0 0 0 0 0 0	0 0 0 0 0 0 0 0 0 0 0 0 0 0 0 0 0 0 0
Multiple Vehicles  No Plate Other (Violation) Out of State Plate Plate Damaged Plate Obstructed Rejected by PD-Other Vehicle Match Failure  Total  Controllable Non-Issued Violations  Clarity of Driver Clarity of Plate Dark Interior Data Error Equipment Malfunction  Expired Exposed	0 4 0 2 0 0 12 0 56 Jan-18 1 0 0 0	0 6 0 3 0 7 0 50 50 Feb-18 0 0 0	1 12 1 5 0 0 9 0 57 Mar-18 1 0 2 0 1	0 9 47 5 0 0 6 0 94 Apr-18 0 0 1 0 5 0	0 0 0 0 0 0 0 0 0 0 0 0 0 0 0 0 0 0 0	0 0 0 0 0 0 0 0 0 0 Jun-18 0 0 0	0 0 0 0 0 0 0 0 0 0 0 0 0 0 0 0 0 0 0	0 0 0 0 0 0 0 0 0 0 0 0 0 0 0 0 0 0 0	0 0 0 0 0 0 0 0 0 0 Sep-18 0 0 0	0 0 0 0 0 0 0 0 0 0 0 0 0 0 0 0 0 0 0	0 0 0 0 0 0 0 0 0 0 0 0 0 0 0 0 0 0 0	0 0 0 0 0 0 0 0 0 0 0 0 0 0 0 0 0 0 0
Multiple Vehicles No Plate Other (Violation) Out of State Plate Plate Damaged Plate Obstructed Rejected by PD-Other Vehicle Match Failure Total Controllable Non-Issued Violations Clarity of Driver Clarity of Plate Dark Interior Data Error Equipment Malfunction Expired Exposed Framing of Car	0 4 0 2 0 0 12 0 56 Jan-18 1 0 0 0 0	0 6 0 3 0 7 0 50 50 Feb-18 0 0 0 0	1 12 1 5 0 0 9 0 57 Mar-18 1 0 2 0 1 0	0 9 47 5 0 0 6 0 94 Apr-18 0 0 1 0 5 0	0 0 0 0 0 0 0 0 0 0 0 0 0 0 0 0 0 0 0	0 0 0 0 0 0 0 0 0 0 Jun-18 0 0 0	0 0 0 0 0 0 0 0 0 0 0 0 0 0 0 0 0 0 0	0 0 0 0 0 0 0 0 0 0 0 0 0 0 0 0 0 0 0	0 0 0 0 0 0 0 0 0 Sep-18 0 0 0 0	0 0 0 0 0 0 0 0 0 0 0 0 0 0 0 0 0 0 0	0 0 0 0 0 0 0 0 0 0 0 0 0 0 0 0 0 0 0	0 0 0 0 0 0 0 0 0 0 0 0 0 0 0 0 0 0 0
Multiple Vehicles  No Plate Other (Violation) Out of State Plate Plate Damaged Plate Obstructed Rejected by PD-Other Vehicle Match Failure  Total  Controllable Non-Issued Violations Clarity of Driver Clarity of Plate Dark Interior Data Error Equipment Malfunction Expired Exposed Framing of Car Framing of Driver	0 4 0 2 0 0 12 0 56 Jan-18 1 0 0 0 0	0 6 0 3 0 7 0 50 50 Feb-18 0 0 0 0 1	1 12 1 5 0 0 9 0 57 Mar-18 1 0 2 0 1 0 0	0 9 47 5 0 0 6 0 94 Apr-18 0 0 1 0 5 0 0	0 0 0 0 0 0 0 0 0 0 0 0 0 0 0 0 0 0 0	0 0 0 0 0 0 0 0 0 Jun-18 0 0 0 0	0 0 0 0 0 0 0 0 0 0 0 0 0 0 0 0 0 0 0	0 0 0 0 0 0 0 0 0 0 0 0 0 0 0 0 0 0 0	0 0 0 0 0 0 0 0 0 Sep-18 0 0 0 0	0 0 0 0 0 0 0 0 0 0 0 0 0 0 0 0 0 0 0	0 0 0 0 0 0 0 0 0 0 0 0 0 0 0 0 0 0 0	0 0 0 0 0 0 0 0 0 0 0 0 0 0 0 0 0 0 0



#### **Approach Summary Report**

Loc 3053: EB Market St @ Octavia Blvd

Events	Jan-18	Feb-18	Mar-18	Apr-18	May-18	Jun-18	Jul-18	Aug-18	Sep-18	Oct-18	Nov-18	Dec-18
Non-Violations	0	0	0	0	0	0	0	0	0	0	0	0
Violations	0	0	0	0	0	0	0	0	0	0	0	0
Total Events	0	0	0	0	0	0	0	0	0	0	0	0
Violations	Jan-18	Feb-18	Mar-18	Apr-18	May-18	Jun-18	Jul-18	Aug-18	Sep-18	Oct-18	Nov-18	Dec-18
Uncontrollable Non-Issued	0	0	0	0	0	0	0	0	0	0	0	0
Controllable Non-Issued	0	0	0	0	0	0	0	0	0	0	0	0
Citations	0	0	0	0	0	0	0	0	0	0	0	0
Daily Average Vehicle Passes	N/A	0	0	0	0	N/A	N/A	N/A	N/A	N/A	N/A	N/A
Average Violation Speed	N/A	N/A	N/A	N/A	N/A							
Average Issued Speed	N/A	N/A	N/A	N/A	N/A							
Average Violation Red Seconds	N/A	N/A	N/A	N/A	N/A							
Average Issued Red Seconds	N/A	N/A	N/A	N/A	N/A							
Calendar Days	31	28	31	30	31	30	31	31	30	31	30	31
Daily Citation Yield	0	0	0	0	0	0	0	0	0	0	0	0
Citiation / Violation Issuance Rate	0%	0%	0%	0%	0%	0%	0%	0%	0%	0%	0%	0%
Controllable Issuance Rate	0%	0%	0%	0%	0%	0%	0%	0%	0%	0%	0%	0%
Non - Violations	Jan-18	Feb-18	Mar-18	Apr-18	May-18	Jun-18	Jul-18	Aug-18	Sep-18	Oct-18	Nov-18	Dec-18
Emergency Vehicle	0	0	0	0	0	0	0	0 Aug-10	0	0	0	0
Funeral/Parade	0	0	0	0	0	0	0	0	0	0	0	0
No Violation Occurred	0	0	0	0	0	0	0	0	0	0	0	0
Officer Present	0	0	0	0	0	0	0	0	0	0	0	0
Other (Non-Violation)	0	0	0	0	0	0	0	0	0	0	0	0
Rear Axle Activation	0	0	0	0	0	0	0	0	0	0	0	0
Right Turn - No Violation	0	0	0	0	0	0	0	0	0	0	0	0
Total	0	0	0	0	0	0	0	0	0	0	0	0
Uncontrollable Non-Issued Violations	Jan-18	Feb-18	Mar-18	Apr-18	May-18	Jun-18	Jul-18	Aug-18	Sep-18	Oct-18	Nov-18	Dec-18
Age Mismatch	0	0	0	0	Ó	0	0	0	0	0	0	0
Car Obstructed	0	0	0	0	0	0	0	0	0	0	0	0
DMV No Hit	0	0	0	0	0	0	0	0	0	0	0	0
Driver Obstructed	0	0	0	0	0	0	0	0	0	0	0	0
Framing of Car: Uncontrollable	0	0	0	0	0	0	0	0	0	0	0	0
Gender Match Failure	0	0	0	0	0	0	0	0	0	0	0	0
Glare on Plate	0	0	0	0	0	0	0	0	0	0	0	0
Glare on Windshield	0	0	0	0	0	0	0	0	0	0	0	0
Government Tag	0	0	0	0	0	0	0	0	0	0	0	0
Illegible Plate	0	0	0	0	0	0	0	0	0	0	0	0
Multiple Vehicles	0	0	0	0	0	0	0	0	0	0	0	0
No Plate	0	0	0	0	0	0	0	0	0	0	0	0
Other (Violation)	0	0	0	0	0	0	0	0	0	0	0	0
Out of State Plate	0	0	0	0	0	0	0	0	0	0	0	0
Plate Damaged	0	0	0	0	0	0	0	0	0	0	0	0
Plate Obstructed	0	0	0	0	0	0	0	0	0	0	0	0
Rejected by PD-Other	0	0	0	0	0	0	0	0	0	0	0	0
Vehicle Match Failure Total	0	0	0	0	0	0	0	0	0	0	0	0
Controllable Non-Issued Violations	Jan-18	Feb-18	Mar-18	Apr-18	May-18	Jun-18	Jul-18	Aug-18	Sep-18	Oct-18	Nov-18	Dec-18
Clarity of Driver	0	0	0	0	0	0	0	0 Aug-10	0 0	0	0	0
Clarity of Plate	0	0	0	0	0	0	0	0	0	0	0	0
Dark Interior	0	0	0	0	0	0	0	0	0	0	0	0
Data Error	0	0	0	0	0	0	0	0	0	0	0	0
Equipment Malfunction	0	0	0	0	0	0	0	0	0	0	0	0
Expired	0	0	0	0	0	0	0	0	0	0	0	0
Exposed	0	0	0	0	0	0	0	0	0	0	0	0
Framing of Car	0	0	0	0	0	0	0	0	0	0	0	0
Framing of Oal	0	0	0	0	0	0	0	0	0	0	0	0
Framing of Plate	0	0	0	0	0	0	0	0	0	0	0	0
Picture Bad	0	0	0	0	0	0	0	0	0	0	0	0
Total	0	0	0	0	0	0	0	0	0	0	0	0
			_									